MO HealthNet Dental

Oversight Follow-Up

Presented by:
Marga Hoelscher
Deputy Division Director
November 12, 2012

Limited Eligibility Groups

- Children ages 20 and under
- Pregnant women
- Blind
- Nursing facility residents



Limited Services

- Adults 21 and over
 - Limited to trauma
 - Without treatment adversely impacts medical condition
 - Senate Bill 577 (94th General Assembly) allowed for coverage of medically necessary dental services for adults if funds were appropriated
 - No funding appropriated



Covered Services

examinations; Prophylaxis (cleaning); •fluoride treatments: extractions: ■anesthesia; crowns; •injections; •oral surgery; •periodontal treatment (in limited cases); pulp treatment; •restoration; root canal therapy and ■x-rays. Orthodontic services ☐Participants under age 20 □Prior authorized ■Dentures (full or partial), denture adjustments or repairs, and denture duplication or relines



Providers Enrolled

- Fee-for-Service -- 758 individual dentists
- Managed Care -- 406 individual dentists
- Almost all areas have enrolled dentist within a 30 mile radius
 - Blue (ffs) and bright yellow (mc) areas do not



Location of Services Received (Under Age 21)

	Fee-for-Service			Managed Care		
					In	In Non-
	In-Home	In Adjacent	In Non-Adjacent	In-Home	Adjacent	Adjacent
	County	Counties	County	County	Counties	County
Rural	26.85%	43.53%	29.63%	25.01%	45.20%	29.79%
Basic	47.30%	30.30%	22.30%	46.25%	24.65%	29.11%
Urban	60.34%	19.86%	19.80%	57.73%	28.32%	13.96%

- -Urban = population of 200,000 or more;
- -Basic = population between 50,000 and 199,999;
- -Rural = population fewer than 50,000

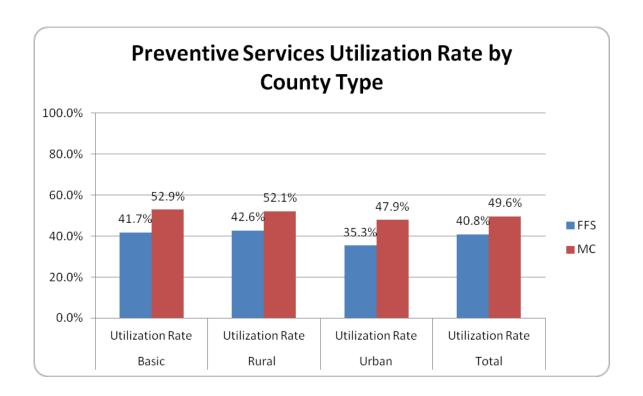


Participant Utilization

- Reviewed dental data for Children (20 and under)
- Reviewed utilization rates
 - Services/Total Eligible for Service
 - 203,222 Fee-for-service total eligible
 - 232,629 Managed Care total eligible
- MC consistently has a higher utilization rate than FFS.
 - -8.8% higher utilization than FFS for preventive services
 - -2.3% higher utilization for treatment services.

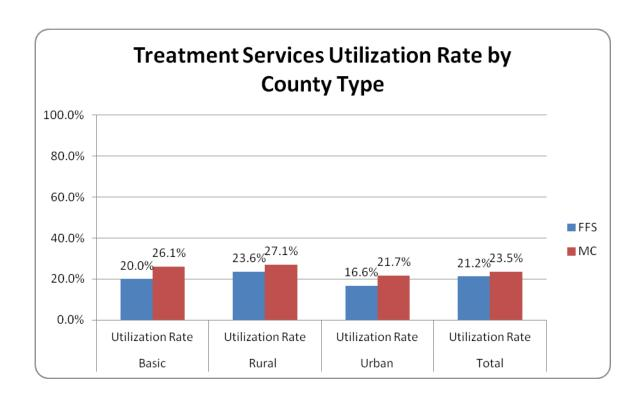


Preventive Services



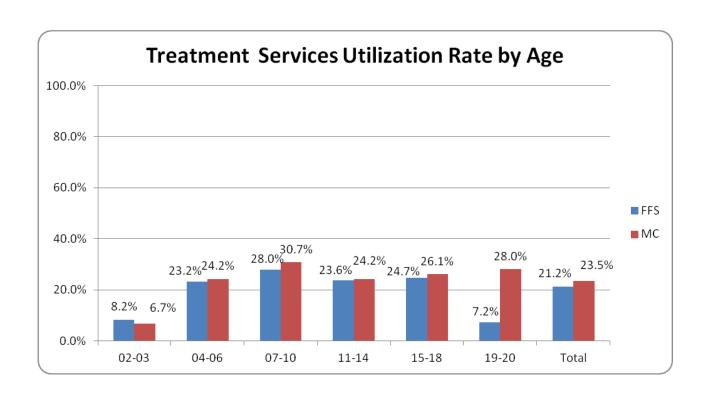


Treatment Services





Treatment by Age





Preventive Services by Age

Preventive Services Utilization Rate by Age

