

Division of Youth Services

Annual Report Fiscal Year 2014

Missouri Department of Social Services DFAS Research and Data Analysis 221 West High Street Broadway Building Jefferson City, MO 65102

Division of Youth Services

Annual Report Fiscal Year 2014

Missouri Department of Social Services P.O. Box 1527 221 West High Street Jefferson City, MO 65102-1527

Missouri Department of Social Services

The Missouri Department of Social Services (DSS) was constitutionally established in 1974. It is charged with administering programs to promote, safeguard and protect the general welfare of children; to maintain and strengthen family life; and, to aid people in need as they strive to achieve their highest level of independence.

The department is organized into 4 program divisions: Children's Division, Family Support Division, MO HealthNet Division, Division of Youth Services. The Divisions of Finance and Administrative Services and Legal Services provide department-wide support services.

Mission

To maintain or improve the quality of life for Missouri citizens

Vision

Safe, healthy and prosperous Missourians

Guiding Principles

- Results for the people of Missouri
- Excellence in customer service
- Proficiency of performance
- Integrity
- Accountability

Core Functions

- Child protection and permanency
- Youth rehabilitation
- Access to quality health care
- Maintaining and strengthening families

Division of Youth Services Mission

To enable youth to fulfill their needs in a responsible manner within the context of and with respect for the needs of the family and the community.



Your Potential. Our Support.

JEREMIAH W. (JAY) NIXON, GOVERNOR • BRIAN KINKADE, DIRECTOR

DIVISION OF YOUTH SERVICES PHYLLIS BECKER, INTERIM DIRECTOR P.O. BOX 447 * JEHTRSON CITY, MO 65102-0447 WWW.DSS.MO.GOV * 573-751-3324 * 573-526-4494 FAX

Dear Reader:

The Division of Youth Services (DYS) is pleased to present its Annual Report for Fiscal Year 2014. Included in the report is an overview of agency operations, statistics regarding the young people and families served, and outcomes achieved during the period of July 1, 2013 to June 30, 2014.

In the past year, DYS has continued to focus on strengthening its treatment services and plans, empowering youth's educational goals, reaching out to and engaging more families in their child's treatment, and supporting youth and family well-being to ensure optimal services and successful transition back into the community. These efforts have resulted in improved educational achievements, youth and families being highly involved in developing plans for success, and an increase of youth being productively involved in their homes and communities.

We extend our appreciation to the Governor, Missouri Legislature, Department of Social Services, DYS Advisory Board, juvenile courts, community partners, liaison councils, families and our many volunteers and friends around the state. With their support and the hard work and dedication of DYS employees, young people are turning their lives around and becoming law-abiding citizens who are assets to their communities throughout Missouri.

Very truly yours,

Phyllis Becker Interim Director

RELAY MISSOURI

FOR HEARING AND SPEECH IMPAIRED 1-800-735-2466 VOICE • 1-800-735-2966 TEXT PHONE An Equal Opportunity Employer, services provided on a nondiscriminatory basis.

TABLE OF CONTENTS

FISCAL YEAR 2014 EXECUTIVE SUMMARY	1
INTRODUCTION	2
COMMITMENT AND DEMOGRAPHIC INFORMATION	3
Total Commitments	3
Commitments by Gender	4
Commitments by Age	4
Commitments by Race and Gender	5
Commitments by Education Level	6
Commitments by Family Composition	6
Metropolitan versus Rural Commitments	7
Commitments by Region	7
Commitments by Offense Type	8
CASE MANAGEMENT AND TREATMENT SERVICES	11
Case Management System	11
Residential Facilities	12
Day Treatment	12
Community Care Services	12
Jobs Program	13
Health Care Services	13
Interstate Compact on Juveniles	15
Juvenile Court Diversion	15
FISCAL INFORMATION	17
Fiscal Year 2014 Expenditures	17
Residential Program Costs	17
OUTCOME INDICATORS	18
Discharges from DYS Custody	18
Recidivism and Law-Abiding Rates	19
Productive Involvement	20
Academic Achievement and High School Equivalency Success	21
CONCLUSION	21
APPENDICES	23
A: Fiscal Year 2014 Committing Offenses by Gender	24
B: Fiscal Year 2014 Facility Utilization	29
C: Fiscal Year 2014 Commitments by Circuit and County	30
D: Historical Timeline	32

FISCAL YEAR 2014 EXECUTIVE SUMMARY

- 802 youth were committed to the Division of Youth Services (DYS) during Fiscal Year 2014.
- 83% of youth committed to DYS were male.
- The average age of all youth committed was 15.2 years.
- The average DYS youth had attained 9 years of schooling at the time of commitment.
- Of all youth receiving DYS educational services in FY 2014, 502 (27%) were identified as having an educational disability.
- 300 youth (37%) had a history of prior mental health services.
- 418 youth (52%) had a history of prior substance abuse involvement.
- 101 youth (13%) were committed for the most serious felonies (A/B felonies),
 291 youth (36%) were committed for less serious felonies, 112 youth (14%)
 were committed for juvenile offenses, and 298 youth (37%) were committed
 for misdemeanors and other non-felonies.
- Almost 55% of all commitments were from single-parent homes.
- 68% of youth were committed from metropolitan areas.
- By the time of discharge, over 49% of DYS 17 year-olds had earned a high school diploma or a High School Equivalency (HSE).

INTRODUCTION

The vision of the Missouri Division of Youth Services (DYS) is that every young person served by Missouri DYS will become a productive citizen and lead a fulfilling life. In its effort to pursue this vision, DYS maintains a commitment to protecting the safety of Missouri citizens by providing individualized, comprehensive, needs-based services that ultimately enable youth to successfully reintegrate into their home and community. The Missouri Division of Youth Services serves as an alternative to the national trend toward punitive and correctional models. The Division of Youth Services is a national model for providing a balanced approach to juvenile justice, emphasizing both community safety and rehabilitation. Small, regionalized, residential and non-residential programs and services have replaced the large training schools that once characterized DYS. In order to more effectively and efficiently administer the programs and services, DYS is divided into five geographic regions (Northeast, Northwest, St. Louis, Southeast, and Southwest), each with a regional administrative and service delivery system.

The gradual but marked evolution of the agency has resulted in the following array of services and approaches: a continuum of community-based and residential treatment and education services; a case management system in which a single case manager follows a youth throughout his/her tenure in the agency; collaboration with local juvenile courts regarding early intervention and prevention efforts through the provision of diversionary funds; an emphasis on a humane, dignified, supportive, structured, and therapeutic climate; development of community-based partnerships; and incorporation of treatment outcome and quality assurance components to evaluate efficiency and improve service delivery.

This annual report provides a summary of descriptive statistics about the youth committed to the care of the division as well as pertinent information regarding overall agency operations during fiscal year 2014.

COMMITMENT AND DEMOGRAPHIC INFORMATION

Total Commitments

The total number of youth committed to DYS by the court per year includes all new commitments plus recommitments. These commitments are considered *custody referrals* as DYS is given legal and physical custody of a youth within its system. DYS also receives referrals from agencies such as the juvenile courts and the Children's Division. These youth are considered *non-custody referrals* and are not formally committed to the custody of DYS. Non-custody referrals may receive services in the community care setting but cannot be placed in residential care.

During FY 2014, a total of 802 youth were committed to DYS, a decrease of nearly 13% in total commitments from FY 2013. The number of commitments has been decreasing over the past five fiscal years (Figure 1).

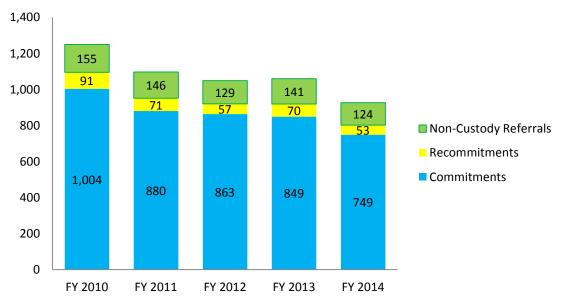


Figure 1. Commitments and Referrals

NOTE: State fiscal year 2013 was the first year in which dual jurisdiction cases were included in the overall data in this report. Dual jurisdiction cases consist of youthful offenders who are certified and simultaneously receive an adult and juvenile disposition in a court order of general jurisdiction. Two youth fell into this category during FY 2014.

Commitments by Gender

Over three-fourths of the overall commitments to DYS during FY 2014 were male, totaling 669. A total of 133 females were ordered into DYS custody, accounting for 17% of all commitments. Despite the small percentage of females, this population remains a challenge due to limited available resources. Over the past five years, the ratio of male to female youth committed has remained constant.

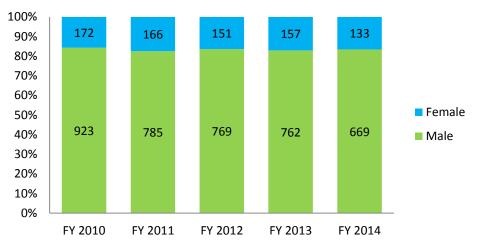


Figure 2. Commitments by Gender

Commitments by Age

Most youth committed during the year were between the ages of 14 and 16. The average age at commitment was 15.2 years.

Age	Male	Female	Total	% of Total
Total	669	133	802	100.0%
8	1	0	1	0.1%
12	14	4	18	2.2%
13	49	8	57	7.1%
14	101	25	126	15.7%
15	197	40	237	29.6%
16	243	50	293	36.5%
17	64	6	70	8.7%
8, 12, 13	64	12	76	9.5%
14 or 15	298	65	363	45.3%
16 or 17	307	56	363	45.3%

Table 1. FY 2014 Commitments by Age and Gender

Commitments by age remained fairly consistent over the past five years.

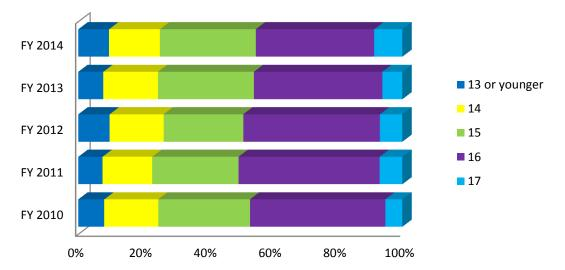
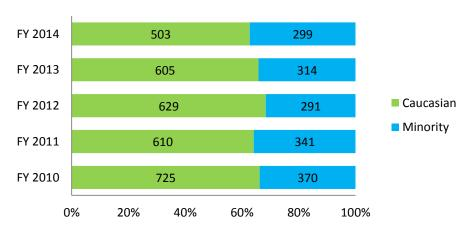


Figure 3. Commitments by Age

Commitments by Race and Gender

Over 62% of the committed youth were Caucasian, 34% were African-American and 3% were Asian, Native American, Hawaiian, multi-racial or of another race in FY 2014. Caucasian males accounted for over 51% of total commitments, followed by African-American males at nearly 30%. Minority females accounted for 5% of all youth committed to the agency.

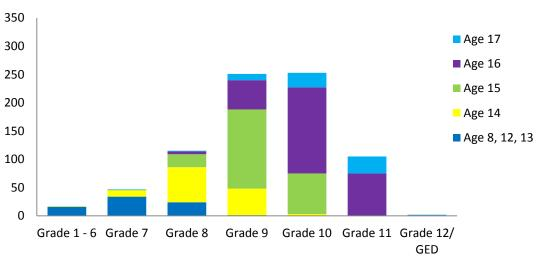
During FY 2014, the number of minority youth entering or re-entering DYS custody represented a higher per capita commitment rate than for white youth. Based on U.S. Census data, minority youth accounted for 23% of Missouri's population between 10 and 17 years of age, and 37% of DYS commitments.





Commitments by Education Level

Many youth committed to DYS in FY 2014 were found to be behind schedule in completing their education. The average youth had attained 9 years of school at the time of commitment.





The academic skills of a large number of DYS youth were significantly behind their age peers. Based upon data obtained from the Missouri Department of Elementary and Secondary Education, Division of Special Education, the incident rate of youth with educational disabilities is more than three times greater than typically found in the public schools. Of the youth receiving DYS educational services in FY 2014, 502 (27%) were identified as having an educational disability.

Commitments by Family Composition

The majority of youth had resided in single parent homes prior to commitment. Only a small portion came from intact homes where both parents, biological or adoptive, were present.

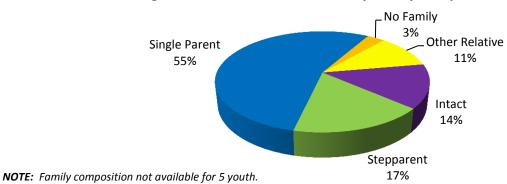


Figure 6. FY 2014 Commitments by Family Composition

NOTE: Grade level data not available for 12 youth.

Metropolitan versus Rural Commitments

Over two-thirds of the youth committed to DYS in FY 2014 resided in and were committed from metropolitan areas, as defined by the U.S. Census Bureau, of the state. Commitments from rural counties accounted for 258 of the 802 total.

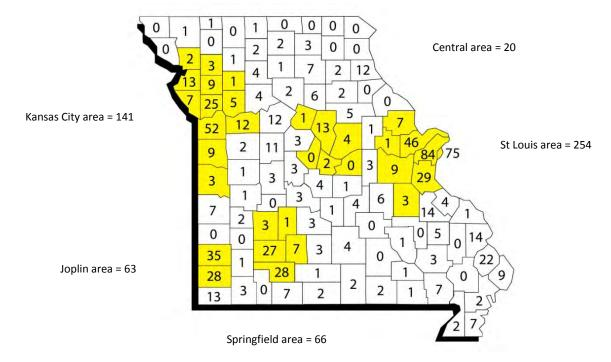
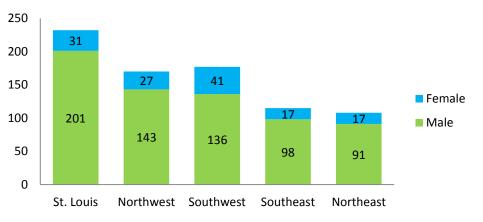


Figure 7. Commitments by County

Commitments by Region

The largest proportion of all FY 2014 commitments occurred in the St. Louis region. Conversely, the 108 youth committed in the Northeast region accounted for the smallest proportion of the total DYS commitments. Males accounted for over three quarters of commitments in each region.

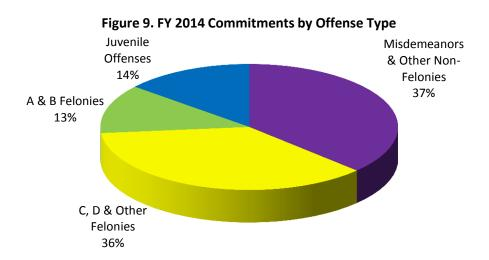




Missouri Division of Youth Services FY 2014 Annual Report

Commitments by Offense Type

Youth adjudicated for the most serious crimes, A and B felonies, accounted for only 13% of the commitments during FY 2014. Juvenile offenses such as truancy and curfew violations represented 14% of commitments. Misdemeanors and other non-felonies, which include probation violations and escapes from custody, were the reason for the majority of commitments, followed closely by Class C, D, or other felonies, which include property offenses, drug crimes and theft.



Male youth were more likely to be placed into DYS custody for more serious offenses than females. Nearly half of male offenses were A, B, C or D felonies while nearly three quarters of female offenses were misdemeanors or juvenile offenses.

		% of		% of		% of
Offense Type	Male	Total	Female	Total	Total	Total
Total	669	100.0%	133	100.0%	802	100.0%
A & B Felonies	97	14.5%	4	3.0%	101	12.6%
C, D & Other Felonies	261	39.0%	30	22.6%	291	36.3%
Misdemeanors/Other Non-Felonies	229	34.2%	69	51.9%	298	37.2%
Juvenile Offenses	82	12.3%	30	22.6%	112	14.0%

Over the past five years, the percentages have remained fairly consistent among the offense types, with misdemeanors and C & D felonies accounting for the majority of youth offenses. There was a slight increase in A & B felonies over the last three years, and a nearly two percent increase in juvenile offenses from last year.

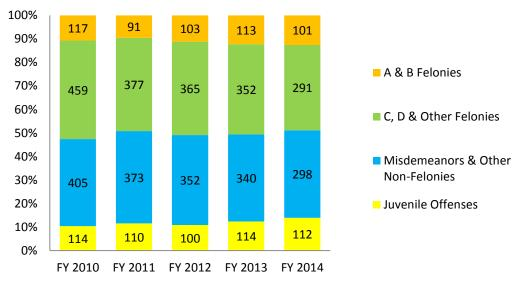
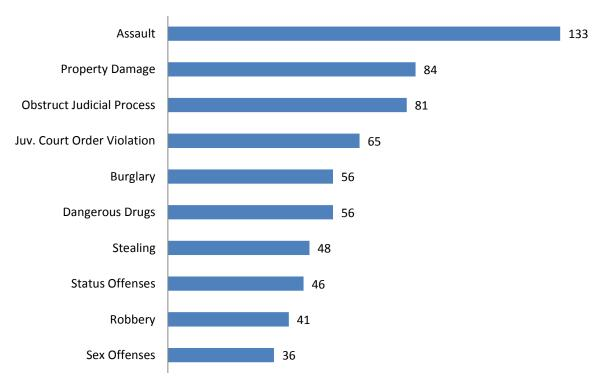
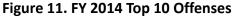


Figure 10. Commitments by Offense Type

During FY 2014, the most common offenses for which youth were committed included assault, property damage, and obstruction of the judicial process.





In Missouri, legislation such as the Juvenile Crime Bill in 1995 and the Safe Schools Act in 1996 targeted a variety of serious and juvenile offenses, including crimes against persons, sexual offenses and safe schools. It is important to note that the offense categories are not mutually exclusive as some crimes may be statutorily defined and included in more than one of the categories. Complete listings of the specific crimes in each of these categories can be found in Chapters 160, 565, and 566 of the Revised Statutes of Missouri.

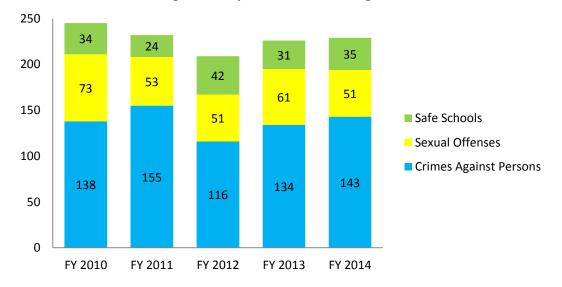


Figure 12. Special Offense Categories

Youth retained under the jurisdiction and supervision of juvenile offices of the circuit courts, or certified, tried and convicted in an adult court of general jurisdiction are not within the purview of the Division of Youth Services.

CASE MANAGEMENT AND TREATMENT SERVICES

Case Management

DYS continually modifies and refines its case management system to enhance assessment, treatment planning, and the coordination and monitoring of services for each youth and family. Service Coordinators are the primary link between DYS, the youth and family, and the local juvenile or family court. To increase availability to clients and communities, Service Coordinators are strategically placed in geographical locations in close proximity to the communities they serve. As such, frequent contact, resource development, civic involvement, and community interaction are more readily achieved.

Service Coordinators are responsible for ensuring that youth adhere to court orders, receive appropriate supervision, and meet expectations such as attending work, school, treatment, and participating in community service as appropriate. They perform comprehensive risk and need assessments which lead to the development of individualized treatment plans for each youth committed to DYS.

The Intensive Case Monitoring program is an important component of the overall DYS case management system. Through this program, Social Service Aides, known as "community mentors", maintain consistent, frequent contact with DYS youth in aftercare or community care. Employed under the direction of the Service Coordinator, community mentors serve in a variety of capacities that enhance supervision, monitoring, and supportive functions. Beyond the clear benefits to the youth as a result of the frequent and consistent contact, attention, guidance and mentoring, the Social Service Aides are a cost-effective means to enhance supervision of the youth while reducing demands on caseloads of the Service Coordinators.

During FY 2014, a total of 2,160 youth received DYS case management services. Additionally, 825 youth were served by the Intensive Case Monitoring program.

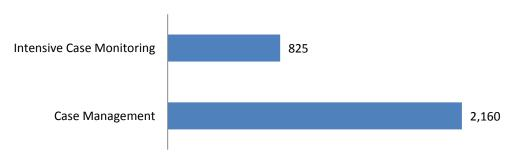


Figure 13. FY 2014 Youth Served by the Case Management System

Residential Facilities

Within the division there exists a continuum of residential facilities with community based, moderate care, and secure care programs. Regardless of the security level, an overall emphasis is placed on meeting the individualized psychosocial, educational, vocational, and medical needs of the youth in a dignified, structured, supportive, and therapeutic environment. Youth learn to recognize the various factors associated with their unhealthy decisions and to identify and implement appropriate and effective ways of meeting their needs while respecting the rights of others. Common treatment targets include communication and social skills development, problem solving, conflict resolution, substance abuse prevention, establishing healthy relationships, esteem enhancement, and victim empathy enhancement. Educational achievement and vocational skills are emphasized as well.

During FY 2014, DYS operated 31 residential facilities, with a total of 690 beds, and served 1,794 youth. Budgeted bed space allocations as well as utilization statistics for each of the residential facilities for FY 2014 are included in Appendix B, page 29.

Day Treatment

DYS day treatment programs are primarily designed to divert lower-risk youth from residential placement, although these programs also provide an effective transitional service for youth reentering the community following release from residential care. The day treatment programs allow for youth to receive community-based, structured, alternative educational programming. In addition to academic and vocational instruction, the day treatment programs incorporate psychoeducational groups and other treatment interventions.

Day treatment programs served 486 youth during FY 2014.

Community Care Services

Community Care is a network of interacting programs and services that offer assistance and supervision to both committed and non-committed DYS youth. Direct placement into Community Care provides an alternative to residential care. Community Care services are also offered to committed youth after release from a residential facility. These services work to reduce or eliminate factors that may have contributed to past offenses committed by the youth.

Community Reparation	Family TherapyDYS	Independent Living	Mentor Services
Contractual Care	Family TherapyPurchased	Individual Counseling	Proctor Care
Day Treatment Education	Foster Care	Intensive Case Monitoring	ShelterEmergency
Family Preservation	Group Counseling	Job Placement	ShelterTemporary

Table 3. Types of Community Care Services

Jobs Program

Efforts to provide youth with vocational skills and career guidance resulted in the development of what is referred to as the DYS Jobs Program, which was included as a promising program or policy initiative in a report by the National Youth Employment Coalition to the Annie E. Casey Foundation in 2000. This program allows Division youth to gain employment skills and receive minimum wage compensation. Many participating youth are able to earn vocational education credit through their experiences. In addition to job skills learned, wages earned from the Jobs Program enable youth to make restitution payments and contributions to the Crime Victims' Compensation Fund.

In FY 2014, a total of 658 youth were served by the Jobs Program with 98% of youth categorized as successful. For the purpose of this report, success in the Jobs Program refers to maintaining participation consistent with the employing agencies' philosophies, structure, expectations, and requisite level of occupational skill.

Health Care Services

Part of the needs-based philosophy to which DYS subscribes is the recognition of the medical wellbeing of youth in its care as a primary concern. Left untended, health care needs severely impair the therapeutic value of the other services offered. In FY 2001, the DYS commitment to meeting the health care needs of the youth was reflected in the formal and complete incorporation of the Healthy Children and Youth (HCY) screen for all youth in DYS residential care. HCY is a comprehensive, primary and preventative health care screening conducted by licensed health care professionals whose focus is to identify not only actual but also potential needs of the youth committed to DYS custody. In addition to a comprehensive health and developmental assessment, the HCY screen provides for anticipatory guidance, appropriate immunizations, laboratory testing, and hearing, vision, and dental screenings.

A total of 1,815 HCY screenings were conducted on DYS youth in residential programs in FY 2014. In addition, 1,264 immunizations were provided to committed youth.

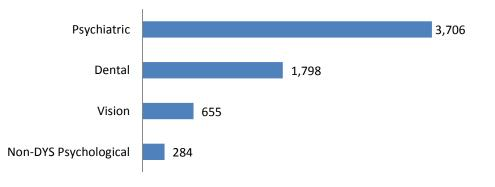


Figure 14. FY 2014 Specialty Health Care Appointments

Youth residing in DYS residential programs, contractual programs, foster care and/or proctor care within managed care regions are enrolled in the Department of Social Services' MO HealthNet Managed Care program. All other DYS committed youth are provided medical care under state and federal Medicaid programs. In FY 2014, 1,157 youth were enrolled in Managed Care and 560 youth were enrolled in fee-for-service Medicaid programs.

DYS provided Managed Care or fee-for-service Medicaid care for:

- 9,611 specialty medical services;
- 215 substance abuse treatment services; and
- 307 psychiatric/psychological treatment services.

Above and beyond the HCY utilization, DYS made significant contributions toward ensuring the provision of comprehensive health care services for the youth committed to its custody. Identified by the Needs Assessment Scale, around 20% of youth had serious to moderate health concerns, 45% had serious to significant patterns of substance abuse, and 45% had diagnosed psychological/psychiatric disorders.

	Total Youth	% of Total
Health/Medical		
Serious to major physical handicap or medical condition	98	4.6%
Some to moderate health or medical concerns		
(including pregnancy or regular medication)	344	16.2%
Minor or no known health or medical concern	1,672	78.6%
Not assessed or data not available	12	0.6%
Substance Abuse		
Serious to significant pattern of substance abuse, may have		
had prior treatment and/or diagnosis of chemical dependency	947	44.5%
Moderate to intermittent incidents of substance abuse	476	22.4%
Minimal or no known problems with substance abuse	692	32.5%
Not assessed or data not available	11	0.5%
Mental Health		
Diagnosed psychological/psychiatric disorder but not		
receiving treatment	280	13.2%
Behavioral indicators of a psychological/psychiatric disorder,		
but has not been diagnosed	572	26.9%
Diagnosed psychological/psychiatric disorder and was		
receiving appropriate treatment	674	31.7%
No history of psychological/psychiatric disorder, and no		
indicators that an evaluation is needed	588	27.7%
Not assessed or data not available	12	0.6%

Table 4. FY 2014 Health/Medical Information for Youth Served by DYS

Interstate Compact on Juveniles

Pursuant to RSMo. Chapter 219.016, the Division of Youth Services administers the Interstate Compact on Juveniles (ICJ). The ICJ provides for the courtesy supervision of youth who are residing in Missouri while on probation or parole from another state. It is also the means by which Missouri youth on probation or in DYS custody (considered parole for ICJ purposes) are placed in other states. In addition to interstate placement, the ICJ returns juvenile runaways, escapees, and absconders to their legal custodian (or agency of jurisdiction) in other states. Through ICJ, DYS also provides Airport Supervision (in the form of supervising runaways, escapees or absconders during layovers while en route to return to their home states) when requested.

	Probation	Parole
Entering MO, Opened	138	17
Entering MO, Closed	167	17
Exiting MO, Opened	11	35
Exiting MO, Closed	21	29
Travel Permits to MO	114	11
Travel Permits from MO	15	93
	Youth returned to	Youth returned to other
	MO	states
Runaways *	14	16
Escapees	0	2
Absconders **	6	65
Delinquents ***	2	8
Total	22	91
Airport Supervision Reque	ests	0

Table 5. FY 2014 Interstate Compact Cases

*Juvenile who has "run away" without consent of his/her legal guardian or agency having legal custody.

**Juvenile probationer or parolee who has "run away" from his/her placement.

***Juvenile charged as delinquent.

Juvenile Court Diversion

Implemented in the late 1970's, the Juvenile Court Diversion (JCD) program was designed to encourage the development of prevention services to at-risk youth at the local level in an effort to divert youth from commitment to DYS. The initial diversion program was directed at the more rural areas of the state where limited resources hindered the development of such initiatives. In later years, the Juvenile Court Diversion program was expanded to include more urban/metropolitan areas in these prevention efforts.

Missouri's diversion programming was retitled "Youth, Family and Community JCD Program" in 2009. In FY 2014, the division continued its goal to fund early and intermediate services needed to prevent young people from committing repeated offenses and experiencing progressive contact with the juvenile justice system. Effective programs reduce the likelihood that youth will be committed to DYS by addressing gaps in services and strengthening court systems and program effectiveness at the local level.

Juvenile Court Diversion is a grant-in-aid program in which an annual announcement encourages juvenile and family courts to submit diversionary project proposals for funding consideration. The Division of Youth Services' administrative staff ranks the project requests based on identification of trends, patterns and needs of youth in the community as they relate to court involvement, commitment and diversion issues.

The updated JCD program is modeled to reflect a results-based planning process designed to enhance strategic use of data and baseline information. The program promotes and encourages community and regional partnerships through meaningful involvement. The system also creates a level of healthy accountability and improved ways to measure success.

In FY 2014, 39 of the 45 juvenile circuits were awarded funding from the Juvenile Court Diversion program. Among the prevention and intervention programs funded were projects involving accountability supervision, education services, and individual and family counseling and support services. Diversionary services were provided to 7,156 law violating youth referred to the local and participating juvenile and family courts. With respect to the goal of preventing less serious and status offenders from further penetrating the juvenile justice system, 6,899 law violating youth were successfully provided services within the local community.

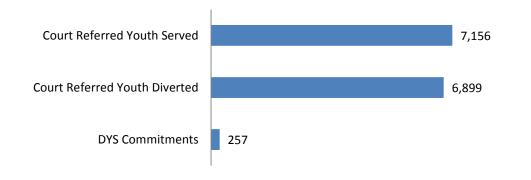
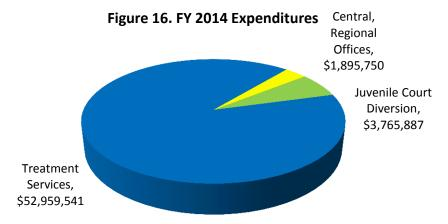


Figure 15. FY 2014 Juvenile Court Diversion

FISCAL INFORMATION

FY 2014 Expenditures

FY 2014 DYS expenditures totaled \$58.1 million. The majority of the overall budget was devoted to treatment services, which includes all aspects of treatment, educational, vocational, and other rehabilitative services. Prevention efforts in the form of Juvenile Court Diversion funding to assist the various juvenile and family courts throughout the state accounted for 6% and only 3.5% was utilized for administrative costs in the Central and Regional offices.



Note: In FY 2013, DYS medical was transferred from MO HealthNet Division (MHD) to Division of Youth Services (DYS) GR to provide medical services funding for youth in DYS custody. This same medical funding was transferred back to MHD for FY 2014.

Residential Program Costs

As expected, secure-care residential facilities are more costly to operate than community-based residential facilities because of the higher staff-to-youth ratios associated with increased levels of security. The rates for all residential programs are derived using all costs incurred by the program including, but not limited to, administrative, residential services/supplies, educational services/supplies, food, staff salaries, and fringe benefits. Rate exclusions include operational maintenance and repair expenditures.

		Annual Cost
Program	Per Diem	per Bed
Community Residential	\$194.31	\$70,924
Moderate Care	\$192.97	\$70,435
Secure Care	\$282.35	\$103,058

Table 6.	FY 2014	Residential	Program Costs
----------	---------	-------------	----------------------

OUTCOME INDICATORS

A variety of measures illustrate the positive effects of DYS interventions. Indicators included are satisfactory discharges, law-abiding rates and recidivism, academic achievement and GED attainment.

Discharges from DYS Custody

Satisfactory discharges include youth who either successfully completed the aftercare component following residential placement, successfully completed a residential program and are directly discharged, successfully completed community care or aftercare and required no residential placement, or enlisted in the military or Job Corps. Unsatisfactory discharges are coded for youth who were involved in further law violations and were subsequently adjudicated while on aftercare or under community care, were involved in further law violations which result in a new commitment to DYS, or absconded from residential placement or aftercare supervision and remained absent for a specified period beyond the minimum discharge date.

During FY 2014, a total of 884 youth were discharged from DYS custody and 800 were categorized as satisfactory. Only 84 discharges were considered unsatisfactory.

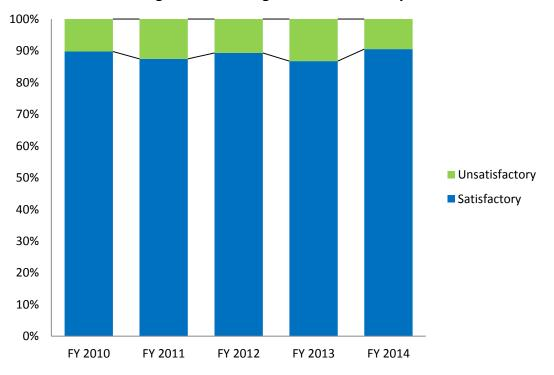


Figure 17. Discharges from DYS Custody

Recidivism and Law-Abiding Rates

For the purposes of this report, recidivism refers to those youth who either returned to DYS or became involved in the adult correctional system within a specified time period after release from DYS. Conversely, the law-abiding rate refers to the percentage of youth released from DYS custody that do not return to DYS or become imprisoned.

Recidivism was low the first year after being discharged but increased the next two years. Still, over two-thirds of discharges remained law-abiding after three years and this has remained consistent over the past five years.

	FY 2013 Discharges		FY 2012 Discharges		FY 2011 Discharges		
	One	Year Later	Two	o Years Later	Three Years Late		
	#	% of Total	#	% of Total	#	% of Total	
Discharged	901	100.0%	938	100.0%	846	100.0%	
Recommitted	56	6.2%	54	5.7%	62	7.3%	
Prison	6	0.7%	26	2.8%	37	4.4%	
120-Day	3	0.3%	14	1.5%	19	2.3%	
Probation	54	6.0%	116	12.4%	144	17.0%	
Recidivism	119	13.2%	210	22.4%	262	31.0%	
Law-Abiding	782	86.8%	728	77.6%	584	69.0%	

Table 7. Recidivism and Law-Abiding Rates

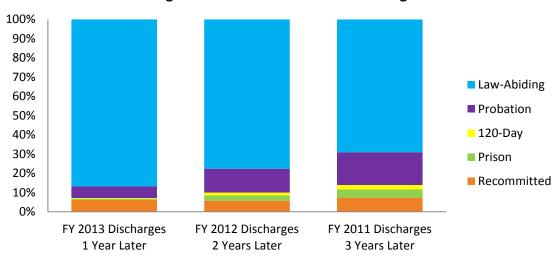


Figure 18. Recidivism and Law Abiding

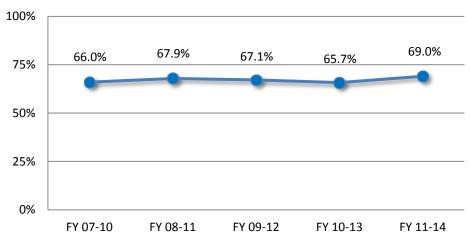


Figure 19. 3-Year Law Abiding Rate

NOTE: Reflects a 3-year window after discharge from DYS.

Productive Involvement

At time of discharge from Division of Youth Services, a youth's "Productive Involvement" in the community is assessed. Productive involvement assesses the educational involvement of the youth at time of discharge and involvement in employment opportunities, which may include apprenticeships or internships as well as full- or part-time employment. Of all youth discharged during FY 2014, 90% were productively involved at the time of discharge.

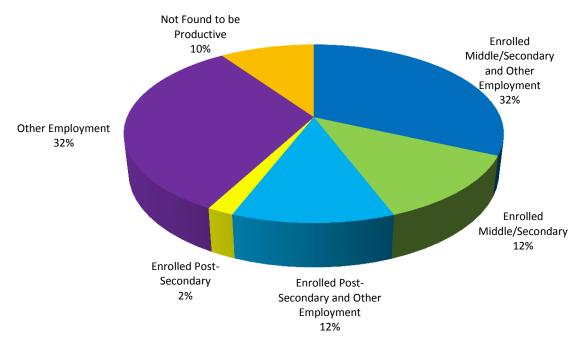


Figure 20. FY 2014 Productive Involvement

Academic Achievement and High School Equivalency (HSE) Success

Youth committed to DYS who completed both pre- and post-testing of the Woodcock-Johnson Psycho-Educational Battery-III demonstrated significant gains in academic growth during FY 2014. In terms of reading achievement, the majority of youth, 84%, progressed at a rate equal to or greater than the rate of growth exhibited by same-age peers. When examining writing and mathematics achievement, 90% of DYS youth progressed at a rate equal to or greater than the rate of growth exhibited by same-age peers. Overall, an average of 88% of DYS youth advanced academically.

In FY 2014, 90 DYS students met the requirements necessary to earn their high school diploma. There were also 422 attempts to obtain the HSE. Of those, 371 were successful, an 88% success rate. By the time of discharge in FY 2014, 46% of the youth over the age of 16 had graduated from high school or obtained a HSE. Of the 17 year olds discharged in FY 2014, over 49% had either earned a high school diploma or a HSE. These percentages show the continued upward trend of those youth successfully completing their education while with DYS. In FY 2014, 184 of 200 DYS youth passed the HiSet test, which is a 92% passage rate.

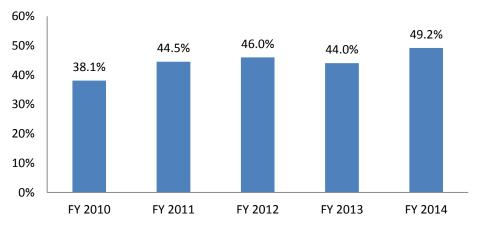


Figure 21. Educational Completion of 17-Year Olds

CONCLUSION

Missouri's Division of Youth Services remains committed to providing comprehensive, individualized, and needs-based services to the youth committed to its care. Various outcome indicators continue to demonstrate the success of the agency's balanced approach. The ongoing emphasis on improvement targets is essential to providing community safety and ensuring appropriate and quality programming. This page is intentionally left blank.

APPENDICES

Туре	Offense	Female	Male	Total
Total A	& B Felonies	4	97	101
Fel-A	Murder - 2nd Degree	0	1	1
	Statutory Sodomy - 1st Degree	0	5	5
	Robbery - 1st Degree	0	23	23
	Domestic Assault - 1st Degree, Serious Physical Injury	0	1	1
	Assault - 1st Degree, Serious Physical Injury	0	2	2
	Assault /Attempt Assault on L/E, C/O,E/P, HWY WKR,			
	P&P - 1st Degree	0	2	2
	Child Molestation -1st Degree-Prev conviction under			
	chapter 566/Display Deadly Weapon/Serious Injury/			
	Part of a Ritual or Ceremony	0	1	1
	Distribute/Deliver/Manufacture/Produce or Attempt to or			
	Possess w/ Intent to Distribute/Deliver/Manufacture/			
	Produce a Controlled Substance, Prior/Persistent Offender	0	1	1
	Distributing Controlled Substance Near Schools	1	4	5
	Total A Felonies	1	40	41
Fel-B	Robbery - 2nd Degree	0	18	18
	Domestic Assault - 1st Degree-Prior Domestic Violence			
	Offender pursuant to sec 565.063	0	1	1
	Assault - 1st Degree	1	5	6
	Assault/Attempt Assault on L/E,C/O,EP, HWY WKR, P&P			
	(Reckless/Serious Physical Injury)-2nd Degree	1	1	2
	Burglary - 1st Degree	0	13	13
	Arson 1st Degree	0	2	2
	Child Molestation- 1st Degree	0	13	13
	Endangering Welfare of Child in Ritual/Ceremony -			
	1st Degree or 2nd or subsequent offense	0	1	1
	Distribute/Deliver/Manufacture/Produce or Attempt to or			
	Possess w/ Intent to Distribute/Deliver/Manufacture/			
	Produce a Controlled Substance	0	3	3
	Sexual Exploitation of a Minor	1	0	1
	Total B Felonies	3	57	60

Туре	Offense	Female	Male	Total
Total C	, D, and Unspecified Felonies	30	261	291
Fel	Statutory Rape-1st Degree - Sexual Intercourse	0	3	3
	Forcible Sodomy - Deviate Sexual Intercourse	0	1	1
	Statutory Sodomy - 1st Degree - Deviate Sexual Intercourse			
	with a person less than 14 yrs old	0	3	3
	Probation Violation	3	22	25
	Total Unspecified Felonies	3	29	32
Fel-C	Involuntary Manslaughter-1st Degree	1	2	3
	Involuntary Manslaughter - Vehicular - Intoxicated	0	1	1
	Sexual Assault	0	1	1
	Statutory Sodomy - 2nd Degree	0	1	1
	Deviate Sexual Assault	0	3	3
	Domestic Assault - 2nd Degree	1	2	3
	Assault - 2nd Degree	3	18	21
	Burglary - 2nd Degree	1	41	42
	Theft/Stealing Controlled Substance - defined by sec 195.010	0	1	1
	Stealing a Motor Vehicle	1	7	8
	Theft/Stealing (value of property or services \$500 or more			0
	but less than \$25,000)	1	31	32
	Theft/Stealing of any Firearm	0	3	3
	Theft of any Historical Document (value \$500 or More)	0	1	1
	Forgery	0	1	1
	Tampering with Service of Utility or Institution - 1st Degree	0	2	2
	Tampering with Motor Vehicle - 1st Degree	3	33	36
	Tampering with Property of Another - 2nd Degree (prior conviction/finding of guilt under 569.090, 570.030,			0
	570.080)	0	1	1
	Tampering with Motor Vehicle - 2nd Degree (prior conviction			0
	or finding of guilt under 569.090, 570.030, 570.080)	1	1	2
	Receiving Stolen Property - \$500 or more/dealer in specific			0
	goods/explosive weapon	0	7	7
	Promoting Child Pornography - 2nd Degree	0	1	1
	Possession of Child Pornography	0	1	1

Туре С	Offense	Female	Male	Total
C, D, and	d Unspecified Felonies (continued)			
Fel-C	Endangering Welfare of Child - 1st Degree	0	1	1
	Tampering with Electronic Monitoring Equipment	1	2	3
	Unlawful Possession of a Firearm	0	2	2
	Delivery or Possession of a Controlled Substance at a			0
	county/private jail except with written prescription	1	0	1
	Possession of Controlled Substance except 35 grams or			
	less of marijuana	5	20	25
	Distributing or Delivering not more than 5 grams marijuana	1	0	1
	Making a Terrorist Threat	0	1	1
	Total C Felonies	20	185	205
Fel-D	Domestic Assault - 3rd Degree - 3rd/subsequent offense	1	2	3
	Assault while on School Property	3	7	10
	Possession of Burglary Tools	0	1	1
	Stealing Related Offense - 3re offense (Stealing, Buying,			
	Receiving, Robbery)	0	3	3
	Knowingly Burning or Exploding	0	1	1
	Sexual Misconduct or Attempt involving a child under 15 -			
	1st offense	0	1	1
	Incest	0	2	2
	Property Damage - 1st Degree	1	13	14
	Escape or Attempted Escape from confinement	0	1	1
	Failure to appear - felony	1	2	3
	Leaving the Scene of a Shooting - prior offender	0	1	1
	Unlawful use of a Weapon (subsections 1 - 4)	1	10	11
	Carry Loaded Firearm/Weapon into any School, onto School			
	Bus, onto premises of School sanctioned activity	0	1	1
	Delivery or Manufacture of Imitation Controlled Substance	0	1	1
	Leaving Scene of Motor Vehicle Accident - Injury, Property			
	Damage or 2nd offense	0	1	1
	Total D Felonies	7	47	54

Туре	Offense	Female	Male	Total
Total N	lisdemeanors and Other Non-Felonies	99	311	410
Mis	Trespassing - 2nd Degree	0	1	1
	Purchase/Attempt Purchase or Possession of Liquor by Minor	3	4	7
	Total Unspecified Misdemeanors	3	5	8
Mis-A	Domestic Assault - 3rd Degree - 1st/2nd Offense	6	9	15
	Assault 3rd Degree pursuant to subdivisions (1),(2),(4),(6)	3	9	12
	Assault on L/E, C/O, E/P, HWY WKR, P&P (Physical Injury)-			
	3rd Degree	0	1	1
	Theft/Stealing (value of property or services less than \$500)	13	38	51
	False Imprisonment	1	0	1
	Sexual Misconduct - 1st Degree	1	12	13
	Sexual Misconduct - 2nd Degree - Prior Offender	0	1	1
	Child Molestation - 2nd Degree	0	2	2
	Tampering with Utility Meter - 2nd Degree	1	1	2
	Tampering with Property of Another - 2nd Degree	0	3	3
	Tampering with Motor Vehicle - 2nd Degree	0	7	7
	Receiving Stolen Property - less than \$500	0	1	1
	Furnish Pornographic Material or Attempt to Furnish to Minor	0	1	1
	Resisting/Interfering with Arrest, Detention, or Stop	1	10	11
	Escape or Attempted Escape from custody	0	2	2
	Failure to Appear - misdemeanor	1	1	2
	Probation/Parole Violation	14	34	48
	Possession of up to 35 grams Marijuana	2	12	14
	Unlawful use of Drug Paraphernalia	1	2	3
	Possession of Imitation Controlled Drug	0	1	1
	Harassment by any Communication of Person <= 17 yrs of age	2	2	4
	Operated Vehicle on HWY without valid license -			
	1st or 2nd Offense	1	1	2
	Leaving Scene of Motor Vehicle Accident	0	1	1
	Total A Misdemeanors	47	151	198

Туре	Offense	Female	Male	Total
Misdemean				
Mis-B	Sexual Misconduct - 2nd Degree	0	3	3
	Property Damage - 2nd Degree	4	13	17
	Peace Disturbance, First Offense	4	3	7
	Trespass - 1st Degree	0	1	1
	Distribution of Prescription Medication by a person <18			
	on public/private school property or school bus	0	1	1
	Total B Misdemeanors	8	21	29
Mis-C	Assault - 3rd Degree	10	44	54
	Total C Misdemeanors	10	44	54
Ordinance	Possession of Drug Paraphernalia	1	0	1
	Disorderly Conduct	0	1	1
	Tampering	0	1	1
	Promoting Obsenity/Pornography	0	1	1
	Other	0	5	5
	Total Ordinance Offenses	1	8	9
Total Juveni	ile Offenses	30	82	112
Juv	Truancy	2	4	6
	Beyond Parental Control	6	8	14
	Habitually Absent from Home	4	2	6
	Behavior Injurious to Self/Others	1	17	18
	Status Offense - Other	1	1	2
	Abuse - Other Sexual	0	1	1
	Violation of Valid Court Order	16	49	65

	Number	Total Exits	Youth in	Total Youth		
	of	from	Facility	Served in FY14		
Facility	Beds	Facility	on 06/30/14	Per Facility		
Babler Lodge	20	43	19	62		
Bissell Hall	20	32	24	56		
Camp Avery	20	36	21	57		
Camp Avery Short-Term	10	24	12	36		
Community Learning Center	10	27	10	37		
Cornerstone	10	18	13	31		
Datema House	10	24	10	34		
Delmina Woods	10	24	9	33		
Delmina Woods Short-Term	10	22	9	31		
Discovery Hall	10	12	12	24		
Fort Bellefontaine	20	43	22	65		
Fulton Treatment Center	30	28	31	59		
Gentry Facility (Cabool)	20	40	19	59		
Girardot Center for Youth and Families	20	28	25	53		
Green Gables	10	16	8	24		
Hillsboro	20	30	10	40		
Hogan Street	30	31	30	61		
Langsford House	10	14	10	24		
Lewis and Clark	10	33	11	44		
Montgomery Facility	40	19	40	59		
Mount Vernon	30	41	30	71		
New Madrid Bend	20	35	20	55		
NW Regional Youth Center	30	25	31	56		
Rich Hill Facility	20	33	18	51		
Riverbend Treatment Facility	30	43	19	62		
Rosa Parks Center	10	18	13	31		
Sears Youth Center	50	74	60	134		
Sierra Osage	20	28	22	50		
Spanish Lake	20	35	24	59		
Twin Rivers	20	34	24	58		
Watkins Mill	50	76	53	129		
Waverly	40	69	42	111		
Wilson Creek	10	31	7	38		

Appendix B. Fiscal Year 2014 Facility Utilization

Circuit	County	Female	Male	Total	Circuit	County	Female	Male	Total
2	Adair	0	3	3	15	Lafayette	4	8	12
3	Grundy	0	2	2		Saline	2	10	12
	Mercer	0	1	1		Circuit 15 Total	6	18	24
	Circuit 3 Total	0	3	3	16	Jackson	3	49	52
4	Nodaway	0	1	1	17	Cass	0	9	9
	Worth	0	1	1		Johnson	0	2	2
	Circuit 4 Total	0	2	2		Circuit 17 Total	0	11	11
5	Andrew	0	2	2	18	Cooper	0	3	3
	Buchanan	3	10	13		Pettis	2	9	11
	Circuit 5 Total	3	12	15		Circuit 18 Total	2	12	14
6	Platte	1	6	7	19	Cole	0	2	2
7	Clay	4	21	25	20	Franklin	1	8	9
8	Carroll	0	4	4		Gasconade	1	2	3
	Ray	1	4	5		Circuit 20 Total	2	10	12
	Circuit 8 Total	1	8	9	21	St Louis County	14	70	84
9	Chariton	0	2	2	22	St Louis City	6	69	75
	Linn	0	1	1	23	Jefferson	4	25	29
	Sullivan	0	2	2	24	Madison	0	5	5
	Circuit 9 Total	0	5	5		St Francois	7	7	14
10	Marion	3	9	12		Ste Genevieve	0	4	4
	Monroe	0	2	2		Washington	0	3	3
	Circuit 10 Total	3	11	14		Circuit 24 Total	7	19	26
11	St Charles	7	39	46	25	Maries	0	1	1
12	Audrain	0	5	5		Phelps	0	4	4
	Montgomery	0	1	1		Pulaski	0	1	1
	Warren	0	1	1		Texas	0	4	4
	Circuit 12 Total	0	7	7		Circuit 25 Total	0	10	10
13	Boone	4	9	13	26	Camden	0	3	3
	Callaway	1	3	4		Laclede	0	3	3
	Circuit 13 Total	5	12	17		Miller	0	4	4
14	Howard	0	1	1		Morgan	0	3	3
	Randolph	1	5	6		Circuit 26 Total	0	13	13
	Circuit 14 Total	1	6	7					

Appendix C: Fiscal Year 2014 Commitments by Circuit and Commitment County

Circuit	County	Female	Male	Total	Circuit	County	Female	Male	Total
27	Bates	1	2	3	38	Christian	12	16	28
	Henry	1	0	1		Taney	1	6	7
	St Clair	0	1	1		Circuit 38 Total	13	22	35
	Circuit 27 Total	2	3	5	39	Barry	0	3	3
28	Cedar	0	2	2		Lawrence	0	1	1
	Vernon	1	6	7		Circuit 39 Total	0	4	4
	Circuit 28 Total	1	8	9	40	McDonald	1	12	13
29	Jasper	10	25	35		Newton	8	20	28
30	Benton	0	3	3		Circuit 40 Total	9	32	41
	Dallas	0	1	1	41	Macon	1	6	7
	Polk	1	2	3		Shelby	0	2	2
	Webster	1	6	7		Circuit 41 Total	1	8	9
	Circuit 30 Total	2	12	14	42	Crawford	0	6	6
31	Greene	4	23	27		Reynolds	0	1	1
32	Cape Girardeau	3	11	14		Wayne	0	3	3
	Perry	0	1	1		Circuit 42 Total	0	10	10
	Circuit 32 Total	3	12	15	43	Caldwell	0	1	1
33	Mississippi	1	8	9		Clinton	3	6	9
	Scott	2	20	22		Daviess	1	0	1
	Circuit 33 Total	3	28	31		De Kalb	3	0	3
34	New Madrid	1	1	2		Livingston	3	1	4
	Pemiscot	1	6	7		Circuit 43 Total	10	8	18
	Circuit 34 Total	2	7	9	44	Douglas	0	1	1
35	Dunklin	0	2	2		Ozark	0	2	2
36	Butler	2	5	7		Wright	0	3	3
	Ripley	0	1	1		Circuit 44 Total	0	6	6
	Circuit 36 Total	2	6	8	45	Lincoln	2	5	7
37	Carter	0	1	1					
	Howell	0	2	2		STATEWIDE	133	669	802
	Oregon	0	2	2					
	Circuit 37 Total	0	5	5					

Appendix C: Fiscal Year 2014 Commitments by Circuit and Commitment County

NOTE: There were no commitments from Circuit 1 during FY 2014.

- 1889 Training School for Boys in Boonville and the Training School for Girls in Chillicothe established.
- 1926 Training School for Negro Girls at Tipton was opened.
- 1946 The State Board of Training Schools was established in accordance with provisions of the 1945 Constitution. This represented a change from penal institutions to educational training schools for youth.
- 1948 Legislation established indeterminate sentencing, age ranges (12 years through 26 years for boys and 12 years through 20 years for girls) and aftercare.
- 1948 Governor Donnelly's "midnight raid" on Training School for Boys. After two youth were killed by violent offenders, the Governor and a convoy of armed officers removed 71 boys and transferred them to the state penitentiary. The Governor dismissed the entire board.
- 1948 Wendall E. Sears, Director (1948-1971)
- 1954 Desegregation of Reception
- 1956 Training School for Negro Girls closed and consolidated with the Training School for Girls in Chillicothe.
- 1957 Juvenile Code (or Unified Juvenile Court Act) passed—made the court a "treatment center rather than a punishment center." Bestowed exclusive juvenile court jurisdiction over delinquency, abuse and neglect, status offenses and adoption. Established blueprint for further development of custody and placement alternatives.
- 1962 Camp Avery Park Camp was opened where boys could be placed in a less institutional environment.
- 1964 Watkins Mill Park Camp was opened to further the movement toward "non-institutional" services for delinquent youth.
- 1970's Systematic agency planning for de-emphasis of large rural institutions and establishment of smaller treatment facilities. Aftercare services expanded.
- 1970 W. E. Sears Youth Center opened as an expansion of smaller non-institutional environments for youth.
- 1971 Frederick O. McDaniel, Director (1971-1975)

- 1971 DYS Advisory Board reappointed.
- 1972 First Group Homes established, first DYS venture into the community.
- 1974 The Omnibus Reorganization Act created the Division of Youth Services within the Department of Social Services. Age ranges were changed to 12 through 17 for both boys and girls.
- 1974 Group treatment approach adopted as the primary treatment modality.
- 1975 Scope of responsibility was broadened to include prevention services, comprehensive training programs, consultation, and information services to non-DYS agencies, technical assistance to local communities, and a statewide data information system. DYS Advisory Board expanded to 15 members.
- 1975 Max Brand, Director (1975-1978)
- 1975 Initial stages of re-organization with the Five Year Plan. The plan called for the closing of the training schools, expansion of community-based services, delinquency prevention programs, staff development and training, improved quality of programs, better education for youth, and effective research and evaluation.
- 1975 The Department of Elementary Education authorized to set educational standards for the Division of Youth Services as it has in its administration of the public school system. DYS schools become accredited.
- 1976 Short-term programs provide alternatives to long-term institutional care developed at Camp Pa-He-Tsi (later Green Gables Lodge) at Osage Beach and Group Home 6 in Springfield (Wilson Creek Group Home).
- 1978 Frederick O. McDaniel, Director (1978-1979)
- 1979 Keith Schafer, Director (1979-1981)
- 1980's Continuation of agency's direction toward regionalization and an expansion of the continuum of treatment. Regionalized treatment facilities continue to absorb youth from the Training Schools.
- 1980 Juvenile Court Diversion program established.
- 1981 Jim Hair, Director (1981-1984)
- 1981 Family Therapy initiated as part of the spectrum of care.

- 1981 Training School for Girls closed.
- 1983 Training School for Boys closed.
- 1984 Gary Sherman, Director (1984-1986)
- 1984 A developmental leadership framework was adopted as a means for further development of treatment programs and staff.
- 1986 Al Gage, Director (1986-1988)
- 1986 Division of Youth Services' educational programs entitled to state aid, providing greater legitimacy to the educational services provided. Local school districts, constituting the domicile of the youth placed in DYS education programs, pay toward the per pupil cost of educational services based on the average sum produced per child by the local tax effort.
- 1987 Blue Ribbon Commission recommendations result in greater appropriations for the Division of Youth Services.
- 1988 Mark D. Steward, Director (1988-2005)
- 1990 First day treatment program opened as Excel School in Springfield.
- 1991 Intensive Case Monitoring services began. Enhanced supervision, monitoring and support functions through frequent and consistent aftercare contact.
- 1992 Community Liaison Councils were expanded beyond a few regions to a statewide effort to link local communities to DYS facilities around the state by engaging citizens in educating the community, advising program leaders, and supporting positive youth development opportunities for DYS youth.
- 1993 Jobs Program allows youth in residential programs to perform community service for which they will receive payment, allowing youth to be seen as resources within the community. Earnings may be used by the youth to make restitution payments.
- 1994 National Council on Crime and Delinquency recognizes Missouri's national leadership for Excellence in Adolescent Care.
- 1995 Juvenile Crime Bill included provisions for determinate sentencing, granted DYS the ability to petition for increased stay up to age 21, removed the lower age limit for commitment and provided for the development of dual jurisdiction. As a result of the Crime Bill and the Fourth State Building Bond Issue, a number of new facilities for DYS were authorized.

- 1997 Department of Elementary and Secondary Education authorized DYS to graduate high school students who meet all the graduation requirements of the state of Missouri.
- 1999 Expansion of residential capacity through new facilities completed.
- 2001 American Youth Policy Forum identified Missouri as a "guiding light for reform" and found that its emphasis on treatment and least restrictive care is far more successful than incarceration-oriented programs.
- 2003 Study conducted by Dick Mendel, featured in ADVUCASEY magazine, identified Missouri's cost and recidivism rates as among the best in the country.
- 2003 Named as a model juvenile justice site by the Annie E. Casey Foundation, Edna McConnell Clark Foundation and the National Council on Crime and Delinquency. Recognition led to DYS hosting numerous juvenile justice authorities, legislators and corrections officials looking to launch reform efforts in other states.
- 2005 Paul Bolerjack, Director (2005-2007)
- 2007 Tim Decker, Director (2007-2013)
- 2008 DYS named winner of the Annie E. Casey Innovations in American Government Award in Children and Family System Reform from Harvard University.
- 2009 DYS is approved for Medicaid Rehabilitative Behavioral Health Service billing for existing rehabilitative services provided in community and moderate care programs, decreasing agency reliance on state general revenue funding.
- 2009 DYS launches effort to strengthen non-residential services. Day treatment programs begin transition to family and community support centers. New day treatment and resource center program opened at the MET Center with no new state funding and through a collaborative partnership with St. Louis County.
- 2010 DYS engages the Family and Community Trust (FACT) and designated Community Partnerships around the state in providing transition and community support services to DYS youth and families.
- 2010 Medicaid coverage for DYS youth is extended to provide continuity of care from commitment to discharge, strengthening transitions and increasing efficiency.
- 2012 DYS implements telepsychiatry pilot projects in partnership with the Department of Mental Health, University of Missouri School of Medicine Child and Adolescent Psychiatric Program, and the Missouri Telehealth Network.
- 2013 Phyllis Becker, Interim Director (2013 Current)