

Family Support Division MO HealthNet Division

Monthly Management Report September 2024

OUR MISSION

Empower Missourians to live safe, healthy, & productive lives





TABLE OF CONTENTS

Glossary		1
Temporar	y Assistance	
Figure 1	Temporary Assistance Families	4
Figure 2	Temporary Assistance Payments	4
Table 1	Statewide Summary	5
Table 2	Applications	6-7
Table 3	Families and Payments	8-9
Table 4	Families and Persons	10-11
Table 5	Work Activities	12-13
Table 6	Drug Testing	14
SNAP		
Figure 3	SNAP Households	16
Figure 4	SNAP Benefits	16
Table 7	Statewide Participation Summary	17
Table 8	Applications	18-19
Table 9	Participation	20-21
Table 10	Persons	22-23

MO HealthNet

Table 11	Statewide Eligibility Summary	. 26-27
Table 12	MO HealthNet Applications How Received	. 28-29
Table 13	MAGI Applications	. 30-31
Table 14	Non-MAGI Applications	. 32-33
Table 15	MAGI Families	. 34-35
Table 16	MAGI Children	. 36-37
Table 17	MAGI Parents/Caretakers	. 38-39
Table 18	Non-MAGI Aged, Blind and Disabled	. 40-41

TABLE OF CONTENTS

Table 19	Qualified Medicare Beneficiary, Specified Low-Income Medicare Beneficiary 4	2-43
Figure 5	MO HealthNet Recipients	44
Figure 6	MO HealthNet Payments	44
Table 20	MO HealthNet Persons Eligible at Month End	45
Figure 7	MO HealthNet Persons Eligible at Month End	45
Table 21	MO HealthNet Recipients and Payments 4	6-72
Table 22	Womens's Health Services Recipients and Payments	73

Note

- Payment data is for informational purposes only and is not meant to provide an auditable account of expenditures.
- Observe caution in use of percentages when the base for computations is small, especially if observations total less than 100.

Missouri Department of Social Services is an Equal Opportunity Employer. Services are provided on a non-discriminatory basis.

GLOSSARY

Definition of Categories of Assistance and Types of MO HealthNet Services

AIDS	Acquired Immune Deficiency Syndrome
BCCT	Breast & Cervical Cancer Treatment
BP	Blind Pension
CHIP, SCHIP	Children's Health Insurance Program
CRNA	Certified Registered Nurse Anesthetist
CSTAR	Comprehensive Substance Treatment and Rehabilitation
CWS	Child Welfare Services
DSS	Division of Social Services
DYS	Division of Youth Services
EPSDT	Early and Periodic Screening, Diagnosis and Treatment
FFM	Federally Facilitated Marketplace
FSD	Family Support Division
HDN	Homeless, Dependent, Neglected
ICF/ID	Intermediate Care Facilities for Individuals with Intellectual Disabilities
ID/DD	Intellectually Disabled/ Developmentally Disabled
MAGI	Modified Adjusted Gross Income
MHF	MO HealthNet for Families
MHABD	MO HealthNet for the Aged, Blind and Disabled
MHCC	MO HealthNet for Children in Care
MHD	MO HealthNet Division
МНК	MO HealthNet for Kids
MOCDD	Missouri Children with Developmental Disabilities
MPW	MO HealthNet for Pregnant Women
NC	Nursing Care - Cash program for recipients in practical/professional homes,
	domiciliary homes or boarding homes; NC-General Relief and NC-Aid to Blind
	Supplemental cases are included in the NC data and are not listed separately
PE	Presumptive Eligibility
QMB	Qualified Medicare Beneficiary
RCF	Residential Care Facility
SAB	Supplemental Aid to the Blind
SLMB	Specified Low-Income Medicare Beneficiary
SNAP	Supplemental Nutrition Assistance Program
SNF-ICF	Skilled Nursing Facility-Intermediate Care Facility
SSI-SP	Supplemental Security Income and State Supplementation
SP	State Supplementation Only
TEB	Transitional Employment Benefit
ТМН	Transitional MO HealthNet
UWHS	Uninsured Women's Health Services
VENDOR	Nursing Home/Other Institutions directly reimbursed by MO HealthNet

This page is intentionally left blank.

TEMPORARY ASSISTANCE

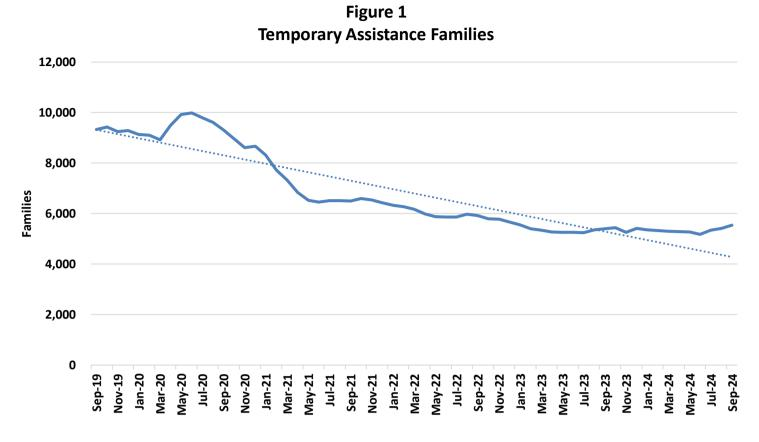


Figure 2 Temporary Assistance Payments

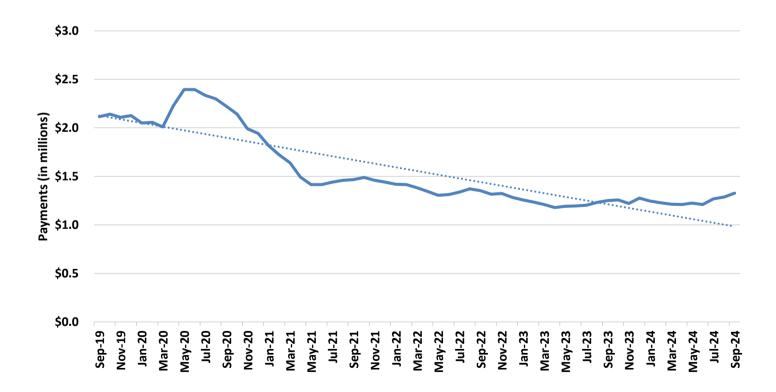


TABLE 1 TEMPORARY ASSISTANCE SEPTEMBER 2024

	Sep-2024	Aug-2024	Jul-2024	Sep-2023	CHANGE FROM LAST MONTH	CHANGE FROM 2 MONTHS AGO	CHANGE FROM LAST YEAR
*** TEMPORARY ASSISTANCE							
APPLICATIONS RECEIVED	1,520	1 0 4 0	1 0 2 5	1,771	-22.0%	-16.7%	-14.2%
		1,949	1,825				
APPLICATIONS APPROVED	460	492	563	491	-6.5%		-6.3%
APPLICATIONS REJECTED	1,311	1,076	1,087	1,153	21.8%		13.7%
APPLICATIONS PENDING	1,701	2,050	1,741	1,154	-17.0%		47.4%
AVERAGE DAYS TO PROCESS	42	31	28	26	35.4%	49.1%	62.5%
REVIEWS COMPLETED	327	327	352	394	0.0%	-7.1%	-17.0%
REVIEWS OVERDUE	148	146	142	42	1.4%	4.2%	252.4%
CHILDREN ONLY							
FAMILIES	2,396	2,415	2,424	2,674	-0.8%	-1.2%	-10.4%
CHILDREN	4,179	4,235	4,239	4,707	-1.3%		-11.2%
PAYMENTS	\$469,625	\$475,789	\$474,351	\$525,425	-1.3%		-10.6%
ONE PARENT	2.012	2 7 6 4	2 670	2 5 7 0	F F0/	0.4%	12.00/
FAMILIES	2,913	2,761	2,670	2,578	5.5%		13.0%
CHILDREN	5,548	5,241	5,007	4,829	5.9%		14.9%
PARENTS/CARETAKERS	2,917	2,761	2,671	2,579	5.7%		13.1%
PERSONS	8,465	8,002	7,678	7,408	5.8%		14.3%
PAYMENTS	\$778,234	\$727,135	\$706,330	\$674,188	7.0%	10.2%	15.4%
TWO PARENTS							
FAMILIES	230	242	243	151	-5.0%	-5.3%	52.3%
CHILDREN	602	640	674	369	-5.9%	-10.7%	63.1%
PARENTS/CARETAKERS	457	485	487	301	-5.8%	-6.2%	51.8%
PERSONS	1,059	1,125	1,161	670	-5.9%	-8.8%	58.1%
PAYMENTS	\$78,985	\$82,092	\$87,040	\$51,823	-3.8%	-9.3%	52.4%
ALL							
TOTAL FAMILIES	5,539	5,418	5,337	5,403	2.2%	3.8%	2.5%
TOTAL CHILDREN	10,329	10,116	9,920	9,905	2.1%		4.3%
TOTAL PARENTS/CARETAKERS	3,374	3,246	3,158	2,880	3.9%		17.2%
TOTAL PERSONS	13,703	13,362	13,078	12,785	2.6%		7.2%
TOTAL PAYMENTS	\$1,326,844	\$1,285,016	\$1,267,721	\$1,251,436	3.3%		6.0%
AVERAGE PER FAMILY	\$239.55	\$237.18	\$237.53	\$231.62	1.0%		3.4%
*** TEB							
APPLICATIONS APPROVED	20	16	12	44	25.0%	66.7%	-54.5%
APPLICATIONS REJECTED	59	65	62	111	-9.2%		-46.8%
FAMILIES	87	84	89	278	3.6%		-68.7%
CHILDREN	201	203	207	535	-1.0%		-62.4%
PARENTS/CARETAKERS	84	79	84	268	6.3%		-68.7%
PERSONS	285	282	291	803	1.1%		-64.5%
PAYMENTS	\$4,350	\$4,200	\$4,450	\$14,050	3.6%	-2.2%	-69.0%
*** TA DIVERSION							
FAMILIES	0	0	0	0	0.0%		0.0%
PAYMENTS	\$0	\$0	\$0	\$0	0.0%	0.0%	0.0%

TABLE 2 TEMPORARY ASSISTANCE APPLICATIONS SEPTEMBER 2024

	RECEIVED	APPROVED	REJECTED	PROCESSED
STATEWIDE	1,520	460	1,311	1,771
ADAIR	4	4	7	11
ANDREW	2	2	0	2
ATCHISON	1	0	0	0
AUDRAIN	4	1	4	5
BARRY	6	1	9	10
BARTON	5	2	1	3
BATES	6	1	3	4
BENTON	0	2	4	6
BOLLINGER	4	2	1	3
BOONE	33	14	23	37
BUCHANAN	32	8	32	40
BUTLER	7	4	6	10
CALDWELL				
	2	1	2	3
CALLAWAY	6	2	3	5
	5	1	7	8
CAPE GIRARDEAU	22	8	18	26
CARROLL	1	0	1	1
CARTER	0	1	0	1
CASS	12	4	17	21
CEDAR	8	1	5	6
CHARITON	0	0	3	3
CHRISTIAN	13	5	16	21
CLARK	1	1	0	1
CLAY	53	19	39	58
CLINTON	3	1	4	5
COLE	15	5	10	15
COOPER	1	0	5	5
CRAWFORD	10	2	7	9
DADE	2	1	0	1
DALLAS	3	1	2	3
DAVIESS	1	0	0	0
DE KALB	0	1	1	2
DENT	1	1	2	3
DOUGLAS	4	3	4	7
DUNKLIN	13	3	9	12
FRANKLIN	19	3	19	22
GASCONADE	0	0	3	3
GENTRY	0	0	1	1
GREENE	80	28	65	93
GRUNDY	2	0	1	1
HARRISON	1	0	- 1	- 1
HENRY	0	1	1	2
HICKORY	3	0	1	1
HOLT	0	0	0	0
HOWARD	0			3
HOWELL	9	0	3	3
		2		
IRON	6		4	6
JACKSON	265	69	234	303
JASPER	35	10	33	43
JEFFERSON	29	6	26	32
JOHNSON	6	3	3	6
KNOX	0	0	0	0
LACLEDE	10	4	6	10
LAFAYETTE	9	4	3	7
LAWRENCE	8	2	6	8
LEWIS	1	1	3	4
LINCOLN	12	4	6	10

TABLE 2 TEMPORARY ASSISTANCE APPLICATIONS SEPTEMBER 2024

	RECEIVED	APPROVED	REJECTED	PROCESSED
LINN	5	1	4	5
LIVINGSTON	3	0	4	4
MACON	4	0	2	2
MADISON	2	2	2	4
MARIES	3	1	4	5
MARION	12	2	6	8
MCDONALD	11	2	7	9
MERCER	2	1	0	1
MILLER	5	1	3	4
MISSISSIPPI	3	4	7	11
MONITEAU	2	0	3	3
MONROE	2	0	1	1
MONTGOMERY	2	0	3	3
MORGAN	1	1	3	4
NEW MADRID	13	7	8	15
NEWTON	15			
-		2	16	18
NODAWAY OREGON	6	3	6	9
	4	2	6	8
OSAGE	0	0	0	0
OZARK	5	0	3	3
PEMISCOT	11	5	9	14
PERRY	3	0	3	3
PETTIS	9	5	16	21
PHELPS	10	1	11	12
PIKE	3	3	4	7
PLATTE	17	5	12	17
POLK	14	3	16	19
PULASKI	11	2	11	13
PUTNAM	2	1	1	2
RALLS	1	0	0	0
RANDOLPH	9	6	7	13
RAY	7	3	5	8
REYNOLDS	1	0	1	1
RIPLEY	6	3	0	3
SALINE	7	0	6	6
SCHUYLER	0	0	1	1
SCOTLAND	0	0	0	0
SCOTT	16	5	15	20
SHANNON	3	1	1	2
SHELBY	2	0	1	1
ST CHARLES	23	9	30	39
ST CLAIR	3	1	3	4
ST FRANCOIS	19	5	15	20
ST LOUIS CITY	131	38	118	156
ST LOUIS COUNTY	251	62	208	270
STE GENEVIEVE	4	1	0	270
	4	3		
STODDARD			10	13
STONE	6	4	3	7
	3	1	1	2
TANEY	14	1	11	12
TEXAS	4	2	4	6
VERNON	11	4	1	5
WARREN	3	2	3	5
WASHINGTON	10	4	7	11
WAYNE	4	3	6	9
WEBSTER	11	4	5	9
WORTH	0	0	0	0
WRIGHT	3	1	3	4
NOT AVAILABLE	2	2	2	4

TABLE 3 TEMPORARY ASSISTANCE FAMILIES AND PAYMENTS SEPTEMBER 2024

	CHILD ONLY	ONE PARENT	TWO PARENT	TOTAL	TOTAL	AVE PAYMENT	TEB	TEB
	FAMILIES	FAMILIES	FAMILIES	FAMILIES	PAYMENTS	PER FAMILY	FAMILIES	PAYMENTS
STATEWIDE	2,396	2,913	230	5,539	\$1,326,844	\$239.55	87	\$4,350
ADAIR	13	13	1	27	\$6,751	\$250.04	0	\$0
ANDREW	5	3	0	8	\$1,718	\$214.75	0	\$0
ATCHISON	0	0	0	0	\$0	· · · · · · · · · · · · · · · · · · ·	0	\$0
AUDRAIN	9	15	1	25	\$5,644	\$225.76	0	\$0
BARRY	12	9	0	21	\$4,554	\$216.86	1	\$50
BARTON	1	9	1	11	\$2,997	\$272.45	0	\$0 ¢0
BATES	5	6	0	11	\$2,305	\$209.55	0	\$0 \$0
BENTON BOLLINGER	10	8	0	18	\$4,278		0	\$0 \$0
BOLLINGER	63	89	0	11 155	\$2,658 \$36,352	\$241.64 \$234.53	0	\$0 \$150
BUCHANAN	64	78	8	155		\$237.84	2	\$150
BUTLER	42	25	8 2	69	\$35,676 \$15,486	·	0	\$100 \$0
CALDWELL	2	23	1	5	\$15,480	\$224.43	0	\$0 \$0
CALLAWAY	19	15	2	36	\$1,370	\$213.20	0	\$0 \$0
CALLAWAT	8	4	0	12	\$3,069	\$255.75	0	\$0 \$0
CAPE GIRARDEAU	36	30	0	66	\$15,489	\$234.68	1	\$50
CARROLL	4	2	0	6	\$1,380	\$230.00	0	\$30 \$0
CARTER	1	2	0	3	\$1,380	\$259.67	0	\$0 \$0
CASS	17	15	3	35	\$7,418	\$211.94	2	\$100
CEDAR	9	9	1	19	\$4,528	\$238.32	1	\$50
CHARITON	4	0	0	4	\$740	\$185.00	0	\$0
CHRISTIAN	18	18	2	38	\$9,197	\$242.03	0	\$0
CLARK	1	3	0	4	\$1,004	\$251.00	0	\$0
CLAY	44	79	12	135	\$33,895	\$251.07	2	\$100
CLINTON	2	3	0	5	\$1,169	\$233.80	0	\$0
COLE	32	39	2	73	\$16,933	\$231.96	1	\$50
COOPER	4	5	0	9	\$2,150	\$238.89	0	\$0
CRAWFORD	15	3	0	18	\$3,794	\$210.78	0	\$0
DADE	2	6	0	8	\$1,968	\$246.00	0	\$0
DALLAS	9	6	0	15	\$3,564	\$237.60	0	\$0
DAVIESS	1	2	0	3	\$866	\$288.67	0	\$0
DE KALB	2	2	1	5	\$1,578	\$315.60	0	\$0
DENT	11	3	0	14	\$2,554	\$182.43	0	\$0
DOUGLAS	6	8	0	14	\$3,074	\$219.57	0	\$0
DUNKLIN	57	44	4	105	\$24,367	\$232.07	1	\$50
FRANKLIN	35	17	3	55	\$11,802	\$214.58	1	\$50
GASCONADE	4	6	0	10	\$2,239	\$223.90	0	\$0
GENTRY	1	1	0	2	\$428	\$214.00	0	\$0
GREENE	109	154	37	300	\$74,686		9	\$450
GRUNDY	6	3	0	9	\$1,840		0	\$0
HARRISON	8	6	0	14	\$2,687		0	\$0
HENRY	12	11	2	25	\$5 <i>,</i> 998		0	\$0
HICKORY	5	6	0	11	\$2,655		0	\$0
HOLT	1	3	0	4	\$935		0	\$0
HOWARD	3	3	0	6	\$1,257		0	\$0
HOWELL	29	25	1	55	\$12,369	·	1	\$50
IRON	5	4	1	10	\$2,271	\$227.10	0	\$0
JACKSON	314	581	39	934	\$233,799		20	\$1,000
JASPER	63	65	11	139	\$34,427	\$247.68	4	\$200
JEFFERSON	31	48	1	80	\$19,850		0	\$0
JOHNSON	10	22	0	32	\$8,009		1	\$50
KNOX	1	1	0	2	\$478		0	\$0
LACLEDE	27	16	1	44	\$10,067	\$228.80	0	\$0
LAFAYETTE	12	11	0	23	\$4,590		0	\$0
LAWRENCE	10	12	1	23	\$5,611		0	\$0
LEWIS	3	3	0	6	\$1,608		0	\$0
LINCOLN	19	22	1	42	\$10,362	\$246.71	1	\$50

TABLE 3 TEMPORARY ASSISTANCE FAMILIES AND PAYMENTS SEPTEMBER 2024

	CHILD ONLY	ONE PARENT	TWO PARENT	TOTAL	TOTAL	AVE PAYMENT	TEB	TEB
	FAMILIES	FAMILIES	FAMILIES	FAMILIES	PAYMENTS	PER FAMILY	FAMILIES	PAYMENTS
LINN	8	0	0	8	\$1,173	\$146.63	1	\$50
LIVINGSTON	2	1	0	3	\$504	\$168.00	0	\$0
MACON	2	3	0	5	\$1,425	\$285.00	0	\$0
MADISON	8	7	0	15	\$3,405	\$227.00	1	\$50
MARIES	0	1	0	1	\$468	\$468.00	0	\$0
MARION	12	20	1	33	\$8,720	\$264.24	1	\$50
MCDONALD	17	5	3	25	\$5,776	\$231.04	1	\$50
MERCER	0	0	0	0	\$0	\$0.00	0	\$0
MILLER	15	7	0	22	\$5,387	\$244.86	0	\$0
MISSISSIPPI	17	14	2	33	\$9,180	\$278.18	0	\$0
MONITEAU	1	1	0	2	\$355	\$177.50	0	\$0
MONROE	1	3	0	4	\$654	\$163.50	0	\$0
MONTGOMERY	3	1	0	4	\$838	\$209.50	0	\$0
MORGAN	17	4	0	21	\$4,721	\$224.81	0	\$0
NEW MADRID	9	28	0	37	\$8,983	\$242.78	0	\$0
NEWTON	26	20	4	50	\$11,645	\$232.90	1	\$50
NODAWAY	3	6	1	10	\$2,065	\$206.50	- 0	\$0
OREGON	5	7	0	12	\$2,974	\$247.83	0	\$0 \$0
OSAGE	1	4	1	6	\$1,831	\$305.17	0	\$0 \$0
OZARK	5	4	0	9	\$1,984	\$220.44	0	\$0 \$0
PEMISCOT	29	23	1	53	\$1,384	\$240.30	1	\$0 \$50
PERRY	7	23	0	13	\$12,730	\$199.77	0	\$30 \$0
PETTIS	34	31	6	71	\$2,597	\$199.77	1	\$0 \$50
PHELPS				35			2	
	15	19	1		\$7,489	\$213.97		\$100
PIKE	5	6	2	13	\$3,194	\$245.69	0	\$0
PLATTE	14	29	1	44	\$12,102	\$275.05	0	\$0
POLK	11	11	2	24	\$5,647	\$235.29	0	\$0
PULASKI	16	19	0	35	\$7,819	\$223.40	1	\$50
PUTNAM	0	3	0	3	\$730	\$243.33	0	\$0
RALLS	1	3	0	4	\$1,139	\$284.75	0	\$0
RANDOLPH	12	13	3	28	\$7,571	\$270.39	0	\$0
RAY	7	7	0	14	\$2,976	\$212.57	0	\$0
REYNOLDS	5	1	0	6	\$1,264	\$210.67	0	\$0
RIPLEY	7	5	2	14	\$3,316	\$236.86	0	\$0
SALINE	22	7	3	32	\$7,563	\$236.34	0	\$0
SCHUYLER	0	1	0	1	\$234	\$234.00	0	\$0
SCOTLAND	0	1	1	2	\$409	\$204.50	0	\$0
SCOTT	44	27	2	73	\$16,910		2	\$100
SHANNON	6	3	1	10	\$2,421	\$242.10	0	\$0
SHELBY	0	1	0	1	\$234		0	\$0
ST CHARLES	34	54	2	90	\$22,294	\$247.71	2	\$100
ST CLAIR	5	1	1	7	\$1,460	\$208.57	0	\$0
ST FRANCOIS	42	34	1	77	\$16,917	\$219.70	1	\$50
ST LOUIS CITY	277	309	26	612	\$144,955	\$236.85	5	\$250
ST LOUIS COUNTY	300	428	15	743	\$171,069	\$230.24	12	\$600
STE GENEVIEVE	4	3	0	7	\$1,660	\$237.14	0	\$0
STODDARD	13	20	0	33	\$7,750		0	\$0
STONE	6	11	2	19	\$5,177	\$272.47	0	\$0
SULLIVAN	3	3	0	6	\$1,980		0	\$0
TANEY	15	19	1	35	\$9,258		0	\$0
TEXAS	5	10	1	16	\$4,045	\$252.81	0	\$0
VERNON	12	14	0	26	\$7,563	\$290.88	0	\$0
WARREN	17	17	0	34	\$8,014	\$235.71	1	\$50
WASHINGTON	13	10	0	23	\$5,707	\$248.13	0	\$30 \$0
WAYNE	6	10	0	17	\$3,707		0	\$0 \$0
	5	9	2	17	\$4,524	\$266.12		\$0 \$100
WEBSTER							2	
WORTH	0	0	0	0	\$0	·	0	\$0 ¢0
WRIGHT	8	12	0	20	\$4,403		0	\$0 ¢50
NOT AVAILABLE	4	14	0	18	\$4,244	\$235.78	1	\$50

TABLE 4 TEMPORARY ASSISTANCE FAMILIES AND PERSONS SEPTEMBER 2024

			PARENTS/	DEDCONC	TEB				
	FAMILIES	CHILDREN		PERSONS	FAMILIES		PARENTS/	PERSONS	TA & TEB
	RECEIVING	RECEIVING	RECEIVING	RECEIVING	RECEIVING	RECEIVING 201	CARETAKERS	RECEIVING 285	PERSONS
STATEWIDE ADAIR	5,539	10,329 49	3,374	13,703	87 0	201	84 0	285	13,988
ANDREW	8	49 14	15 3	64 17	0	0	0	0	64 17
ATCHISON	0	0	3 0	0	0	0	0	0	0
				-					56
AUDRAIN BARRY	25 21	39 34	17 9	56	0	0	0	0	47
		22	9	43	0	3	1		33
BARTON	11	22	6	33	0	0	0	0	28
BATES	11 18			28	0		0	0	36
BENTON		28	8	36		0	-	0	29
BOLLINGER	11	22	7	29	0	0	0	0	
BOONE	155	280	95	375	3	7	3	10	385
BUCHANAN	150	272	95	367	2		2	9	376
BUTLER	69	123	29	152	0	0	0	0	152
CALDWELL	5	12	4	16	0	0	0	0	16
CALLAWAY	36	68	19	87	0	0	0	0	87
	12	24	4	28	0	0	0	0	28
CAPE GIRARDEAU	66	126	30	156	1	2	1	3	159
CARROLL	6	12	2	14	0	0	0	0	14
CARTER	3	9	2	11	0	0	0	0	11
CASS	35	57	21	78	2	7	2	9	87
CEDAR	19	35	11	46	1	2	1	3	49
CHARITON	4	6		6	0	0	0	0	6
CHRISTIAN	38	63	24	87	0	0	0	0	87
CLARK	4	7	3	10	0	0	0	0	10
CLAY	135	252	101	353	2	4	2	6	359
CLINTON	5	11	3	14	0	0	0	0	14
COLE	73	136		179	1	2	1	3	182
COOPER	9	20	5	25	0	0	0	0	25
CRAWFORD	18	27	3	30	0	0	0	0	30
DADE	8	15	6	21	0	0	0	0	21
DALLAS	15	20	6	26	0	0	0	0	26
DAVIESS	3	8	2	10	0	0	0	0	10
DE KALB	5	9	4	13	0	0	0	0	13
DENT	14	22	3	25	0	0	0	0	25
DOUGLAS	14	25		33	0		0	0	33
DUNKLIN	105	188		240	1	1	0	1	241
FRANKLIN	55	96	+	119	1		1	7	126
GASCONADE	10	22	6	28	0		0	0	28
GENTRY	2	3		4	0		0	0	4
GREENE	300	587	228	815	9		9	32	847
GRUNDY	9	14		17	0		0	0	17
HARRISON	14	20		26	0		0	0	26
HENRY	25	46		61	0		0	0	61
HICKORY	11	17	6	23	0		0	0	23
HOLT	4	6		9	0		0	0	9
HOWARD	6	10		13	0		0	0	13
HOWELL	55	89		116	1		1	2	118
IRON	10	22		28	0		0	0	28
JACKSON	934	1,865		2,523	20		20	64	2,587
JASPER	139	262		349	4		3	9	358
JEFFERSON	80	145		195	0		0	0	195
JOHNSON	32	54		76	1	2	1	3	79
KNOX	2	4		5	0		0	0	5
LACLEDE	44	82	18	100	0		0	0	100
LAFAYETTE	23	33		44	0		0	0	44
LAWRENCE	23	45	14	59	0		0	0	59
LEWIS	6	11	3	14	0	}	0	0	14
LINCOLN	42	85	24	109	1	2	1	3	112

TABLE 4 TEMPORARY ASSISTANCE FAMILIES AND PERSONS SEPTEMBER 2024

	FAMILIES	CHILDREN	PARENTS/ CARETAKERS	PERSONS	TEB FAMILIES	TEB CHILDREN	TEB PARENTS/	TEB PERSONS	TOTAL TA & TEB
	RECEIVING	RECEIVING	RECEIVING	RECEIVING	RECEIVING	RECEIVING	CARETAKERS	RECEIVING	PERSONS
LINN	8	10	0	10	1	6	1	7	17
LIVINGSTON	3	5	1	6	0	0	0	0	6
MACON	5	16	3	19	0	0	0	0	19
MADISON	15	32	7	39	1	3	1	4	43
MARIES	1	1	1	2	0	0	0	0	2
MARION	33	58	22	80	1	4	1	5	85
MCDONALD	25	53	11	64	1	4	1	5	69
MERCER	0	0	0	0	0	0	0	0	0
MILLER	22	45	7	52	0	0	0	0	52
MISSISSIPPI	33	66	18	84	0	0	0	0	84
MONITEAU	2	3	1	4	0	0	0	0	4
MONROE	4	4	3	7	0	0	0	0	7
MONTGOMERY	4	6	1	7	0	0	0	0	7
MORGAN	21	39	4	43	0	0	0	0	43
NEW MADRID	37	69	28	97	0	0	0	0	97
NEWTON	50	89	28	117	1	3	2	5	122
NODAWAY	10	14	8	22	0	0	0	0	22
OREGON	12	18	7	25	0	0	0	0	25
OSAGE	6	17	6	23	0	0	0	0	23
OZARK	9	15	4	19	0	0	0	0	19
PEMISCOT	53	99	25	124	1	1	1	2	126
PERRY	13	18	6	24	0	0	0	0	24
PETTIS	71	153	43	196	1	1	1	2	198
PHELPS	35	61	21	82	2	4	2	6	88
PIKE	13	27	10	37	0	0	0	0	37
PLATTE	44	95	31	126	0	0	0	0	126
POLK	24	48	15	63	0	0	0	0	63
PULASKI	35	57	19	76	1	1	0	1	77
PUTNAM	3	5	3	8	0	0	0	0	8
RALLS	4	9	3	12	0	0	0	0	12
RANDOLPH	28	49	19	68	0	0	0	0	68
RAY	14	21	7	28	0	0	0	0	28
REYNOLDS	6	11	1	12	0	0	0	0	12
RIPLEY	14	24	9	33	0	0	0	0	33
SALINE	32	64	13	77	0	0	0	0	77
SCHUYLER	1	1	1	2	0	0	0	0	2
SCOTLAND	2	2	3	5	0	0	0	0	5
SCOTT	73	133	31	164	2	4	2	6	170
SHANNON	10	21	5	26	0	0	0	0	26
SHELBY	1	1	1	2	0	0	0	0	2
ST CHARLES	90	155	- 58	213	2	4	2	6	219
ST CLAIR	7	10		13	0	0	0	0	13
ST FRANCOIS	77	132	36	168	1	1	1	2	170
ST LOUIS CITY	612	1,167	362	1,529	5	10	5	15	1,544
ST LOUIS COUNTY	743	1,328		1,786	12	26	12	38	1,824
STE GENEVIEVE	7	1,520	3	1,700	0	0	0	0	14
STODDARD	33	58		78	0	0	0	0	78
STONE	19	41	15	56	0	0	0	0	56
SULLIVAN	6	11	3	14	0	0	0	0	14
TANEY	35	61	21	82	0	0	0	0	82
TEXAS	35	34		46	0	0	0	0	46
VERNON	26	49		63	0	0	0	0	63
WARREN	34	49	14	74	0	3	0	3	77
WASHINGTON	23	49	10	59	0	0	0	0	59
WAYNE	17	34		45	0	0	0	0	45
WEBSTER	16	30		43	2	4	2	6	49
WORTH	0	0		0	0	0	0	0	0
WRIGHT		35	12	47	0	0	0	0	47

TABLE 5WORK ACTIVITIES OF PERSONS RECEIVING TEMPORARY ASSISTANCEAS OF SEPTEMBER 30, 2024

	TOTAL	EDUCATION	VOC EDUC	04/55/		JOB		
	PERSONS	RELATED TO	AND	CWEP/	ON-THE-JOB	SEARCH/	JOB	
	ENROLLED	EMPLOYMENT	TRAINING	AWEP	TRAINING	READINESS	ENTRY	OTHER
STATEWIDE	612	30	55	8	1	231	300	41
ADAIR	1	0	0	0	0	0	1	0
ANDREW	0	0	0	0	0	0	0	0
ATCHISON	0	0	0	0	0	0	0	0
AUDRAIN	1	0	0	0	0	0	0	1
BARRY	2	0	0	0	0	1	1	0
BARTON	0	0	0	0	0	0	0	0
BATES	3	0	1	0	0	1	3	0
BENTON	1	0	1	0	0	0	0	0
BOLLINGER	0	0	0	0	0	0	0	0
BOONE	22	0	3	0	0	4	14	2
BUCHANAN	6	1	0	0	0	1	2	2
BUTLER	8	0	2	0	0	3	3	0
CALDWELL	0	0	0	0	0	0	0	0
CALLAWAY	6	0	1	0	0	4	1	1
CAMDEN	2	0	0	0	0	1	1	0
CAPE GIRARDEAU	7	1	0	0	0	4	5	0
CARROLL	1	0	0	0	0	2	0	0
CARTER	0	0	0	0	0	0	0	0
CASS	7	0	1	0	0	3	4	0
CEDAR	3	0	0	0	0	2	1	0
CHARITON	0	0	0	0	0	0	0	0
CHRISTIAN	3	1	0	0	0	2	0	0
CLARK	0	0	0	0	0	0	0	0
CLAY	24	1	3	0	0	4	13	4
CLINTON	0	0	0	0	0	0	0	0
COLE	13	0	0	0	0	6	9	1
COOPER	1	0	0	0	0	1	0	0
CRAWFORD	0	0	0	0	0	0	0	0
DADE	1	0	0	0	0	0	1	0
DALLAS	1	0	0	0	0	1	0	0
DAVIESS	0	0	0	0	0	0	0	0
DE KALB	0	0	0	0	0	0	0	0
DENT	1	0	0	0	0	1	0	0
DOUGLAS	2	0	0	0	0	1	1	0
DUNKLIN	12	0	0	0	0	11	1	1
FRANKLIN	3	0	0	0	0	1	1	1
GASCONADE	1	0	0	0	0	0	1	0
GENTRY	0	0	0	0	0	0	0	0
GREENE	54	5	2	0	0	15	34	3
GRUNDY	0	0	0	0	0	0	0	0
HARRISON	0	0	0	0	0	0	0	0
HENRY				0				0
HICKORY	3	0 0	1	0	0	3	1	
	1							0
HOLT	0	0	0	0	0	0	0	0
HOWARD	0	0	0	0	0	0	0	0
HOWELL	1	0	0	0	0	1	0	0
IRON	1	0	0	0	0	0	1	0
JACKSON	155	6	12	8	0	58	79	3
JASPER	24	11	1	0	1	4	8	3
JEFFERSON	4	0	1	0	0	1	3	0
JOHNSON	5	0	2	0	0	0	3	0
KNOX	1	0	0	0	0	0	1	0
LACLEDE	3	0	0	0	0	0	3	0
LAFAYETTE	2	0	0	0	0	1	1	0
LAWRENCE	1	0	0	0	0	0	1	0
LEWIS	1	0	0	0	0	0	1	0
LINCOLN	5	0	1	0	0	2	3	0

TABLE 5WORK ACTIVITIES OF PERSONS RECEIVING TEMPORARY ASSISTANCEAS OF SEPTEMBER 30, 2024

	TOTAL	TOTAL EDUCATION VOC EDUC		JOB				
	PERSONS	RELATED TO	AND	CWEP/	ON-THE-JOB	SEARCH/	JOB	
	ENROLLED	EMPLOYMENT	TRAINING	AWEP	TRAINING	READINESS	ENTRY	OTHER
LINN	0	0	0	0	0	0	0	0
LIVINGSTON	0	0	0	0	0	0	0	0
MACON	1	0	0	0	0	0	0	1
MADISON	1	0	0	0	0	0	1	0
MARIES	0	0	0	0	0	0	0	0
MARION	3	0	0	0	0	2	1	0
MCDONALD	1	0	0	0	0	0	1	0
MERCER	0	0	0	0	0	0	0	0
MILLER	2	0	0	0	0	0	1	1
MISSISSIPPI	5	0	0	0	0	5	1	0
MONITEAU	0	0	0	0	0	0	0	0
MONROE	0	0	0	0	0	0	0	0
MONTGOMERY	0	0	0	0	0	0	0	0
MORGAN	1	0	0	0	0	0	1	0
NEW MADRID	6	0	1	0	0	1	2	2
NEWTON	5	0	1	0	0	2	3	0
NODAWAY	1	0	0	0	0	1	0	0
OREGON	4	0	0	0	0	3	2	0
OSAGE	2	0	1	0	0	0	1	0
OZARK	1	0	1	0	0	0	0	0
PEMISCOT	4	0	0	0	0	1	3	0
PERRY	0	0	0	0	0	0	0	0
PETTIS	11	2	1	0	0	2	8	0
PHELPS	3	1	1	0	0	0	0	1
PIKE	3	0	0	0	0	2	1	1
PLATTE	7	1	1	0	0	3	3	1
POLK	0	0	0	0	0	0	0	0
PULASKI	4	0	0	0	0	1	3	1
PUTNAM	1	0	0	0	0	1	0	0
RALLS	0	0	0	0	0	0	0	0
RANDOLPH	2	0	0	0	0	1	0	1
RAY	1	0	0	0	0	1	0	0
REYNOLDS	0	0	0	0	0	0	0	0
RIPLEY	3	0	0	0	0	3	0	0
SALINE	3		0	0	0	3	0	0
SCHUYLER	0	0	0	0	0	0	0	0
SCOTLAND	0	0	0	0	0	0	0	0
SCOTT	4	0	2	0	0	1	1	0
SHANNON	1	0	0	0	0	0	1	0
SHELBY	0	0	0	0	0	0	0	0
ST CHARLES	7	0	0	0	0	4	2	1
ST CLAIR	1	0	0	0	0	1	0	0
ST FRANCOIS	8	0	0	0	0	3	5	1
ST LOUIS CITY	33	0	2	0	0	10	20	3
ST LOUIS COUNTY	56		5	0	0	20	29	4
STE GENEVIEVE	0		0	0	0	0	0	0
STODDARD	6		2	0	0	2	2	0
STONE	3	0	1	0	0	2	0	0
SULLIVAN	0	0	0	0	0	0	0	0
TANEY	1	0	1	0	0	1	0	0
TEXAS	4	0	0	0	0	4	0	0
VERNON	3	0	1	0	0	3	0	0
WARREN	6	0	0	0	0	4	2	0
WASHINGTON	3	0	0	0	0	3	0	0
WAYNE	1	0	0	0	0	0	1	0
WEBSTER	2	0	0	0	0	1	1	0
WORTH	0	0	0	0	0	0	0	0

TABLE 6 TEMPORARY ASSISTANCE DRUG TESTING SEPTEMBER 2024

		CY 2024-				
	Sep-2024	TO-DATE	CY2023	CY 2022	CY 2021	CY 2020
DRUG TESTING						
# OF DRUG TEST REFERRALS DUE TO SCREENING	5	37	31	52	55	57
# OF DRUG TEST REFERRALS DUE TO HIGHWAY PATROL MATCH	0	19	42	60	109	125
COUNT OF POSITIVE DRUG TESTS	0	6	0	0	3	2
COUNT OF NEGATIVE DRUG TESTS	0	7	15	15	13	36
COUNT OF DID NOT COOPERATE	0	0	0	0	1	0
COUNT OF NO SHOWS	0	23	54	78	141	203
COUNT OF UNABLE TO LOCATE	0	0	0	1	0	0
# PENDING TESTS BUT TA CASE CLOSES	1	2	1	5	1	4
TREATMENT						
# THAT WAIVED DRUG TEST AND IN TREATMENT	1	3	7	14	15	31
# IN TREATMENT FROM SCREENING & TESTED POSITIVE	0	5	0	6	4	6
# IN TREATMENT FROM HP MATCH & TESTED POSITIVE	0	1	0	1	1	1
# REFERRED THAT COMPLETED TREATMENT (CMP)	0	0	0	0	1	1
# REFERRED THAT DID NOT NEED TREATMENT (ACM)	0	1	1	0	0	0
# REFERRED THAT DID NOT COMPLETE TREATMENT (RFA,RET,RTC)	0	1	5	1	8	14
# REFERRED THAT TA CASE CLOSED PRIOR TO TREATMENT COMPLETION (CLO)	0	5	3	13	6	21
DISQUALIFICATIONS						
FAILED TO COOPERATE WITH MANDATORY SCREENING QUESTIONS (MSQ)	0	10	8	8	28	27
FAILED TO PROVIDE A VALID SAMPLE (DNC)	0	0	0	1	1	0
DID NOT SHOW-UP FOR DRUG TEST (DNS)	0	24	52	98	139	196
DRUG TEST RETURNED POSITIVE RESULT (DTP)	0	0	0	0	0	0
FAILURE TO PARTICIPATE IN MANDATORY TREATMENT (TRP)	0	8	9	6	12	9
FAILURE TO COMPLETE MANDATORY TREATMENT (TRC)	0	0	0	0	0	1
DRUG TEST RETURNED POSITIVE RESULT - 6 MONTHS (DP6)	0	1	0	0	0	0
DID NOT SHOW-UP FOR DRUG TEST - 6 MONTHS (6NS)	0	0	0	0	2	11
FAILED TO PROVIDE A VALID SAMPLE - 6 MONTHS (6FC)	0	0	0	0	0	0
VIOLATION OR MISUSE OF TA FUNDS BY PROTECTIVE PAYEE (PPV)	0	0	1	0	0	0

Note: The figures above represent outcomes reported throughout the month. A Temporary Assistance (TA) participant may be included in one or more of the reporting categores during a given month. The process of drug testing TA participants involves a number of steps. For example, a participant may be referred for testing one month, scheduled to test the following month, and receive test results the month after being tested. Thus, results will not equal referrals in any given month.





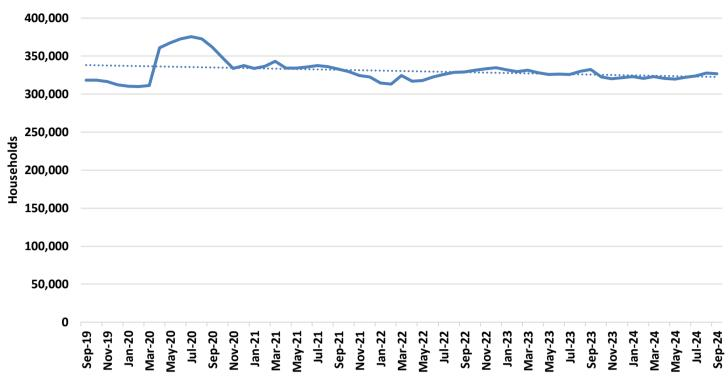


Figure 4 SNAP Benefits

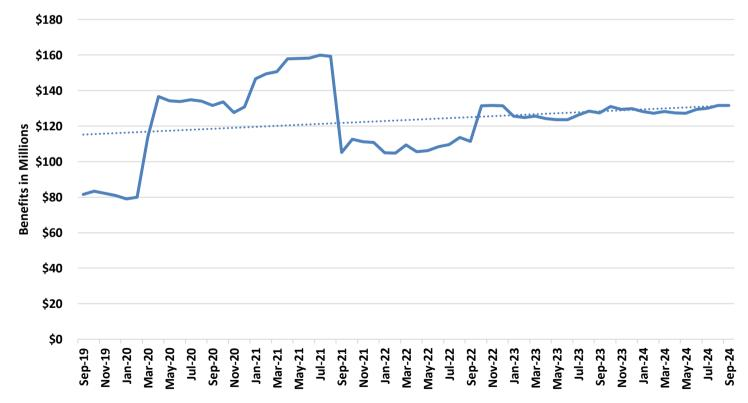


TABLE 7SNAP PROGRAM PARTICIPATIONSEPTEMBER 2024

	Sep-2024	Aug-2024	Jul-2024	Sep-2023	CHANGE FROM LAST MONTH	CHANGE FROM 2 MONTHS AGO	CHANGE FROM LAST YEAR
APPLICATIONS RECEIVED	46,912	57,829	54,799	54,111	-18.9%	-14.4%	-13.3%
APPLICATIONS APPROVED	29,535	34,405	35,402	32,327	-14.2%	-16.6%	-8.6%
APPLICATIONS REJECTED	21,162	18,802	22,191	16,792	12.6%	-4.6%	26.0%
APPLICATIONS EXPEDITED	12,630	13,901	15,605	12,072	-9.1%	-19.1%	4.6%
AVERAGE DAYS TO PROCESS	18	15	17	15	20.5%	7.4%	19.3%
HOUSEHOLDS RECEIVING	326,832	327,671	324,137	332,154	-0.3%	0.8%	-1.6%
PERSONS RECEIVING	667,117	668,602	660,575	667,577	-0.2%	1.0%	-0.1%
CHILDREN	279,050	279,853	276,351	272,814	-0.3%		2.3%
DISABLED	86,572	86,996	86,773	90,472	-0.5%		-4.3%
ADULTS AGES 18-59	213,597	214,020	210,266	219,459	-0.2%		-2.7%
ADULTS AGE 60+	87,898	87,733	87,185	84,832	0.2%		3.6%
	,	,	,	,			
TOTAL BENEFITS ISSUED	\$131,554,978	\$131,558,215	\$130,050,339	\$127,327,145	0.0%	1.2%	3.3%
AVERAGE VALUE OF BENEFITS							
PER HOUSEHOLD	\$402.52	\$401.49	\$401.22	\$383.34	0.3%	0.3%	5.0%
PER PERSON	\$197.20	\$196.77	\$196.87	\$190.73	0.2%	0.2%	3.4%

TABLE 8 SNAP APPLICATIONS SEPTEMBER 2024

	RECEIVED	APPROVED	REJECTED	PROCESSED	EXPEDITED APPLICATIONS
STATEWIDE	46,912	29,535	21,162	50,697	12,630
ADAIR	215	128	92	220	47
ANDREW	71	59	29	88	23
ATCHISON	29	18	10	28	3
AUDRAIN	167	114	74	188	36
BARRY	311	217	145	362	77
BARTON	93	56	37	93	15
BATES	115	64	48	112	21
BENTON	143	98	67	165	37
BOLLINGER	93	67	50	117	23
BOONE	1,143	635	572	1,207	274
BUCHANAN	966	601	425	1,026	292
BUTLER	563	385	264	649	140
CALDWELL	43	29	21	50	7
CALLAWAY	269	156	148	304	
CAMDEN	255	150	143	263	63
CAPE GIRARDEAU	645	404	324	728	164
CARROLL CARTER	51 55	30 31	20 19	50 50	13
CARTER	478	283	259		11
	+			542	
CEDAR	137	84	69	153	20
CHARITON	35	27	10	37	4
CHRISTIAN	383	234	174	408	80
CLARK	30	26	20	46	6
CLAY	1,184	724	588	1,312	336
CLINTON	83	47	54	101	13
COLE	456	271	232	503	113
COOPER	97	55	49	104	10
CRAWFORD	206	128	101	229	47
DADE	49	34	25	59	6
DALLAS	125	75	43	118	31
DAVIESS	49	32	22	54	8
DE KALB	33	17	20	37	4
DENT	131	90	61	151	35
DOUGLAS	102	87	55	142	18
DUNKLIN	474	332	188	520	111
FRANKLIN	642	373	307	680	165
GASCONADE	72	38	39	77	22
GENTRY	27	19	16	35	5
GREENE	2,550	1,540	1,162	2,702	695
GRUNDY	71	56	39		20
HARRISON	59	36	17	53	14
HENRY	197	107	113	220	34
HICKORY	54	38	26	64	9
HOLT	18	16	7	23	7
HOWARD	73	31	49	80	7
HOWELL	400	293	183	476	
IRON	99	72	56	128	26
JACKSON	6,931	4,429	2,943	7,372	2,201
JASPER	1,208	719	599	1,318	302
	<u>+</u>				
JEFFERSON	1,183	712	538	1,250	282
JOHNSON	313	173	155	328	82
KNOX	10	3	8	11	0
LACLEDE	334	214	176	390	79
LAFAYETTE	169	114	73	187	38
LAWRENCE	303	189	160	349	80
LEWIS	54	24	29	53	7
LINCOLN	318	199	160	359	63
LINN	93	61	39	100	11
LIVINGSTON	90	44	61	105	17

TABLE 8 SNAP APPLICATIONS SEPTEMBER 2024

	RECEIVED	APPROVED	REJECTED	PROCESSED	EXPEDITED APPLICATIONS
MACON	90	58	37	95	29
MADISON	129	90	55	145	30
MARIES	51	34	29	63	16
MARION	261	135	134	269	54
MCDONALD	205	132	85	217	53
MERCER	16	10	10	20	4
MILLER	210	127	78	205	42
MISSISSIPPI	187	137	81	218	50
MONITEAU	67	42	33	75	19
MONROE	47	36	19	55	8
MONTGOMERY	73	48	32	80	18
MORGAN	179	105	63	168	32
NEW MADRID	198	126	89	215	47
NEWTON	454	282	187	469	107
NODAWAY	98	59	48	107	21
OREGON	97	67	48 50	107	14
OSAGE	38	15	23	38	9
OZARK	86	52	37	38 89	9
PEMISCOT	301	176	139	315	76
PERRY	85	61	48	109	26
PETTIS	373	229	163	392	74
PHELPS	373	217	190	407	68
PIKE	104	74	42	116	22
PLATTE	377	211	191	402	104
POLK	246	137	105	242	62
PULASKI	326	183	167	350	61
PUTNAM	33	22	14	36	8
RALLS	48	36	24	60	10
RANDOLPH	251	163	104	267	55
RAY	135	95	58	153	33
REYNOLDS	75	48	33	81	12
RIPLEY	149	103	68	171	28
SALINE	230	144	84	228	48
SCHUYLER	24	18	10	28	3
SCOTLAND	22	14	12	26	5
SCOTT	489	314	203	517	113
SHANNON	93	58	41	99	25
SHELBY	47	21	23	44	9
ST CHARLES	1,114	667	523	1,190	281
ST CLAIR	75	49	27	76	16
ST FRANCOIS	664	419	319	738	153
ST LOUIS CITY	4,568	3,015	1,778	4,793	1,513
ST LOUIS COUNTY	7,040	4,532	3,071	7,603	2,161
STE GENEVIEVE	67	42	35	77	12
STODDARD	268	178	129	307	57
STONE	202	127	82	209	47
SULLIVAN	48	29	18	47	11
TANEY	622	356	298	654	161
TEXAS	191	140	90	230	34
VERNON	218	136	96	232	56
WARREN	182	112	109	221	32
WASHINGTON	265	175	139	314	75
WASHINGTON	136	84	59	143	26
WEBSTER	228	142	110	252	49
WORTH	11	142	3	15	3
WRIGHT	11	130	84	214	36
NOT AVAILABLE	24	17	6	23	9

TABLE 9 SNAP PARTICIPATION SEPTEMBER 2024

			TOTAL	AVERAGE	AVERAGE
			BENEFITS	BENEFITS	BENEFITS
	HOUSEHOLDS	PERSONS	ISSUED	PER HOUSEHOLD	PER PERSON
STATEWIDE	326,832	667,117	\$131,554,978	\$402.52	\$197.20
ADAIR	1,276	2,506	\$459,228	\$359.90	\$183.25
ANDREW	478	1,033	\$198,075	\$414.38	\$191.75
ATCHISON	185	374	\$63,746	\$344.57	\$170.44
AUDRAIN	1,328	2,808	\$533,280	\$401.57	\$189.91
BARRY	2,261	4,963	\$922,173	\$407.86	\$185.81
BARTON	663	1,450	\$258,992	\$390.64	\$178.62
BATES	754	1,563	\$285,699	\$378.91	\$182.79
BENTON	1,224	2,366	\$439,450	\$359.03	\$185.74
BOLLINGER	807	1,782	\$324,444	\$402.04	\$182.07
BOONE	7,337	14,803	\$2,904,150	\$395.82	\$196.19
BUCHANAN	6,631	13,123	\$2,632,346	\$396.98	\$200.59
BUTLER	4,408	8,578 697	\$1,600,915	\$363.18	\$186.63
CALDWELL			\$128,992	\$394.47	\$185.07
CALLAWAY	1,742	3,703	\$706,063	\$405.32	\$190.67
	1,643	3,371	\$633,762	\$385.73	\$188.00
CAPE GIRARDEAU	4,366	8,894	\$1,763,605	\$403.94	\$198.29
CARROLL	394	786	\$141,987	\$360.37	\$180.65
CARTER	497	1,111	\$200,826	\$404.08	\$180.76
CASS	3,239	7,089	\$1,412,601	\$436.12	\$199.27
CEDAR	988	2,061	\$379,305	\$383.91	\$184.04
CHARITON	272	556	\$103,012	\$378.72	\$185.27
CHRISTIAN	2,778	6,462	\$1,216,466	\$437.89	\$188.25
CLARK	324	750	\$133,203	\$411.12	\$177.60
CLAY	7,490	16,254	\$3,259,247	\$435.15	\$200.52
CLINTON	624	1,355	\$255,803	\$409.94	\$188.78
COLE	3,239	6,855	\$1,333,058	\$411.56	\$194.47
COOPER	678	1,302	\$234,058	\$345.22	\$179.77
CRAWFORD	1,533	3,111	\$570,541	\$372.17	\$183.39
DADE	374	762	\$129,936	\$347.42	\$170.52
DALLAS	1,010	2,100	\$380,394	\$376.63	\$181.14
DAVIESS	322	741	\$129,220	\$401.31	\$174.39
DE KALB	341	657	\$115,453	\$338.57	\$175.73
DENT	1,157	2,310	\$411,274	\$355.47	\$178.04
DOUGLAS	851	1,857	\$333,656	\$392.08	\$179.67
DUNKLIN	3,695	7,544	\$1,428,660	\$386.65	\$189.38
FRANKLIN	4,169	8,601	\$1,649,317	\$395.61	\$191.76
GASCONADE	570	1,207	\$213,846	\$375.17	\$177.17
GENTRY	243	510	\$90,635	\$372.98	\$177.72
GREENE	16,505	32,383	\$6,388,913	\$387.09	\$197.29
GRUNDY	526	1,085	\$185,088	\$351.88	\$170.59
HARRISON	487	1,008	\$172,278	\$353.75	\$170.91
HENRY	1,578	3,093	\$571,124	\$361.93	\$184.65
HICKORY	545	1,084	\$194,017	\$356.00	\$178.98
HOLT	154	342	\$56,638	\$367.78	\$165.61
HOWARD	361	747	\$131,558	\$364.43	\$176.11
HOWELL	3,486	7,447	\$1,337,353	\$383.64	\$179.58
IRON	881	1,768	\$326,093	\$370.14	\$184.44
JACKSON	46,592	95,922	\$19,906,673	\$427.26	\$207.53
JASPER	8,350	17,354	\$3,331,234	\$398.95	\$191.96
JEFFERSON	7,966	16,716	\$3,297,558	\$413.95	\$197.27
JOHNSON	1,865	3,900	\$772,513	\$414.22	\$198.08
KNOX	133	296	\$51,617	\$388.10	\$174.38
LACLEDE	2,429	5,461	\$1,012,117	\$416.68	\$185.34
LAFAYETTE	1,349	2,783	\$529,187	\$392.28	\$190.15
LAWRENCE	2,145	4,690	\$872,695	\$406.85	\$186.08
LEWIS	304	633	\$118,257	\$389.00	\$186.82
LINCOLN	2,434	5,274	\$1,032,895	\$424.36	\$195.85
LINN	639	1,295	\$224,033	\$350.60	\$173.00
LIVINGSTON	637	1,306	\$235,751	\$370.10	\$180.51

TABLE 9 SNAP PARTICIPATION SEPTEMBER 2024

			TOTAL	AVERAGE	AVERAGE
			BENEFITS	BENEFITS	BENEFITS
	HOUSEHOLDS	PERSONS	ISSUED	PER HOUSEHOLD	PER PERSON
MACON	604	1,193	\$214,431	\$355.02	\$179.74
MADISON	953	1,805	\$313,422	\$328.88	\$173.64
MARIES	316	646	\$121,765	\$385.33	\$188.49
MARION	1,771	3,392	\$651,767	\$368.02	\$192.15
MCDONALD	1,399	3,265	\$619,730	\$442.98	\$189.81
MERCER	113	236	\$42,233	\$373.75	\$178.95
MILLER	1,294	2,708	\$497,019	\$384.10	\$183.54
MISSISSIPPI	1,381	2,657	\$505,675	\$366.17	\$190.32
MONITEAU	419	939	\$170,898	\$407.87	\$182.00
MONROE	389	822	\$143,707	\$369.43	\$174.83
MONTGOMERY	538	1,038	\$194,869	\$362.21	\$187.74
MORGAN	1,228	2,560	\$466,905	\$380.22	\$182.38
NEW MADRID	1,620	3,214	\$617,654	\$381.27	\$192.18
NEWTON	3,177	7,041	\$1,342,341	\$422.52	\$190.65
NODAWAY	614	1,217	\$207,862	\$338.54	\$170.80
OREGON	1,125	2,267	\$397,336	\$353.19	\$175.27
OSAGE	267	570	\$107,754	\$403.57	\$189.04
OZARK	720	1,511	\$273,641	\$380.06	\$181.10
PEMISCOT	2,223	4,500	\$889,172	\$399.99	\$197.59
PERRY	738	1,548	\$294,599	\$399.18	\$190.31
PETTIS	2,752	6,088	\$1,158,834	\$421.09	\$190.35
PHELPS	2,476	4,792	\$901,792	\$364.21	\$188.19
PIKE	912	1,901	\$342,684	\$375.75	\$180.27
PLATTE	2,050	4,526	\$930,485	\$453.90	\$205.59
POLK	1,784	3,782	\$696,252	\$390.28	\$184.10
PULASKI	2,233	4,952	\$942,920	\$422.27	\$190.41
PUTNAM	205	418	\$72,004	\$351.24	\$172.26
RALLS	349	717	\$127,392	\$365.02	\$177.67
RANDOLPH	1,626	3,269	\$611,899	\$376.32	\$187.18
RAY	938	2,006	\$380,417	\$405.56	\$189.64
REYNOLDS	570	1,146	\$206,329	\$361.98	\$180.04
RIPLEY	1,324	2,775	\$496,917	\$375.31	\$179.07
SALINE	1,294	2,728	\$510,033	\$394.15	\$186.96
SCHUYLER	176	336	\$59,807	\$339.81	\$178.00
SCOTLAND	147	277	\$49,869	\$339.25	\$180.03
SCOTT	3,638	7,344	\$1,409,345	\$387.40	\$191.90
SHANNON	753	1,630	\$297,229	\$394.73	\$182.35
SHELBY	245	516	\$86,677	\$353.78	\$167.98
ST CHARLES	7,302	14,942	\$3,004,908	\$411.52	\$201.10
ST CLAIR	585	1,153	\$210,407	\$359.67	\$182.49
ST FRANCOIS	5,254	10,219	\$1,939,288	\$369.11	\$189.77
ST LOUIS CITY	32,373	57,695	\$12,070,170	\$372.85	\$209.21
ST LOUIS COUNTY	48,486	100,676	\$20,851,524	\$430.05	\$207.12
STE GENEVIEVE	586	1,196	\$219,590	\$374.73	\$183.60
STODDARD	2,289	4,431	\$832,195	\$363.56	\$187.81
STONE	1,241	2,761	\$519,964	\$418.99	\$188.32
SULLIVAN	307	644	\$116,061	\$378.05	\$180.22
TANEY	3,435	7,154	\$1,366,765	\$397.89	\$191.05
	1,560	3,304	\$596,994	\$382.69	\$180.69
VERNON	1,510	3,112	\$583,227	\$386.24	\$187.41
WARREN	1,295	2,708	\$534,981	\$413.11	\$197.56
WASHINGTON	2,174	4,418	\$834,940	\$384.06	\$188.99
WAYNE	1,100	2,124	\$387,800	\$352.55	\$182.58
WEBSTER	1,713	3,941	\$728,525	\$425.29	\$184.86
WORTH	74	139	\$24,477	\$330.77	\$176.09
WRIGHT	1,437	3,176	\$570,840	\$397.24	\$179.74
NOT AVAILABLE	166	410	\$83,647	\$503.89	\$204.02

TABLE 10 SNAP PERSONS SEPTEMBER 2024

	CHILDREN	DISABLED	ADULTS AGE 18-59	ADULTS AGE 60+	TOTAL PERSONS
STATEWIDE	279,050	86,572	213,597	87,898	667,117
ADAIR	957	430	801	318	2,506
ANDREW	451	130	322	130	1,033
ATCHISON	144	52	108	70	374
AUDRAIN	1,197	424	849	338	2,808
BARRY	2,078	572	1,586	727	4,963
BARTON	598	190	462	200	1,450
BATES	622	205	473	263	1,563
BENTON	841	361	716	448	2,366
BOLLINGER	719	254	545	264	1,782
BOONE	6,306	2,266	4,486	1,745	14,803
BUCHANAN	5,414	1,701	4,424	1,584	13,123
BUTLER	3,240	1,381	2,640	1,317	8,578
CALDWELL	289	86	218	104	697
CALLAWAY	1,582	553	1,137	431	3,703
CAMDEN	1,287	408	1,134	542	3,371
CAPE GIRARDEAU	3,779	1,275	2,849	991	8,894
CARROLL	298	139	237	112	786
CARTER	457	155	355	112	1,111
CASS	3,226	776	2,293	794	7,089
CEDAR	3,226	309	638	322	2,061
CHARITON	224	85	163	84	556
CHRISTIAN		661		853	
CLARK	2,853 348	92	2,095	94	6,462 750
CLAY	7,358	1,777	5,210	1,909	16,254
CLINTON	585	147	452	171	1,355
COLE	3,023	994	2,138	700	6,855
COOPER	481	205	379	237	1,302
CRAWFORD	1,211	499	949	452	3,111
DADE	267	111	237	147	762
DALLAS	804	343	608	345	2,100
DAVIESS	313	99	212	117	741
DE KALB	229	98	203	127	657
DENT	854	387	675	394	2,310
DOUGLAS	745	250	578	284	1,857
DUNKLIN	3,100	1,223	2,178	1,043	7,544
FRANKLIN	3,535	1,230	2,697	1,139	8,601
GASCONADE	476	179	377	175	1,207
GENTRY	214	72	146	78	510
GREENE	12,594	4,860	10,774	4,155	32,383
GRUNDY	419	168	315	183	1,085
HARRISON	374	145	302	187	1,008
HENRY	1,141	502	931	519	3,093
HICKORY	371	149	348	216	1,084
HOLT	142	40	113	47	342
HOWARD	292	127	229	99	747
HOWELL	3,005	1,085	2,287	1,070	7,447
IRON	643	300	550	275	1,768
JACKSON	43,001	9,993	32,195	10,733	95,922
JASPER	7,454	2,349	5,453	2,098	17,354
JEFFERSON	7,124	2,131	5,478	1,983	16,716
JOHNSON	1,637	530	1,302	431	3,900
KNOX	127	36	90	43	296
LACLEDE	2,339	699	1,738	685	5,461
LAFAYETTE	1,162	401	837	383	2,783
LAWRENCE	1,996	596	1,480	618	4,690
LEWIS	250	93	189	101	633
LINCOLN	2,360	705	1,644	565	5,274
LINN	499	190	383	223	1,295
LIVINGSTON	543	185	376	202	1,306

TABLE 10 SNAP PERSONS SEPTEMBER 2024

	CHILDREN	DISABLED	ADULTS AGE 18-59	ADULTS AGE 60+	TOTAL PERSONS
MACON	456	202	358	177	1,193
MADISON	627	303	523	352	1,805
MARIES	251	120	184	91	646
MARION	1,293	556	1,040	503	3,392
MCDONALD	1,554	307	1,025	379	3,265
MERCER	92	36	72	36	236
MILLER	1,086	365	814	443	2,708
MISSISSIPPI	1,065	394	745	453	2,657
MONITEAU	421	114	281	123	939
MONROE	338	120	251	113	822
MONTGOMERY	391	182	300	165	1,038
MORGAN	1,003	375	744	438	2,560
NEW MADRID	1,304	454	987	469	3,214
		758			
NEWTON	3,073		2,333	877	7,041
NODAWAY	464	201	355	197	1,217
OREGON	802	398	650	417	2,267
OSAGE	239	92	174	65	570
OZARK	549	193	487	282	1,511
PEMISCOT	1,890	695	1,336	579	4,500
PERRY	669	202	472	205	1,548
PETTIS	2,784	742	1,774	788	6,088
PHELPS	1,767	784	1,531	710	4,792
PIKE	798	265	552	286	1,901
PLATTE	2,107	422	1,569	428	4,526
POLK	1,474	591	1,139	578	3,782
PULASKI	2,111	634	1,627	580	4,952
PUTNAM	161	53	116	88	418
RALLS	282	98	214	123	717
RANDOLPH	1,298	515	1,032	424	3,269
RAY	866	264	623	253	2,006
REYNOLDS	435	171	338	202	1,146
RIPLEY	1,092	410	855	418	2,775
SALINE	1,052	410	765	325	2,728
SCHUYLER	1,225	62	97	61	336
	93		97	37	
SCOTLAND		50			277
SCOTT	3,043	1,141	2,150	1,010	7,344
SHANNON	613	199	514	304	1,630
SHELBY	199	80	157	80	516
ST CHARLES	6,344	2,008	4,689	1,901	14,942
ST CLAIR	404	179	348	222	1,153
ST FRANCOIS	3,824	1,705	3,197	1,493	10,219
ST LOUIS CITY	21,773	7,416	18,846	9,660	57,695
ST LOUIS COUNTY	44,542	11,365	32,989	11,780	100,676
STE GENEVIEVE	488	165	368	175	1,196
STODDARD	1,670	694	1,330	737	4,431
STONE	1,156	328	897	380	2,761
SULLIVAN	274	87	192	91	644
TANEY	2,831	857	2,393	1,073	7,154
TEXAS	1,301	478	1,020	505	3,304
VERNON	1,223	525	991	373	3,112
WARREN	1,156	373	815	364	2,708
WASHINGTON	1,672	684	1,440	622	4,418
WASHINGTON	706	372	633	413	2,124
WEBSTER	1,718	471	1,239	513	3,941
		15	42	29	
WORTH	53				139
WRIGHT	1,302	429	967	478	3,176
NOT AVAILABLE	212	61	120	17	410

This page is intentionally left blank.

MO HEALTHNET

TABLE 11 MO HEALTHNET ELIGIBILITY SEPTEMBER 2024

	Son 2024	Aug 2024	Iul 2024	San 2022	CHANGE FROM	CHANGE FROM	CHANGE FROM
** APPLICATIONS	Sep-2024	Aug-2024	Jul-2024	Sep-2023	LAST MONTH	2 MONTHS AGO	LAST YEAR
MAGI							
APPLICATIONS RECEIVED	22,208	25,219	23,549	15,729	-11.9%	-5.7%	41.2%
APPLICATIONS APPROVED	11,043	9,560	7,349	4,733	15.5%	50.3%	133.3%
APPLICATIONS REJECTED	9,239	8,038	6,636	3,666			152.0%
APPLICATIONS WITHDRAWN	6,211	10,345	8,738	2,759	-40.0%	-28.9%	125.1%
APPLICATIONS PENDING	11,453	15,432	17,922	12,205	-25.8%	-36.1%	-6.2%
AVERAGE DAYS TO PROCESS	27	32	33	24	-15.2%		10.9%
	7.000	0.240	6.053	F 202	4 - 40/	1.00	22 70/
	7,066	8,348	6,952	5,283	-15.4%	1.6%	33.7%
	2,432	2,673	2,318	1,920	-9.0%	4.9%	26.7%
APPLICATIONS REJECTED	4,654	5,353	4,921	2,945	-13.1%		58.0%
APPLICATIONS PENDING	14,577	14,638	14,437	9,588	-0.4%	1.0%	52.0%
AVERAGE DAYS TO PROCESS	84	84	93	87	0.0%	-10.0%	-4.4%
мнсс							
APPLICATIONS RECEIVED	66	70	93	67	-5.7%	-29.0%	-1.5%
APPLICATIONS APPROVED	68	65	89	61	4.6%	-23.6%	11.5%
DEPT. OF MENTAL HEALTH	0	0	0	0	0.0%	0.0%	0.0%
JUVENILE COURT	33	22	37	19	50.0%	-10.8%	73.7%
DIV. OF YOUTH SERVICES	35	43	52	42	-18.6%	-32.7%	-16.7%
VOLUNTARY PLACEMENTS	0	0	0	0	0.0%	0.0%	0.0%
APPLICATIONS REJECTED	1	0	8	3	0.0%	-87.5%	-66.7%
APPLICATIONS PENDING	5	8	3	5	-37.5%	66.7%	0.0%
** PERSONS ELIGIBLE/PAYMENTS							
MHK NON-CHIP POVERTY CHILDREN	317,276	316,945	313,965	326,327	0.1%	1.1%	-2.8%
MHK CHIP NO COST CHILDREN	52	53	58	304	-1.9%	-10.3%	-82.9%
MHK CHIP PREMIUM CHILDREN	66,248	64,656	63,712	30,353	2.5%	4.0%	118.3%
MHF PARENTS/CARETAKERS	76,834	77,208	77,140	110,010	-0.5%	-0.4%	-30.2%
MHF CHILDREN	146,871	147,047	144,019	209,250	-0.1%	2.0%	-29.8%
TMH PARENTS/CARETAKERS	1,271	2,073	1,488	889	-38.7%	-14.6%	43.0%
TMH CHILDREN	5,959	9,086	10,588	9,474	-34.4%	-43.7%	-37.1%
MHK/MHF/TMH FAMILIES	286,171	286,996	284,579	322,843	-0.3%	0.6%	-11.4%
MHK/MHF/TMH PARENTS/CARETAKERS	78,105	79,281	78,628	110,899			-29.6%
MHK/MHF/TMH CHILDREN	536,406	537,787	532,342	575,708			-6.8%
					_	_	
NEWBORNS	35,023	36,553	37,235	106,894			-67.2%
SHOW ME HEALTHY BABIES	6,351	6,319	5,923	7,068	0.5%	7.2%	-10.1%
PE FOR KIDS	995	1,015	1,049	434	-2.0%	-5.1%	129.3%
MO HEALTHNET FOR PREG WOMEN	33,243	34,041	33,345	33,804	-2.3%	-0.3%	-1.7%
ADULT EXPANSION	341,660	340,586	334,744	350,245	0.3%	2.1%	-2.5%

TABLE 11 MO HEALTHNET ELIGIBILITY SEPTEMBER 2024

	Sep-2024	Aug-2024	Jul-2024	Sep-2023	CHANGE FROM LAST MONTH	CHANGE FROM 2 MONTHS AGO	CHANGE FROM LAST YEAR
** PERSONS ELIGIBLE/PAYMENTS	Jep-2024	Aug-2024	Jui-2024	3ep-2023		2 MONTHS AGO	LAST TEAK
EXTENDED WOMEN'S HEALTH	2,220	2,217	2,271	4,440	0.1%	-2.2%	-50.0%
UNINSURED WOMEN'S HEALTH	25,611	24,771	23,620	10,157	3.4%	8.4%	152.2%
всст	2,174	2,179	2,176	2,201	-0.2%	-0.1%	-1.2%
BCCT-PRESUMPTIVE ELIGIBILITYS	13	18	19	26	-27.8%	-31.6%	-50.0%
МНСС	933	1,532	1,550	1,434	-39.1%	-39.8%	-34.9%
DEPT. OF MENTAL HEALTH	0	0	0	0	0.0%	0.0%	0.0%
JUVENILE COURT	250	245	260	187	2.0%	-3.8%	33.7%
DIV. OF YOUTH SERVICES	683	1,287	1,290	1,247	-46.9%	-47.1%	-45.2%
VOLUNTARY PLACEMENTS	0	0	0	0	0.0%	0.0%	0.0%
SSI-SP	14	14	14	14	0.0%	0.0%	0.0%
SSI-SP PAYMENTS	\$355	\$355	\$355	\$355	0.0%	0.0%	0.0%
SP ONLY	5	5	5	5	0.0%	0.0%	0.0%
SP ONLY PAYMENTS	\$296	\$296	\$296	\$296	0.0%	0.0%	0.0%
BLIND PENSION	2,266	2,281	2,274	2,436	-0.7%	-0.4%	-7.0%
BLIND PENSIONS PAYMENTS	\$1,868,772	\$1,881,435	\$1,873,797	\$1,913,197	-0.7%	-0.3%	-2.3%
SUPPLEMENTAL AID TO BLIND	814	824	829	934	-1.2%	-1.8%	-12.8%
SUPPLEMENTAL AID TO BLIND PYMTS	\$543,983	\$550,239	\$556,848	\$600,796	-1.1%	-2.3%	-9.5%
SPENDDOWN	16,955	17,798	16,636	29,931	-4.7%	1.9%	-43.4%
NON-SPENDDOWN	141,379	141,460	141,869	171,910	-0.1%	-0.3%	-17.8%
TICKET TO WORK NON-PREMIUM	573	526	492	347	8.9%	16.5%	65.1%
TICKET TO WORK PREMIUM	1,429	1,356	1,312	1,489	5.4%	8.9%	-4.0%
NURSING CARE	5,838	5,831	5,815	6,190	0.1%	0.4%	-5.7%
RCF-II	4,059	4,074	4,055	4,367	-0.4%	0.1%	-7.1%
RCF-I	1,705	1,681	1,683	1,716	1.4%	1.3%	-0.6%
SNF-ICF	74	76	77	107	-2.6%	-3.9%	-30.8%
NURSING CARE PAYMENTS	\$1,734,157	\$1,727,491	\$1,729,148	\$1,841,093	0.4%	0.3%	-5.8%
RCF-II	\$1,363,884	\$1,363,274	\$1,361,674	\$1,457,200	0.0%	0.2%	-6.4%
RCF-I	\$341,700	\$334,764	\$337,433	\$341,404	2.1%	1.3%	0.1%
SNF-ICF	\$28,573	\$29,453	\$30,041	\$42,489	-3.0%	-4.9%	-32.8%
QMB	17,500	17,247	17,939	14,030	1.5%	-2.4%	24.7%
SLMB	28,991	28,701	29,050	23,682	1.0%	-0.2%	22.4%
VENDOR	34,927	34,797	34,307	34,901	0.4%	1.8%	0.1%

TABLE 12 MAGI APPLICATIONS HOW RECEIVED SEPTEMBER 2024

	FFM	ONLINE	PHONE	PAPER/FAX	TOTAL
STATEWIDE	3,012	12,873	2,580	3,743	22,208
ADAIR	14	48	17	26	105
ANDREW	10	22	3	13	48
ATCHISON	1	7	5	5	18
AUDRAIN	9	66	14	22	111
BARRY	19	73	19	39	150
BARTON	4	16	4	9	33
BATES	4	30	4	12	50
BENTON	8	57	7	17	89
BOLLINGER	2	25	3	10	40
BOONE	81	383	61	110	635
BUCHANAN	49	224	34	120	427
BUTLER	28	147	28	53	256
CALDWELL	6	147	3	5	32
CALLAWAY	16	72	17	26	131
CAMDEN		85	23		
	11			19	138
CAPE GIRARDEAU	36	147	33	66	282
CARROLL	3	25	1	3	32
CARTER	2	17	1	3	23
CASS	46	182	26	35	289
CEDAR	9	35	10	10	64
CHARITON	3	7	1	10	21
CHRISTIAN	41	167	20	42	270
CLARK	1	6	4	15	26
CLAY	118	395	86	115	714
CLINTON	13	31	4	12	60
COLE	20	152	15	51	238
COOPER	9	39	4	10	62
CRAWFORD	10	80	14	19	123
DADE	7	22	3	1	33
DALLAS	10	41	4	11	66
DAVIESS	4	12	1	7	24
DE KALB	2	9	2	5	18
DENT	3	46	3	11	63
DOUGLAS	7	19	5	5	36
DUNKLIN	19	80	18	65	182
FRANKLIN	43	212	35	36	326
GASCONADE	5	212	11	6	46
GENTRY	2	12	2	4	20
GREENE	152	783	106	176	1,217
GRUNDY	1	16	6	170	37
HARRISON	4	10	2	8	24
HENRY	8	55	8	16	87
HICKORY	3	23	1	5	32
HOLT	0	8	3	4	15
HOWARD	3	21	1	11	36
HOWELL	23	117	19	33	192
IRON	6	16	7	14	43
JACKSON	424	1,948	346	493	3,211
JASPER	48	363	56	103	570
JEFFERSON	84	401	74	49	608
JOHNSON	22	107	15	23	167
KNOX	1	5	3	3	12
LACLEDE	22	98	14	25	159
LAFAYETTE	15	55	9	12	91
LAWRENCE	12	85	10	21	128
LEWIS	6	12	1	6	25
LINCOLN	31	120	13	25	189
LINN	5	24	6	9	44
LIVINGSTON	5	21	6	23	55
MACON	4	30	5	12	55
MADISON	0	27	13	12	54

TABLE 12 MAGI APPLICATIONS HOW RECEIVED SEPTEMBER 2024

	FFM	ONLINE	PHONE	PAPER/FAX	TOTAL
MARIES	2	20	3	6	31
MARION	16	51	10	33	110
MCDONALD	14	67	12	16	109
MERCER	0	7	0	10	17
MILLER	11	56	12	8	87
MISSISSIPPI	5	31	7	13	56
MONITEAU	5	28	2	10	45
MONROE	2	9	2	8	21
MONTGOMERY	5	31	12	8	56
MORGAN	6	43	8	15	72
NEW MADRID	12	28	10	17	67
	26		32	43	
NEWTON		145			246
NODAWAY	5	32	2	10	49
OREGON	3	22	6	17	48
OSAGE	2	16	2	3	23
OZARK	1	18	9	10	38
PEMISCOT	4	38	16	25	83
PERRY	11	12	6	23	52
PETTIS	20	94	22	47	183
PHELPS	33	132	16	20	201
PIKE	5	24	6	12	47
PLATTE	53	136	38	39	266
POLK	9	74	10	27	120
PULASKI	19	104	20	26	169
PUTNAM	1	5	2	3	11
RALLS	5	12	2	8	27
RANDOLPH	7	60	11	30	108
RAY	7	28	12	14	61
REYNOLDS	3	19	4	10	36
RIPLEY	7	39	7	15	68
SALINE	14	42	4	16	76
SCHUYLER	0	10	2	1	13
SCOTLAND	0	4	1	3	8
SCOTT	19	92	21	39	171
SHANNON	0	22	4	6	32
	0	11	4	8	23
SHELBY					
ST CHARLES	152	383	71	62	668
ST CLAIR	3	19	3	5	30
ST FRANCOIS	35	144	37	52	268
ST LOUIS CITY	215	829	183	219	1,446
ST LOUIS COUNTY	540	1,549	500	419	3,008
STE GENEVIEVE	3	29	7	5	44
STODDARD	5	56	16	24	101
STONE	17	73	9	14	113
SULLIVAN	1	4	1	8	14
TANEY	41	197	60	33	331
TEXAS	8	40	11	25	84
VERNON	21	61	9	29	120
WARREN	13	74	10	12	109
WASHINGTON	13	61	21	27	122
WAYNE	6	20	8	17	51
WEBSTER	19	75	10	27	131
WORTH	2	9	1	1	13
WRIGHT	11	44	5	18	78
NOT AVAILABLE	21	266	12	20	319

TABLE 13 MAGI APPLICATIONS SEPTEMBER 2024

	RECEIVED	APPROVED	REJECTED	PROCESSED	WITHDRAWN
STATEWIDE	22,208	11,043	9,239	20,282	6,211
ADAIR	105	60	56	116	30
ANDREW	48	24	20	44	13
ATCHISON	18	5	13	18	5
AUDRAIN	111	50	36	86	25
BARRY	150	90	83	173	35
BARTON	33	23	22	45	5
BATES	50	23	22	43	
	89	34	22	63	24
BENTON		-			
BOLLINGER	40	20	20	40	11
BOONE	635	273	274	547	178
BUCHANAN	427	219	162	381	107
BUTLER	256	119	89	208	84
CALDWELL	32	9	12	21	7
CALLAWAY	131	63	62	125	38
CAMDEN	138	77	51	128	33
CAPE GIRARDEAU	282	141	97	238	88
CARROLL	32	12	9	21	8
CARTER	23	8	15	23	9
CASS	289	131	147	278	81
CEDAR	64	28	20	48	14
CHARITON	21	13	6	19	7
CHRISTIAN	270	137	117	254	76
CLARK	26	23	8	31	8
CLAY	714	342	288	630	206
CLINTON	60	25	26	51	16
COLE	238	144	96	240	51
COOPER	62	39	20	59	21
CRAWFORD	123	58	43	101	37
DADE	33	19	10	29	4
DALLAS	66	28	18	46	15
DAVIESS	24	10	8	18	5
DE KALB	18	8	10	18	3
DENT	63	31	25	56	17
DOUGLAS	36	18	20	38	6
DUNKLIN	182	101	52	153	45
FRANKLIN	326	179	124	303	92
GASCONADE	46	19	23	42	18
GENTRY	20	8	9	17	7
GREENE	1,217	609	478	1,087	317
GRUNDY	37	13	12	25	14
HARRISON	24	17	11	28	6
HENRY	87	36	39	75	14
HICKORY	32	23	13	36	4
HOLT	15	11	3	14	4
HOWARD	36	25	13	38	9
HOWELL	192	95	65	160	51
IRON	43	26	13	39	
JACKSON	3,211	1,666	1,334	3,000	883
JASPER	570	308	226	534	172
JEFFERSON	608	324	248	572	182
JOHNSON	167	93	78	171	44
KNOX	12	6	6	12	2
LACLEDE	159	79	73	152	42
LAFAYETTE	91	43	37	80	39
LAWRENCE	128	82	61	143	37
LEWIS	25	23	10	33	13
LINCOLN	189	94	82	176	58
LINN	44	23	24	47	10
LIVINGSTON	55	36	26	62	11
MACON	51	27	25	52	16
MADISON	54	22	17	39	14

TABLE 13 MAGI APPLICATIONS SEPTEMBER 2024

	RECEIVED	APPROVED	REJECTED	PROCESSED	WITHDRAWN
MARIES	31	12	9	21	8
MARION	110	57	40	97	42
MCDONALD	109	55	63	118	36
MERCER	17	7	5	12	4
MILLER	87	55	39	94	26
MISSISSIPPI	56	30	22	52	22
MONITEAU	45	22	19	41	10
MONROE	21	11	14	25	4
MONTGOMERY	56	26	16	42	12
MORGAN	72	36	28	64	21
NEW MADRID	67	34	32	66	17
NEWTON	246	129	95	224	74
NODAWAY	49	33	21	54	14
OREGON	49	21	11	32	11
OSAGE	23	11	11	22	8
OZARK	38	32	23	55	18
PEMISCOT	83	44	36	80	29
PERRY	52	26	26	52	8
PETTIS	183	83	85	168	62
PHELPS					50
	201	114	90	204	
PIKE	47	23	18	41	10
PLATTE	266	138	103	241	60
POLK	120	63	51	114	30
PULASKI	169	75	63	138	42
PUTNAM	11	5	6	11	2
RALLS	27	9		26	8
RANDOLPH	108	47	46	93	34
RAY	61	29	41	70	15
REYNOLDS	36	18	12	30	7
RIPLEY	68	37	21	58	19
SALINE	76	38	37	75	25
SCHUYLER	13	8	7	15	3
SCOTLAND	8	7	2	9	3
SCOTT	171	74	71	145	61
SHANNON	32	19	15	34	11
SHELBY	23	19	11	30	5
ST CHARLES	668	344	321	665	186
ST CLAIR	30	23	24	47	5
ST FRANCOIS	268	132	95	227	83
ST LOUIS CITY	1,446	803	556	1,359	460
ST LOUIS COUNTY	3,008	1,345	1,290	2,635	859
STE GENEVIEVE	44	13	10	23	16
STODDARD	101	55	50	105	23
STONE	113	57	43	100	30
SULLIVAN	14	12	12	24	6
TANEY	331	153	126	279	81
TEXAS	84	46	35	81	28
VERNON	120	47	36	83	20
WARREN	109	41	49	90	30
WASHINGTON	122	51	38	89	38
WAYNE	51	22	23	45	12
WEBSTER	131	62	58	120	45
WORTH	13	3	4	7	3
WRIGHT	78	58	27	85	23
NOT AVAILABLE	319	38	200	238	58

TABLE 14 NON-MAGI APPLICATIONS SEPTEMBER 2024

	RECEIVED	APPROVED	REJECTED	PROCESSED
STATEWIDE	7,066	2,432	4,654	7,086
ADAIR	32	16	24	40
ANDREW	15	9	8	17
ATCHISON	11	6	10	16
AUDRAIN	33	10	16	26
BARRY	53	30	29	59
BARTON	27	5	20	25
BATES	19	6	17	23
BENTON	41	16	24	40
BOLLINGER	16	2	13	15
BOONE	175	52	112	164
BUCHANAN	111	38	75	113
BUTLER	93	29	74	103
CALDWELL	9	7	3	105
CALLAWAY	39	15	29	44
CAMDEN	53			52
		16	36	
CAPE GIRARDEAU	91	38	63	101
CARROLL	5	4	7	11
CARTER	6	4	11	15
CASS	105	33	53	86
CEDAR	23	12	10	22
CHARITON	10	1	10	11
CHRISTIAN	79	20	58	78
CLARK	12	4	5	9
CLAY	217	67	151	218
CLINTON	19	8	16	24
COLE	87	27	56	83
COOPER	23	11	21	32
CRAWFORD	32	8	26	34
DADE	18	3	10	13
DALLAS	30	12	10	22
DAVIESS	3	2	5	7
DE KALB	13	1	11	12
DENT	21	14	20	34
DOUGLAS	20	8	20	28
DUNKLIN	60	24	40	64
FRANKLIN	110	23	79	102
GASCONADE	11	4	16	20
GENTRY	8	4	6	10
GREENE	335	123	240	363
GRUNDY	11	3	6	9
HARRISON	11	5	7	12
HENRY	25	16	28	44
	12			12
HICKORY		6	6	
HOLT	6	1	4	5
HOWARD	14	7	7	14
HOWELL	67	24	31	55
IRON	11	3	14	17
JACKSON	898	301	623	924
JASPER	192	58	125	183
JEFFERSON	197	44	136	180
JOHNSON	54	21	32	53
KNOX	8	1	5	6
LACLEDE	47	21	31	52
LAFAYETTE	39	11	25	36
LAWRENCE	47	12	40	52
LEWIS	18	7	9	16
LINCOLN	57	12	33	45
LINN	22	13	12	25
LIVINGSTON	24	4	21	25
MACON	12	4	13	17
MADISON	17	10	15	25

TABLE 14 NON-MAGI APPLICATIONS SEPTEMBER 2024

	RECEIVED	APPROVED	REJECTED	PROCESSED
MARIES	13	1	9	10
MARION	40	19	23	42
MCDONALD	48	22	22	44
MERCER	6	2	0	2
MILLER	36	6	23	29
MISSISSIPPI	25	13	19	32
MONITEAU	19	5	8	13
MONROE	19	4	 10	13
MONTGOMERY	18	9	11	20
MORGAN	34	9	21	30
NEW MADRID	19	8	11	19
NEWTON	86	27	40	67
NODAWAY	28	7	23	30
OREGON	22	9	10	19
OSAGE	16	1	7	8
OZARK	24	16	12	28
PEMISCOT	23	10	15	25
PERRY	20	8	14	22
PETTIS	57	23	42	65
PHELPS	62	27	27	54
PIKE	20	5	14	19
PLATTE	70	19	40	59
POLK	43	14	28	42
PULASKI	56	15	35	50
PUTNAM	4	2	4	6
RALLS	10	0	4	4
RANDOLPH	39	10	21	31
RAY	27	9	18	27
REYNOLDS	12	2	12	14
RIPLEY	19	7	9	16
SALINE	22	9	19	28
SCHUYLER	6	3	0	3
SCOTLAND	5	1	4	5
SCOTT	57	20	44	64
SHANNON	12	5	14	19
SHELBY	9	2	8	10
ST CHARLES	210	83	137	220
ST CLAIR	13	83	137	220
ST FRANCOIS	85	35	61	96
ST LOUIS CITY	458	157	300	457
		340	579	
ST LOUIS COUNTY	935			919
	20	2	16	18
STODDARD	49	17	30	47
STONE	41	13	20	33
SULLIVAN	9	5	6	11
TANEY	82	20	62	82
TEXAS	31	13	12	25
VERNON	42	19	22	41
WARREN	48	15	30	45
WASHINGTON	44	14	16	30
WAYNE	32	12	27	39
WEBSTER	55	18	16	34
WORTH	4	1	3	4
WRIGHT	31	14	25	39
NOT AVAILABLE	1	1	1	2

TABLE 15 MAGI FAMILIES SEPTEMBER 2024

	NON-CHIP CHILD	NON-CHIP		CHIP/NON-CHIP	CHIP/NON-CHIP	
	AND PARENT	CHILD ONLY	CHIP	CHILD AND	CHILD ONLY	TOTAL
	FAMILIES	FAMILIES	FAMILIES	PARENT FAMILIES	FAMILIES	FAMILIES
	70,353	176,185	36,008	1,334	2,291	286,171
	285	814 353	199 95	11	20	1,329
ANDREW ATCHISON	131	157	31	4	2	585 229
					15	
	338	848	182	6		1,389
BARRY	498	1,426	239		16	2,186
BARTON	141	499	89	0	9	738
BATES	198	481	110	8	4	801
BENTON	253	633	124	7	12	1,029
BOLLINGER	166	427	74	4	4	675
BOONE	1,609	4,045	931	29	44	6,658
BUCHANAN	1,314	3,039	514	22	43	4,932
BUTLER	783	1,984	342	6	29	3,144
CALDWELL	93	247	36	2	1	379
CALLAWAY	484	1,229	249	6	17	1,985
	404	1,270	298	13	15	2,000
CAPE GIRARDEAU	800	2,282	498	8	35	3,623
CARROLL	81	281	57	3	3	425
CARTER	106	324	41	0	0	471
CASS	1,038	2,414	616	27	36	4,131
CEDAR	215	534	116	2	9	876
CHARITON	72	180	55	2	3	312
CHRISTIAN	901	2,591	826	26	26	4,370
CLARK	74	209	37	2	1	323
CLAY	2,253	5,227	1,281	54	86	8,901
CLINTON	204	499	136	5	8	852
COLE	805	1,965	413	14	30	3,227
COOPER	147	487	116	6	8	764
CRAWFORD	337	878	177	6	10	1,408
DADE	87	219	55	3	4	368
DALLAS	201	624	128	5	3	961
DAVIESS	82	267	66	1	4	420
DE KALB	79	208	63	1	5	356
DENT	206	650	113	7	7	983
DOUGLAS	174	554	117	3	8	856
DUNKLIN	659	1,493	189		11	2,357
FRANKLIN	1,073	2,694	582	19	39	4,407
GASCONADE	126	402	88	3	4	623
GENTRY	54	212	41	1	2	310
GREENE	3,372	8,888	2,041	55	131	14,487
GRUNDY	94	334	67	3	4	502
HARRISON	91	288	52	1	5	437
HENRY	323	770	190	4	10	1,297
HICKORY	119	312	47	4	2	484
HOLT	53	100	24	0	0	177
HOWARD	94	271	75	5	6	451
HOWELL	672	1,892	387	10	18	2,979
IRON	145	408	63	1	9	626
JACKSON	10,180	22,583	3,946	155	256	37,120
JASPER	1,768	5,157	945	49	81	8,000
JEFFERSON	2,238	5,072	1,281	74	67	8,732
JOHNSON	504	1,144	277	16	23	1,964
KNOX	34	146	28	1	1	210
LACLEDE	566	1,464	351	5	25	2,411
LAFAYETTE	378	910	244	14	17	1,563
LAWRENCE	520	1,539	334	19	25	2,437
LEWIS	99	254	47	4	2	406
LINCOLN	688	1,553	401	24	18	2,684
LINN	135	478	89	1	4	707
LIVINGSTON	147	453	96	3	11	710
MACON	137	496	123		9	766
MADISON	175	502	113	\$	6	800
MARIES	84	204	62		5	357

TABLE 15 MAGI FAMILIES SEPTEMBER 2024

	NON-CHIP CHILD	NON-CHIP		CHIP/NON-CHIP	CHIP/NON-CHIP	
	AND PARENT	CHILD ONLY	CHIP	CHILD AND	CHILD ONLY	TOTAL
	FAMILIES	FAMILIES	FAMILIES	PARENT FAMILIES	FAMILIES	FAMILIES
MARION	361	914	196	12	20	1,503
MCDONALD	370	1,116	133	8	9	1,636
MERCER	29	87	20	1	0	137
MILLER	328	934	232	7	18	1,519
MISSISSIPPI	239	531	79	4	4	857
MONITEAU	123	446	106	1	3	679
MONROE	101	288	76	1	4	470
MONTGOMERY	121	316	81	3	7	528
MORGAN	281	731	198	6	8	1,224
NEW MADRID	269	669	100	4	3	1,045
NEWTON	787	2,318	427	20	23	3,575
NODAWAY	130	396	105	5	6	642
OREGON	202	521	88	4	5	820
OSAGE	90	210	71	1	10	382
OZARK	169	362	70	0	3	604
PEMISCOT	410	855	71	4	5	1,345
PERRY	179	529	110	6	4	828
PETTIS	604	1,848	351	18	22	2,843
PHELPS	523	1,394	298	17	22	2,254
PIKE	235	566	114	1	8	924
PLATTE	804	1,772	421	18	14	3,029
POLK	375	1,069	247	8	21	1,720
PULASKI	553	1,343	243	9	18	2,166
PUTNAM	38	152	36	0	2	228
RALLS	94	254	59	0	4	411
RANDOLPH	323	845	173	10	14	1,365
RAY	264	627	157	4	11	1,063
REYNOLDS	95	275	40	2	2	414
RIPLEY	240	676	107	2	1	1,026
SALINE	275	788	149	11	9	1,232
SCHUYLER	34	116	32	1	4	187
SCOTLAND	44	134	29	0	0	207
SCOTT	597	1,761	303	12	24	2,697
SHANNON	144	401	58	0	7	610
SHELBY	61	248	51	2	4	366
ST CHARLES	2,317	5,567	1,499	47	77	9,507
ST CLAIR	119	348	63	2	4	536
ST FRANCOIS	957	2,296	428	19	27	3,727
ST LOUIS CITY	4,549	9,893	1,418	58	105	16,023
ST LOUIS COUNTY	9,687	23,471	4,681	151	289	38,279
STE GENEVIEVE	145	385	91	3	6	630
STODDARD	419	1,163	228	8	13	1,831
STONE	342	934	199	2	12	1,489
SULLIVAN	70	228	31	1	3	333
TANEY	711	2,251	472	14	32	3,480
TEXAS	322	868	159	7	7	1,363
VERNON	274	734	170	6	15	1,199
WARREN	404	960	195	h		1,582
WASHINGTON	414	955	141	4		1,522
WAYNE	189	469	74	2	4	738
WEBSTER	472	1,379	340	11	21	2,223
WORTH	18	45	7	0	2	. 72
WRIGHT	321	874	174	6		1,398
NOT AVAILABLE	4	9	0	\$	<u>+</u>	13

TABLE 16 MAGI CHILDREN SEPTEMBER 2024

	NON CHIP	CHIP	CHIP				SHOW ME	PE	TOTAL
	POVERTY	NON-PREMIUM	PREMIUM	MHF	тмн	NEWBORNS	HEALTHY BABIES	FOR KIDS	CHILDREN
STATEWIDE	317,276	52	66,248	146,871	5,959	35,023	6,351	995	578,775
ADAIR	1,465	0	389	619	17	194	46	4	2,734
ANDREW	653	0	167	246	14	58	4	5	1,147
ATCHISON	272	0	61	102	1	19	2	5	462
AUDRAIN	1,581	0	346	610	36	156	34	9	2,772
BARRY	2,728	0	447	1,059	37	276	42	4	4,593
BARTON	985	0	171	278	7	108	6	3	1,558
BATES	897	0	206	376	7	96	4	10	1,596
BENTON	1,208	0	252	453	15	116	10	8	2,062
BOLLINGER	806	0	149	341	5	99	13	0	1,413
BOONE	7,296	2	1,694	3,339	165	834	178	56	13,564
BUCHANAN	5,367	1	939	2,759	78	595	75	25	9,839
BUTLER	3,545	0	586	1,499	58	422	29	1	6,140
CALDWELL	454	0	81	203	15	43	9	1	806
CALLAWAY	2,269	0	465	886	30	243	34	11	3,938
CAMDEN	2,315	0	543	740	27	226	23	10	3,884
CAPE GIRARDEAU	4,031	0	884	1,727	81	456	71	4	7,254
CARROLL	487	0	91	160	3	42	3	0	786
CARTER	624	0	73	186	6	70	8	2	969
CASS	4,284	3	1,167	2,133	67	455	80	28	8,217
CEDAR	1,056	0	252	431	15	115	10	21	1,900
CHARITON	338	0	103	129	7	50	4	1	632
CHRISTIAN	5,054	0	1,586	1,759	78	507	90	10	9,084
CLARK	408	1	73	157	1	26	1	0	667
CLAY	9,303	3	2,466	4,595	203	1,082	199	14	17,865
CLINTON	871	0	265	401	12	108	6	1	1,664
COLE	3,511	1	772	1,736	73	401	62	12	6,568
COOPER	870	0	203	315	10	92	5	1	1,496
CRAWFORD	1,609	0	328	594	20	198	14	3	2,766
DADE	430	0	104	168	4	44	0	3	753
DALLAS	1,165	0	236	406	13	129	13	0	1,962
DAVIESS	550	0	131	171	5	45	4	0	906
DE KALB	394	0	114	118	14	38	3	0	681
DENT	1,248	0	217	438	24	104	6	1	2,038
DOUGLAS	1,130	0	235	360	17	87	12	4	1,845
DUNKLIN	2,626	0	363	1,563	50	299	27	5	4,933
FRANKLIN	4,913	0	1,038	2,015	88	583	38	39	8,714
GASCONADE	736	2	147	249	5	86	6	3	1,234
GENTRY	440	0	83	105	4	37	1	0	670
GREENE	16,136	0	3,727	6,677	288	2,078	340	54	29,300
GRUNDY	660	0	115	169	3	58	6	0	1,011
HARRISON	548	1	95	179	14	51	5	0	893
HENRY	1,421	0	352	609	10	164	12	13	2,581
HICKORY	595	0	79	206	13	60	6	0	959
HOLT	235	0	42	81	2	15	0	1	376
HOWARD	559	0	151	165	7	57	7	0	946
HOWELL	3,716	0	726	1,326	55	365	23	2	6,213
IRON	758	0	122	274	18	71	5	0	1,248
JACKSON	39,605	11	7,282	23,038	911	4,453	1,432	129	76,861
JASPER	9,371	1	1,769	3,793	110	1,023	254	2	16,323
JEFFERSON	8,993	0	2,239	4,031	138	1,063		20	16,579
JOHNSON	2,022	0	551	958	36	251	35	18	3,871
KNOX	266	0	53	78	2	24	5	0	428
LACLEDE	2,741	1	677	1,158	66	365	16	19	
LAFAYETTE	1,632	0	458	697	25	210	23	7	·
LAWRENCE	3,016	0	649	1,129	35	335	51	13	5,228
LEWIS	483	0	81	193	6	33	3	0	799
LINCOLN	2,800	0	742	1,294	45	336	29	12	5,258
LINN	827	0	153	289	6	91	10	1	1,377
LIVINGSTON	867	0	184	318	14	92	15	0	1,490
MACON	921	0	230	278	15	89	12	2	1,547
MADISON	913	0	195	343	13	97	12	0	1,573

TABLE 16 MAGI CHILDREN SEPTEMBER 2024

	NON CHIP	CHIP	CHIP				SHOW ME	PE	TOTAL
	POVERTY	NON-PREMIUM	PREMIUM	MHF	тмн	NEWBORNS	HEALTHY BABIES	FOR KIDS	CHILDREN
MARIES	408	0	98	145	6	45	0	2	704
MARION	1,652	0	402	687	28	199	19	6	2,993
MCDONALD	2,131	0	259	889	29	198	61	7	3,574
MERCER	130	0	35	87	2	20	4	0	278
MILLER	1,757	0	447	643	34	175	14	1	3,071
MISSISSIPPI	949	0	132	495	22	106	9	0	1,713
MONITEAU	891	0	195	255	11	68	22	2	1,444
MONROE	512	0	146	179	8	51	11	0	907
MONTGOMERY	574	0	157	250	17	59	9	1	1,067
MORGAN	1,482	0	396	574	19	144	14	4	2,633
NEW MADRID	1,171	0	166	579	16	129	7	0	2,068
NEWTON	4,319	0	869	1,698	69	464	86	5	7,510
NODAWAY	769	0	187	226	10	74	12	0	1,278
OREGON	1,013	0	170	409	20	90	6	0	1,708
OSAGE	416	1	1/0	172	4	50	6	4	795
OZARK	680	0	142	316	15	67	6		1,216
PEMISCOT	1,512	0	120	950	28	133	6	4	2,761
PERRY	903	0	128	376	20	135	17	4	1,623
		0			78	372		1	· · · · ·
PETTIS	3,698	_	692 572	1,394		-	101		6,336
PHELPS	2,493	0		939		264	56	5	4,368
PIKE	1,037	0	223	449	14	107	15	1	1,846
PLATTE	3,159	2	766	1,551	40	338	100	10	5,966
POLK	2,058	0	489	721	36	219	29	0	3,552
PULASKI	2,381	0	448	1,110	23	274	21	0	4,257
PUTNAM	268	0	67	72	1	29	7	0	444
RALLS	488	0	109	189	13	44	3	0	846
RANDOLPH	1,506	0	331	633	35	180	14	6	2,705
RAY	1,144	0	278	529	22	130	16	0	2,119
REYNOLDS	530	0	83	176	3	54	6	0	852
RIPLEY	1,195	0	177	456	21	143	6	2	2,000
SALINE	1,431	1	266	638	20	138	33	1	2,528
SCHUYLER	216	0	59	54	0	26	4	0	359
SCOTLAND	216	0	52	89	7	21	0	0	385
SCOTT	3,061	0	530	1,280	86	353	33	0	5,343
SHANNON	800	0	124	325	10	57	1	1	1,318
SHELBY	422	0	92	131	9	53	11	0	718
ST CHARLES	9,522	1	2,770	4,419	164	928	266	33	18,103
ST CLAIR	651	0	117	219	13	61	3	3	1,067
ST FRANCOIS	3,953	1	768	1,845	92	496	26	11	7,192
ST LOUIS CITY	16,810		2,380	10,556	459	1,967	466	62	32,702
ST LOUIS COUNTY	40,858		8,200	21,356	982	4,352	917	100	76,775
STE GENEVIEVE	743		171	249	8	56	4	5	1,236
STODDARD	2,086		404	793	26	247	20	0	3,576
STONE	1,767		372	656	19	179	26	1	3,023
SULLIVAN	401		58	188	1	42	15	2	707
TANEY	4,086		824	1,317	65	457	115	14	6,879
TEXAS	1,707		294	635	14	180	115	14	2,855
VERNON	1,369		359	558	14	130	8	10	2,855
WARREN	1,309		359	850	34	130	48	17	3,211
			269		34		48	27	
WASHINGTON	1,707			828		175			3,056
WAYNE	896		134	375	8	95	6	2	1,516
WEBSTER	2,774		667	955	27	339	42	13	4,818
WORTH	86		10	26	1	8	0	0	131
WRIGHT	1,771		379	666	32	205	30	15	3,098
NOT AVAILABLE	12	0	0	5	0	2	1	0	20

TABLE 17 MAGI PARENTS/ADULTS SEPTEMBER 2024

	MHF	ТМН	MPW	EXTENDED WOMEN'S HEALTH	UNINSURED WOMEN'S HEALTH	ADULT EXPANSION	TOTAL PARENTS/ ADULTS
STATEWIDE	76,834	1,271	33,243	2,220	25,611	341,660	480,839
ADAIR	331	3	231	8	111	1,547	2,231
ANDREW	143	5	73	6	49	626	902
ATCHISON	45	0	24	2	15	244	330
AUDRAIN	364	4	185	20	114	1,692	2,379
BARRY	581	11	260	19	177	2,429	3,477
BARTON	153	0	85	6	58	834	1,136
BATES	216	4	116	10	67	948	1,361
BENTON	274	2	97	7	87	1,467	1,934
BOLLINGER	188	1	73	8	65	755	1,090
BOONE	1,745	41	73	49	675	8,580	11,813
BUCHANAN	1,439	21	723	35	441	6,243	8,896
BUTLER	843	19		11	274		
			375			3,873	5,395
CALDWELL	105	3	43	3	32	429	615
CALLAWAY	542	8	214	17	166	3,002	3,949
CAMDEN	464	8	196	12	172	2,619	3,471
CAPE GIRARDEAU	847	16	443	23	348	4,048	5,725
CARROLL	89	2	43	3	46	489	672
CARTER	119	1	50	4	37	560	771
CASS	1,141	14	457	32	347	4,315	6,306
CEDAR	244	3	97	7	67	1,095	1,513
CHARITON	81	1	44	2	25	314	467
CHRISTIAN	1,029	21	519	34	369	4,299	6,271
CLARK	82	0	26	3	19	358	488
CLAY	2,512	53	1,118	78	786	9,540	14,087
CLINTON	222	1	111	10	59	887	1,290
COLE	840	20	379	27	298	3,535	5,099
COOPER	164	5	72	2	70	838	1,151
CRAWFORD	375	9	158	15	132	1,785	2,474
DADE	98	1	40	4	36	433	612
DALLAS	227	0	112	. 9	74	1,167	1,589
DAVIESS	94	1	47	4	34	439	619
DE KALB	85	1	41	5	25	439	596
DENT	238	6	106	6	88	1,358	1,802
DOUGLAS	207	2	100	10	70	1,050	1,802
DUNKLIN	703	10	247	10	200	2,657	3,828
FRANKLIN	1,173	25	526	32	356	5,519	7,631
GASCONADE	1,173		71		52	840	
		4		5			1,107
GENTRY	63	0	36	5	21	302	427
GREENE	3,746	52	2,258	143	1,471	18,831	26,501
GRUNDY	104	5	54	2	43	575	783
HARRISON	98	1	53	2	36	495	685
HENRY	355	5	134	6	97	1,543	2,140
HICKORY	137	3	48	5	44	719	956
HOLT	54	1	17	1	11	222	306
HOWARD	101	1	52	3	47	499	703
HOWELL	744	9	376	23	233	3,375	4,760
IRON	163	2	67	7	56	833	1,128
JACKSON	10,895	169	4,085	261	3,361	45,065	63,836
JASPER	1,985	26	944	56	660	8,251	11,922
JEFFERSON	2,436	34	906	71	742	9,816	14,005
JOHNSON	563	11	226	15	187	2,370	3,372
KNOX	44	0	30	0	19	269	362
LACLEDE	622	10	314	25	213	2,718	3,902
LAFAYETTE	415	5	157	15	152	1,573	2,317
LAWRENCE	611	10	310	21	241	2,591	3,784
LEWIS	115	0	34	0	241	459	629
LINCOLN	751	12	248	23	235	2,818	4,087
LINN	143	3	103	6	48	755	1,058
LIVINGSTON	145	4	105	8	66	956	
MACON	156		95	8	79	874	1,313
MACON	156	3	84	10	79 73	874 887	1,217 1,249

TABLE 17 MAGI PARENTS/ADULTS SEPTEMBER 2024

				EXTENDED	UNINSURED		TOTAL
				WOMEN'S	WOMEN'S	ADULT	PARENTS/
	MHF	ТМН	MPW	HEALTH	HEALTH	EXPANSION	ADULTS
MARION	397	6	186	8	110	1,869	2,576
MCDONALD	449	3	202	14	118	1,685	2,471
MERCER	35	1	14	1	11	170	232
MILLER	367	14	172	17	120	1,749	2,439
MISSISSIPPI	255	1	100	4	91	1,005	1,456
MONITEAU	129	4	71	8	69	721	1,002
MONROE	109	2	39	3	32	485	670
MONTGOMERY	136	1	54	3	37	636	867
MORGAN	316	7	127	13	99	1,517	2,079
NEW MADRID	270	5	126	7	92	1,211	1,711
NEWTON	898	18	415	27	285	3,855	5,498
NODAWAY	147	4	87	8	68	751	1,065
OREGON	236	1	107	5	62	986	1,397
OSAGE	100	1	45	5	33	425	609
OZARK	204	0	66	5	41	830	1,146
PEMISCOT	433	3	140	9	108	1,481	2,174
PERRY	191	4	107	2	67	798	1,169
PETTIS	678	8	343	19	233	2,792	4,073
PHELPS	574	16	268	19	230	3,116	4,223
PIKE	265	0	103	5	66	1,019	1,458
PLATTE	907	13	370	37	268	3,184	4,779
POLK	432	7	183	19	155	1,847	2,643
PULASKI	620	7	281	13	167	2,669	3,757
PUTNAM	41	2	28	3	23	262	359
RALLS	98	3	49	2	37	543	732
RANDOLPH	359	8	170	9	123	1,757	2,426
RAY	289	4	123	12	74	1,030	1,532
REYNOLDS	106	1	53	2	37	617	816
RIPLEY	264	6	138	6	81	1,176	1,671
SALINE	310	4	138	5	94	1,170	1,735
SCHUYLER	36	1	28	0	18	1,190	278
SCOTLAND	60	0	28	1	18	195	278
SCOTTAND	631	11	339	23	258	2,707	
						,	3,969
SHANNON	175	2	66	9	40	786	1,078
SHELBY	69	1	45	0	27	361	503
ST CHARLES	2,499	44	874	81	822	10,433	14,753
ST CLAIR	141	3	64	5	38	742	993
ST FRANCOIS	1,036	19	456	30	330	5,403	7,274
ST LOUIS CITY	4,853	75	1,800	100	1,591	24,416	32,835
ST LOUIS COUNTY	10,227	219	3,996	274	3,670	44,880	63,266
STE GENEVIEVE	160	3	55	5	56	760	1,039
STODDARD	473	3	210	10	161	1,999	2,856
STONE	383	3	177	17	134	1,899	2,613
SULLIVAN	82	0	56	2	21	345	506
TANEY	785	8	473	35	336	4,375	6,012
TEXAS	378	0	192	8	110	1,737	2,425
VERNON	312	2	144	7	98	1,402	1,965
WARREN	430	12	147	8	136	1,734	2,467
WASHINGTON	455	5	172	9	124	2,181	2,946
WAYNE	214	1	86	7	56	1,038	1,402
WEBSTER	546	6	309	30	170	2,430	3,491
WORTH	19	0	8	0	11	96	134
WRIGHT	360	3	218	15	120	1,607	2,323
NOT AVAILABLE	4	0	2	0	5	26	37

TABLE 18 NON-MAGI AGED, BLIND AND DISABLED SEPTEMBER 2024

	SSI-SP, SP ONLY	BP, SAB	NON- SPENDDOWN	SPENDDOWN	TICKET TO WORK	NC, VENDOR	TOTAL PERSONS
STATEWIDE	19	3,080	141,379	16,955	2,002	40,765	204,200
ADAIR	1	13	699	99	28	128	968
ANDREW	0	3	197	40	2	82	324
ATCHISON	0	2	94	19	5	41	161
AUDRAIN	0	16	669	91	15	126	917
BARRY	0	18	1,069	113	2	187	1,389
BARTON	0	3	309	42	2	124	480
BATES	0	7	398	64	6	113	588
BENTON	0	18	701	84	1	182	986
BOLLINGER	0	4	402	58	2	232	698
BOONE	0	54	3,220	435	95	490	4,294
BUCHANAN	0	44	2,553	300	43	557	3,497
BUTLER	1	29	2,167	226	12	871	3,306
CALDWELL	0	6	163	220	12	64	263
CALLAWAY	1	7	948	111	16	175	1,258
CAMDEN	0	13	1,023	105	20	1/3	1,238
CAPE GIRARDEAU	0	43	· · · · · · · · · · · · · · · · · · ·		20	656	· · · · · · · · · · · · · · · · · · ·
			1,712	210			2,650
CARROLL	0	3	202	32	3	105	345
CARTER	0	3	284	40	2	90	419
CASS	0	43	1,238	180	21	545	2,027
CEDAR	0	6	503	58	4	169	740
CHARITON	0	4	147	23	1	129	304
CHRISTIAN	0	29	1,328	135	20	465	1,977
CLARK	0	4	136	21	2	47	210
CLAY	0	104	2,993	484	72	659	4,312
CLINTON	0	7	274	37	11	167	496
COLE	0	37	1,484	200	41	353	2,115
COOPER	0	10	341	64	9	137	561
CRAWFORD	0	18	804	111	6	267	1,206
DADE	0	3	199	17	2	18	239
DALLAS	0	10	620	57	2	162	851
DAVIESS	0	1	171	16	0	41	229
DE KALB	0	4	215	28	4	98	349
DENT	0	11	630	90	2	169	902
DOUGLAS	1	4	459	55	1	109	629
DUNKLIN	1	26	1,825	151	5	634	2,642
FRANKLIN	0	34	1,830	217	47	516	2,644
GASCONADE	0	10	312	42	3	126	493
GENTRY	0	2	132	42	6	37	219
GREENE	1	159	7,375	879	118	1,739	10,271
GRUNDY	0	3	298	42	7	132	482
HARRISON		5	298			50	
	1			35	4		360
HENRY	0	10	825	96	9	178	1,118
HICKORY	0	4	309	27	3	39	382
HOLT	0	1	68	7	2	46	124
HOWARD	0	2	233	40	3	50	328
HOWELL	0	14	1,810	168	13	484	2,489
IRON	0	6	485	49	7	259	806
JACKSON	2	480	16,290	1,710	197	3,809	22,488
JASPER	0	59	3,663	447	40	724	4,933
JEFFERSON	0	79	3,221	502	37	1,171	5,010
JOHNSON	0	20	749	107	16	250	1,142
KNOX	0	3	82	13	1	59	158
LACLEDE	0	25	1,122	117	7	211	1,482
LAFAYETTE	0	9	678	110	10	500	1,307
LAWRENCE	0	17	1,071	143	7	257	1,495
LEWIS	0	4	187	21	5	94	311
LINCOLN	1	16	995	116	19	362	1,509
LINN	0	3	384	34	9	128	558
LIVINGSTON	0	9	432	34	9	478	967
		9	337	51	6	102	505
MACON	0						

TABLE 18 NON-MAGI AGED, BLIND AND DISABLED SEPTEMBER 2024

	SSI-SP, SP ONLY	BP, SAB	NON- SPENDDOWN	SPENDDOWN	TICKET TO WORK	NC, VENDOR	TOTAL PERSONS
MARIES	1	5	183	24	0	. 74	287
MARION	1	11	937	119	19	391	1,478
MCDONALD	0	4	628	67	2	74	775
MERCER	0	0	69	3	1	35	108
MILLER	0	8	679	97	13	204	1,001
MISSISSIPPI	0	11	660	57	4	152	884
MONITEAU	0	4	256	33	3	54	350
MONROE	1	5	192	27	10	100	335
MONTGOMERY	0	10	292	33	5	126	466
MORGAN	0	10	702	84	10	120	932
NEW MADRID	0	10	692	83	2	267	1,058
NEWTON	0	23	1,399	153	23	335	1,038
NODAWAY		23	360	62		101	539
	0						
OREGON	0	4	682	56	4	105	851
OSAGE	0	7	173	19	3	28	230
OZARK	0	6	385	36	1	469	897
PEMISCOT	0	14	1,043	87	5	326	1,475
PERRY	0	8	370	69	20	178	645
PETTIS	0	24	1,304	173	19	585	2,105
PHELPS	0	21	1,294	157	20	344	1,836
PIKE	0	13	453	70	14	165	715
PLATTE	0	21	781	108	34	309	1,253
POLK	1	13	930	117	13	329	1,403
PULASKI	0	12	977	91	7	132	1,219
PUTNAM	0	4	117	20	1	31	173
RALLS	0	4	193	30	5	79	311
RANDOLPH	0	12	829	78	16	366	1,301
RAY	0	8	413	65	7	112	605
REYNOLDS	0	3	314	37	3	96	453
RIPLEY	0	11	745	91	3	183	1,033
SALINE	0	7	666	96	12	152	933
SCHUYLER	0	0	98	13	1	22	134
SCOTLAND	0	3	63	9	1	12	88
SCOTT	0	33	1,600	187	17	578	2,415
SHANNON	0	7	420	43	1	118	589
SHELBY	0	1	145	23	5	52	226
ST CHARLES	0	94	3,424	609	114	800	5,041
ST CLAIR	0	11	353	35	2	83	484
ST FRANCOIS	1	64	2,735	307	32	1,069	4,208
ST LOUIS CITY	2	269	13,135	1,157	114	2,778	17,455
ST LOUIS COUNTY	1	527	17,542	2,248	254	6,050	26,622
STE GENEVIEVE	<u> </u>					158	
	0	2	311	50	10		531
STODDARD	0	22	1,150	160		478	1,817
STONE	0	8	597	87	6	86	784
SULLIVAN	0	2	167	13	0	107	289
TANEY	0	28	1,435	155	15	290	1,923
TEXAS	0	9	839	84	6	198	1,136
VERNON	0	10	758	94	10	196	1,068
WARREN	0	14	580	95	11	113	813
WASHINGTON	0	26	1,156	115	4	253	1,554
WAYNE	1	15	657	69	5	164	911
WEBSTER	0	14	831	98	16	212	1,171
WORTH	0	0	28	5	1	13	47
WRIGHT	0	12	772	92	5	161	1,042
NOT AVAILABLE	0	0	37	6	0	1	44

TABLE 19 QUALIFIED MEDICARE BENEFICIARY, SPECIFIED LOW-INCOME MEDICARE BENEFICIARY SEPTEMBER 2024

	QMB ONLY	QMB AND MHABD	TOTAL QMB PERSONS	SLMB ONLY	SLMB AND MHABD	TOTAL SLMB PERSONS
STATEWIDE	17,500	90,521	108,021	28,991	12,193	41,184
ADAIR	76	469	545	122	51	173
ANDREW	26	145	171	67	26	93
ATCHISON	14	65	79	33	13	46
AUDRAIN	100	421	521	149	58	207
BARRY	172	647	819	269	74	343
BARTON	55	236	291	111	18	129
BATES	78	266	344	116	35	151
BENTON	116	495	611	205	45	250
BOLLINGER	39	312	351	64	47	111
BOONE	359	1,883	2,242	558	208	766
BUCHANAN	349	1,487	1,836	534	190	724
BUTLER	231	1,509	1,740	374	325	699
CALDWELL	37	108	145	46	15	61
CALLAWAY	196	566	762	213	56	269
CAMDEN	136	540	676	229	58	287
CAPE GIRARDEAU	199	1,173	1,372	365	180	545
CARROLL	27	168	195	505	23	74
CARTER	29	205	234	57	31	88
CASS	192	794	986	361	120	
						481
CEDAR	86	338	424	139	47	186
CHARITON	20	140	160	35	22	57
CHRISTIAN	176	869	1,045	372	108	480
CLARK	16	106	122	37	14	51
CLAY	373	1,715	2,088	692	261	953
CLINTON	43	192	235	79	32	111
COLE	174	888	1,062	303	132	435
COOPER	43	250	293	111	44	155
CRAWFORD	120	553	673	190	93	283
DADE	32	109	141	77	12	89
DALLAS	97	378	475	180	43	223
DAVIESS	21	115	136	54	10	64
DE KALB	32	175	207	70	26	96
DENT	73	436	509	130	59	189
DOUGLAS	72	307	379	129	40	169
DUNKLIN	163	1,250	1,413	247	172	419
FRANKLIN	280	1,182	1,462	553	167	720
GASCONADE	46	204	250	83	33	116
GENTRY	20	102	122	39	21	60
GREENE	968	4,414	5,382	1,573	557	2,130
GRUNDY	49	233	282	69	23	92
HARRISON	45	167	212	83	25	108
HENRY	104	501	605	188	55	243
HICKORY	64	196	260	104	14	118
HOLT	11	52	63	29	6	35
HOWARD	29	153	182	47	19	66
HOWELL	279	1,233	1,512	486	160	646
IRON	41	371	412	71	51	122
JACKSON	1,909	9,521	11,430	3,071	1,154	4,225
JASPER	481	2,237	2,718	770	276	1,046
JEFFERSON	481	2,085	2,573	825	307	1,132
JOHNSON	87	431	518	169	90	259
KNOX	87	71	79	25	13	38
	185	71	892	25	72	
LACLEDE						369
LAFAYETTE	87	536	623	188	90	278
	177	685	862	279	87	366
LEWIS	27	136	163	45	21	66
LINCOLN	165	647	812	241	89	330
LINN	53	242	295	82	40	122
LIVINGSTON	45	406	451	83	65	148
MACON	51	213	264	80	30	110
MADISON	50	450	500	110	78	188

TABLE 19 QUALIFIED MEDICARE BENEFICIARY, SPECIFIED LOW-INCOME MEDICARE BENEFICIARY SEPTEMBER 2024

		QMB AND	TOTAL		SLMB AND	TOTAL
	QMB ONLY	MHABD	QMB PERSONS	SLMB ONLY	MHABD	SLMB PERSONS
MARIES	33	142	175	53	19	72
MARION	90	663	753	156	99	255
MCDONALD	112	350	462	179	39	218
MERCER	16	51	67	21	6	27
MILLER	98	474	572	216	58	274
MISSISSIPPI	60	402	462	111	65	176
MONITEAU	28	156	184	66	20	86
MONROE	28	166	194	45	24	69
MONTGOMERY	41	212	253	74	28	102
MORGAN	104	462	566	167	55	222
NEW MADRID	70	509	579	121	72	193
NEWTON	226	838	1,064	370	112	482
NODAWAY	71	233	304	80	37	117
	71	459	533			
OREGON				120	36	156
OSAGE	18	96	114	39	13	52
OZARK	63	411	474	98	75	173
PEMISCOT	70	722	792	130	101	231
PERRY	31	273	304	87	54	141
PETTIS	183	985	1,168	276	111	387
PHELPS	154	817	971	284	121	405
PIKE	61	353	414	108	67	175
PLATTE	94	419	513	195	81	276
POLK	127	661	788	242	81	323
PULASKI	128	537	665	182	53	235
PUTNAM	22	92	114	46	4	50
RALLS	18	168	186	39	18	57
RANDOLPH	108	587	695	158	67	225
RAY	53	247	300	124	36	160
REYNOLDS	33	227	260	49	44	93
RIPLEY	56	487	543	105	85	190
SALINE	59	420	479	122	55	177
SCHUYLER	16	70	86	25	7	32
SCOTLAND	10	41	51	21	9	30
SCOTT	176	1,090	1,266	289	167	456
SHANNON	52	327	379	79	38	117
SHELBY	20	95	115	31	17	48
ST CHARLES	422	1,866	2,288	804	300	1,104
ST CLAIR	44	212	256	77	26	103
ST FRANCOIS	364	1,838	2,202	551	219	770
ST LOUIS CITY	1,220	8,194	9,414	1,561	918	2,479
ST LOUIS COUNTY	1,742	11,495	13,237	2,826	1,700	4,526
STE GENEVIEVE	44	235	279	70	33	103
STODDARD	158	871	1,029	204	150	354
STONE	111	386	497	204	52	257
SULLIVAN	23	146	169	43		
TANEY TEXAS	247 149	926	1,173 700	420 241	<u> </u>	534
		551				323
VERNON	93	485	578	152	66	218
WARREN	87	344	431	133	50	183
WASHINGTON	109	714	823	207	75	282
WAYNE	82	441	523	132	58	190
WEBSTER	153	542	695	264	57	321
WORTH	5	22	27	20	4	24
WRIGHT	120	511	631	208	64	
NOT AVAILABLE	3	15	18	6	2	8

Figure 5 MO HealthNet Recipients

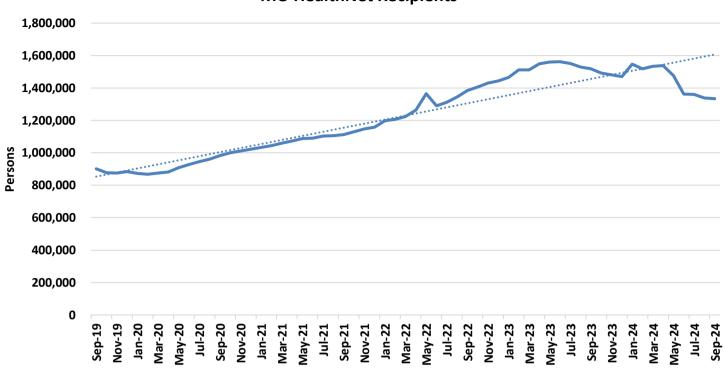


Figure 6 MO HealthNet Payments

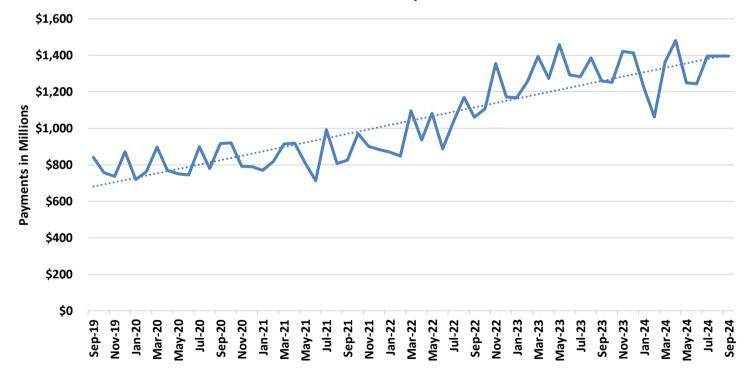


TABLE 20 MO HEALTHNET PERSONS ELIGIBLE AT MONTH END SEPTEMBER 2024

					CHANGE FROM	CHANGE FROM	CHANGE FROM
	September-30-2024	August-31-2024	July-31-2024	September-30-2023	LAST MONTH	2 MONTHS AGO	LAST YEAR
PERSONS WITH DISABILITIES	124,997	126,205	125,835	167,447	-1.0%	-0.7%	-25.4%
ELDERLY	93,299	92,795	92,467	95,667	0.5%	0.9%	-2.5%
CUSTODIAL PARENTS	81,678	83,110	82,878	118,892	-1.7%	-1.4%	-31.3%
CHILDREN	603,669	608,671	604,970	731,220	-0.8%	-0.2%	-17.4%
PREGNANT WOMEN	32,642	33,685	32,895	33,261	-3.1%	-0.8%	-1.9%
ADULT EXPANSION	335,174	333,353	329,306	350,795	0.5%	1.8%	-4.5%
TOTAL	1,271,459	1,277,819	1,268,351	1,497,282	-0.5%	0.2%	-15.1%
WOMEN'S HEALTH SERVICES (WHS)	25,641	25,454	24,645	12,800	0.7%	4.0%	100.3%
TOTAL+WHS	1,297,100	1,303,273	1,292,996	1,510,082	-0.5%	0.8%	-14.4%

Note: Eligible persons who did not meet spenddown or who did not pay a premium are not included.

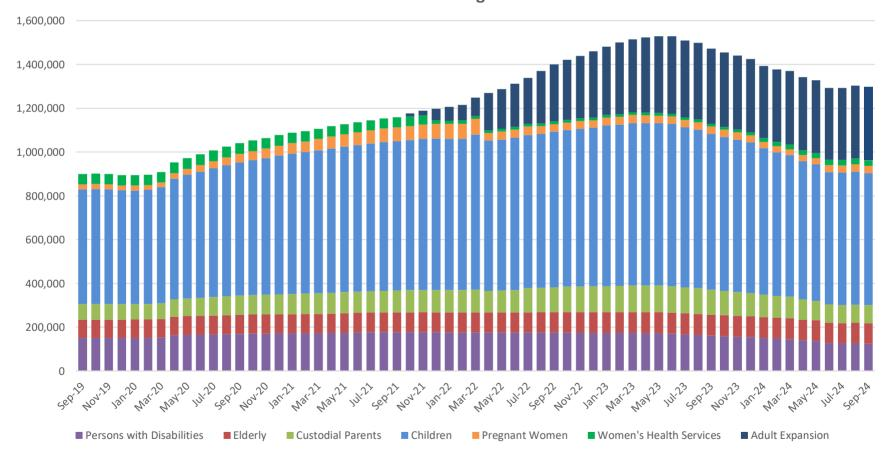


Figure 7 MO HealthNet Persons Eligible at Month End

TABLE 21 **MO HEALTHNET RECIPIENTS AND PAYMENTS - GRAND TOTAL** SEPTEMBER 2024

ELIGIBILITY CATEGORY: ALL CATEGORIES NUMBER OF ELIGIBLES ENROLLED ON 09/30/24: 1,271,459

CAPITATION: 1,048,103

	EXPENDITURES	RECIPIENTS	COST PER RECIPIENT	UNITS OF SERVICE	UNITS PER RECIPIENT	COST PEF SERVICI
NURSING FACILITIES	\$105,556,471.11	21,075 *	\$5,008.61	208,671	9.9	\$505.85
	,,,,,,,,,,,,,,,,,,,,,,,,,,,,,,,,,,,,,,,	21,075		200,071		
IOSPITALS	\$114,461,444.44	97,863 *	\$1,169.61	886,609	9.1	\$129.1
INPATIENT	\$69,674,596.51	4,779	\$14,579.33	47,196	9.9	\$1,476.2
OUTPATIENT	\$44,786,847.93	95,940	\$466.82	839,413	8.8	\$53.3
DENTAL SERVICES	\$1,418,846.77	6,084 *	\$233.21	12,497	2.1	\$113.5
PHARMACY	\$153,074,721.38	327,960 *	\$466.75	1,305,843	4.0	\$117.22
PART D - COPAYS	\$120,213.71	33,102 *	\$3.63	250,216	7.6	\$0.4
PHYSICIAN RELATED	\$35,216,566.42	144,449 *	\$243.80	1,315,408	9.1	\$26.7
PHYSICIAN	\$264,308.85	1,879	\$140.66	4,639	2.5	\$26.7
CLINIC	\$21,795,825.17	95,405	\$228.46	1,110,723	11.6	\$19.6
FAMILY PLANNING	\$1,449,909.64	15,838	\$91.55	17,410	1.1	\$83.2
X-RAY AND LAB	\$2,429,208.42	15,298	\$158.79	76,146	5.0	\$31.9
NURSE PRACTITIONER	\$11,420.11	124	\$92.10	278	2.2	\$41.0
PODIATRY	\$357,273.67	5,537	\$64.52	11,452	2.1	\$31.2
CRNA SERVICES	\$0.00	0	\$0.00	0	0.0	\$0.0
CASE MANAGEMENT	\$2,733,324.61 \$7,153.52	<u>21,993</u> 66	\$124.28 \$108.39	32,863	1.5	\$83.1 \$103.6
FED QUALIFIED HEALTH CARE	\$5,835,553.77	19,623	\$297.38	54,251	2.8	\$105.6
PSYCHOLOGIST SERVICES	\$332,588.66	3,130	\$106.26	7,577	2.8	\$43.8
N-HOME SERVICES	\$104,874,718.44	61,011 *	\$1,718.95	17,343,340	284.3	\$6.0
HOME HEALTH SERVICES	\$263,502.77	294	\$896.27	8,661	29.5	\$30.4
ADULT DAY HEALTH CARE	\$1,722,099.10	1,082	\$1,591.59	536,828	496.1	\$3.2
AGED AND DISABLED WAIVER	\$9,623,590.28	12,737	\$755.56	1,453,942	114.2	\$6.6
PERSONAL CARE	\$88,869,724.09	57,292	\$1,551.17	14,903,302	260.1	\$5.9
AIDS WAIVER PHYSICAL DISABLED WAIVER	\$236,751.28	61	\$3,881.17	6,243	102.3	\$37.9
INDEPENDENT LIVING WAIVER	\$2,919,175.36 \$1,235,734.18	<u>165</u> 783	\$17,691.97 \$1,578.20	<u>193,119</u> 241,107	<u>1,170.4</u> 307.9	\$15.1 \$5.1
FAMILY CARE GIVING WAIVER	\$0.00	0	\$0.00	241,107	0.0	\$0.0
BRAIN INJURY WAIVER	\$4,141.38	3	\$1,380.46	138	46.0	\$30.0
REHAB AND SPECIALTY SERVICES	\$25,292,208.75	1,230,347 *	\$20.56	3,257,034	2.7	\$7.7
AUDIOLOGY SERVICES	\$17,380.83	516	\$33.68	744	1.4	\$23.3
OPTOMETRIC SERVICES	\$406,601.47	3,925	\$103.59	9,376	2.4	\$43.3
DURABLE MEDICAL EQUIPMENT	\$4,016,369.89	19,285	\$208.26	1,181,433	61.3	\$3.4
AMBULANCE SERVICES	\$3,937,720.41	9,465	\$416.03	194,867	20.6	\$20.2
REHABILITATION CENTER	\$45,454.47	119	\$381.97	3,062	25.7	\$14.8
HOSPICE	\$11,824,773.44	2,043	\$5,787.95	71,822	35.2	\$164.6
NON-EMERGENCY TRANS	\$4,795,405.92	1,226,816	\$3.91	1,788,815	1.5	\$2.6
NON-PARTICIPATING PROV	\$1,801.71	30	\$60.06	90	3.0	\$20.0
	\$0.00	0	\$0.00	0	0.0	\$0.0
DISEASE MANAGEMENT	\$246,700.61	2,063	\$119.58	6,825	3.3	\$36.1
BUY-IN PREMIUMS	\$27,785,437.30	151,638 **	\$183.24	0	0.0	\$0.0
PART-A PART-B	\$1,110,247.20 \$26,675,190.10	2,310 149,328	\$480.63 \$178.63	0	0.0	\$0.0 \$0.0
MENTAL HEALTH SERVICES						
PRIVATE HOME ICF/ID	\$251,681,774.02 \$336,751.64	73,192 *	\$3,438.65 \$9.101.40	8,015,035 1,116	<u>109.5</u> 30.2	\$31.4 \$301.7
ID/DD WAIVER	\$148,182,839.76	9,316	\$15,906.27	3,354,486	360.1	\$44.1
PSYCH REHAB-PRIVATE	\$3,255,462.91	2,088	\$1,559.13	138,390	66.3	\$23.5
CSTAR - PRIVATE	\$5,264,505.10	5,467	\$962.96	115,796	21.2	\$45.4
TARGETED CASE MANAGEMENT	\$7,542,996.48	20,887	\$361.13	873,032	41.8	\$8.6
COMMUNITY SUPPORT WAIVER	\$29,758,776.74	5,557	\$5,355.19	3,353,641	603.5	\$8.8
CERT COMM BEHAV HLTH CLINC	\$57,173,073.09	43,937	\$1,301.25	178,219	4.1	\$320.8
PRIVATE PSYCH CARE UNDER AGE 22	\$167,368.30	0	\$20,921.04	355	44.4	\$471.4
TATE INSTITUTIONS	\$16,488,957.54	4,225 *	\$3,902.71	142,074	33.6	\$116.0
ICF/INTELLECTUAL DISABILITIES	\$7,311,244.67	213	\$34,325.09	6,538	30.7	\$1,118.2
MENTAL HOSPITAL	\$57,573.20	2	\$28,786.60	62	31.0	\$928.6
PSYCH CARE UNDER AGE 22	\$440,797.00	7	\$62,971.00	210	30.0	\$2,099.0
PSYCH REHAB-PUBLIC	\$0.00	0	\$0.00	0	0.0	\$0.0
	\$0.00	0	\$0.00	0	0.0	\$0.0
TARGETED CASE MANAGEMENT FSD CASE MANAGEMENT	\$1,059,946.56 \$7,619,396.11	<u>3,659</u> 366	\$289.68 \$20,818.02	<u>122,679</u> 12,585	33.5 34.4	\$8.6 \$605.4
EPSDT SERVICES EPSDT SCREENINGS	\$14,247,751.79 \$3,372,244.18	<u>14,972</u> * 1,893	\$951.63 \$1,781.43	<u>1,177,904</u> 193,757	78.7	\$12.1 \$17.4
EPSDT SCREENINGS EPSDT REFERRAL SERVICES	\$3,372,244.18 \$10,875,507.61	1,893	\$1,781.43	984,147	71.6	\$17.4 \$11.0
EPSDT REFERRAL SERVICES EPSDT TARGETED CASE MGMT	\$10,875,507.61	13,749 0	\$791.00	984,147	0.0	\$11.0 \$0.0
MANAGED CARE PREMIUMS	\$408,267,072.69	1,048,103 *	\$389.53	0	0.0	\$0.0
				0		\$0.0
TOTAL * Undunlicated total ** Recinients are not added	\$1,258,486,184.36	1,334,758 *	\$942.86	0	0.0	\$

* Unduplicated total. ** Recipients are not added to the total.

Note: 1) Total expenditures do not include \$554,200.93
2) The number of eligibles enrolled on the last day of the month is a point in time count of eligibles active on that date.
3) Capitation information provides the number of unduplicated individuals for which a claim was paid/adjusted during the month.
4) Managed Care enrollment includes both current and prior period enrollment paid in this month. Enrollment may appear higher than previous reports due to active active and dividuals for which a claim was paid/adjusted during the month.

ELIGIBILITY CATEGORY: OLD AGE ASSISTANCE NUMBER OF ELIGIBLES ENROLLED ON 09/30/24: 76,298

	EXPENDITURES	RECIPIENTS	COST PER RECIPIENT	UNITS OF SERVICE	UNITS PER RECIPIENT	COST PER SERVICE
NURSING FACILITIES	\$71,931,077.24	14,656 *	\$4,907.96	153,842	10.5	\$467.56
HOSPITALS	\$12,944,380.23	17,066 *	\$758.49	210.742	12.4	\$61.42
INPATIENT	\$7,124,514.27	527	\$13.519.00	6,478	12.4	\$1,099.80
OUTPATIENT	\$5,819,865.96	16,842	\$345.56	204,264	12.1	\$28.49
DENTAL SERVICES	\$386,942.27	1,937 *	\$199.76	2,802	1.5	\$138.10
PHARMACY	\$4,169,565.37	10,974 *	\$379.95	71,343	6.5	\$58.44
PART D - COPAYS	\$55,149.21	15,031 *	\$3.67	114,705	7.6	\$0.48
PHYSICIAN RELATED	\$5,411,013.57	36,525 *	\$148.15	326,610	8.9	\$16.57
PHYSICIAN	\$55,369.05	622	\$89.02	1,819	2.9	\$30.44
CLINIC	\$3,785,472.32	28,743	\$131.70	285,211	9.9	\$13.27
FAMILY PLANNING	\$285.54	4	\$71.39	4	1.0	\$71.39
X-RAY AND LAB NURSE PRACTITIONER	\$411,594.89	3,188	\$129.11 \$59.13	16,191	5.1	\$25.42
PODIATRY	\$3,488.44 \$93,108.09	<u>59</u> 2,608	\$35.70	<u> </u>	2.1	<u>\$27.91</u> \$18.51
CRNA SERVICES	\$93,108.09	0	\$0.00	3,030	0.0	\$18.31
RURAL HEALTH CLINICS	\$600,178.38	7,552	\$79.47	11,600	1.5	\$51.74
CASE MANAGEMENT	\$0.00	0	\$0.00	0	0.0	\$0.00
FED QUALIFIED HEALTH CARE	\$428,666.39	2,073	\$206.79	5,042	2.4	\$85.02
PSYCHOLOGIST SERVICES	\$32,850.47	703	\$46.73	1,588	2.3	\$20.69
IN-HOME SERVICES	\$46,887,383.42	26,452 *	\$1,772.55	7,479,402	282.8	\$6.27
HOME HEALTH SERVICES	\$32,989.70	40	\$824.74	1,538	38.5	\$21.45
ADULT DAY HEALTH CARE	\$0.00	0	\$0.00	0	0.0	\$0.00
AGED AND DISABLED WAIVER	\$9,039,138.94	11,798	\$766.16	1,353,740	114.7	\$6.68
PERSONAL CARE AIDS WAIVER	\$37,672,525.87 \$70,191.50	24,624	\$1,529.91 \$3,342.45	<u>6,108,788</u> 962	248.1	\$6.17 \$72.96
PHYSICAL DISABLED WAIVER	\$70,191.50	<u>21</u> 0	\$0.00	962	45.8	\$0.00
INDEPENDENT LIVING WAIVER	\$72,537.41	48	\$1,511.20	14,374	299.5	\$5.05
FAMILY CARE GIVING WAIVER	\$0.00		\$0.00	0	0.0	\$0.00
BRAIN INJURY WAIVER	\$0.00	0	\$0.00	0	0.0	\$0.00
REHAB AND SPECIALTY SERVICES	\$13,653,839.22	80,319 *	\$170.00	736,389	9.2	\$18.54
AUDIOLOGY SERVICES	\$4,284.18	144	\$29.75	227	1.6	\$18.87
OPTOMETRIC SERVICES	\$84,055.74	1,282	\$65.57	2,407	1.9	\$34.92
DURABLE MEDICAL EQUIPMENT	\$944,045.40	7,032	\$134.25	425,285	60.5	\$2.22
AMBULANCE SERVICES	\$822,950.84	3,355	\$245.29 \$431.67	67,278	20.0	\$12.23 \$15.38
REHABILITATION CENTER HOSPICE	\$29,353.34 \$10,053,534.28	<u>68</u> 1,726	\$5,824.76	<u>1,908</u> 61,952	<u>28.1</u> 35.9	\$162.28
NON-EMERGENCY TRANS	\$1.674.504.07	79.213	\$21.14	176.197	2.2	\$9.50
NON-PARTICIPATING PROV	\$1,131.28	15	\$75.42	52	3.5	\$21.76
COMPREHENSIVE DAY REHAB	\$0.00	0	\$0.00	0	0.0	\$0.00
DISEASE MANAGEMENT	\$39,980.09	284	\$140.77	1,083	3.8	\$36.92
BUY-IN PREMIUMS	\$10,237,563.60	53,550 **	\$191.18	0	0.0	\$0.00
PART-A	\$1,054,088.70	2,205	\$478.04	0	0.0	\$0.00
PART-B	\$9,183,474.90	51,345	\$178.86	0	0.0	\$0.00
MENTAL HEALTH SERVICES	\$21,262,975.28	3,961 *	\$5,368.08	396,004	100.0	\$53.69
PRIVATE HOME ICF/ID	\$79,826.12	10	\$7,982.61	304	30.4	\$262.59
ID/DD WAIVER PSYCH REHAB-PRIVATE	\$16,555,389.42 \$404,083.46	<u>1,020</u> 255	\$16,230.77 \$1,584.64	<u>260,902</u> 19,250	<u>255.8</u> 75.5	\$63.45 \$20.99
CSTAR - PRIVATE	\$120,224.37	141	\$852.66	3,957	28.1	\$30.38
TARGETED CASE MANAGEMENT	\$438,030.72	1,018	\$430.29	50,698	49.8	\$8.64
COMMUNITY SUPPORT WAIVER	\$453,351.24	96	\$4,722.41	50,814	529.3	\$8.92
CERT COMM BEHAV HLTH CLINC	\$3,212,069.95	2,345	\$1,369.75	10,079	4.3	\$318.69
PRIVATE PSYCH CARE UNDER AGE 22	\$0.00	0	\$0.00	0	0.0	\$0.00
STATE INSTITUTIONS	\$3,146,233.08	258 *	\$12.194.70	9,324	36.1	\$337.43
ICF/INTELLECTUAL DISABILITIES	\$3,033,026.92	93	\$32,613.19	2,823	30.3	\$1,074.40
MENTAL HOSPITAL	\$57,573.20	2	\$28,786.60	62	31.0	\$928.60
PSYCH CARE UNDER AGE 22	\$0.00	0	\$0.00	0	0.0	\$0.00
PSYCH REHAB-PUBLIC	\$0.00	0	\$0.00	0	0.0	\$0.00
CSTAR - PUBLIC	\$0.00	0	\$0.00	0	0.0	\$0.00
TARGETED CASE MANAGEMENT FSD CASE MANAGEMENT	\$55,632.96 \$0.00	<u> </u>	\$341.31 \$0.00	6,439 0	<u>39.5</u> 0.0	\$8.64 \$0.00
EPSDT SERVICES	\$74,934,79	383 *	\$195.65	2 0 4 4		\$19.00
EPSDT SERVICES EPSDT SCREENINGS	\$74,934.79	<u>383</u> *	\$195.65	3,944	<u>10.3</u> 0.0	\$19.00
EPSDT REFERRAL SERVICES	\$74,934.79	383	\$195.65	3,944	10.3	\$19.00
EPSDT TARGETED CASE MGMT	\$0.00	0	\$0.00	0	0.0	\$0.00
MANAGED CARE PREMIUMS	\$0.00	0 *	\$0.00	0	0.0	\$0.00

* Unduplicated total. ** Recipients are not added to the total.

ELIGIBILITY CATEGORY: MO HEALTHNET FOR FAMILIES - ADULTS & CHILDREN NUMBER OF ELIGIBLES ENROLLED ON 09/30/24: 223,479

	EXPENDITURES	RECIPIENTS	COST PER RECIPIENT	UNITS OF SERVICE	UNITS PER RECIPIENT	COST PER SERVICE
NURSING FACILITIES	\$51,429.60	9 *	\$5,714.40	35	3.9	\$1,469.42
HOSPITALS	\$5,380,021.70	8,512 *	\$632.05	41,159	4.8	\$130.71
INPATIENT	\$2,711,424.73	201	\$13,489.68	1,852	9.2	\$1,464.05
OUTPATIENT	\$2,668,596.97	8,416	\$317.09	39,307	4.7	\$67.89
DENTAL SERVICES	\$33,410.22	110 *	\$303.73	324	3.0	\$103.12
PHARMACY	\$17,611,185.09	51,748 *	\$340.33	141,890	2.7	\$124.12
PART D - COPAYS	\$619.18	153 *	\$4.05	1,110	7.3	\$0.56
PHYSICIAN RELATED	\$1,329,764.45	6,836 *	\$194.52	33,057	4.8	\$40.23
PHYSICIAN	\$2,177.98	26	\$83.77	35	1.3	\$62.23
	\$649,439.00	2,191	\$296.41	24,778	11.3	\$26.21
FAMILY PLANNING X-RAY AND LAB	\$269,666.42 \$39,848.18	<u>2,896</u> 405	\$93.12 \$98.39	2,905	<u> </u>	\$92.83 \$27.81
NURSE PRACTITIONER	\$39,848.18	0	\$98.39	1,455	0.0	\$0.00
PODIATRY	\$3,075.05	21	\$146.43	33	1.6	\$93.18
CRNA SERVICES	\$0.00	0	\$0.00	0	0.0	\$0.00
RURAL HEALTH CLINICS	\$79.498.41	398	\$199.74	559	1.4	\$142.22
CASE MANAGEMENT	\$0.00	0	\$0.00	0	0.0	\$0.00
FED QUALIFIED HEALTH CARE	\$278,415.59	1,389	\$200.44	3,195	2.3	\$87.14
PSYCHOLOGIST SERVICES	\$7,643.82	45	\$169.86	119	2.6	\$64.23
IN-HOME SERVICES	\$271,136.06	169 *	\$1,604.36	48,930	289.5	\$5.54
HOME HEALTH SERVICES	\$7,271.18	3	\$2,423.73	490	163.3	\$14.84
ADULT DAY HEALTH CARE	\$2,775.52	2	\$1,387.76	836	418.0	\$3.32
AGED AND DISABLED WAIVER	\$0.00	0	\$0.00	0	0.0	\$0.00
PERSONAL CARE	\$253,913.95	165	\$1,538.87	46,294	280.6	\$5.48
AIDS WAIVER	\$0.00	0	\$0.00	0	0.0	\$0.00
PHYSICAL DISABLED WAIVER	\$247.68	1	\$247.68	18	18.0	\$13.76
INDEPENDENT LIVING WAIVER	\$6,927.73	4	\$1,731.93	1,292	323.0	\$5.36
FAMILY CARE GIVING WAIVER BRAIN INJURY WAIVER	\$0.00	0	\$0.00 \$0.00	0	0.0	\$0.00 \$0.00
BRAIN INJURY WAIVER	\$0.00	U	\$0.00	0	0.0	\$0.00
REHAB AND SPECIALTY SERVICES	\$311,881.61	236,410 *	\$1.32	317,405	1.3	\$0.98
AUDIOLOGY SERVICES	\$495.55	13	\$38.12	31	2.4	\$15.99
OPTOMETRIC SERVICES	\$5,701.40	49	\$116.36	121	2.5	\$47.12
DURABLE MEDICAL EQUIPMENT	\$64,586.48	122	\$529.40	3,139	25.7	\$20.58
AMBULANCE SERVICES REHABILITATION CENTER	\$128,077.47 \$0.00	<u> </u>	\$790.60 \$0.00	3,943	24.3	\$32.48 \$0.00
HOSPICE	\$8,623.21	3	\$2,874.40	68	22.7	\$126.81
NON-EMERGENCY TRANS	\$86,295.89	236,356	\$2,874.40	309,633	1.3	\$0.28
NON-PARTICIPATING PROV	\$0.00	230,350	\$0.00	0	0.0	\$0.00
COMPREHENSIVE DAY REHAB	\$0.00	0	\$0.00	0	0.0	\$0.00
DISEASE MANAGEMENT	\$18,101.61	185	\$97.85	470	2.5	\$38.51
BUY-IN PREMIUMS	\$8,560.30	54 **	\$158.52	0	0.0	\$0.00
PART-A	\$8,560.50	0	\$158.52	0	0.0	\$0.00
PART-B	\$8,560.30	54	\$158.52	0	0.0	\$0.00
MENTAL HEALTH SERVICES	\$7,104,625.02	6,613 *	\$1,074.34	159,611	24.1	\$44.51
PRIVATE HOME ICF/ID	\$0.00	0,015	\$0.00	135,011	0.0	\$0.00
ID/DD WAIVER	\$112,420.08	43	\$2,614.42	4,337	100.9	\$25.92
PSYCH REHAB-PRIVATE	\$106,980.03	61	\$1,753.77	2,116	34.7	\$50.56
CSTAR - PRIVATE	\$497,803.03	701	\$710.13	13,624	19.4	\$36.54
TARGETED CASE MANAGEMENT	\$320,941.44	1,236	\$259.66	37,146	30.0	\$8.64
COMMUNITY SUPPORT WAIVER	\$668,703.53	146	\$4,580.16	85,715	587.1	\$7.80
CERT COMM BEHAV HLTH CLINC	\$5,363,831.79	4,703	\$1,140.51	16,601	3.5	\$323.10
PRIVATE PSYCH CARE UNDER AGE 22	\$33,945.12	1	\$33,945.12	72	72.0	\$471.46
STATE INSTITUTIONS	\$253,577.84	358 *	\$708.32	9,148	25.5	\$27.72
ICF/INTELLECTUAL DISABILITIES	\$0.00	0	\$0.00	0	0.0	\$0.00
MENTAL HOSPITAL	\$0.00	0	\$0.00	0	0.0	\$0.00
PSYCH CARE UNDER AGE 22	\$80,269.85	1	\$80,269.85	31	31.0	\$2,589.35
PSYCH REHAB-PUBLIC	\$0.00	0	\$0.00	0	0.0	\$0.00
CSTAR - PUBLIC	\$0.00	0	\$0.00	0	0.0	\$0.00
TARGETED CASE MANAGEMENT FSD CASE MANAGEMENT	\$77,708.16 \$95,599.83	353 4	\$220.14 \$23,899.96	8,994	25.5	<u>\$8.64</u> \$777.23
EPSDT SERVICES	\$2,405,190.72	2,595 *	\$926.86	178,824	68.9	\$13.45
EPSDT SCREENINGS	\$1,053,698.20	404	\$2,608.16	61,490	152.2	\$17.14
EPSDT REFERRAL SERVICES EPSDT TARGETED CASE MGMT	\$1,351,492.52 \$0.00	<u>2,288</u> 0	\$590.69 \$0.00	<u> 117,334 </u>	<u>51.3</u> 0.0	<u>\$11.52</u> \$0.00
MANAGED CARE PREMIUMS				0	0.0	
	\$63,400,414.72	229,258 *	\$276.55			\$0.00
TOTAL	\$98,161,816.51	239,093 *	\$410.56	0	0.0	\$0.00

ELIGIBILITY CATEGORY: MO HEALTHNET FOR FAMILIES - ADULTS NUMBER OF ELIGIBLES ENROLLED ON 09/30/24: 75,437

NURSING FACILITIES	EXPENDITURES \$45,788.22	RECIPIENTS 8 *	COST PER RECIPIENT \$5,723.53	UNITS OF SERVICE 33	UNITS PER RECIPIENT 4.1	COST PER SERVICE \$1,387.52
	42 CCT COT 22		605 AC	20.450		642454
HOSPITALS INPATIENT	\$3,667,685.22 \$1,719,539.79	<u> </u>	\$685.16 \$12,643.67	<u> </u>	<u>5.5</u> 9.2	<u>\$124.54</u> \$1,374.53
OUTPATIENT	\$1,948,145.43	5,295	\$367.92	28,199	5.3	\$69.09
DENTAL SERVICES	\$18,860.98	63 *	\$299.38	159	2.5	\$118.62
PHARMACY	\$11,121,539.55	26,592 *	\$418.23	91,386	3.4	\$121.70
PART D - COPAYS	\$581.84	145 *	\$4.01	0	0.0	\$0.00
				-		· · · · · · · · · · · · · · · · · · ·
PHYSICIAN RELATED	\$980,577.59	4,645 *	\$211.10	24,202	5.2	\$40.52
PHYSICIAN	\$1,496.17	18	\$83.12	25	1.4	\$59.85
CLINIC	\$472,239.68	1,519	\$310.89	18,162	12.0	\$26.00
FAMILY PLANNING	\$200,230.32	1,976	\$101.33	2,002	1.0	\$100.02
X-RAY AND LAB	\$31,880.48	302	\$105.56	1,102	3.7	\$28.93
NURSE PRACTITIONER PODIATRY	\$0.00 \$2,910.34	0 19	\$0.00 \$153.18	0	1.6	<u>\$0.00</u> \$93.88
CRNA SERVICES	\$2,910.34	0	\$155.18	0	0.0	\$93.88
RURAL HEALTH CLINICS	\$45,433.18	229	\$198.40	344	1.5	\$132.07
CASE MANAGEMENT	\$0.00	0	\$0.00	0	0.0	\$0.00
FED QUALIFIED HEALTH CARE	\$220,598.39	980	\$225.10	2,447	2.5	\$90.15
PSYCHOLOGIST SERVICES	\$5,789.03	32	\$180.91	89	2.8	\$65.05
IN-HOME SERVICES	\$257,144.56	161 *	\$1,597.17	46,449	288.5	\$5.54
HOME HEALTH SERVICES	\$7,271.18	3	\$2,423.73	490	163.3	\$14.84
ADULT DAY HEALTH CARE	\$1,487.36	1	\$1,487.36	448	448.0	\$3.32
AGED AND DISABLED WAIVER	\$0.00	0	\$0.00	0	0.0	\$0.00
PERSONAL CARE	\$241,458.29	158	\$1,528.22	44,219	279.9	\$5.46
AIDS WAIVER	\$0.00	0	\$0.00	0	0.0	\$0.00
PHYSICAL DISABLED WAIVER	\$0.00	0	\$0.00	0	0.0	\$0.00
INDEPENDENT LIVING WAIVER	\$6.927.73	4	\$1,731.93	1,292	323.0	\$5.36
FAMILY CARE GIVING WAIVER	\$0.00	0	\$0.00	0	0.0	\$0.00
BRAIN INJURY WAIVER	\$0.00	0	\$0.00	0	0.0	\$0.00
REHAB AND SPECIALTY SERVICES	\$133,361.83	79,922 *	\$1.67	113,082	1.4	\$1.18
AUDIOLOGY SERVICES	\$18.19	3	\$6.06	14	4.7	\$1.30
OPTOMETRIC SERVICES	\$3,417.34	29	\$117.84	75	2.6	\$45.56
DURABLE MEDICAL EQUIPMENT	\$8,485.78	67	\$126.65	1,699	25.4	\$4.99
	\$73,990.35	121	\$611.49	2,470	20.4	\$29.96
REHABILITATION CENTER HOSPICE	\$0.00 \$947.55	0 1	\$0.00 \$047.55	0 5	0.0	\$0.00
NON-EMERGENCY TRANS	\$33,710.04	79,881	\$947.55 \$0.42	108,484	1.4	\$189.51 \$0.31
NON-PARTICIPATING PROV	\$0.00	0	\$0.42	0	0.0	\$0.00
COMPREHENSIVE DAY REHAB	\$0.00	0	\$0.00	0	0.0	\$0.00
DISEASE MANAGEMENT	\$12,792.58	119	\$107.50	335	2.8	\$38.19
BUY-IN PREMIUMS	\$8,560.30	54 **	\$158.52	0	0.0	\$0.00
PART-A	\$0.00	0	\$0.00	0	0.0	\$0.00
PART-B	\$8,560.30	54	\$158.52	Ō	0.0	\$0.00
MENTAL HEALTH SERVICES	\$2,425,803.28	2,402 *	\$1,009.91	24,238	10.1	\$100.08
PRIVATE HOME ICF/ID	\$0.00	0	\$0.00	0	0.0	\$0.00
ID/DD WAIVER	\$773.72	3	\$257.91	72	24.0	\$10.75
PSYCH REHAB-PRIVATE	\$106,276.47	60	\$1,771.27	2,094	34.9	\$50.75
CSTAR - PRIVATE	\$426,732.26	660	\$646.56	13,094	19.8	\$32.59
TARGETED CASE MANAGEMENT	\$9,391.68	36	\$260.88	1,087	30.2	\$8.64
COMMUNITY SUPPORT WAIVER	\$21,878.05	5	\$4,375.61	2,115	423.0	\$10.34
CERT COMM BEHAV HLTH CLINC	\$1,860,751.10	1,690	\$1,101.04	5,776	3.4	\$322.15
PRIVATE PSYCH CARE UNDER AGE 22	\$0.00	0	\$0.00	0	0.0	\$0.00
STATE INSTITUTIONS	\$1,987.20	9 *	\$220.80	230	25.6	\$8.64
ICF/INTELLECTUAL DISABILITIES	\$0.00	0	\$0.00	0	0.0	\$0.00
MENTAL HOSPITAL	\$0.00	0	\$0.00	0	0.0	\$0.00
PSYCH CARE UNDER AGE 22	\$0.00	0	\$0.00	0	0.0	\$0.00
PSYCH REHAB-PUBLIC	\$0.00	0	\$0.00	0	0.0	\$0.00
CSTAR - PUBLIC	\$0.00	0	\$0.00	0	0.0	\$0.00
TARGETED CASE MANAGEMENT FSD CASE MANAGEMENT	\$1,987.20 \$0.00	9 0	\$220.80 \$0.00	230 0	25.6 0.0	\$8.64 \$0.00
EPSDT SERVICES	\$14.883.04	50 *	\$297.66	92	1.8	\$161.77
EPSDT SCREENINGS	\$0.00	0	\$0.00	0	0.0	\$0.00
EPSDT REFERRAL SERVICES	\$14,883.04	50	\$297.66	92	1.8	\$161.77
EPSDT TARGETED CASE MGMT	\$0.00	0	\$0.00	0	0.0	\$0.00
MANAGED CARE PREMIUMS	\$28,574,558.13	76,416 *	\$373.93	0	0.0	\$0.00
			•••••••••••••••••••••••••••••••••••••••			

* Unduplicated total. ** Recipients are not added to the total.

*** MO HealthNet for Families activity for both parent and child are in the parent total.

ELIGIBILITY CATEGORY: MO HEALTHNET FOR FAMILIES - CHILDREN NUMBER OF ELIGIBLES ENROLLED ON 09/30/24: 148,042

	EXPENDITURES	RECIPIENTS	COST PER RECIPIENT	UNITS OF SERVICE	UNITS PER RECIPIENT	COST PER SERVICE
NURSING FACILITIES	\$5,641.38	1 *	\$5,641.38	2	2.0	\$2,820.69
HOSPITALS	\$1,712,336.48	3,159 *	\$542.05	11,709	3.7	\$146.24
INPATIENT	\$991,884.94	65	\$15.259.77	601	9.3	\$1,650.39
OUTPATIENT	\$720,451.54	3,121	\$230.84	11,108	3.6	\$64.86
DENTAL SERVICES	\$14,549.24	47 *	\$309.56	165	3.5	\$88.18
PHARMACY	\$6,489,645.54	25,156 *	\$257.98	50,504	2.0	\$128.50
PART D - COPAYS	\$37.34	8 *	\$4.67	0	0.0	\$0.00
PHYSICIAN RELATED	\$349,186.86	2,191 *	\$159.37	8,855	4.0	\$39.43
CLINIC	\$681.81 \$177,199.32	8	\$85.23 \$263.69	10	<u>1.3</u> 9.9	\$68.18
FAMILY PLANNING	\$69,436.10	<u>672</u> 920	\$75.47	6,616 903	9.9	\$26.78 \$76.89
X-RAY AND LAB	\$7,967.70	103	\$77.36	331	3.2	\$24.07
NURSE PRACTITIONER	\$0.00	0	\$0.00	0	0.0	\$0.00
PODIATRY	\$164.71	2	\$82.36	2	1.0	\$82.36
CRNA SERVICES	\$0.00	0	\$0.00	0	0.0	\$0.00
RURAL HEALTH CLINICS	\$34,065.23	169	\$201.57	215	1.3	\$158.44
CASE MANAGEMENT FED QUALIFIED HEALTH CARE	\$0.00	<u> </u>	\$0.00	0	0.0	\$0.00 \$77.20
PSYCHOLOGIST SERVICES	\$57,817.20 \$1,854.79	13	\$141.36 \$142.68	748 30	2.3	\$77.30 \$61.83
IN-HOME SERVICES	\$13,991.50	8 *	\$1,748.94	2,481	310.1	\$5.64
HOME HEALTH SERVICES	\$0.00	0	\$0.00	0	0.0	\$0.00
ADULT DAY HEALTH CARE	\$1,288.16	1	\$1,288.16	388	388.0	\$3.32
AGED AND DISABLED WAIVER	\$0.00	0	\$0.00	0	0.0	\$0.00
PERSONAL CARE	\$12,455.66	7	\$1,779.38	2,075	296.4	\$6.00
	\$0.00	0	\$0.00	0	0.0	\$0.00
PHYSICAL DISABLED WAIVER INDEPENDENT LIVING WAIVER	\$247.68 \$0.00	<u> </u>	\$247.68 \$0.00	18	18.0	\$13.76 \$0.00
FAMILY CARE GIVING WAIVER	\$0.00	0	\$0.00	0	0.0	\$0.00
BRAIN INJURY WAIVER	\$0.00	0	\$0.00	0	0.0	\$0.00
REHAB AND SPECIALTY SERVICES	\$178,519.78	156,488 *	\$1.14	204,323	1.3	\$0.87
AUDIOLOGY SERVICES	\$477.36	10	\$47.74	17	1.7	\$28.08
OPTOMETRIC SERVICES	\$2,284.06	20	\$114.20	46	2.3	\$49.65
DURABLE MEDICAL EQUIPMENT	\$56,100.70	55	\$1,020.01	1,440	26.2	\$38.96
AMBULANCE SERVICES REHABILITATION CENTER	\$54,087.12 \$0.00	<u> </u>	\$1,319.20 \$0.00	<u>1,473</u>	35.9	<u>\$36.72</u> \$0.00
HOSPICE	\$7,675.66	2	\$3,837.83	63	31.5	\$121.84
NON-EMERGENCY TRANS	\$52.585.85	156.475	\$0.34	201.149	1.3	\$0.26
NON-PARTICIPATING PROV	\$0.00	0	\$0.00	0	0.0	\$0.00
COMPREHENSIVE DAY REHAB	\$0.00	0	\$0.00	0	0.0	\$0.00
DISEASE MANAGEMENT	\$5,309.03	66	\$80.44	135	2.1	\$39.33
BUY-IN PREMIUMS	\$0.00	0 **	\$0.00	0	0.0	\$0.00
PART-A PART-B	\$0.00 \$0.00	<u> </u>	\$0.00 \$0.00	0	0.0	\$0.00 \$0.00
PRIVATE HOME ICF/ID	\$4,678,821.74	4,211 *	\$1,111.10	135,373	32.2	\$34.56
ID/DD WAIVER	\$0.00 \$111,646.36	<u> </u>	\$0.00 \$2,791.16	4,265	106.6	\$0.00 \$26.18
PSYCH REHAB-PRIVATE	\$703.56		\$703.56	22	22.0	\$31.98
CSTAR - PRIVATE	\$71,070.77	41	\$1,733.43	530	12.9	\$134.10
TARGETED CASE MANAGEMENT	\$311,549.76	1,200	\$259.62	36,059	30.0	\$8.64
COMMUNITY SUPPORT WAIVER	\$646,825.48	141	\$4,587.41	83,600	592.9	\$7.74
CERT COMM BEHAV HLTH CLINC PRIVATE PSYCH CARE UNDER AGE 22	\$3,503,080.69 \$33,945.12	3,013	\$1,162.66 \$33,945.12	10,825	3.6	\$323.61 \$471.46
	\$33,5+3.12	÷	\$55,545.12	,,,,,,,,,,,,,,,,,,,,,,,,,,,,,,,,,,,,,,,	72.0	
STATE INSTITUTIONS	\$251,590.64	349 *	\$720.89	8,918	25.5	\$28.21
ICF/INTELLECTUAL DISABILITIES	\$0.00	0	\$0.00	0	0.0	\$0.00
MENTAL HOSPITAL PSYCH CARE UNDER AGE 22	\$0.00 \$80,269.85	0	\$0.00 \$80,269.85	0	0.0	\$0.00 \$2,589.35
PSYCH REHAB-PUBLIC	\$80,209.85	0	\$0.00	0	0.0	\$0.00
CSTAR - PUBLIC	\$0.00	0	\$0.00	0	0.0	\$0.00
TARGETED CASE MANAGEMENT FSD CASE MANAGEMENT	\$75,720.96 \$95,599.83	344	\$220.12 \$23,899.96	8,764 123	25.5 30.8	\$8.64 \$777.23
EPSDT SERVICES	\$2,390,307.68	2,545 *	\$939.22	178,732	70.2	\$13.37
EPSDT SCREENINGS EPSDT REFERRAL SERVICES	\$1,053,698.20 \$1,336,609.48	2,238	\$2,608.16 \$597.23	61,490	<u>152.2</u> 52.4	<u>\$17.14</u> \$11.40
EPSDT TARGETED CASE MGMT	\$1,336,609.48	0	\$0.00	<u>117,242</u> 0	0.0	\$11.40 \$0.00
MANAGED CARE PREMIUMS	\$34,825,856.59	152,842 *	\$227.86	0	0.0	\$0.00
TOTAL				0		
	\$50,910,484.77	157,891 *	\$322.44	U	0.0	\$0.00

* Unduplicated total. ** Recipients are not added to the total.

*** MO HealthNet for Families activity for both parent and child are in the parent total.

ELIGIBILITY CATEGORY: PERMANENTLY & TOTALLY DISABLED NUMBER OF ELIGIBLES ENROLLED ON 09/30/24: 119,704

HOSPITALS S51,580,062,60 32,968 S1,55 INPATIENT S30,483,647,49 2,035 S14,95 OUTRATURT S21,096,6415,11 32,541 S5 DENTAL SERVICES S79,648,03 3,260 S2 PHARMACY S47,609,385,42 S0,569 S9 PART D - COPAYS S55,398,94 15,520 S1 PHYSICIAN RELATED S18,320,651,15 61,624 S2 PHYSICIAN RELATED S18,320,651,15 61,624 S2 PHYSICIAN RELATED S18,320,651,15 61,624 S2 PHYSICIAN RELATED S18,200,621,15 61,624 S2 PHYSICIAN RELATED S18,200,621,15 61,824 S1 CILIAC S11,728,052,24 S3 S2 RAWA MOLIA S1,502,056,26 8344 S1 NUGS PRACINITORER S2,704,431 S8 S1 NUGS PRACINITORER S2,708,445,11 72,23 S3 PEROMAULIAS S13,300,00 0 1 RUMAREMILEAT S2,	ST PER UNITS O IPIENT SERVIC 30.12 52,42	E RECIPIENT	COST PER SERVICE \$588.39
IMPATENT \$30,483,647,49 2.035 \$14.3 OUTPATIENT \$21,096,415,11 32,541 \$56 DENTAL SERVICES \$799,648,03 3,260* \$52 PHARMACY \$47,603,385,42 \$0,569* \$59 PARTD - COPAYS \$55,398,94 15,520* \$57 PHYSICIAN RELATED \$18,320,651,15 \$61,624* \$51 PHYSICIAN RELATED \$18,320,651,15 \$61,624* \$51 PHYSICIAN RELATED \$18,320,620 8,384 \$11 NURSE PRACITIONER \$57,074,31 \$58 \$51 NURSE PRACITIONER \$21,63,275 \$2,58 \$63,00 0 \$1 NURSE PRACITIONER \$2,718,844,451 7,529 \$33 \$99 \$16,520,47 \$2,38 \$16 CASK MANAGEMENT \$2,523,307,74 \$2,037 \$31 \$64 \$15 PSYCHOLOGIST SERVICES \$29,400,072,07 \$29,205* \$16,62 \$16,62 \$16,62 \$16,62 \$16,62 \$16,62 \$16,62 \$16,62 \$16,65 \$16,63			
OUTPATIENT \$21.096.415.11 32.541 \$56 DENTAL SERVICES \$799.648.03 3.260 * \$52 PHARMACY \$47.609.385.42 \$50.569 * \$59 PART D - COPAYS \$55.398.94 15.520 * \$57 PHYSICIAN RELATED \$18.320.651.15 61.624 * \$22 PHYSICIAN RELATED \$18.320.451.15 61.624 * \$22 PHYSICIAN RELATED \$18.320.651.15 61.624 * \$22 PHYSICIAN \$13.03.382.3 1.000 \$11 NUSES PRACTITIONER \$7.07.431 \$58 \$11 NUSES PRACTITIONER \$52.39.00 0 \$16 RUAAL HEALTH CUNICS \$223.93.07.74 2.037 \$51 REDOLATRY \$54.92.92 2 \$55 \$39 PSYCHOLOGIST SERVICES \$207.983.77 2.200 * \$1.61 HOME HEALTH CARE \$513.907.27 2.200 * \$1.61 HOME HEALTH CARE \$513.907.27 2.200 * \$1.51 ADUT DY HEALTH CARE \$5207.983.77 2.207 \$52 </td <td></td> <td></td> <td>\$132.55</td>			\$132.55
DENTAL SERVICES 5799.648.03 3.260 * 52 PHARMACY \$47.609.385.42 50.569 * 59 PART D. COPAYS \$55.398.94 15.520 * 59 PRYSICIAN RELATED \$18.320.651.15 61.624 * 522 PHYSICIAN RELATED \$18.320.651.15 61.624 * 522 PHYSICIAN RELATED \$18.320.651.15 61.624 * 522 PHYSICIAN RELATED \$11.71.805.82 247.737 52.5 ILLINGS \$11.01.805.82 247.737 52.8 51.01.333.23 10.990 51.17 NURSE PRACTITIONER \$2.07.4.31 58 51.17 53.85 51.67 64.834 51.17 CRINA SERVICES \$1.63.20.94.62 11.488 51.17 53.97	79.68 19,382 48.30 369,768		<u>\$1,572.78</u> \$57.05
PARTACY S47,609,385.42 50,569 59 PART D. COPAYS 555,398,94 15,520 52 PHYSICIAN RELATED 518,320,551,15 61,624 522 PHYSICIAN RELATED 518,320,651,15 61,624 522 PHYSICIAN RELATED 5117,180,08,32 47,733 52 PARA DUBB 510,20,206,26 88,34 51 NURSE PRACTITIONER 57,074,31 58 51 POIDAITRY 5228,427,57 2,538 51 CASE MANAGEMENT 52,228,427,57 2,533 53 CASE MANAGEMENT 52,228,427,57 2,533 54 CASE MANAGEMENT 52,323,407,74 2,037 51 CASE MANAGEMENT 52,323,407,74 2,037 51 NHOME HEALTH CARE 51,69,444,24 1,061 51,53 AGED AND DISABLED WAIVER 51,51,426,42 1,061 51,51 ADUT DAY HEALTH CARE 51,11,50,238 864 551 ADUT DAY HEALTH CARE 51,11,50,238 864 551 <td< td=""><td>45.29 7,38</td><td></td><td>\$108.24</td></td<>	45.29 7,38		\$108.24
PART D - COPAYS \$55,398.94 15,520 * PHYSICIAN RELATED \$18,320,651.15 61,624 * 522 PHYSICIAN \$116,3446.17 964 511 CUNIC \$117,18,905.82 47,793 52 FAMILY PLANING \$110,383,23 10.900 511 NRS PARTID-OBER \$7,074,31 \$8 \$51 PODIATRY \$228,427,57 2,538 \$51 PODIATRY \$228,427,57 2,538 \$51 CRIA SERVICES \$51,620,9462 11,489 \$51 CASE MANAGEMENT \$5228,427,57 2,538 \$51 CASE MANAGEMENT \$5228,427,57 2,538 \$51 CASE MANAGEMENT \$5228,427,57 2,537 \$53 PSYCHOLOGIS SERVICES \$523,93,07,7 2,037 \$11 INHOME HEALTH CARE \$52,738,97,7 2,037 \$1,55 AGD ON DA HEALTH CARE \$1,51,748,42 10,61 \$51,52 ADU TO AV HEALTH CARE \$2,67,693,174,65 27,478 \$1,55,43 ADU TO AV HEALTH CARE <td></td> <td></td> <td></td>			
PHYSICAN RELATED 518.320.651.15 61.674 522 PHYSICAN 5163.444.17 964 511. CLINIC 511.718.805.82 47.793 522 FAMILY PLANNING 511.03.82.23 1.990 511 NURSE PRACTITIONER \$7.074.31 58 511 NURSE PRACTITIONER \$7.074.31 58 51 PODIATRY \$228.427.57 2.538 51 CRIA SERVICES \$0.00 0 9 RURAL HEALTH CLINICS \$1.632.094.62 11.488 51 CASE MANAGEMENT \$562.92 2 \$3 PSYCHOLOGIST SERVICES \$223.907.74 2.037 \$51 INHOME HEALTH CARE \$1.601.248.42 1.061 \$1.55 ADUIT DAV HEALTH CARE \$1.61.248.42 1.061 \$1.55 ADUIT DAV HEALTH CARE \$1.61.248.42 1.061 \$1.55 ADUIT DAV HEALTH CARE \$1.861.557.78 4.01 \$4.11 PHYSICAL CARE \$2.405.793.13.435 5864 \$517.71 ADUIT DAV HE	41.47 439,869	9 8.7	\$108.24
PHYSICIAN S163,444.17 964 511 CLINIC S117,18,065,82 27,793 522 FAMILY PLANNING S1102,206,26 8,834 S11 NURSE PRACTITIONER S1,502,206,26 8,834 S1 NURSE PRACTITIONER S7,074,31 S8 S1 PODATRY S228,427,57 2,538 S1 CAN ARANGEMENT S62,92 2 S1 CASE MANAGEMENT S62,92 2 S1 FED QUALIFIED HEALTH CARE S2,718,844,51 7,529 S3 PSYCHOLOGIST SERVICES S207,883,77 227 S1 IN-HOME HEALTH CARE S1,61,248,42 1,061 S1,55 ADUIT DAY HEALTH CARE S1,61,248,42 1,061 S1,57 ADUIT DAY HEALTH CARE S1,61,248,42 1,061 S1,57 ADUIT DAY HEALTH CARE S1,61,248,42 1,061 S1,57 ADUIT DAY HEALTH CARE S1,150,235 864 S3 ADUIT DAY HEALTH CARE S1,150,235 864 S1 ADUIT DAY HE	\$3.57 121,130	0 7.8	\$0.46
CUNIC \$11,718,806,82 47,793 52 FAMILY LANNING \$11,018,802 1,038,23 1,090 \$11 NURSE PRACTITIONER \$7,074,31 \$8 \$11 PODIATRY \$224,21,57 2,538 \$51 RURAL HEALTH CLINICS \$1,630,294,62 \$1,448 \$51 CASE MANAGEMENT \$62,92 \$2 \$37 FED QUALIFIED HEALTH CARE \$2,738,445,17 7,259 \$33 PSYCHOLOGIST SERVICES \$239,307,74 2,037 \$11 IN-HOME SERVICES \$249,640,07,07 29,205 * \$1,66 HOME HEALTH SERVICES \$207,883,77 227 \$59 ADULT DAY HEALTH SERVICES \$249,640,07,07 29,205 * \$1,66 HOME HEALTH SERVICES \$2,607,883,77 227 \$59 ADULT DAY HEALTH SERVICES \$2,607,883,77 227 \$59 ADULT DAY HEALTH SERVICES \$2,607,883,77 227 \$59 ADUS MAVER \$2,166,559,78 40 \$4,11 PHYSICAL DISABLED WAIVER \$2,133,817,465 <	97.30 625,45	5 10.2	\$29.29
FAMILY PLANNING \$110.382.33 1.090 51 X-RAY AND LAB \$1,502.206.26 8.834 \$51 NURSE PRACTITIONER \$7,074.31 \$8 \$51 PODIATRY \$228.427.57 2.538 \$52 CRNA SERVICES \$0.00 0 \$52 \$52 \$52 \$52 \$52 \$52 \$52 \$52 \$52 \$52 \$52 \$52 \$52 \$52 \$53 \$55 \$52 \$52 \$53 \$55 \$52 \$53 \$56 \$56 \$56 \$56 \$56 \$52	.69.55 2,072		\$78.88
X-RAY AND LAB \$1.502.206.26 8.334 \$11 NURSE PRACTITIONER \$7.074.31 58 \$31 PODIATRY \$228.427.57 2.538 \$32 CRNA SERVICES \$0.00 0 \$32 RURAL HALTH CUNICS \$1.632.094.62 11.488 \$11 CASE MANAGEMENT \$5239.307.74 2.037 \$31 PSYCHOLOGIST SERVICES \$239.307.74 2.037 \$31 IN-HOME SERVICES \$49.640.072.07 29.205 * \$1.66 HOME HEALTH SERVICES \$207.883.77 2.27 \$92 ADUIT DAY HEALTH CARE \$1.61.612.484.42 1.0661 \$1.57 ADD DISABLED WAIVER \$521.502.35 864 \$557 ADD MORALGARE \$43.391.74.65 27.4.78 \$1.57 INDEPENDENT UNING WAIVER \$52.15.02.35 864 \$357.77 INDEPENDENT UNING WAIVER \$2.605.709.16 1.158 \$17.77 INDEPENDENT UNING WAIVER \$2.605.709.16 1.21.969 \$5 AUDIOLOGY SERVICES \$9.400.96.07 125.969	45.20 526,318	1	\$22.27
NURSE PRACTITIONER \$7,074.31 58 \$11 PODIATRY \$228,427.57 2,538 \$51 RURAL HEALTH CLINICS \$1,632,094,62 11,488 \$11 CASE MANAGEMENT \$62,92 2 \$52 FED QUALIFIED HEALTH CARE \$2,718,844,51 7,529 \$33 PSYCHOLOGIST SERVICES \$239,307.74 2,037 \$51 NHOME HEALTH CARE \$2,607,883,77 227 \$59 ADUIT DAY HEALTH CARE \$16,612,88,42 1,061 \$15,55 AGED AND DISABLED WAIVER \$511,502,35 \$64 \$515 AGED AND DISABLED WAIVER \$2,605,709,16 158 \$17,71 INDEFENDENT UNING WAIVER \$2,605,709,16 158 \$17,71 INDEFENDENT UNING WAIVER \$2,000,70 125,969 \$52 AUDIOLOGY SERVICES \$3,110,05 147 \$5 BRAIN INJURY WAIVER \$2,676,966,13 10,762 \$22 AUDIOLOGY SERVICES \$2,11,009,61 2,133 \$11 DURABLE MEDICAL EQUIPMENT \$2,676,966,13 10,	01.27 1,740		\$63.22
PODIATRY \$228,427,57 2,538 \$5; CRNA SERVICES \$0,00 0 50 RURAL HEALTH CLINICS \$1,632,094,62 11,488 \$11 CASE MANAGEMENT \$65,92 2 \$53 FED QUALIFEO HEALTH CARE \$2,718,844,51 7,529 \$33 PSYCHOLOGIST SERVICES \$49,640,072,07 29,205 \$16 HOME HEALTH SERVICES \$207,883,77 227 \$59 ADULT DAY HEALTH CARE \$1,691,248,42 1,061 \$1,55 AGED AND DISABLED WAIVER \$511,502,35 864 \$55 ADUS WAIVER \$166,559,78 40 \$4,11 PHYSICAL DISABLED WAIVER \$2,05,709,16 158 \$12,77 INDEPENDENT LIVING WAIVER \$2,05,709,16 158 \$12,77 INDEPENDENT LIVING WAIVER \$2,000 0 \$2 BRAIN INURY WAIVER \$2,113,823,56 696 \$16,67 PAURE GURING WAIVER \$2,113,823,56 \$3,130 \$11,383,324,333 \$13,33 BRAIN INURY WAIVER \$3,1130,852,466,37	70.05 45,518		\$33.00
CRNA SERVICES S. 0.00 0.0 RURAL HEALTH CLINICS \$1,632,094,62 11,488 \$1. CASE MANAGEMENT \$62,92 2 \$5. FED QUALIFIED HEALTH CARE \$2,718,844,51 7,529 \$3. PSYCHOLOGIST SERVICES \$239,307,74 2,037 \$31. INHOME SERVICES \$249,640,072,07 29,205 \$1,66 HOME HEALTH SERVICES \$207,883,77 227 \$99 ADULT DAY HEALTH CARE \$1,691,248,42 1,061 \$1,57 AGED AND DISABLED WAIVER \$51,615,527,81 4.0 \$4,11 PHSICAL DISABLED WAIVER \$1,616,559,78 4.0 \$4,11 PHYSICAL DISABLED WAIVER \$1,13,852,56 696 \$1,61 PHONDENT LUNKO WAIVER \$2,805,709,16 158 \$1,33 REHAB AND SPECIALTY SERVICES \$9,450,096,07 125,969 * \$3 AUDIOLOGY SERVICES \$3,110,05 14.7 \$5 OPTOMETRIC SERVICES \$22,165,175,64 4,684 \$44 REHAB IND SPECIALTY SERVICES \$22,165,175,64 <	21.97 14	1	\$50.17
RURAL HEALTH CLINICS \$1,632,094,62 11,488 \$11 CASE MANAGEMENT \$62,92 2 \$33 FED QUALIFIED HEALTH CARE \$2,718,844,51 7,529 \$34 PSYCHOLOGIST SERVICES \$233,307,74 2,037 \$51 IN-HOME SERVICES \$249,640,072,07 29,205 \$1,66 HOME HEALTH SERVICES \$240,783,77 22,7 \$57 ADULT DAY HEALTH CARE \$1,661,248,42 1,061 \$1,55 AGED AND DISABLED WAIVER \$511,502,35 864 \$557 AIDS WAIVER \$166,559,78 40 \$4,11 PHYSICAL DISABLED WAIVER \$2,805,709,16 158 \$17,77 INDEPENDENT LIVING WAIVER \$1,113,852,56 696 \$1,66 FAMILY CARE GIVING WAIVER \$53,110,05 1477 \$57 AUDIOLOGY SERVICES \$2,414,138 3 \$1,33 OUTRABLE MEDICAL EQUIPMENT \$2,676,966,19 10,762 \$24 AUDIOLOGY SERVICES \$2,151,756,164 4,684 \$44 REHABULTATION CENTER \$2,867,966,19 <td><u>90.00</u>5,669</td> <td>1</td> <td>\$40.29</td>	<u>90.00</u> 5,669	1	\$40.29
CASE MANAGEMENT \$\$2.92 2 S FED QUALIFED HEALTH CARE \$2.718,844.51 7,529 \$33 PSYCHOLOGIST SERVICES \$239,307,74 2.037 \$11 IN-HOME SERVICES \$207,883,77 2.27 \$59 ADUE TO AV HEALTH CARE \$51,601,248,42 1.061 \$15,55 AOUE DAV HEALTH CARE \$51,1502,35 864 \$551 ADED AND DISABLED WAIVER \$511,502,35 864 \$551 AIDS WAIVER \$166,559,78 40 \$4,11 PHYSICAL DISABLED WAIVER \$2,805,709,16 158 \$17,77 INDEPENDENT LIVING WAIVER \$50,00 0 \$13 PHYSICAL DISABLED WAIVER \$54,141,38 3 \$1,33 REHAB AND SPECIALTY SERVICES \$9,450,096,07 125,969 * \$2,33 AUDIOLOGY SERVICES \$2,165,175,64 4,684 \$44 RHAB AND SPECIALTY SERVICES \$2,165,175,64 4,684 \$44 RHABULTATON CENTER \$54,656,86 39 \$2,2 \$2,062,464,33 124,655 \$5,5 <t< td=""><td></td><td>0 0.0 5 1.5</td><td>\$0.00 \$94.86</td></t<>		0 0.0 5 1.5	\$0.00 \$94.86
FED QUALIFED HEALTH CARE \$2,718,844,51 7,529 \$33 PSYCHOLOGIST SERVICES \$239,307,74 2,037 \$11 IN-HOME SERVICES \$249,640,072,07 29,205 * \$16 HOME HEALTH SERVICES \$207,883,77 227 \$59 ADULT DAY HEALTH CARE \$1,691,248,42 1,061 \$15,55 ADD DISABLED WAIVER \$511,502,35 864 \$55 PERSONAL CARE \$166,559,78 40 \$4,11 PHYSICAL DISABLED WAIVER \$2,805,709,16 158 \$17,77 INDEPENDENT LIVING WAIVER \$51,113,852,56 666 \$16,61 FAMILY CARE GVINOW WAIVER \$51,113,852,56 666 \$14,77 INDEPENDENT LIVING WAIVER \$54,141,38 3 \$13,33 REHAB AND SPECIALTY SERVICES \$2,9450,096,07 125,969 * \$2 AUDIOLOGY SERVICES \$31,10,05 147 \$2 OURABLE MEDICAL EQUIPMENT \$2,667,966,19 10,762 \$22 AMBULANCE SERVICES \$2,155,175,64 4,684 \$4 NON-PARTICISERVICES		2 1.0	\$94.86
PSYCHOLOGIST SERVICES \$239,307,74 2.037 \$11 IN-HOME SERVICES \$49,640,072.07 29,205 * \$1,65 HOME HEALTH SERVICES \$207,883,77 227 \$99 ADULT DAY HEALTH CARE \$1,601,248,42 1.061 \$15,55 AGED AND DISABLED WAIVER \$511,502,35 864 \$55 PERSONAL CARE \$34,3139,174,65 27,478 \$1,51 AIDS WAIVER \$2,805,709,16 158 \$1,77 INDEPENDENT LVING WAIVER \$2,805,709,16 158 \$1,77 INDEPENDENT LVING WAIVER \$4,141,38 3 \$1,31 PHYSICAL DISABLED WAIVER \$5,400,096,07 125,969 * \$57 ADDILOGY SERVICES \$5,9450,096,07 125,969 * \$57 ADDILOGY SERVICES \$5,271,009,61 2,193 \$11 DURABLE MEDICAL EQUIPMENT \$2,676,966,19 10,762 \$24 AMBULANCE SERVICES \$2,2165,175,64 4,684 \$44 REHABILTATION CENTER \$8,465,88 39 \$25 OURABLE MEDICAL EQUIPMENT \$2,	61.12 21,808		\$31.46
HOME HEALTH SERVICES \$207,883.77 227 \$92 ADULT DAY HEALTH CARE \$1,691,248.42 1,061 \$1,51 AGED AND DISABLED WAIVER \$511,502,35 864 \$551 PERSONAL CARE \$43,139,174.65 27,478 \$51,57 ANDS WAIVER \$5265,59,78 40 \$41,13 PHYSICAL DISABLED WAIVER \$511,502,35 696 \$1,61 FAMILY CARE GIVING WAIVER \$511,302,56 696 \$1,61 FAMILY CARE GIVING WAIVER \$50,00 0 \$1,33 BRAIN INJURY WAIVER \$4,141.38 3 \$1,33 COTOMERIC SERVICES \$2,271,009,61 2,193 \$11 DURABLE MEDICAL EQUIPMENT \$2,667,696,19 10,762 \$22 ANBULANCE SERVICES \$2,151,75,64 4,684 \$44 REHABLITATION CENTER \$8,466,288 39 \$22 HOSPICE \$1,569,178,64 277 \$55,61 NON-PARTICIPATING PROV \$2,662,464,37 124,655 \$2 NON-PARTICIPATING PROV \$23,055,26 702	17.48 4,970	1	\$48.09
HOME HEALTH SERVICES \$207,883.77 227 \$92 ADULT DAY HEALTH CARE \$1,691,248.42 1,061 \$1,51 AGED AND DISABLED WAIVER \$511,502,35 864 \$551 PERSONAL CARE \$43,139,174.65 27,478 \$51,57 ANDS WAIVER \$5265,59,78 40 \$41,13 PHYSICAL DISABLED WAIVER \$511,502,35 696 \$1,61 FAMILY CARE GIVING WAIVER \$511,302,56 696 \$1,61 FAMILY CARE GIVING WAIVER \$50,00 0 \$1,33 BRAIN INJURY WAIVER \$4,141.38 3 \$1,33 COTOMERIC SERVICES \$2,271,009,61 2,193 \$11 DURABLE MEDICAL EQUIPMENT \$2,667,696,19 10,762 \$22 ANBULANCE SERVICES \$2,151,75,64 4,684 \$44 REHABLITATION CENTER \$8,466,288 39 \$22 HOSPICE \$1,569,178,64 277 \$55,61 NON-PARTICIPATING PROV \$2,662,464,37 124,655 \$2 NON-PARTICIPATING PROV \$23,055,26 702			
ADULT DAY HEALTH CARE \$1.691,248.42 1.061 \$1.51,50 AGED AND DISABLED WAIVER \$511,502,35 864 \$53 PERSONAL CARE \$43,139,174,65 27,478 \$1,55 AIDS WAIVER \$166,559,78 40 \$4,11 PHYSICAL DISABLED WAIVER \$2,805,709,16 158 \$1,77 INDEPENDENT LIVING WAIVER \$1,113,852,56 696 \$1,66 FAMILY CARE GIVING WAIVER \$4,141,38 3 \$1,33 REHAB AND SPECIALTY SERVICES \$9,450,096,07 125,969 * \$3 AUDIOLOGY SERVICES \$3,110,05 147 \$5 AUDIOLOGY SERVICES \$2,0450,096,07 125,969 * \$3 AUDIOLOGY SERVICES \$3,110,05 147 \$5 AUDIOLOGY SERVICES \$2,165,175,64 4,684 \$44 REHAB AND SPECIALTY GENVICES \$2,165,175,64 4,684 \$44 REHABIUTATION CENTER \$8,465,88 39 \$22 MON-EMERGENCY TRANS \$2,662,464,37 124,655 \$5 COMPREHENSIVE DAY REHAB \$0,00 <td>99.71 8,350,192</td> <td>1</td> <td>\$5.94</td>	99.71 8,350,192	1	\$5.94
AGED AND DISABLED WAIVER \$511,502,35 864 \$55 PERSONAL CARE \$43,139,174,65 27,478 \$156,559,78 40 \$44,11 PHYSICAL DISABLED WAIVER \$126,559,78 40 \$44,11 PHYSICAL DISABLED WAIVER \$1113,852,56 696 \$11,67 INDEPENDENT LIVING WAIVER \$1113,852,56 696 \$11,67 FAMILY CARE GIVING WAIVER \$4,141,38 3 \$13,33 REHAB AND SPECIALTY SERVICES \$9,450,096,07 125,969 * \$5 AUDIOLOGY SERVICES \$21,009,61 2,193 \$11 DURABLE MEDICAL EQUIPMENT \$2,676,966,19 10,762 \$22 AMBULANCE SERVICES \$21,61,75,64 4,684 \$44 REHABILITATION CENTER \$8,465,88 39 \$22 MOSPICE \$1,569,178,64 277 \$5,66 NON-PARTICIPATING PROV \$670,43 15 \$24 NON-PARTICIPATING PROV \$670,43 15 \$25 NON-PARTICIPATING PROV \$670,43 15 \$25 DISEASE MANAGEME	15.79 6,13		\$33.91
PERSONAL CARE \$43,139,174,65 27,478 \$1,57 AIDS WAIVER \$166,559,78 40 \$4,11 PHYSICAL DISABLED WAIVER \$2,805,709,16 158 \$1,77 INDEPENDENT UVING WAIVER \$1,113,852,56 696 \$1,66 FAMILY CARE GIVING WAIVER \$1,113,852,56 696 \$1,66 FAMILY CARE GIVING WAIVER \$4,141,38 3 \$1,33 REHAB AND SPECIALTY SERVICES \$9,450,096,07 125,969 * \$1,33 AUDIOLOGY SERVICES \$2,271,009,61 2,193 \$11 DURABLE MEDICAL EQUIPMENT \$2,676,966,19 10,762 \$22 AMBULANCE SERVICES \$2,165,175,64 4,684 \$44 REHABILITATION CENTER \$2,865,88 39 \$52 HOSPICE \$1,569,178,64 277 \$56 NON-PARTICIPATING PROV \$670,43 15 \$52 NON-PARTICIPATING PROV \$670,43 15 \$52 NON-PARTICIPATING PROV \$670,43 15 \$52 DISEASE MANAGEMENT \$93,055,26 702	1	1	\$3.21
AIDS WAIVER \$166,559,78 40 \$4,11 PHYSICAL DISABLED WAIVER \$2,805,709,16 158 \$17,77 INDEPENDENT LIVING WAIVER \$1,113,852,56 696 \$1,66 FAMILY CARE GIVING WAIVER \$2,000 0 \$2 BRAIN INJURY WAIVER \$4,141,38 3 \$1,33 REHAB AND SPECIALTY SERVICES \$9,450,096,07 125,969 * \$2 AUDIOLOGY SERVICES \$3,110,05 1447 \$5 OPTOMETRIC SERVICES \$2,271,009,61 2,193 \$11 DURABLE MEDICAL EQUIPMENT \$2,265,766,61,9 10,762 \$22 AMBULANCE SERVICES \$2,155,75,64 4,684 \$44 REHABILITATION CENTER \$8,465,88 39 \$52 HOSPICE \$1,156,91,78,64 277 \$5,66 NON-FARTICIPATING PROV \$670,43 15 \$52 COMPRETENSIVE DAY REHAB \$0,00 0 \$2 DISEASE MANAGEMENT \$93,055,26 702 \$51 PART-A \$13,434,045,10 75,564 ** \$51	92.02 89,519	1 1	\$5.71
PHYSICAL DISABLED WAIVER \$2,805,709.16 158 \$17,77 INDEPENDENT LIVING WAIVER \$1,113,852,56 696 \$1,66 FAMILY CARE GIVING WAIVER \$0,00 0 9 BRAIN INJURY WAIVER \$4,141,38 3 \$1,33 REHAB AND SPECIALTY SERVICES \$9,450,096,07 125,969 * \$5 AUDIOLOGY SERVICES \$3,110,05 147 \$5 OPTOMETRIC SERVICES \$2,271,009,61 2,193 \$17 DURABLE MEDICAL EQUIPMENT \$2,676,966,19 10,762 \$22 AMBULANCE SERVICES \$2,165,175,64 4,684 \$44 REHABILITATION CENTER \$8,465,88 39 \$52 HOSPICE \$1,156,178,64 277 \$5,66 NON-FARTICIPATINO ROV \$6,562,464,37 124,655 \$52 COMPREHENSIVE DAY REHAB \$0,00 0 \$53 COMPREHENSIVE DAY REHAB \$13,417,959,10 75,554 \$11 PART-A \$16,066,00 32 \$55 PART-B \$13,417,959,10 75,532 \$11<			\$5.89
INDEPENDENT LIVING WAIVER \$1.113.852.56 696 \$1.66 FAMILY CARE GIVING WAIVER \$0.00 0 \$1.67 BRAIN INJURY WAIVER \$4,141.38 3 \$1.33 REHAB AND SPECIALTY SERVICES \$9,450.096.07 125.969 * \$5 AUDIOLOGY SERVICES \$3.110.05 147 \$5 OPTOMETRIC SERVICES \$271.009.61 2.193 \$11 DURABLE MEDICAL EQUIPMENT \$2.676,966.19 10.762 \$22 AMBULANCE SERVICES \$2.157.564 4.684 \$44 REHABILITATION CENTER \$8.465.88 39 \$22 HOSPICE \$1.569.178.64 277 \$5.66 NON-PREMERGENCY TRANS \$2.662.464.37 124.655 \$5 NON-PARTICIPATING PROV \$670.43 15 \$5 ODISEASE MANAGEMENT \$93.055.26 702 \$11 PART-A \$16.086.00 32 \$55 PART-B \$13.417.959.10 75.532 \$11 PART-B \$13.434.045.10 75.54 \$51			\$31.54
FAMILY CARE GIVING WAIVER \$0.00 0 1 BRAIN INJURY WAIVER \$4,141.38 3 \$1,33 REHAB AND SPECIALTY SERVICES \$9,450,096,07 125,969 * \$5 AUDIOLOGY SERVICES \$3,110,05 147 \$5 OPTOMETRIC SERVICES \$271,009,61 2,193 \$11 DURABLE MEDICAL EQUIPMENT \$2,676,966,19 10,762 \$22 AMBULANCE SERVICES \$2,165,175,64 4,684 \$44 REHABILTATION CENTER \$8,465,88 39 \$22 HOSPICE \$1,569,178,64 277 \$5,66 NON-FMERGENCY TRANS \$2,662,464,37 124,655 \$5 NON-PARTICIPATING PROV \$670,43 15 \$5 COMPREHENSIVE DAY REHAB \$0,00 0 \$2 \$55 PART-A \$16,086,00 32 \$55 PART-B \$13,417,959,10 75,532 \$11 MENTAL HEALTH SERVICES \$174,366,961,25 31,562 * \$5,52 PRIVATE HOME ICF/ID \$236,052,72 2 \$9,94	1		\$15.11
BRAIN INJURY WAIVER \$4,141.38 3 \$1,33 REHAB AND SPECIALTY SERVICES \$9,450,096,07 125,969 * 52 AUDIOLOGY SERVICES \$3,110,05 147 \$5 OPTOMETRIC SERVICES \$271,009,61 2,193 \$11 DURABLE MEDICAL EQUIPMENT \$2,676,966,19 10,762 \$22 AMBULANCE SERVICES \$2,165,175,64 4,684 \$44 REHABILITATION CENTER \$8,465,88 39 \$22 MONPERGENCY TRANS \$2,662,464.37 124,655 \$57 NON-EMERGENCY TRANS \$2,662,464.37 124,655 \$57 NON-PARTICIPATING PROV \$670,43 15 \$52 DISEASE MANAGEMENT \$93,055,26 702 \$11 PART-A \$13,417,959,10 75,564 * \$11 PART-B \$13,417,959,10 75,532 \$51 MENTAL HEALTH SERVICES \$174,366,961,25 31,562 * \$5,55 PRIVATE HOME ICF/ID \$236,052,72 25 \$9,44 ID/DO WAIVER \$18,833,348,57 7,022 <t\$< td=""><td></td><td>6 <u>312.1</u> 0 0.0</td><td>\$5.13 \$0.00</td></t\$<>		6 <u>312.1</u> 0 0.0	\$5.13 \$0.00
AUDIOLOGY SERVICES \$3,110.05 147 \$2 OPTOMETRIC SERVICES \$271,009,61 2,193 \$17 DURABLE MEDICAL EQUIPMENT \$2,676,966.19 10,762 \$22 AMBULANCE SERVICES \$2,165,175,64 4,684 \$44 REHABILITATION CENTER \$8,465,88 39 \$22 HOSPICE \$1,569,178,64 277 \$5,66 NON-EMERGENCY TRANS \$2,662,464,37 124,655 \$25 NON-PARTICIPATING PROV \$670,43 15 \$24 OUBREHENSIVE DAY REHAB \$0,00 0 \$25 BUY-IN PREMIUMS \$13,434,045,10 75,564 ** \$11 PART-A \$16,086,00 32 \$55 PART-B \$13,417,959,10 75,532 \$17 MENTAL HEALTH SERVICES \$174,366,961,25 31,562 * \$5,55 PRIVATE HOME ICF/ID \$236,052,72 25 \$9,44 ID/DD WAIVER \$118,283,348,58 7,022 \$16,88 PSYCH REHAB-PRIVATE \$245,403,56 900 \$92	80.46 13		\$30.00
AUDIOLOGY SERVICES \$3,110.05 147 \$2 OPTOMETRIC SERVICES \$271,009,61 2,193 \$17 DURABLE MEDICAL EQUIPMENT \$2,676,966.19 10,762 \$22 AMBULANCE SERVICES \$2,165,175,64 4,684 \$44 REHABILITATION CENTER \$8,465,88 39 \$22 HOSPICE \$1,569,178,64 277 \$5,66 NON-EMERGENCY TRANS \$2,662,464,37 124,655 \$25 NON-PARTICIPATING PROV \$670,43 15 \$24 OUBREHENSIVE DAY REHAB \$0,00 0 \$25 BUY-IN PREMIUMS \$13,434,045,10 75,564 ** \$11 PART-A \$16,086,00 32 \$55 PART-B \$13,417,959,10 75,532 \$17 MENTAL HEALTH SERVICES \$174,366,961,25 31,562 * \$5,55 PRIVATE HOME ICF/ID \$236,052,72 25 \$9,44 ID/DD WAIVER \$118,283,348,58 7,022 \$16,88 PSYCH REHAB-PRIVATE \$245,403,56 900 \$92	75.00		
OPTOMETRIC SERVICES \$271,009,61 2,193 \$11 DURABLE MEDICAL EQUIPMENT \$2,676,966.19 10,762 \$24 AMBULANCE SERVICES \$2,165,175,64 4,684 \$44 REHABILITATION CENTER \$8,465,88 39 \$22 HOSPICE \$1,569,178,64 277 \$5,66 NON-EMERGENCY TRANS \$2,662,464,37 124,655 \$52 NON-PARTICIPATING PROV \$670,43 15 \$5 COMPREHENSIVE DAY REHAB \$0,00 0 \$5 DISEASE MANAGEMENT \$93,055,26 702 \$11 BUY-IN PREMIUMS \$13,434,045,10 75,564 ** \$17 PART-A \$16,086,00 32 \$50 PART-B \$13,431,959,10 75,532 \$11 MENTAL HEALTH SERVICES \$174,366,961,25 31,562 * \$5,55 PRIVATE HOME ICF/ID \$236,052,72 25 \$9,44 ID/DD WAIVER \$1818,283,348,58 7,022 \$16,84 PSVCH REHAB-PRIVATE \$2092,467,80 1,254 \$1,66 </td <td>75.02 1,059,860</td> <td>1</td> <td>\$8.92</td>	75.02 1,059,860	1	\$8.92
DURABLE MEDICAL EQUIPMENT \$2,676,966.19 10,762 \$24 AMBULANCE SERVICES \$2,165,175.64 4,684 \$44 REHABILITATION CENTER \$8,465.88 39 \$22 HOSPICE \$1,569,178.64 277 \$5,66 NON-EMERGENCY TRANS \$2,662,464.37 124,655 \$5 NON-PARTICIPATING PROV \$670.43 15 \$5 COMPREHENSIVE DAY REHAB \$0,00 0 \$5 DISEASE MANAGEMENT \$93,055.26 702 \$11 BUY-IN PREMIUMS \$13,434,045.10 75,564 ** \$11 PART-A \$16,086.00 32 \$55 PART-B \$13,417,959.10 75,532 \$11 MENTAL HEALTH SERVICES \$174,366,961.25 31,562 * \$5,55 PRIVATE HOME ICF/ID \$236,052.72 25 \$9,44 ID/DD WAIVER \$118,283,348.58 7,022 \$16,88 PSYCH REHAB-RRIVATE \$2,092,467.80 1,254 \$1,66 CSTAR - PRIVATE \$236,052.72 25 \$9,44	21.16 228 23.58 5,809		\$13.64 \$46.69
AMBULANCE SERVICES \$2,165,175,64 4,684 \$44 REHABLILTATION CENTER \$8,465,88 39 \$22 HOSPICE \$1,569,178,64 277 \$5,66 NON-PARTICIPATING PROV \$2,622,464,37 124,655 \$25 NON-PARTICIPATING PROV \$670,43 15 \$4 COMPREHENSIVE DAY REHAB \$0,00 0 \$5 DISEASE MANAGEMENT \$93,055,26 702 \$13 BUY-IN PREMIUMS \$13,434,045,10 75,564 ** \$17 PART-A \$16,086,00 32 \$55 PART-B \$13,417,959,10 75,532 \$11 MENTAL HEALTH SERVICES \$174,366,961,25 31,562 * \$5,55 PRIVATE HOME ICF/ID \$236,052,72 25 \$9,44 ID/D WAIVER \$118,283,348,58 7,022 \$16,88 PSYCH REHAB-PRIVATE \$2,092,467,80 1,254 \$1,60 COMMUNITY SUPPORT WAIVER \$25,003,925,85 4,477 \$5,55 COMMUNITY SUPPORT WAIVER \$22,088,964,02 15,863 \$1,44	48.74 681,59		\$3.93
REHABILITATION CENTER \$8,465.88 39 \$2: HOSPICE \$1,569,178.64 277 \$5,66 NON-EMERGENCY TRANS \$2,662,464.37 124,655 \$2: NON-PARTICIPATING PROV \$670.43 15 \$5: COMPREHENSIVE DAY REHAB \$0.00 0 \$2: BUY-IN PREMIUMS \$13,434,045.10 75,564 ** \$1: PART-A \$16,086.00 32 \$5: PART-B \$13,417,959.10 75,532 \$1: MENTAL HEALTH SERVICES \$174,366,961.25 31,562 * \$5:5; PRIVATE HOME ICF/ID \$236,052.72 25 \$9,44 ID/DD WAIVER \$118,283,348.58 7,022 \$16,68 PSYCH REHAB-PRIVATE \$845,403.56 900 \$9: TARGETED CASE MANAGEMENT \$5,016,798.72 12,608 \$3: COMMUNITY SUPPORT WAIVER \$25,003,925.85 4,477 \$5,55 GUMMUNITY SUPPORT WAIVER \$26,003,925.85 4,477 \$5,55 COMMUNITY SUPPORT WAIVER \$22,888,964.02 15,863	62.25 93,73 ⁴		\$23.10
HOSPICE \$1,569,178.64 277 \$5,66 NON-EMERGENCY TRANS \$2,662,464.37 124,655 \$5 NON-PARTICIPATING PROV \$670.43 15 \$5 COMPREHENSIVE DAY REHAB \$0,00 0 \$5 DISEASE MANAGEMENT \$93,055.26 702 \$13 BUY-IN PREMIUMS \$13,434,045.10 75,564 ** \$17 PART-A \$16,086.00 32 \$55 PART-B \$13,417,959.10 75,532 \$11 MENTAL HEALTH SERVICES \$174,366,961.25 31,562 * \$5,57 PRIVATE HOME ICF/ID \$236,052.72 25 \$9,44 ID/DD WAIVER \$118,283,348.58 7,022 \$16,84 PSYCH REHAB-PRIVATE \$2,092,467.80 1,254 \$1,66 COMMUNITY SUPPORT WAIVER \$25,003,925.85 4,477 \$5,55 COMMUNITY SUPPORT WAIVER \$25,003,925.85 4,477 \$5,56 COMMUNITY SUPPORT WAIVER \$25,003,925.85 4,477 \$5,55 COMMUNITY SUPPORT WAIVER \$22,888,964.02 15,863	17.07 89	1	\$9.50
NON-EMERGENCY TRANS \$2,662,464.37 124,655 \$2 NON-PARTICIPATING PROV \$670,43 15 \$5 COMPREHENSIVE DAY REHAB \$0,00 0 \$1 DISEASE MANAGEMENT \$93,055,26 702 \$1 BUY-IN PREMIUMS \$13,434,045,10 75,564 ** \$1 PART-A \$16,086,00 32 \$55 PART-B \$13,417,959,10 75,532 \$11 MENTAL HEALTH SERVICES \$174,366,961,25 31,562 * \$5,55 PRIVATE HOME ICF/ID \$236,052,72 25 \$9,44 ID/DD WAIVER \$118,283,348,58 7,022 \$16,84 PSYCH REHAB-PRIVATE \$2,092,467,80 1,254 \$1,66 CSTAR - PRIVATE \$24,602,82 1,254 \$1,66 COMMUNITY SUPPORT WAIVER \$25,003,925,85 4,477 \$5,55 CERT COMM BEHAV HLTH CLINC \$22,003,925,85 4,477 \$5,55 CERT COMM BEHAV HLTH CLINC \$22,003,925,85 4,477 \$5,55 CERT COMM BEHAV HLTH CLINC \$22,003,925,85 \$4,4	64.90 8,779	1	\$178.74
COMPREHENSIVE DAY REHAB \$0.00 0 5 DISEASE MANAGEMENT \$93,055.26 702 \$13 BUY-IN PREMIUMS \$13,434,045.10 75,564 ** \$11 PART-A \$16,086.00 32 \$55 PART-B \$13,417,959.10 75,532 \$11 MENTAL HEALTH SERVICES \$174,366,961.25 31,562 * \$5,55 PRIVATE HOME ICF/ID \$236,052.72 25 \$9,44 ID/D WAIVER \$118,283,348.58 7,022 \$16,88 PSYCH REHAB-PRIVATE \$2,092,467.80 1,254 \$1,66 CSTAR - PRIVATE \$845,403.56 900 \$99 TARGETED CASE MANAGEMENT \$5,016,798.72 12,608 \$33 COMMUNITY SUPPORT WAIVER \$25,003,925.85 4,477 \$5,53 CRT COMM BEHAV HITH CLINC \$22,888,964.02 15,863 \$1,44 PRIVATE PSYCH CARE UNDER AGE 22 \$0.00 0 \$24,237,308.91 119 \$35,66 MENTAL HOSPITAL \$4,846,938.67 1.956 * \$2,47 \$2,47 \$25,54 <	21.36 266,078		\$10.01
DISEASE MANAGEMENT \$93,055.26 702 \$13 BUY-IN PREMIUMS \$13,434,045.10 75,564 ** \$17 PART-A \$16,086.00 32 \$50 PART-B \$13,417,959.10 75,532 \$17 MENTAL HEALTH SERVICES \$174,366,961.25 31,562 * \$5,57 PRIVATE HOME ICF/ID \$236,052.72 25 \$9,44 ID/D WAIVER \$118,283,348.58 7,022 \$16,88 PSYCH REHAB-PRIVATE \$2,092,467.80 1,254 \$16,86 CSTAR - PRIVATE \$845,403.56 900 \$99 TARGETED CASE MANAGEMENT \$5,016,798.72 12,608 \$33 COMMUNITY SUPPORT WAIVER \$25,003,925.85 4,477 \$5,53 CERT COMM BEHAV HLTH CLINC \$22,888,964.02 15,863 \$1,44 PRIVATE PSYCH CARE UNDER AGE 22 \$0,00 0 \$2 STATE INSTITUTIONS \$4,846,938.67 1,956 * \$2,47 ICF/INTELLECTUAL DISABILITIES \$4,237,308.91 119 \$35,60 MENTAL HOSPITAL \$0,00	44.70 38		\$17.64
BUY-IN PREMIUMS \$13,434,045.10 75,564 ** \$11 PART-A \$16,086.00 32 \$55 PART-B \$13,417,959.10 75,532 \$11 MENTAL HEALTH SERVICES \$174,366,961.25 31,562 * \$5,55 PRIVATE HOME ICF/ID \$236,052.72 25 \$9,44 ID/DD WAIVER \$118,283,348.58 7,022 \$16,86 PSYCH REHAB-PRIVATE \$2,092,467.80 1,254 \$1,66 CSTAR - PRIVATE \$2,092,467.80 1,254 \$1,66 CSTAR - PRIVATE \$2,092,467.80 900 \$93 TARGETED CASE MANAGEMENT \$5,016,798.72 12,608 \$33 COMMUNITY SUPPORT WAIVER \$25,003,925.85 4,477 \$5,55 CERT COMM BEHAV HITH CLINC \$22,888,964.02 15,863 \$1,44 PRIVATE PSYCH CARE UNDER AGE 22 \$0.00 0 \$24 ICF/INTELLECTUAL DISABILITIES \$4,846,938.67 1,956 * \$2,47 ICF/INTELLECTUAL DISABILITIES \$4,237,308.91 119 \$35,66 MENTAL HOSPITAL \$0.00		0.0	\$0.00
PART-A \$16,086.00 32 \$56 PART-B \$13,417,959.10 75,532 \$11 MENTAL HEALTH SERVICES \$174,366,961.25 31,562 * \$5,57 PRIVATE HOME ICF/ID \$236,052.72 25 \$9,44 ID/DD WAIVER \$118,283,348.58 7,022 \$16,84 PSYCH REHAB-PRIVATE \$2,092,467.80 1,254 \$16,84 CSTAR - PRIVATE \$25,003,925.85 900 \$99 TARGETED CASE MANAGEMENT \$5,016,798.72 12,608 \$33 COMMUNITY SUPPORT WAIVER \$22,888,964.02 15,863 \$1,44 PRIVATE PSYCH CARE UNDER AGE 22 \$0.00 0 \$2 STATE INSTITUTIONS \$4,846,938.67 1,956 * \$2,43 ICF/INTELLECTUAL DISABILITIES \$4,237,308.91 119 \$35,60 MENTAL HOSPITAL \$0.00 0 \$2 PSYCH CARE UNDER AGE 22 \$0.00 0 \$2,43 ICF/INTELLECTUAL DISABILITIES \$4,237,308.91 119 \$35,60 MENTAL HOSPITAL \$0.00 0	32.56 2,72	2 3.9	\$34.19
PART-A \$16,086.00 32 \$56 PART-B \$13,417,959.10 75,532 \$11 MENTAL HEALTH SERVICES \$174,366,961.25 31,562 * \$5,57 PRIVATE HOME ICF/ID \$236,052.72 25 \$9,44 ID/DD WAIVER \$118,283,348.58 7,022 \$16,84 PSYCH REHAB-PRIVATE \$2,092,467.80 1,254 \$1,68,44 CSTAR - PRIVATE \$25,003,925.85 4,477 \$5,55 COMMUNITY SUPPORT WAIVER \$25,003,925.85 4,477 \$5,56 CERT COMM BEHAV HLTH CLINC \$22,888,964.02 15,863 \$1,44 PRIVATE PSYCH CARE UNDER AGE 22 \$0.00 0 \$5 STATE INSTITUTIONS \$4,846,938.67 1,956 * \$2,43 ICF/INTELLECTUAL DISABILITIES \$4,237,308.91 119 \$35,60 MENTAL HOSPITAL \$0.00 0 \$2 PSYCH REHAB-PUBLIC \$0.00 0 \$2 PSYCH CARE UNDER AGE 22 \$0.00 0 \$2 PSYCH CARE UNDER AGE 22 \$0.00 0 5 <td>.77.78 (</td> <td>0.0</td> <td>\$0.00</td>	.77.78 (0.0	\$0.00
PART-B \$13,417,959.10 75,532 \$11 MENTAL HEALTH SERVICES \$174,366,961.25 31,562 * \$5,57 PRIVATE HOME ICF/ID \$236,052.72 25 \$9,44 ID/DD WAIVER \$118,283,348.58 7,022 \$16,88 PSYCH REHAB-PRIVATE \$2,092,467.80 1,254 \$1,66 CSTAR - PRIVATE \$25,003,925.85 900 \$93 TARGETED CASE MANAGEMENT \$5,016,798.72 12,608 \$33 COMMUNITY SUPPORT WAIVER \$22,888,964.02 15,863 \$1,44 PRIVATE PSYCH CARE UNDER AGE 22 \$0.00 0 \$5 STATE INSTITUTIONS \$4,846,938.67 1,956 * \$2,43 ICF/INTELLECTUAL DISABILITIES \$4,237,308.91 119 \$35,60 MENTAL HOSPITAL \$0.00 0 \$5 PSYCH CARE UNDER AGE 22 \$0.00 0 \$5 PSYCH CARE UNDER AGE 22 \$0.00 0 \$5 MENTAL HOSPITAL \$0.00 0 \$5 PSYCH CARE UNDER AGE 22 \$0.00 0 \$5		0.0	\$0.00
PRIVATE HOME ICF/ID \$236,052.72 25 \$9,44 ID/DD WAIVER \$118,283,348.58 7,022 \$16,84 PSYCH REHAB-PRIVATE \$2,092,467.80 1,254 \$1,66 CSTAR - PRIVATE \$845,403.56 900 \$93 TARGETED CASE MANAGEMENT \$5,016,798.72 12,608 \$33 COMMUNITY SUPPORT WAIVER \$25,003,925.85 4,477 \$5,53 CERT COMM BEHAV HLTH CLINC \$22,888,964.02 15,863 \$1,44 PRIVATE PSYCH CARE UNDER AGE 22 \$0.00 0 \$25 STATE INSTITUTIONS \$4,846,938.67 1.956 * \$2,47 ICF/INTELLECTUAL DISABILITIES \$4,237,308.91 119 \$35,60 MENTAL HOSPITAL \$0.00 0 \$2 PSYCH CARE UNDER AGE 22 \$0.00 0 \$2 PSYCH CARE UNDER AGE 22 \$0.00 0 \$2 MENTAL HOSPITAL \$0.00 0 \$2 PSYCH CARE UNDER AGE 22 \$0.00 0 \$2 PSYCH REHAB-PUBLIC \$0.00 \$2 \$3		0 0.0	\$0.00
ID/DD WAIVER \$118,283,348.58 7,022 \$16,84 PSYCH REHAB-PRIVATE \$2,092,467.80 1,254 \$1,66 CSTAR - PRIVATE \$845,403.56 900 \$93 TARGETED CASE MANAGEMENT \$5,016,798.72 12,608 \$33 COMMUNITY SUPPORT WAIVER \$25,003,925.85 4,477 \$5,53 CERT COMM BEHAV HLTH CLINC \$22,888,964.02 15,863 \$1,44 PRIVATE PSYCH CARE UNDER AGE 22 \$0.00 0 \$ STATE INSTITUTIONS \$4,846,938.67 1,956 * \$2,43 ICF/INTELLECTUAL DISABILITIES \$4,237,308.91 119 \$35,60 MENTAL HOSPITAL \$0.00 0 \$ PSYCH CARE UNDER AGE 22 \$0.00 0 \$ PSYCH CARE UNDER AGE 22 \$0.00 0 \$ PSYCH CARE UNDER AGE 22 \$0.00 0 \$ PSYCH REHAB-PUBLIC \$0.00 0 \$ CSTAR - PUBLIC \$0.00 0 \$ TARGETED CASE MANAGEMENT \$609,629.76 1,837 \$	24.59 6,233,004	4 197.5	\$27.97
PSYCH REHAB-PRIVATE \$2,092,467.80 1,254 \$1,66 CSTAR - PRIVATE \$845,403.56 900 \$93 TARGETED CASE MANAGEMENT \$5,016,798.72 12,608 \$33 COMMUNITY SUPPORT WAIVER \$25,003,925.85 4,477 \$5,53 CERT COMM BEHAV HLTH CLINC \$22,888,964.02 15,863 \$1,44 PRIVATE PSYCH CARE UNDER AGE 22 \$0,00 0 \$5 STATE INSTITUTIONS \$4,846,938.67 1,956 * \$2,43 ICF/INTELLECTUAL DISABILITIES \$4,237,308.91 119 \$35,60 MENTAL HOSPITAL \$0,00 0 \$5 PSYCH CARE UNDER AGE 22 \$0,00 0 \$5 MENTAL HOSPITAL \$0,00 0 \$5 PSYCH CARE UNDER AGE 22 \$0,00 0 \$5 PSYCH REHAB-PUBLIC \$0,00 0 \$5 CSTAR - PUBLIC \$0,00 0 \$5 TARGETED CASE MANAGEMENT \$609,629.76 1,837 \$33 FSD CASE MANAGEMENT \$0,00 0 \$5	42.11 750		\$314.74
CSTAR - PRIVATE \$845,403.56 900 \$93 TARGETED CASE MANAGEMENT \$5,016,798.72 12,608 \$33 COMMUNITY SUPPORT WAIVER \$25,003,925.85 4,477 \$5,53 CERT COMM BEHAV HLTH CLINC \$22,888,964.02 15,863 \$1,44 PRIVATE PSYCH CARE UNDER AGE 22 \$0.00 0 \$5 STATE INSTITUTIONS \$4,846,938.67 1,956 * \$2,47 ICF/INTELLECTUAL DISABILITIES \$4,237,308.91 119 \$35,60 MENTAL HOSPITAL \$0.00 0 \$5 PSYCH CARE UNDER AGE 22 \$0.00 0 \$5 MENTAL HOSPITAL \$0.00 0 \$5 PSYCH CARE UNDER AGE 22 \$0.00 0 \$5 PSYCH REHAB-PUBLIC \$0.00 0 \$5 CSTAR - PUBLIC \$0.00 0 \$5 TARGETED CASE MANAGEMENT \$609,629.76 1,837 \$33 FSD CASE MANAGEMENT \$0.00 0 \$5			\$44.11
TARGETED CASE MANAGEMENT \$5,016,798.72 12,608 \$33 COMMUNITY SUPPORT WAIVER \$25,003,925.85 4,477 \$5,56 CERT COMM BEHAV HLTH CLINC \$22,888,964.02 15,863 \$1,44 PRIVATE PSYCH CARE UNDER AGE 22 \$0.00 0 \$22,888,964.02 15,863 \$1,44 PRIVATE PSYCH CARE UNDER AGE 22 \$0.00 0 \$5 \$22,888,964.02 15,863 \$1,44 PRIVATE PSYCH CARE UNDER AGE 22 \$0.00 0 \$5 \$2,43 \$5 \$2,43 \$2,43 \$2,43 \$2,43 \$2,43 \$2,43 \$2,43 \$2,43 \$2,43 \$2,43 \$3,60 \$2,43 \$3,60 \$2,43 \$3,60 \$2,43 \$3,60 \$3,60 \$3,56 \$4,846,938,67 \$1,956 * \$2,43 \$3,60 \$3,00 \$3,60 \$3,00 </td <td></td> <td>1</td> <td>\$20.97</td>		1	\$20.97
COMMUNITY SUPPORT WAIVER \$25,003,925.85 4,477 \$5,58 CERT COMM BEHAV HLTH CLINC \$22,888,964.02 15,863 \$1,44 PRIVATE PSYCH CARE UNDER AGE 22 \$0.00 0 \$22,888,964.02 15,863 \$1,44 PRIVATE PSYCH CARE UNDER AGE 22 \$0.00 0 \$22,888,964.02 15,863 \$1,44 PRIVATE PSYCH CARE UNDER AGE 22 \$0.00 0 \$2 \$2,43 \$2,44	39.34 20,81		\$40.62
CERT COMM BEHAV HLTH CLINC \$22,888,964.02 15,863 \$1,44 PRIVATE PSYCH CARE UNDER AGE 22 \$0.00 0 9 STATE INSTITUTIONS \$4,846,938.67 1,956 * \$2,43 ICF/INTELLECTUAL DISABILITIES \$4,237,308.91 119 \$35,60 MENTAL HOSPITAL \$0.00 0 9 PSYCH CARE UNDER AGE 22 \$0.00 0 9 PSYCH CARE UNDER AGE 22 \$0.00 0 9 PSYCH CARE UNDER AGE 22 \$0.00 0 9 PSYCH REHAB-PUBLIC \$0.00 0 9 CSTAR - PUBLIC \$0.00 0 9 TARGETED CASE MANAGEMENT \$609,629.76 1,837 \$33 FSD CASE MANAGEMENT \$0.00 0 9	97.91 580,648		\$8.64
PRIVATE PSYCH CARE UNDER AGE 22 \$0.00 0 5 STATE INSTITUTIONS \$4,846,938.67 1.956 * \$2,47 ICF/INTELLECTUAL DISABILITIES \$4,237,308.91 119 \$35,60 MENTAL HOSPITAL \$0.00 0 5 PSYCH CARE UNDER AGE 22 \$0.00 0 5 PSYCH REHAB-PUBLIC \$0.00 0 5 CSTAR - PUBLIC \$0.00 0 5 TARGETED CASE MANAGEMENT \$609,629.76 1,837 \$33 FSD CASE MANAGEMENT \$0.00 0 5	i		\$9.00
ICF/INTELLECTUAL DISABILITIES \$4,237,308.91 119 \$35,60 MENTAL HOSPITAL \$0.00 0 5 PSYCH CARE UNDER AGE 22 \$0.00 0 5 PSYCH REHAB-PUBLIC \$0.00 0 5 CSTAR - PUBLIC \$0.00 0 5 TARGETED CASE MANAGEMENT \$609,629.76 1,837 \$33 FSD CASE MANAGEMENT \$0.00 0 5		1 4.5 0 0.0	\$318.69 \$0.00
ICF/INTELLECTUAL DISABILITIES \$4,237,308.91 119 \$35,60 MENTAL HOSPITAL \$0.00 0 5 PSYCH CARE UNDER AGE 22 \$0.00 0 5 PSYCH REHAB-PUBLIC \$0.00 0 5 CSTAR - PUBLIC \$0.00 0 5 TARGETED CASE MANAGEMENT \$609,629.76 1,837 \$33 FSD CASE MANAGEMENT \$0.00 0 5	77.00 74.24	20.0	écr ao
MENTAL HOSPITAL \$0.00 0 9 PSYCH CARE UNDER AGE 22 \$0.00 0 9 PSYCH REHAB-PUBLIC \$0.00 0 9 CSTAR - PUBLIC \$0.00 0 9 TARGETED CASE MANAGEMENT \$609,629.76 1,837 \$33 FSD CASE MANAGEMENT \$0.00 0 9	~~~~~~		\$65.28 \$1,150.19
PSYCH CARE UNDER AGE 22 \$0.00 0 9 PSYCH REHAB-PUBLIC \$0.00 0 9 CSTAR - PUBLIC \$0.00 0 9 TARGETED CASE MANAGEMENT \$609,629.76 1,837 \$33 FSD CASE MANAGEMENT \$0.00 0 9		+ <u>51.0</u> 0 0.0	\$1,150.19
PSYCH REHAB-PUBLIC \$0.00 0 5 CSTAR - PUBLIC \$0.00 0 5 TARGETED CASE MANAGEMENT \$609,629.76 1,837 \$33 FSD CASE MANAGEMENT \$0.00 0 5		0.0	\$0.00
CSTAR - PUBLIC \$0.00 0 5 TARGETED CASE MANAGEMENT \$609,629.76 1,837 \$33 FSD CASE MANAGEMENT \$0.00 0 5		0.0	\$0.00
TARGETED CASE MANAGEMENT \$609,629.76 1,837 \$33 FSD CASE MANAGEMENT \$0.00 0 5		0.0	\$0.00
	31.86 70,559		\$8.64 \$0.00
STATES STAT			
	65.02 <u>374,214</u>	1	\$9.57
	64.83 5,39 50.84 368,81		<u>\$14.40</u> \$9.50
		7 <u>142.2</u> 0 <u>0.0</u>	\$9.50
MANAGED CARE PREMIUMS \$0.00 0 * 9	\$0.00	0.0	\$0.00
TOTAL \$404,532,493.29 135,841 * \$2,93	77.99	0.0	\$0.00

* Unduplicated total. ** Recipients are not added to the total.

ELIGIBILITY CATEGORY: AID TO THE BLIND NUMBER OF ELIGIBLES ENROLLED ON 09/30/24: 1,038

	EXPENDITURES	RECIPIENTS	COST PER RECIPIENT	UNITS OF SERVICE	UNITS PER RECIPIENT	COST PER SERVICE
NURSING FACILITIES	\$142,035.73	30 *	\$4,734.52	253	8.4	\$561.41
HOSPITALS	\$224,913.05	265 *	\$848.73	3.085	11.6	\$72.91
INPATIENT	\$106,607.32	6	\$17,767.89	116	19.3	\$919.03
OUTPATIENT	\$118,305.73	264	\$448.13	2,969	11.3	\$39.85
DENTAL SERVICES	\$5,281.68	37 *	\$142.75	52	1.4	\$101.57
PHARMACY	\$170,522.37	209 *	\$815.90	2,236	10.7	\$76.26
PART D - COPAYS	\$474.90	178 *	\$2.67	1,264	7.1	\$0.38
PHYSICIAN RELATED	¢04 285 00	484 *	¢10E 01	6 452	12.2	¢14.62
PHYSICIAN RELATED PHYSICIAN	\$94,385.99 \$1,891.59	12	\$195.01 \$157.63	<u> </u>	<u> </u>	\$14.63 \$32.61
CLINIC	\$69,147.01	397	\$174.17	6,072	15.3	\$11.39
FAMILY PLANNING	\$88.96	3	\$29.65	4	1.3	\$22.24
X-RAY AND LAB	\$1,991.72	34	\$58.58	48	1.4	\$41.49
NURSE PRACTITIONER	\$0.00	0	\$0.00	0	0.0	\$0.00
PODIATRY	\$1,727.62	25	\$69.10	78	3.1	\$22.15
CRNA SERVICES RURAL HEALTH CLINICS	\$0.00 \$5,855.55	0 80	\$0.00 \$73.19	0 99	0.0	\$0.00 \$59.15
CASE MANAGEMENT	\$0.00	0	\$0.00	0	0.0	\$0.00
FED QUALIFIED HEALTH CARE	\$13,291.27	32	\$415.35	77	2.4	\$172.61
PSYCHOLOGIST SERVICES	\$392.27	10	\$39.23	17	1.7	\$23.07
IN-HOME SERVICES	\$963,618.35	538 *	\$1,791.11	162,316	301.7	\$5.94
HOME HEALTH SERVICES	\$0.00	0	\$0.00	0	0.0	\$0.00
ADULT DAY HEALTH CARE	\$17,899.68	11	\$1,627.24	5,562	505.6	\$3.22
AGED AND DISABLED WAIVER	\$44,111.96	51	\$864.94	6,517	127.8	\$6.77
PERSONAL CARE AIDS WAIVER	\$860,563.59 \$0.00	<u> </u>	\$1,687.38 \$0.00	145,950	286.2	\$5.90 \$0.00
PHYSICAL DISABLED WAIVER	\$28,397.77	2	\$14,198.89	1,848	924.0	\$15.37
INDEPENDENT LIVING WAIVER	\$12,645.35	13	\$972.72	2,439	187.6	\$5.18
FAMILY CARE GIVING WAIVER	\$0.00	0	\$0.00	0	0.0	\$0.00
BRAIN INJURY WAIVER	\$0.00	0	\$0.00	0	0.0	\$0.00
REHAB AND SPECIALTY SERVICES	\$61,160.77	1,208 *	\$50.63	10,574	8.8	\$5.78
AUDIOLOGY SERVICES	\$49.50	2	\$24.75	3	1.5	\$16.50
OPTOMETRIC SERVICES	\$760.13	16	\$47.51	28	1.8	\$27.15
DURABLE MEDICAL EQUIPMENT AMBULANCE SERVICES	\$11,599.70 \$8.057.51	112	\$103.57	7,289	65.1	\$1.59
REHABILITATION CENTER	\$8,057.51	43	\$187.38 \$0.00	<u> </u>	<u>13.8</u> 0.0	\$13.54 \$0.00
HOSPICE	\$14,395.17	4	\$3,598.79	88	22.0	\$163.58
NON-EMERGENCY TRANS	\$25,654.54	1,201	\$21.36	2,553	2.1	\$10.05
NON-PARTICIPATING PROV	\$0.00	0	\$0.00	0	0.0	\$0.00
COMPREHENSIVE DAY REHAB	\$0.00	0	\$0.00	0	0.0	\$0.00
DISEASE MANAGEMENT	\$644.22	5	\$128.84	18	3.6	\$35.79
BUY-IN PREMIUMS	\$135,759.00	755 **	\$179.81	0	0.0	\$0.00
PART-A PART-B	\$2,298.00 \$133.461.00	<u> </u>	\$459.60 \$177.95	0	0.0	\$0.00 \$0.00
				U	0.0	
MENTAL HEALTH SERVICES	\$920,947.87	189 *	\$4,872.74	51,038	270.0	\$18.04
PRIVATE HOME ICF/ID ID/DD WAIVER	\$20,872.80 \$507,354.98	<u>2</u> 36	\$10,436.40 \$14,093.19	62 18,171	<u>31.0</u> 504.8	\$336.66 \$27.92
PSYCH REHAB-PRIVATE	\$14,214.23	9	\$1,579.36	554	61.6	\$25.66
CSTAR - PRIVATE	\$5,798.95	5	\$1,159.79	243	48.6	\$23.86
TARGETED CASE MANAGEMENT	\$35,441.28	92	\$385.23	4,102	44.6	\$8.64
COMMUNITY SUPPORT WAIVER	\$244,796.27	46	\$5,321.66	27,619	600.4	\$8.86
CERT COMM BEHAV HLTH CLINC	\$92,469.36	74	\$1,249.59	287	3.9	\$322.19
PRIVATE PSYCH CARE UNDER AGE 22	\$0.00	0	\$0.00	0	0.0	\$0.00
STATE INSTITUTIONS	\$44,321.64	9 *	\$4,924.63	426	47.3	\$104.04
ICF/INTELLECTUAL DISABILITIES	\$40,908.84	1	\$40,908.84	31	31.0	\$1,319.64
MENTAL HOSPITAL PSYCH CARE UNDER AGE 22	\$0.00 \$0.00	0	\$0.00 \$0.00	0	0.0	\$0.00 \$0.00
PSYCH REHAB-PUBLIC	\$0.00	0	\$0.00	0	0.0	\$0.00
CSTAR - PUBLIC	\$0.00	0	\$0.00	0	0.0	\$0.00
TARGETED CASE MANAGEMENT FSD CASE MANAGEMENT	\$3,412.80 \$0.00	8	\$426.60 \$0.00	<u>395</u> 0	49.4 0.0	\$8.64 \$0.00
EPSDT SERVICES EPSDT SCREENINGS	<u>\$1.762.05</u> \$0.00	<u> </u>	\$251.72 \$0.00	<u> </u>	5.6	\$45.18 \$0.00
EPSDT SCREENINGS EPSDT REFERRAL SERVICES	\$1,762.05	7	\$251.72	39	5.6	\$0.00
EPSDT TARGETED CASE MGMT	\$0.00	0	\$0.00	0	0.0	\$0.00
MANAGED CARE PREMIUMS	\$0.00	0 *	\$0.00	0	0.0	\$0.00
TOTAL	\$2,765,183.40	1,237 *	\$2,235.39	0	0.0	\$0.00
	ل103,40 رك1,25	1,23/	72,233,37	U	0.01	ŞU.UÇ

ELIGIBILITY CATEGORY: SPECIFIED LOW-INCOME MEDICARE BENEFICIARY NUMBER OF ELIGIBLES ENROLLED ON 09/30/24: 0

	EXPENDITURES	RECIPIENTS	COST PER RECIPIENT	UNITS OF SERVICE	UNITS PER RECIPIENT	COST PER SERVICE
NURSING FACILITIES	\$0.00	0	\$0.00	0	0.0	\$0.00
HOSPITALS	\$0.00	0	\$0.00	0	0.0	\$0.00
INPATIENT	\$0.00	0	\$0.00	0	0.0	\$0.00
OUTPATIENT	\$0.00	0	\$0.00	0	0.0	\$0.00
DENTAL SERVICES	\$0.00	0	\$0.00	0	0.0	\$0.00
PHARMACY	\$0.00	0	\$0.00	0	0.0	\$0.00
PART D - COPAYS	\$0.00	0	\$0.00	0	0.0	\$0.00
PHYSICIAN RELATED	\$0.00	0	\$0.00	0	0.0	\$0.00
PHYSICIAN	\$0.00	0	\$0.00	0	0.0	\$0.00
CLINIC	\$0.00	0	\$0.00	0	0.0	\$0.00
FAMILY PLANNING	\$0.00	0	\$0.00	0	0.0	\$0.00
X-RAY AND LAB	\$0.00	0	\$0.00	0	0.0	\$0.00
NURSE PRACTITIONER PODIATRY	\$0.00	0	\$0.00	0	0.0	\$0.00
CRNA SERVICES	\$0.00 \$0.00	0	\$0.00 \$0.00	0	0.0	\$0.00 \$0.00
RURAL HEALTH CLINICS	\$0.00	0	\$0.00	0	0.0	\$0.00
CASE MANAGEMENT	\$0.00	0	\$0.00	0	0.0	\$0.00
FED QUALIFIED HEALTH CARE	\$0.00	0	\$0.00	0	0.0	\$0.00
PSYCHOLOGIST SERVICES	\$0.00	0	\$0.00	0	0.0	\$0.00
IN-HOME SERVICES	\$0.00	0	\$0.00	0	0.0	\$0.00
HOME HEALTH SERVICES	\$0.00	0	\$0.00	0	0.0	\$0.00
ADULT DAY HEALTH CARE	\$0.00	0	\$0.00	0	0.0	\$0.00
AGED AND DISABLED WAIVER	\$0.00	0	\$0.00	0	0.0	\$0.00
PERSONAL CARE	\$0.00	0	\$0.00	0	0.0	\$0.00
AIDS WAIVER	\$0.00	0	\$0.00	0	0.0	\$0.00
PHYSICAL DISABLED WAIVER	\$0.00	0	\$0.00	0	0.0	\$0.00
INDEPENDENT LIVING WAIVER	\$0.00	0	\$0.00	0	0.0	\$0.00
FAMILY CARE GIVING WAIVER	\$0.00	0	\$0.00	0	0.0	\$0.00
BRAIN INJURY WAIVER	\$0.00	0	\$0.00	0	0.0	\$0.00
REHAB AND SPECIALTY SERVICES	\$0.00	0	\$0.00	0	0.0	\$0.00
AUDIOLOGY SERVICES	\$0.00	0	\$0.00	0	0.0	\$0.00
OPTOMETRIC SERVICES	\$0.00	0	\$0.00	0	0.0	\$0.00
DURABLE MEDICAL EQUIPMENT	\$0.00	0	\$0.00	0	0.0	\$0.00
AMBULANCE SERVICES	\$0.00	0	\$0.00	0	0.0	\$0.00
REHABILITATION CENTER	\$0.00	0	\$0.00	0	0.0	\$0.00
HOSPICE	\$0.00	0	\$0.00	0	0.0	\$0.00
NON-EMERGENCY TRANS	\$0.00	0	\$0.00	0	0.0	\$0.00
NON-PARTICIPATING PROV	\$0.00	0	\$0.00	0	0.0	\$0.00
COMPREHENSIVE DAY REHAB DISEASE MANAGEMENT	\$0.00 \$0.00	0 0	\$0.00 \$0.00	0	0.0	\$0.00 \$0.00
BUY-IN PREMIUMS	\$1,546,995.40	8,571 **	\$180.49	0	0.0	\$0.00
PART-A PART-B	\$21,614.50 \$1,525,380.90	43 8,528	\$502.66 \$178.87	0 0	0.0	\$0.00 \$0.00
MENTAL HEALTH SERVICES	\$0.00	0	\$0.00	0	0.0	\$0.00
PRIVATE HOME ICF/ID	\$0.00	0	\$0.00	0	0.0	\$0.00
ID/DD WAIVER	\$0.00	0	\$0.00	0	0.0	\$0.00
PSYCH REHAB-PRIVATE	\$0.00	0	\$0.00	0	0.0	\$0.00
CSTAR - PRIVATE	\$0.00	0	\$0.00	0	0.0	\$0.00
TARGETED CASE MANAGEMENT	\$0.00	0	\$0.00	0	0.0	\$0.00
COMMUNITY SUPPORT WAIVER	\$0.00	0	\$0.00	0	0.0	\$0.00
CERT COMM BEHAV HLTH CLINC	\$0.00	0	\$0.00	0	0.0	\$0.00
PRIVATE PSYCH CARE UNDER AGE 22	\$0.00	0	\$0.00	0	0.0	\$0.00
STATE INSTITUTIONS	\$0.00	0	\$0.00	0	0.0	\$0.00
ICF/INTELLECTUAL DISABILITIES	\$0.00	Ő	\$0.00	0	0.0	\$0.00
MENTAL HOSPITAL	\$0.00	0	\$0.00	0	0.0	\$0.00
PSYCH CARE UNDER AGE 22	\$0.00	0	\$0.00	0	0.0	\$0.00
PSYCH REHAB-PUBLIC	\$0.00	0	\$0.00	0	0.0	\$0.00
CSTAR - PUBLIC	\$0.00	0	\$0.00	0	0.0	\$0.00
TARGETED CASE MANAGEMENT FSD CASE MANAGEMENT	\$0.00 \$0.00	<u> </u>	\$0.00 \$0.00	0	0.0	\$0.00 \$0.00
EPSDT SERVICES	\$0.00 \$0.00	0	\$0.00 \$0.00	0	0.0	\$0.00
EPSDT SCREENINGS EPSDT REFERRAL SERVICES	\$0.00 \$0.00	0	\$0.00 \$0.00	0	0.0	\$0.00 \$0.00
EPSDT TARGETED CASE MGMT	\$0.00	0	\$0.00	0	0.0	\$0.00 \$0.00
MANAGED CARE PREMIUMS	\$0.00	0	\$0.00	0	0.0	\$0.00
TOTAL	\$1,546,995.40	0	\$0.00	0	0.0	\$0.00

Note: SLMB Recipients do not receive MO HealthNet benefits. They only receive payment for Part A and B Medicare premiums.

ELIGIBILITY CATEGORY: MO HEALTHNET FOR PREGNANT WOMEN (MHF INCOME LIMIT) NUMBER OF ELIGIBLES ENROLLED ON 09/30/24: 14,105

	EXPENDITURES	RECIPIENTS	COST PER RECIPIENT	UNITS OF SERVICE	UNITS PER RECIPIENT	COST PER SERVICE
NURSING FACILITIES	\$11,147.28	3 *	\$3,715.76	59	19.7	\$188.94
HOSPITALS	\$909,710.25	1,545 *	\$588.81	8,130	5.3	\$111.90
INPATIENT	\$559,896.96	95	\$5,893.65	272	2.9	\$2,058.44
OUTPATIENT	\$349,813.29	1,497	\$233.68	7,858	5.3	\$44.52
DENTAL SERVICES	\$3,020.00	11 *	\$274.55	28	2.6	\$107.86
PHARMACY	\$798,782.32	4,609 *	\$173.31	10,155	2.2	\$78.66
PART D - COPAYS	\$23.60	10 *	\$2.36	60	6.0	\$0.39
PHYSICIAN RELATED	\$437,762.06	1,751 *	\$250.01	22,856	13.1	\$19.15
PHYSICIAN	\$3,857.67	29	\$133.02	43	1.5	\$89.71
	\$202,885.53	699	\$290.25	20,440	29.2	\$9.93
FAMILY PLANNING X-RAY AND LAB	\$109,443.82 \$33,758.70	735 160	\$148.90 \$210.99	966	<u> </u>	\$113.30 \$45.56
NURSE PRACTITIONER	\$0.00	0	\$0.00	0	0.0	\$43.30
PODIATRY	-\$64.55	1	\$64.55	-1	0.0	-\$64.55
CRNA SERVICES	\$0.00	0	\$0.00	0	0.0	\$0.00
RURAL HEALTH CLINICS	\$24,587.08	96	\$256.12	155	1.6	\$158.63
CASE MANAGEMENT	\$555.80	4	\$138.95	4	1.0	\$138.95
FED QUALIFIED HEALTH CARE	\$60,448.63	233	\$259.44	485	2.1	\$124.64
PSYCHOLOGIST SERVICES	\$2,289.38	8	\$286.17	23	2.9	\$99.54
IN-HOME SERVICES	\$29,936.88	17 *	\$1,760.99	5,332	313.6	\$5.61
HOME HEALTH SERVICES	\$0.00	0	\$0.00	0	0.0	\$0.00
ADULT DAY HEALTH CARE	\$0.00	0	\$0.00	0	0.0	\$0.00
AGED AND DISABLED WAIVER	\$0.00	0	\$0.00	0	0.0	\$0.00
PERSONAL CARE	\$29,936.88	16	\$1,871.06	5,332	333.3	\$5.61
AIDS WAIVER	\$0.00	0	\$0.00	0	0.0	\$0.00
PHYSICAL DISABLED WAIVER	\$0.00	0	\$0.00	0	0.0	\$0.00
INDEPENDENT LIVING WAIVER	\$0.00	0	\$0.00	0	0.0	\$0.00
FAMILY CARE GIVING WAIVER BRAIN INJURY WAIVER	\$0.00 \$0.00	0	\$0.00 \$0.00	0	0.0	\$0.00 \$0.00
REHAB AND SPECIALTY SERVICES	\$33,543.74	14,979 *	\$2.24	26,630	1.8	\$1.26
AUDIOLOGY SERVICES	\$0.00	0	\$0.00	0	0.0	\$0.00
OPTOMETRIC SERVICES DURABLE MEDICAL EQUIPMENT	\$64.45 \$439.32	<u> </u>	\$32.23 \$87.86	2	<u>1.0</u> 1.6	\$32.23 \$54.92
AMBULANCE SERVICES	\$25,141.55	33	\$761.87	823	24.9	\$30.55
REHABILITATION CENTER	\$0.00	0	\$0.00	0	0.0	\$0.00
HOSPICE	\$0.00	0	\$0.00	0	0.0	\$0.00
NON-EMERGENCY TRANS	\$6,854.17	14,974	\$0.46	25,771	1.7	\$0.27
NON-PARTICIPATING PROV	\$0.00	0	\$0.00	0	0.0	\$0.00
COMPREHENSIVE DAY REHAB	\$0.00	0	\$0.00	0	0.0	\$0.00
DISEASE MANAGEMENT	\$1,044.25	14	\$74.59	26	1.9	\$40.16
BUY-IN PREMIUMS	\$0.00	0 **	\$0.00	0	0.0	\$0.00
PART-A	\$0.00	0	\$0.00	0	0.0	\$0.00
PART-B	\$0.00	0	\$0.00	0	0.0	\$0.00
MENTAL HEALTH SERVICES	\$452,233.15	438 *	\$1,032.50	4,721	10.8	\$95.79
PRIVATE HOME ICF/ID	\$0.00	0	\$0.00	0	0.0	\$0.00
ID/DD WAIVER PSYCH REHAB-PRIVATE	\$252.70	1	\$252.70	14	14.0	\$18.05
CSTAR - PRIVATE	\$9,077.16 \$139,052.11	<u> </u>	\$825.20 \$1,045.50	<u>202</u> 2,974	<u>18.4</u> 22.4	\$44.94 \$46.76
TARGETED CASE MANAGEMENT	\$139,032.11	155	\$325.62	603	37.7	\$8.64
COMMUNITY SUPPORT WAIVER	\$0.00	0	\$0.00	0	0.0	\$0.00
CERT COMM BEHAV HLTH CLINC	\$298,641.26	286	\$1,044.20	928	3.2	\$321.81
PRIVATE PSYCH CARE UNDER AGE 22	\$0.00	0	\$0.00	0	0.0	\$0.00
STATE INSTITUTIONS	\$241.92	2 *	\$120.96	28	14.0	\$8.64
ICF/INTELLECTUAL DISABILITIES	\$0.00	0	\$0.00	0	0.0	\$0.00
MENTAL HOSPITAL	\$0.00	0	\$0.00	0	0.0	\$0.00
PSYCH CARE UNDER AGE 22	\$0.00	0	\$0.00	0	0.0	\$0.00
PSYCH REHAB-PUBLIC	\$0.00	0	\$0.00	0	0.0	\$0.00
CSTAR - PUBLIC	\$0.00	0	\$0.00	0	0.0	\$0.00
TARGETED CASE MANAGEMENT FSD CASE MANAGEMENT	\$241.92 \$0.00	2 0	\$120.96 \$0.00	28	14.0	\$8.64 \$0.00
EPSDT SERVICES EPSDT SCREENINGS	\$20,616.61 \$0.00	<u> </u>	\$224.09	<u>177</u> 0	1.9	\$116.48 \$0.00
EPSDT SCREENINGS EPSDT REFERRAL SERVICES	\$0.00 \$20,616.61	92	\$0.00 \$224.09	177	0.0	\$0.00 \$116.48
EPSDT TARGETED CASE MGMT	\$20,616.61	0	\$224.09 \$0.00	0	0.0	\$116.48
MANAGED CARE PREMIUMS	\$5,984,199.21	14,339 *	\$417.34	0	0.0	\$0.00
TOTAL	\$8,681,217.02	15,326 *	\$566.44	0	0.0	\$0.00

ELIGIBILITY CATEGORY: BLIND PENSION NUMBER OF ELIGIBLES ENROLLED ON 09/30/24: 2,271

NURSING FACILITIES	EXPENDITURES \$71,570.34	RECIPIENTS 12 *	COST PER RECIPIENT \$5,964.20	UNITS OF SERVICE 235	UNITS PER RECIPIENT 19.6	COST PER SERVICE \$304.55
HOSPITALS	¢122.004.74	200 *	¢222.40	4 (11)	11.0	\$28.78
INPATIENT	\$132,694.74 \$40,462.90	<u> </u>	\$333.40 \$6,743.82	4,611	11.6	\$963.40
OUTPATIENT	\$92,231.84	394	\$234.09	4,569	11.6	\$20.19
DENTAL SERVICES	\$9,944.29	50 *	\$198.89	81	1.6	\$122.77
PHARMACY	\$103,425.55	776 *	\$133.28	8,727	11.3	\$11.85
PART D - COPAYS	\$0.00	0 *	\$0.00	0	0.0	\$0.00
PHYSICIAN RELATED	\$93,633.63	762 *	\$122.88	7,237	9.5	\$12.94
PHYSICIAN	\$1,415.21	11	\$128.66	30	2.7	\$47.17
CLINIC	\$69,841.46	653	\$106.95	6,604	10.1	\$10.58
FAMILY PLANNING	\$60.61	1	\$60.61	2	2.0	\$30.31
X-RAY AND LAB	\$3,945.07	33	\$119.55	270	8.2	\$14.61
NURSE PRACTITIONER	\$0.00	0	\$0.00	0	0.0	\$0.00
PODIATRY	\$2,696.23	48	\$56.17	124	2.6	\$21.74
CRNA SERVICES	\$0.00	0	\$0.00	0	0.0	\$0.00
RURAL HEALTH CLINICS	\$4,546.97	77	\$59.05	90	1.2	\$50.52
	\$0.00	0	\$0.00	0	0.0	\$0.00
FED QUALIFIED HEALTH CARE	\$9,935.11	44	\$225.80	85	1.9	\$116.88
PSYCHOLOGIST SERVICES	\$1,192.97	13	\$91.77	32	2.5	\$37.28
	\$1,424,324.85	877 *	\$1,624.09	240,503	274.2	\$5.92
HOME HEALTH SERVICES	\$0.00	0	\$0.00	0	0.0	\$0.00
ADULT DAY HEALTH CARE	\$0.00	0	\$0.00	0	0.0	\$0.00
AGED AND DISABLED WAIVER	\$9,077.44	7	\$1,296.78	1,128	161.1	\$8.05
	\$1,415,247.41	852	\$1,661.09	239,375	281.0	\$5.91
AIDS WAIVER PHYSICAL DISABLED WAIVER	\$0.00	0	\$0.00	0	0.0	\$0.00
INDEPENDENT LIVING WAIVER	\$0.00 \$0.00	0	\$0.00 \$0.00	0	0.0	\$0.00 \$0.00
FAMILY CARE GIVING WAIVER	\$0.00	0	\$0.00	0	0.0	\$0.00
BRAIN INJURY WAIVER	\$0.00	0	\$0.00	0	0.0	\$0.00
REHAB AND SPECIALTY SERVICES	¢EE 797 EC	256 *	\$217.92	12 425	19.6	\$4.49
AUDIOLOGY SERVICES	\$55,787.56 \$2,153.13	9	\$239.24	<u>12,435</u> 30	48.6	\$71.77
OPTOMETRIC SERVICES	\$1,928.52	29	\$66.50	85	2.9	\$22.69
DURABLE MEDICAL EQUIPMENT	\$17,476.22	172	\$101.61	11,396	66.3	\$1.53
AMBULANCE SERVICES	\$9,121.34	43	\$212.12	701	16.3	\$13.01
REHABILITATION CENTER	\$59.23	1	\$59.23	12	12.0	\$4.94
HOSPICE	\$22,536.31	5	\$4,507.26	141	28.2	\$159.83
NON-EMERGENCY TRANS	\$0.00	0	\$0.00	0	0.0	\$0.00
NON-PARTICIPATING PROV	\$0.00	0	\$0.00	0	0.0	\$0.00
COMPREHENSIVE DAY REHAB	\$0.00	0	\$0.00	0	0.0	\$0.00
DISEASE MANAGEMENT	\$2,512.81	11	\$228.44	70	6.4	\$35.90
BUY-IN PREMIUMS	\$0.00	0 **	\$0.00	0	0.0	\$0.00
PART-A	\$0.00	0	\$0.00	0	0.0	\$0.00
PART-B	\$0.00	0	\$0.00	0	0.0	\$0.00
MENTAL HEALTH SERVICES	\$95,612.42	69 *	\$1,385.69	1,468	21.3	\$65.13
PRIVATE HOME ICF/ID	\$0.00	0	\$0.00	0	0.0	\$0.00
ID/DD WAIVER	\$0.00	0	\$0.00	0	0.0	\$0.00
PSYCH REHAB-PRIVATE	\$0.00	0	\$0.00	0	0.0	\$0.00
CSTAR - PRIVATE	\$0.00	0	\$0.00	0	0.0	\$0.00
TARGETED CASE MANAGEMENT	\$2,082.24	11	\$189.29	241	21.9	\$8.64
COMMUNITY SUPPORT WAIVER	\$7,168.11	1	\$7,168.11	960	960.0	\$7.47
CERT COMM BEHAV HLTH CLINC PRIVATE PSYCH CARE UNDER AGE 22	\$86,362.07 \$0.00	58 0	\$1,489.00 \$0.00	267	4.6	\$323.45 \$0.00
STATE INSTITUTIONS	\$25.92	1 *	\$25.92	3	3.0	\$8.64
ICF/INTELLECTUAL DISABILITIES	\$0.00	0	\$0.00	0	0.0	\$0.00
MENTAL HOSPITAL	\$0.00	0	\$0.00	0	0.0	\$0.00
PSYCH CARE UNDER AGE 22	\$0.00	0	\$0.00	0	0.0	\$0.00
PSYCH REHAB-PUBLIC	\$0.00	0	\$0.00	0	0.0	\$0.00
CSTAR - PUBLIC	\$0.00 \$25.92	0	\$0.00	0	0.0	\$0.00 \$2.64
TARGETED CASE MANAGEMENT FSD CASE MANAGEMENT	\$25.92	0	\$25.92 \$0.00	3 0	3.0 0.0	\$8.64 \$0.00
EPSDT SERVICES	\$1.119.27	6 *	\$186.55	365	60.8	\$3.07
EPSDT SERVICES EPSDT SCREENINGS	\$1,119.27	0	\$0.00	0	0.0	\$0.00
EPSDT REFERRAL SERVICES	\$1,119.27	6	\$186.55	365	60.8	\$3.07
EPSDT TARGETED CASE MGMT	\$0.00	0	\$0.00	0	0.0	\$0.00
MANAGED CARE PREMIUMS	\$0.00	0 *	\$0.00	0	0.0	\$0.00
TOTAL	\$1,988,138.57	1,550 *	\$1,282.67	0	0.0	\$0.00
	\$1,900,138.57	, UCC, L	۶1,202.07	U	0.0	ŞU.UU

* Unduplicated total. ** Recipients are not added to the total.

ELIGIBILITY CATEGORY: FOSTER CARE NUMBER OF ELIGIBLES ENROLLED ON 09/30/24: 23,497

NURSING FACILITIES	EXPENDITURES \$0.00	RECIPIENTS 0 *	COST PER RECIPIENT \$0.00	UNITS OF SERVICE 0	UNITS PER RECIPIENT 0.0	COST PER SERVICE \$0.00
	¢204 207 72	FOF *	6502.24	2 210	2.0	¢422.67
HOSPITALS INPATIENT	\$294,397.72 \$177,950.29	<u> </u>	\$503.24 \$13,688.48	2,219	3.8	<u>\$132.67</u> \$1,280.22
OUTPATIENT	\$116,447.43	580	\$200.77	2,080	3.6	\$1,280.22
DENTAL SERVICES	\$10,171.72	41 *	\$248.09	152	3.7	\$66.92
PHARMACY	\$2,453,332.60	8,434 *	\$290.89	19,921	2.4	\$123.15
PART D - COPAYS	\$12.00	2 *	\$6.00	6	3.0	\$2.00
PHYSICIAN RELATED	\$88,357.08	629 *	\$140.47	2,624	4.2	\$33.67
PHYSICIAN	\$116.05	5	\$23.21	5	1.0	\$23.21
CLINIC	\$22,259.69	113	\$196.99	1,822	16.1	\$12.22
FAMILY PLANNING	\$25,929.52	352	\$73.66	330	0.9	\$78.57
X-RAY AND LAB	\$1,604.75	25	\$64.19	69	2.8	\$23.26
NURSE PRACTITIONER	\$0.00	0	\$0.00	0	0.0	\$0.00
PODIATRY	\$485.91	3	\$161.97	5	1.7	\$97.18
CRNA SERVICES	\$0.00	0	\$0.00	0	0.0	\$0.00
RURAL HEALTH CLINICS	\$11,439.30	65	\$175.99	75	1.1	\$152.52
CASE MANAGEMENT	\$0.00	0	\$0.00	0	0.0	\$0.00
FED QUALIFIED HEALTH CARE	\$21,008.50	91	\$230.86	259	2.9	\$81.11
PSYCHOLOGIST SERVICES	\$5,513.36	15	\$367.56	59	3.9	\$93.45
IN-HOME SERVICES	\$0.00	0 *	\$0.00	0	0.0	\$0.00
HOME HEALTH SERVICES	\$0.00	0	\$0.00	0	0.0	\$0.00
ADULT DAY HEALTH CARE	\$0.00	0	\$0.00	0	0.0	\$0.00
AGED AND DISABLED WAIVER	\$0.00	0	\$0.00	0	0.0	\$0.00
PERSONAL CARE	\$0.00	0	\$0.00	0	0.0	\$0.00
	\$0.00	0	\$0.00	0	0.0	\$0.00
PHYSICAL DISABLED WAIVER	\$0.00	0	\$0.00	0	0.0	\$0.00
INDEPENDENT LIVING WAIVER FAMILY CARE GIVING WAIVER	\$0.00 \$0.00	0 0	\$0.00 \$0.00	0	0.0	\$0.00 \$0.00
BRAIN INJURY WAIVER	\$0.00	0	\$0.00	0	0.0	\$0.00
	¢c2.c00.c4	25 502 *	60 AF	20 774		ć2.40
REHAB AND SPECIALTY SERVICES AUDIOLOGY SERVICES	\$62,608.64 \$154.74	<u>25,583</u> * 4	\$2.45 \$38.69	28,774	1.1	<u>\$2.18</u> \$30.95
OPTOMETRIC SERVICES	\$3,490.28	27	\$129.27	77	2.9	\$45.33
DURABLE MEDICAL EQUIPMENT	\$34,495.19	38	\$907.77	540	14.2	\$63.88
AMBULANCE SERVICES	\$5,084.72	5	\$1,016.94	220	44.0	\$23.11
REHABILITATION CENTER	\$3,302.36	2	\$1,651.18	95	47.5	\$34.76
HOSPICE	\$4,770.59	1	\$4,770.59	31	31.0	\$153.89
NON-EMERGENCY TRANS	\$6,038.06	25,581	\$0.24	27,669	1.1	\$0.22
NON-PARTICIPATING PROV	\$0.00	0	\$0.00	0	0.0	\$0.00
COMPREHENSIVE DAY REHAB	\$0.00	0	\$0.00	0	0.0	\$0.00
DISEASE MANAGEMENT	\$5,272.70		\$85.04	137	2.2	\$38.49
BUY-IN PREMIUMS	\$0.00	0 **	\$0.00	0	0.0	\$0.00
PART-A	\$0.00	0	\$0.00	0	0.0	\$0.00
PART-B	\$0.00	0	\$0.00	0	0.0	\$0.00
MENTAL HEALTH SERVICES	\$2,780,938.72	1,991 *	\$1,396.75	94,915	47.7	\$29.30
PRIVATE HOME ICF/ID	\$0.00	0	\$0.00	0	0.0	\$0.00
ID/DD WAIVER PSYCH REHAB-PRIVATE	\$197,254.92 \$5,611.13	38	\$5,190.92 \$2.805.57	7,902	208.0	\$24.96 \$63.76
CSTAR - PRIVATE	\$32,199.19	19	\$1,694.69	298	15.7	\$108.05
TARGETED CASE MANAGEMENT	\$154,846.08	532	\$291.06	17,922	33.7	\$108.05
COMMUNITY SUPPORT WAIVER	\$510,928.33	107	\$4,775.03	62,957	588.4	\$8.12
CERT COMM BEHAV HLTH CLINC	\$1,798,065.03	1,470	\$1,223.17	5,574	3.8	\$322.58
PRIVATE PSYCH CARE UNDER AGE 22	\$82,034.04	2	\$41,017.02	174	87.0	\$471.46
STATE INSTITUTIONS	\$370,341.07	161 *	\$2,300.26	4,098	25.5	\$90.37
ICF/INTELLECTUAL DISABILITIES	\$0.00	0	\$0.00	4,098	0.0	\$0.00
MENTAL HOSPITAL	\$0.00	0	\$0.00	0	0.0	\$0.00
PSYCH CARE UNDER AGE 22	\$0.00	0	\$0.00	0	0.0	\$0.00
PSYCH REHAB-PUBLIC	\$0.00	0	\$0.00	0	0.0	\$0.00
CSTAR - PUBLIC	\$0.00	0	\$0.00	0	0.0	\$0.00
TARGETED CASE MANAGEMENT FSD CASE MANAGEMENT	\$31,648.32 \$338,692.75	<u>150</u> 11	\$210.99 \$30,790.25	3,663 435	24.4 39.6	\$8.64 \$778.60
	\$330,032.75	<u> </u>	\$30,790.25	433	0.65	\$778.00
EPSDT SERVICES	\$944,089.32	746 *	\$1,265.54	85,167	114.2	\$11.09
EPSDT SCREENINGS	\$124,041.89	83	\$1,494.48	7,804	94.0	\$15.89
EPSDT REFERRAL SERVICES EPSDT TARGETED CASE MGMT	\$820,047.43 \$0.00	<u> </u>	\$1,176.54 \$0.00	77,363 0	<u> </u>	\$10.60 \$0.00
MANAGED CARE PREMIUMS	\$17,827,839.04	24,508 *	\$727.43	0	0.0	\$0.00
TOTAL	\$24,832,087.91	25,764 *	\$963.83	0	0.0	\$0.00

ELIGIBILITY CATEGORY: CHILD WELFARE SERVICES NUMBER OF ELIGIBLES ENROLLED ON 09/30/24: 206

	EXPENDITURES	RECIPIENTS	COST PER RECIPIENT	UNITS OF SERVICE	UNITS PER RECIPIENT	COST PER SERVICE
NURSING FACILITIES	\$0.00	0 *	\$0.00	0	0.0	\$0.00
HOSPITALS	\$36,036.62	13 *	\$2,772.05	76	5.9	\$474.17
INPATIENT	\$34,453.44	1	\$34,453.44	42	42.0	\$820.32
OUTPATIENT	\$1,583.18	12	\$131.93	34	2.8	\$46.56
DENTAL SERVICES	\$0.00	0 *	\$0.00	0	0.0	\$0.00
PHARMACY	\$8,144.24	73 *	\$111.56	173	2.4	\$47.08
PART D - COPAYS	\$0.00	0 *	\$0.00	0	0.0	\$0.00
						·····
PHYSICIAN RELATED	\$980.01	8 *	\$122.50	32	4.0	\$30.63
PHYSICIAN	\$0.00	0	\$0.00	0	0.0	\$0.00
CLINIC FAMILY PLANNING	\$786.59 \$99.31	<u> </u>	\$393.30	22	11.0	\$35.75 \$19.86
X-RAY AND LAB	\$99.31	0	\$19.86 \$0.00	<u> </u>	<u> </u>	\$19.86 \$0.00
NURSE PRACTITIONER	\$0.00	0	\$0.00	0	0.0	\$0.00
PODIATRY	\$0.00	0	\$0.00	0	0.0	\$0.00
CRNA SERVICES	\$0.00	0	\$0.00	0	0.0	\$0.00
RURAL HEALTH CLINICS	\$0.00	0	\$0.00	0	0.0	\$0.00
CASE MANAGEMENT	\$0.00	0	\$0.00	0	0.0	\$0.00
FED QUALIFIED HEALTH CARE	\$1.95	1	\$1.95	1	1.0	\$1.95
PSYCHOLOGIST SERVICES	\$92.16	1	\$92.16	4	4.0	\$23.04
IN-HOME SERVICES	\$0.00	0 *	\$0.00	0	0.0	\$0.00
HOME HEALTH SERVICES	\$0.00	0	\$0.00	0	0.0	\$0.00
ADULT DAY HEALTH CARE	\$0.00	0	\$0.00	0	0.0	\$0.00
AGED AND DISABLED WAIVER	\$0.00	0	\$0.00	0	0.0	\$0.00
PERSONAL CARE	\$0.00	0	\$0.00	0	0.0	\$0.00
AIDS WAIVER	\$0.00	0	\$0.00	0	0.0	\$0.00
PHYSICAL DISABLED WAIVER	\$0.00	0	\$0.00	0	0.0	\$0.00
INDEPENDENT LIVING WAIVER	\$0.00	0	\$0.00	0	0.0	\$0.00
FAMILY CARE GIVING WAIVER	\$0.00	0	\$0.00	0	0.0	\$0.00
BRAIN INJURY WAIVER	\$0.00	0	\$0.00	0	0.0	\$0.00
REHAB AND SPECIALTY SERVICES	\$0.00	0 *	\$0.00	0	0.0	\$0.00
AUDIOLOGY SERVICES	\$0.00	0	\$0.00	0	0.0	\$0.00
OPTOMETRIC SERVICES	\$0.00	0	\$0.00	0	0.0	\$0.00
DURABLE MEDICAL EQUIPMENT	\$0.00	0	\$0.00	0	0.0	\$0.00
AMBULANCE SERVICES	\$0.00	0	\$0.00	0	0.0	\$0.00
REHABILITATION CENTER	\$0.00	0	\$0.00	0	0.0	\$0.00
HOSPICE	\$0.00	0	\$0.00	0	0.0	\$0.00
NON-EMERGENCY TRANS	\$0.00	0	\$0.00	0	0.0	\$0.00
NON-PARTICIPATING PROV	\$0.00	0	\$0.00	0	0.0	\$0.00
COMPREHENSIVE DAY REHAB	\$0.00	0	\$0.00	0	0.0	\$0.00
DISEASE MANAGEMENT	\$0.00	0	\$0.00	0	0.0	\$0.00
BUY-IN PREMIUMS	\$0.00	0 **	\$0.00	0	0.0	\$0.00
PART-A	\$0.00	0	\$0.00	0	0.0	\$0.00
PART-B	\$0.00	0	\$0.00	0	0.0	\$0.00
MENTAL HEALTH SERVICES	\$17,743.78	15 *	\$1,182.92	874	58.3	\$20.30
PRIVATE HOME ICF/ID	\$0.00	0	\$0.00	0	0.0	\$0.00
	\$0.00 \$0.00	0	\$0.00	0	0.0	\$0.00
PSYCH REHAB-PRIVATE	\$0.00 \$0.00	0	\$0.00	0	0.0	\$0.00 \$0.00
TARGETED CASE MANAGEMENT	\$0.00 \$466.56	0	\$0.00 \$466.56	0	0.0	\$0.00 \$8.64
COMMUNITY SUPPORT WAIVER	\$6,356.74	2	\$3,178.37	788	394.0	\$8.04
CERT COMM BEHAV HLTH CLINC	\$10,920.48	14	\$780.03	32	2.3	\$341.27
PRIVATE PSYCH CARE UNDER AGE 22	\$0.00	0	\$0.00	0	0.0	\$0.00
STATE INSTITUTIONS	\$5,028.26	2 *	\$2,514.13	22	11.0	\$228.56
ICF/INTELLECTUAL DISABILITIES	\$0.00	Ō	\$0.00	0	0.0	\$0.00
MENTAL HOSPITAL	\$0.00	0	\$0.00	0	0.0	\$0.00
PSYCH CARE UNDER AGE 22	\$0.00	0	\$0.00	0	0.0	\$0.00
PSYCH REHAB-PUBLIC	\$0.00	0	\$0.00	0	0.0	\$0.00
CSTAR - PUBLIC	\$0.00	0	\$0.00	0	0.0	\$0.00
TARGETED CASE MANAGEMENT FSD CASE MANAGEMENT	\$0.00 \$5,028.26	0	\$0.00 \$2,514.13	0	0.0	\$0.00 \$228.56
EPSDT SERVICES EPSDT SCREENINGS	\$4,900.68 \$0.00	<u> 4 * </u>	\$1,225.17 \$0.00	767	<u> 191.8 </u>	<u>\$6.39</u> \$0.00
EPSDT REFERRAL SERVICES	\$4,900.68	4	\$1,225.17	767	191.8	\$6.39
EPSDT TARGETED CASE MGMT	\$0.00	0	\$0.00	0	0.0	\$0.00
MANAGED CARE PREMIUMS	\$277,144.57	403 *	\$687.70	0	0.0	\$0.00
TOTAL		AD1 *	6021 20	0	0.0	ć0.00
	\$349,978.16	421 *	\$831.30	0	0.0	\$0.00

* Unduplicated total. ** Recipients are not added to the total.

ELIGIBILITY CATEGORY: TITLE XIX - HDN NUMBER OF ELIGIBLES ENROLLED ON 09/30/24: 12,793

	EXPENDITURES	RECIPIENTS	COST PER RECIPIENT	UNITS OF SERVICE	UNITS PER RECIPIENT	COST PER SERVICE
NURSING FACILITIES	\$2,763.90	1 *	\$2,763.90	1	1.0	\$2,763.90
HOSPITALS	\$1,003,735.49	604 *	\$1,661.81	2.523	4.2	\$397.83
INPATIENT	\$918,106.77	35	\$26,231.62	439	12.5	\$2,091.36
OUTPATIENT	\$85,628.72	579	\$147.89	2,084	3.6	\$41.09
DENTAL SERVICES	\$2,229.40	10 *	\$222.94	43	4.3	\$51.85
PHARMACY	\$1,472,965.98	5,587 *	\$263.64	16,424	2.9	\$89.68
PART D - COPAYS	\$39.49	8 *	\$4.94	72	9.0	\$0.55
PHYSICIAN RELATED	\$102,424.52	575 *	\$178.13	2,473	4.3	\$41.42
PHYSICIAN CLINIC	\$8,434.64 \$54,538.84	<u> </u>	\$2,811.55 \$419.53	1,865	2.3	\$1,204.95 \$29.24
FAMILY PLANNING	\$19,388.26	341	\$56.86	322	0.9	\$60.21
X-RAY AND LAB	\$4,962.35	33	\$150.37	90	2.7	\$55.14
NURSE PRACTITIONER	\$0.00	0	\$0.00	0	0.0	\$0.00
PODIATRY	\$44.41	1	\$44.41	2	2.0	\$22.21
CRNA SERVICES	\$0.00	0	\$0.00	0	0.0	\$0.00
RURAL HEALTH CLINICS	\$5,433.14	34	\$159.80	48	1.4	\$113.19
CASE MANAGEMENT	\$0.00	0	\$0.00 \$140 F1	0	0.0	\$0.00
FED QUALIFIED HEALTH CARE PSYCHOLOGIST SERVICES	\$8,430.32 \$1,192.56	<u> </u>	\$140.51 \$238.51	124 15	2.1	\$67.99 \$79.50
	21,125,20	Э	3230.31	CT	3.0	379.30
IN-HOME SERVICES	\$0.00	0 *	\$0.00	0	0.0	\$0.00
HOME HEALTH SERVICES	\$0.00	0	\$0.00	0	0.0	\$0.00
ADULT DAY HEALTH CARE	\$0.00	0	\$0.00	0	0.0	\$0.00
AGED AND DISABLED WAIVER	\$0.00	0	\$0.00	0	0.0	\$0.00
PERSONAL CARE	\$0.00	0	\$0.00	0	0.0	\$0.00
AIDS WAIVER	\$0.00	0	\$0.00	0	0.0	\$0.00
PHYSICAL DISABLED WAIVER	\$0.00	0	\$0.00	0	0.0	\$0.00
INDEPENDENT LIVING WAIVER FAMILY CARE GIVING WAIVER	\$0.00 \$0.00	<u> </u>	\$0.00 \$0.00	0	0.0	\$0.00 \$0.00
BRAIN INJURY WAIVER	\$0.00	0	\$0.00	0	0.0	\$0.00
			4			
	\$19,704.63	<u>18,157 *</u> 7	\$1.09 \$27.77	20,510	1.1	\$0.96
AUDIOLOGY SERVICES OPTOMETRIC SERVICES	\$194.38 \$586.50	7	\$83.79	8	1.1	\$24.30 \$41.89
DURABLE MEDICAL EQUIPMENT	\$10,297.16	22	\$468.05	175	8.0	\$58.84
AMBULANCE SERVICES	\$2,332.85	6	\$388.81	216	36.0	\$10.80
REHABILITATION CENTER	\$0.00	0	\$0.00	0	0.0	\$0.00
HOSPICE	\$0.00	0	\$0.00	0	0.0	\$0.00
NON-EMERGENCY TRANS	\$4,014.40	18,147	\$0.22	20,038	1.1	\$0.20
NON-PARTICIPATING PROV	\$0.00	0	\$0.00	0	0.0	\$0.00
	\$0.00	0	\$0.00	0	0.0	\$0.00
DISEASE MANAGEMENT	\$2,279.34	21	\$108.54	59	2.8	\$38.63
BUY-IN PREMIUMS	\$0.00	0 **	\$0.00	0	0.0	\$0.00
PART-A	\$0.00	0	\$0.00	0	0.0	\$0.00
PART-B	\$0.00	0	\$0.00	0	0.0	\$0.00
MENTAL HEALTH SERVICES	\$3,911,444.04	1,886 *	\$2,073.94	95,265	50.5	\$41.06
PRIVATE HOME ICF/ID	\$0.00	0	\$0.00	0	0.0	\$0.00
ID/DD WAIVER	\$1,831,091.78	124	\$14,766.87	35,091	283.0	\$52.18
PSYCH REHAB-PRIVATE	\$2,802.00	2	\$1,401.00	265	132.5	\$10.57
CSTAR - PRIVATE	\$104,417.72	41	\$2,546.77	579	14.1	\$180.34
	\$234,550.08 \$253,214.44	669	\$350.60	27,147	40.6	\$8.64
COMMUNITY SUPPORT WAIVER CERT COMM BEHAV HLTH CLINC	\$1,485,368.02	<u> </u>	\$3,723.74 \$1,237.81	27,589	405.7	<u>\$9.18</u> \$323.33
PRIVATE PSYCH CARE UNDER AGE 22	\$0.00	1,200	\$0.00	4,594 0	0.0	\$0.00
STATE INSTITUTIONS	\$7,297,374.24	477 *	\$15,298.48	16,417	34.4	\$444.50
ICF/INTELLECTUAL DISABILITIES	\$0.00	0	\$0.00	0	0.0	\$0.00
MENTAL HOSPITAL PSYCH CARE UNDER AGE 22	\$0.00 \$80,269.85	0 1	\$0.00 \$80,269.85	0	0.0	\$0.00 \$2,589.35
PSYCH REHAB-PUBLIC	\$80,269.85	0	\$80,269.85	0	0.0	\$2,589.35
CSTAR - PUBLIC	\$0.00	0	\$0.00	0	0.0	\$0.00
TARGETED CASE MANAGEMENT	\$37,869.12	150	\$252.46	4,383	29.2	\$8.64
FSD CASE MANAGEMENT	\$7,179,235.27	348	\$20,629.99	12,003	34.5	\$598.12
EPSDT SERVICES	\$495,084.16	435 *	\$1,138.12	50,024	115.0	\$9.90
EPSDT SCREENINGS	\$117,358.28	59	\$1,989.12	6,961	118.0	\$16.86
EPSDT REFERRAL SERVICES EPSDT TARGETED CASE MGMT	\$377,725.88	3880	\$973.52 \$0.00	43,063	<u> </u>	<u>\$8.77</u> \$0.00
				-		
MANAGED CARE PREMIUMS	\$12,919,378.49	17,899 *	\$721.79	0	0.0	\$0.00
			\$1,451.19	0	0.0	\$0.00

ELIGIBILITY CATEGORY: QUALIFIED MEDICARE BENEFICIARY (QMB) NUMBER OF ELIGIBLES ENROLLED ON 09/30/24: 17,001

	EXPENDITURES	RECIPIENTS	COST PER RECIPIENT	UNITS OF SERVICE	UNITS PER RECIPIENT	COST PER SERVICE
NURSING FACILITIES	\$1,705.12	14 *	\$121.79	237	16.9	\$7.19
HOSPITALS	\$157.386.38	989 *	\$159.14	11.906	12.0	\$13.22
INPATIENT	\$0.00	0	\$0.00	0	0.0	\$0.00
OUTPATIENT	\$157,386.38	989	\$159.14	11,906	12.0	\$13.22
DENTAL SERVICES	\$3,719.81	20 *	\$185.99	54	2.7	\$68.89
PHARMACY	\$24.58	4 *	\$6.15	977	244.3	\$0.03
PART D - COPAYS	\$2,264.66	535 *	\$4.23	2,640	4.9	\$0.86
PHYSICIAN RELATED	\$147,554.47	1,803 *	\$81.84	17,454	9.7	\$8.45
PHYSICIAN CLINIC	\$1,324.62 \$116,496.75	<u> </u>	\$57.59 \$81.98	<u> </u>	<u> </u>	\$5.02 \$7.33
FAMILY PLANNING	\$0.00	0	\$0.00	13,897	0.0	\$0.00
X-RAY AND LAB	\$1,518.27	38	\$39.95	361	9.5	\$4.21
NURSE PRACTITIONER	\$21.30	1	\$21.30	1	1.0	\$21.30
PODIATRY	\$2,194.04	75	\$29.25	143	1.9	\$15.34
CRNA SERVICES	\$0.00	0	\$0.00	0	0.0	\$0.00
RURAL HEALTH CLINICS	\$18,557.37	318	\$58.36	548	1.7	\$33.86
CASE MANAGEMENT FED QUALIFIED HEALTH CARE	\$0.00 \$6,472.92	<u> </u>	\$0.00 \$70.36	201	0.0	\$0.00 \$32.20
PSYCHOLOGIST SERVICES	\$969.20	22	\$44.05	201 39	2.2 1.8	\$32.20 \$24.85
	ćo. 00	~ +	60.00		0.0	40 cc
IN-HOME SERVICES	\$0.00 \$0.00	0 *	\$0.00 \$0.00	0	0.0	\$0.00 \$0.00
ADULT DAY HEALTH CARE	\$0.00	0	\$0.00	0	0.0	\$0.00 \$0.00
AGED AND DISABLED WAIVER	\$0.00	0	\$0.00	0	0.0	\$0.00
PERSONAL CARE	\$0.00	0	\$0.00	0	0.0	\$0.00
AIDS WAIVER	\$0.00	0	\$0.00	0	0.0	\$0.00
PHYSICAL DISABLED WAIVER	\$0.00	0	\$0.00	0	0.0	\$0.00
INDEPENDENT LIVING WAIVER	\$0.00	0	\$0.00	0	0.0	\$0.00
FAMILY CARE GIVING WAIVER BRAIN INJURY WAIVER	\$0.00 \$0.00	0	\$0.00 \$0.00	0	0.0	\$0.00 \$0.00
			<i>\$0.00</i>		0.0	<i>\$0.00</i>
REHAB AND SPECIALTY SERVICES	\$41,107.58	415 *	\$99.05	29,159	70.3	\$1.41
AUDIOLOGY SERVICES	\$85.33	4	\$21.33	15	3.8	\$5.69
	\$1,051.79	27	\$38.96	39	1.4	\$26.97
DURABLE MEDICAL EQUIPMENT AMBULANCE SERVICES	\$20,778.31 \$19.067.22	<u> </u>	\$67.68 \$209.53	27,533	89.7	\$0.75 \$12.28
REHABILITATION CENTER	\$19,067.22 \$64.77	1	\$64.77	<u>1,553</u> 14	<u> </u>	\$12.28
HOSPICE	\$0.00	0	\$0.00	0	0.0	\$0.00
NON-EMERGENCY TRANS	\$0.00	0	\$0.00	0	0.0	\$0.00
NON-PARTICIPATING PROV	\$0.00	0	\$0.00	0	0.0	\$0.00
COMPREHENSIVE DAY REHAB	\$0.00	0	\$0.00	0	0.0	\$0.00
DISEASE MANAGEMENT	\$60.16	2	\$30.08		2.5	\$12.03
BUY-IN PREMIUMS	\$2,422,513.90	13,144 **	\$184.31	0	0.0	\$0.00
PART-A	\$16,160.00	25	\$646.40	0	0.0	\$0.00
PART-B	\$2,406,353.90	13,119	\$183.43	0	0.0	\$0.00
MENTAL HEALTH SERVICES	\$637,766.76	618 *	\$1.031.99	2,021	3.3	\$315.57
PRIVATE HOME ICF/ID	\$0.00	0	\$0.00	0	0.0	\$0.00
ID/DD WAIVER	\$0.00	0	\$0.00	0	0.0	\$0.00
PSYCH REHAB-PRIVATE	\$0.00	0	\$0.00	0	0.0	\$0.00
CSTAR - PRIVATE	\$0.00	0	\$0.00	0	0.0	\$0.00
TARGETED CASE MANAGEMENT COMMUNITY SUPPORT WAIVER	\$0.00 \$0.00	0	\$0.00 \$0.00	0	0.0	\$0.00 \$0.00
CERT COMM BEHAV HLTH CLINC	\$637,766.76	618	\$1,031.99	2,021	3.3	\$315.57
PRIVATE PSYCH CARE UNDER AGE 22	\$0.00	0	\$0.00	0	0.0	\$0.00
	<u> </u>	^ *	<u> </u>			<u> </u>
	\$0.00 \$0.00	0 *	\$0.00 \$0.00	0	0.0	\$0.00
ICF/INTELLECTUAL DISABILITIES MENTAL HOSPITAL	\$0.00 \$0.00	0	\$0.00	0	0.0	\$0.00 \$0.00
PSYCH CARE UNDER AGE 22	\$0.00	0	\$0.00	0	0.0	\$0.00
PSYCH REHAB-PUBLIC	\$0.00	0	\$0.00	0	0.0	\$0.00
CSTAR - PUBLIC	\$0.00	0	\$0.00	0	0.0	\$0.00
TARGETED CASE MANAGEMENT FSD CASE MANAGEMENT	\$0.00 \$0.00	0	\$0.00 \$0.00	0	0.0	\$0.00 \$0.00
				<u> </u>	0.0	ŞU.UU
EPSDT SERVICES	\$840.60	11 *	\$76.42	107	9.7	\$7.86
EPSDT SCREENINGS	\$0.00	0	\$0.00	0	0.0	\$0.00
EPSDT REFERRAL SERVICES EPSDT TARGETED CASE MGMT	\$840.60 \$0.00	<u> </u>	\$76.42 \$0.00	<u> 107 </u> 0	<u>9.7</u> 0.0	\$7.86 \$0.00
MANAGED CARE PREMIUMS	\$0.00	0 *	\$0.00	0	0.0	\$0.00
TOTAL	\$3,414,883.86	3,193 *	\$1,069.49	0	0.0	\$0.00

* Unduplicated total. ** Recipients are not added to the total.

ELIGIBILITY CATEGORY: DYS - GENERAL REVENUE NUMBER OF ELIGIBLES ENROLLED ON 09/30/24: 112

NURSING FACILITIES	EXPENDITURES \$0.00	RECIPIENTS 0 *	COST PER RECIPIENT \$0.00	UNITS OF SERVICE 0	UNITS PER RECIPIENT 0.0	COST PER SERVICE \$0.00
HOSPITALS	\$1,090.26	5 *	\$218.05	16	3.2	\$68.14
INPATIENT	\$0.00	0	\$0.00	0	0.0	\$0.00
OUTPATIENT	\$1,090.26	5	\$218.05	16	3.2	\$68.14
DENTAL SERVICES	\$0.00	0 *	\$0.00	0	0.0	\$0.00
PHARMACY	\$91,546.61	69 *	\$1,326.76	175	2.5	\$523.12
PART D - COPAYS	\$0.00	0 *	\$0.00	0	0.0	\$0.00
PHYSICIAN RELATED	\$1,375.74	4 *	\$343.94	17	4.3	\$80.93
PHYSICIAN	\$0.00	0	\$0.00	0	0.0	\$0.00
CLINIC	\$412.74	1	\$412.74	7	7.0	\$58.96
FAMILY PLANNING	\$16.04	1	\$16.04	1	1.0	\$16.04
X-RAY AND LAB	\$226.60	1	\$226.60	5	5.0	\$45.32
NURSE PRACTITIONER	\$0.00	0	\$0.00	0	0.0	\$0.00
PODIATRY	\$0.00	0	\$0.00	0	0.0	\$0.00
CRNA SERVICES	\$0.00	0	\$0.00	0	0.0	\$0.00
RURAL HEALTH CLINICS	\$0.00	0	\$0.00	0	0.0	\$0.00
CASE MANAGEMENT FED QUALIFIED HEALTH CARE	\$0.00 \$720.26	0	\$0.00 \$260.18	0	0.0	\$0.00 \$180.00
PSYCHOLOGIST SERVICES	\$720.36 \$0.00	0	\$360.18 \$0.00	4	0.0	\$180.09 \$0.00
	¢0.00	0 *	¢0.00	0	0.0	¢0.00
IN-HOME SERVICES	\$0.00 \$0.00	0 *	\$0.00 \$0.00	0	0.0	\$0.00 \$0.00
ADULT DAY HEALTH CARE	\$0.00	0	\$0.00	0	0.0	\$0.00
AGED AND DISABLED WAIVER	\$0.00	0	\$0.00	0	0.0	\$0.00
PERSONAL CARE	\$0.00	0	\$0.00	0	0.0	\$0.00
AIDS WAIVER	\$0.00	0	\$0.00	0	0.0	\$0.00
PHYSICAL DISABLED WAIVER	\$0.00	0	\$0.00	0	0.0	\$0.00
INDEPENDENT LIVING WAIVER	\$0.00	0	\$0.00	0	0.0	\$0.00
FAMILY CARE GIVING WAIVER	\$0.00	0	\$0.00	0	0.0	\$0.00
BRAIN INJURY WAIVER	\$0.00	0	\$0.00	0	0.0	\$0.00
REHAB AND SPECIALTY SERVICES	\$0.00	0 *	\$0.00	0	0.0	\$0.00
AUDIOLOGY SERVICES	\$0.00	0	\$0.00	0	0.0	\$0.00
	\$0.00	0	\$0.00	0	0.0	\$0.00
	\$0.00	0	\$0.00	0	0.0	\$0.00
AMBULANCE SERVICES REHABILITATION CENTER	\$0.00 \$0.00	0	\$0.00 \$0.00	0	0.0	\$0.00 \$0.00
HOSPICE	\$0.00	0	\$0.00	0	0.0	\$0.00
NON-EMERGENCY TRANS	\$0.00	0	\$0.00	0	0.0	\$0.00
NON-PARTICIPATING PROV	\$0.00	0	\$0.00	0	0.0	\$0.00
COMPREHENSIVE DAY REHAB	\$0.00	0	\$0.00	0	0.0	\$0.00
DISEASE MANAGEMENT	\$0.00	0	\$0.00	0	0.0	\$0.00
BUY-IN PREMIUMS	\$0.00	0 **	\$0.00	0	0.0	\$0.00
PART-A	\$0.00	0	\$0.00	0	0.0	\$0.00
PART-B	\$0.00	0	\$0.00	0	0.0	\$0.00
MENTAL HEALTH SERVICES	\$6,417.16	2 *	\$3,208.58	28	14.0	\$229.18
PRIVATE HOME ICF/ID	\$0.00	0	\$0.00	0	0.0	\$0.00
ID/DD WAIVER	\$0.00	0	\$0.00	0	0.0	\$0.00
PSYCH REHAB-PRIVATE	\$0.00	0	\$0.00	0	0.0	\$0.00
CSTAR - PRIVATE TARGETED CASE MANAGEMENT	\$455.91 \$0.00	<u> </u>	\$455.91 \$0.00	9	9.0	\$50.66 \$0.00
COMMUNITY SUPPORT WAIVER	\$0.00	0	\$0.00	0	0.0	\$0.00
CERT COMM BEHAV HLTH CLINC	\$5,961.25	1	\$5,961.25	19	19.0	\$313.75
PRIVATE PSYCH CARE UNDER AGE 22	\$0.00	0	\$0.00	0	0.0	\$0.00
STATE INSTITUTIONS	\$0.00	0 *	\$0.00	0	0.0	\$0.00
ICF/INTELLECTUAL DISABILITIES	\$0.00	0	\$0.00	0	0.0	\$0.00
MENTAL HOSPITAL	\$0.00	0	\$0.00	0	0.0	\$0.00
PSYCH CARE UNDER AGE 22	\$0.00	0	\$0.00	0	0.0	\$0.00
PSYCH REHAB-PUBLIC	\$0.00	0	\$0.00	0	0.0	\$0.00
CSTAR - PUBLIC	\$0.00	0	\$0.00	0	0.0	\$0.00
TARGETED CASE MANAGEMENT FSD CASE MANAGEMENT	\$0.00 \$0.00	0 0	\$0.00 \$0.00	0 0	0.0 0.0	\$0.00 \$0.00
EPSDT SERVICES	\$392.19	8 *	\$49.02	9	1.1	\$43.58
EPSDT SCREENINGS	\$0.00	0	\$0.00	0	0.0	\$0.00
EPSDT REFERRAL SERVICES	\$392.19	8	\$49.02	9	1.1	\$43.58
EPSDT TARGETED CASE MGMT	\$0.00	0	\$0.00	0	0.0	\$0.00
MANAGED CARE PREMIUMS	\$95,445.62	130 *	\$734.20	0	0.0	\$0.00
TOTAL	\$196,267.58	137 *	\$1,432.61	0	0.0	\$0.00
				<u>v</u> .	0.01	20.00

ELIGIBILITY CATEGORY: MO HEALTHNET FOR PREGNANT WOMEN (POVERTY) NUMBER OF ELIGIBLES ENROLLED ON 09/30/24: 18,250

	EXPENDITURES	RECIPIENTS	COST PER RECIPIENT	UNITS OF SERVICE	UNITS PER RECIPIENT	COST PER SERVICE
NURSING FACILITIES	\$0.00	0 *	\$0.00	0	0.0	\$0.00
HOSPITALS	\$1.006.661.92	1,675 *	\$600.99	9,058	5.4	\$111.14
INPATIENT	\$583,565.47	93	\$6,274.90	293	3.2	\$1,991.69
OUTPATIENT	\$423,096.45	1,625	\$260.37	8,765	5.4	\$48.27
DENTAL SERVICES	\$3,541.04	14 *	\$252.93	34	2.4	\$104.15
PHARMACY	\$658,607.29	5,157 *	\$127.71	10,907	2.1	\$60.38
PART D - COPAYS	\$51.33	21 *	\$2.44	84	4.0	\$0.61
						·
PHYSICIAN RELATED	\$498,396.66	2,095 *	\$237.90	25,840	12.3	\$19.29
PHYSICIAN	\$6,102.99	44	\$138.70	67	1.5	\$91.09
	\$233,178.90	849	\$274.65	23,149	27.3	\$10.07
FAMILY PLANNING	\$125,248.60	892	\$140.41	1,138	1.3	\$110.06
X-RAY AND LAB NURSE PRACTITIONER	\$37,824.04	<u> </u>	\$229.24 \$0.00	800	0.0	\$47.28 \$0.00
PODIATRY	\$210.84	4	\$52.71	5	1.3	\$42.17
CRNA SERVICES	\$0.00	0	\$0.00	0	0.0	\$0.00
RURAL HEALTH CLINICS	\$34,667.71	143	\$242.43	230	1.6	\$150.73
CASE MANAGEMENT	\$660.96	145	\$66.10	11	1.0	\$60.09
FED QUALIFIED HEALTH CARE	\$59,118.69	234	\$252.64	420	1.8	\$140.76
PSYCHOLOGIST SERVICES	\$1,383.93	7	\$197.70	20	2.9	\$69.20
IN-HOME SERVICES	\$22,315.46	17 *	\$1,312.67	3,530	207.7	\$6.32
HOME HEALTH SERVICES	\$387.99	2	\$194.00	3,550	1.5	\$129.33
ADULT DAY HEALTH CARE	\$0.00	0	\$0.00	0	0.0	\$0.00
AGED AND DISABLED WAIVER	\$0.00	0	\$0.00	0	0.0	\$0.00
PERSONAL CARE	\$21,769.58	15	\$1,451.31	3,526	235.1	\$6.17
AIDS WAIVER	\$0.00	0	\$0.00	0	0.0	\$0.00
PHYSICAL DISABLED WAIVER	\$0.00	0	\$0.00	0	0.0	\$0.00
INDEPENDENT LIVING WAIVER	\$157.89	1	\$157.89	1	1.0	\$157.89
FAMILY CARE GIVING WAIVER	\$0.00	0	\$0.00	0	0.0	\$0.00
BRAIN INJURY WAIVER	\$0.00	0	\$0.00	0	0.0	\$0.00
REHAB AND SPECIALTY SERVICES	\$27,131.86	19,662 *	\$1.38	35,448	1.8	\$0.77
AUDIOLOGY SERVICES	\$0.00	0	\$0.00	0	0.0	\$0.00
OPTOMETRIC SERVICES	\$0.00	0	\$0.00	0	0.0	\$0.00
DURABLE MEDICAL EQUIPMENT	\$863.25	10	\$86.33	727	72.7	\$1.19
AMBULANCE SERVICES	\$14,607.94	24	\$608.66	390	16.3	\$37.46
REHABILITATION CENTER HOSPICE	\$0.00 \$0.00	0	\$0.00 \$0.00	0	0.0	\$0.00 \$0.00
NON-EMERGENCY TRANS	\$10,975.27	19,660	\$0.56	34,313	1.8	\$0.00
NON-PARTICIPATING PROV	\$0.00	19,000	\$0.00	<u> </u>	0.0	\$0.00
COMPREHENSIVE DAY REHAB	\$0.00	0	\$0.00	0	0.0	\$0.00
DISEASE MANAGEMENT	\$685.40	11	\$62.31	18	1.6	\$38.08
	** **		40.00			40.00
BUY-IN PREMIUMS	\$0.00	0 **	\$0.00	0	0.0	\$0.00
PART-A PART-B	\$0.00 \$0.00	0 0	\$0.00 \$0.00	0	0.0	<u>\$0.00</u> \$0.00
	4070 400 00	070 *	A			40.4.04
MENTAL HEALTH SERVICES PRIVATE HOME ICF/ID	\$279,139.38 \$0.00	256 *	\$1,090.39 \$0.00	2,941	<u> </u>	\$94.91 \$0.00
ID/DD WAIVER	\$0.00	0	\$0.00	0	0.0	\$0.00
PSYCH REHAB-PRIVATE	\$1,191.28	4	\$297.82	34	8.5	\$35.04
CSTAR - PRIVATE	\$59,398.02	61	\$973.74	1,136	18.6	\$52.29
TARGETED CASE MANAGEMENT	\$6,384.96	15	\$425.66	739	49.3	\$8.64
COMMUNITY SUPPORT WAIVER	\$3,636.75	1	\$3,636.75	373	373.0	\$9.75
CERT COMM BEHAV HLTH CLINC	\$208,528.37	185	\$1,127.18	659	3.6	\$316.43
PRIVATE PSYCH CARE UNDER AGE 22	\$0.00	0	\$0.00	0	0.0	\$0.00
STATE INSTITUTIONS	\$345.60	3 *	\$115.20	40	13.3	\$8.64
ICF/INTELLECTUAL DISABILITIES	\$0.00	0	\$0.00	0	0.0	\$0.00
MENTAL HOSPITAL	\$0.00	0	\$0.00	0	0.0	\$0.00
PSYCH CARE UNDER AGE 22	\$0.00	0	\$0.00	0	0.0	\$0.00
PSYCH REHAB-PUBLIC	\$0.00	0	\$0.00	0	0.0	\$0.00
CSTAR - PUBLIC	\$0.00	0	\$0.00	0	0.0	\$0.00
TARGETED CASE MANAGEMENT FSD CASE MANAGEMENT	\$345.60 \$0.00	3	\$115.20 \$0.00	40	13.3	\$8.64 \$0.00
	50.00					
EPSDT SERVICES	\$19,010.77	64 *	\$297.04	168	2.6	\$113.16
EPSDT SCREENINGS	\$0.00	0	\$0.00	0	0.0	\$0.00
EPSDT REFERRAL SERVICES EPSDT TARGETED CASE MGMT	\$19,010.77 \$0.00	<u> </u>	\$297.04 \$0.00	<u> </u>	2.6	<u>\$113.16</u> \$0.00
MANAGED CARE PREMIUMS	\$7,655,485.85	18,731 *	\$408.71	0	0.0	\$0.00
TOTAL	\$10,170,687.16	20,037 *	\$507.60	0	0.0	\$0.00

* Unduplicated total. ** Recipients are not added to the total.

ELIGIBILITY CATEGORY: MO HEALTHNET FOR CHILDREN NUMBER OF ELIGIBLES ENROLLED ON 09/30/24: 344,284

NURSING FACILITIES	EXPENDITURES \$125.28	RECIPIENTS	COST PER RECIPIENT \$125.28	UNITS OF SERVICE 18	UNITS PER RECIPIENT 18.0	COST PER SERVICE \$6.96
HOSPITALS	\$11.241.917.67	7.335 *	\$1,532.64	29,527	4.0	\$380.73
INPATIENT	\$9.930.974.87	658	\$15,092.67	6,001	9.1	\$1,654.89
OUTPATIENT	\$1,310,942.80	6,808	\$192.56	23,526	3.5	\$55.72
DENTAL SERVICES	\$27,819.96	79 *	\$352.15	330	4.2	\$84.30
PHARMACY	\$13,727,168.12	61,556 *	\$223.00	118,240	1.9	\$116.10
PART D - COPAYS	\$33.53	14 *	\$2.40	58	4.1	\$0.58
PHYSICIAN RELATED	\$1,378,934.76	6,069 *	\$227.21	26,893	4.4	\$51.27
PHYSICIAN	\$3,864.67	30	\$128.82	43	1.4	\$89.88
CLINIC	\$964,856.65	1,797	\$536.93	20,814	1.4	\$46.36
FAMILY PLANNING	\$212,281.79	3,002	\$70.71	2,998	1.0	\$70.81
X-RAY AND LAB	\$20,047.76	278	\$72.11	988	3.6	\$20.29
NURSE PRACTITIONER	\$0.00	0	\$0.00	0	0.0	\$0.00
PODIATRY	\$1,729.67	7	\$247.10	17	2.4	\$101.75
CRNA SERVICES	\$0.00	0	\$0.00	0	0.0	\$0.00
RURAL HEALTH CLINICS	\$67,125.64	374	\$179.48	467	1.3	\$143.74
CASE MANAGEMENT	\$0.00	0	\$0.00	0	0.0	\$0.00
FED QUALIFIED HEALTH CARE	\$103,778.51	816	\$127.18	1,494	1.8	\$69.46
PSYCHOLOGIST SERVICES	\$5,250.07	24	\$218.75	72	3.0	\$72.92
IN-HOME SERVICES	\$38,506.91	17 *	\$2,265.11	5,171	304.2	\$7.45
HOME HEALTH SERVICES	\$375.38	2	\$187.69	4	2.0	\$93.85
ADULT DAY HEALTH CARE	\$3,671.60	3	\$1,223.87	1,256	418.7	\$2.92
AGED AND DISABLED WAIVER	\$0.00	0	\$0.00	0	0.0	\$0.00
PERSONAL CARE	\$19,252.16	12	\$1,604.35	2,932	244.3	\$6.57
AIDS WAIVER	\$0.00	0	\$0.00	0	0.0	\$0.00
PHYSICAL DISABLED WAIVER	\$15,207.77	1	\$15,207.77	979	979.0	\$15.53
INDEPENDENT LIVING WAIVER	\$0.00	0	\$0.00	0	0.0	\$0.00
FAMILY CARE GIVING WAIVER BRAIN INJURY WAIVER	\$0.00 \$0.00	0	\$0.00 \$0.00	0	0.0	\$0.00 \$0.00
					0.0	\$0.00
REHAB AND SPECIALTY SERVICES	\$290.946.12	359,313 *	\$0.81	458,873	1.3	\$0.63
AUDIOLOGY SERVICES	\$6,156.78	159	\$38.72	166	1.0	\$37.09
OPTOMETRIC SERVICES	\$8,008.76	54	\$148.31	167	3.1	\$47.96
DURABLE MEDICAL EQUIPMENT	\$49,412.55	85	\$581.32	2,353	27.7	\$21.00
AMBULANCE SERVICES	\$113,579.33	91	\$1,248.12	4,115	45.2	\$27.60
REHABILITATION CENTER	\$3,117.36	2	\$1,558.68	96	48.0	\$32.47
HOSPICE	\$145.99	1	\$145.99	10	10.0	\$14.60
NON-EMERGENCY TRANS	\$93,728.65	359,267	\$0.26	451,542	1.3	\$0.21
NON-PARTICIPATING PROV	\$0.00	0	\$0.00	0	0.0	\$0.00
COMPREHENSIVE DAY REHAB	\$0.00 \$16,796.70	<u> </u>	\$0.00 \$82.74	0 424	0.0	\$0.00 \$39.61
DISEASE MANAGEMENT	\$16,796.70		582.74	424	2.1	\$39.01
BUY-IN PREMIUMS	\$0.00	0 **	\$0.00	0	0.0	\$0.00
PART-A	\$0.00	0	\$0.00	0	0.0	\$0.00
PART-B	\$0.00	0	\$0.00	0	0.0	\$0.00
MENTAL HEALTH SERVICES	\$10,027,999.75	8,741 *	\$1,147.24	321,670	36.8	\$31.17
PRIVATE HOME ICF/ID	\$0.00	0	\$0.00	0	0.0	\$0.00
ID/DD WAIVER	\$514,796.19	97	\$5,307.18	17,851	184.0	\$28.84
PSYCH REHAB-PRIVATE	\$3,429.78	4	\$857.45	49	12.3	\$70.00
CSTAR - PRIVATE	\$242,359.69	95	\$2,551.15	1,379	14.5	\$175.75
TARGETED CASE MANAGEMENT COMMUNITY SUPPORT WAIVER	\$636,042.24	2,549	\$249.53	73,616 206,918	28.9	\$8.64 \$7.64
CERT COMM BEHAV HLTH CLINC	\$1,580,987.51 \$6,998,995.20	<u> </u>	\$4,556.16 \$1,130.33	206,918	3.5	\$321.82
PRIVATE PSYCH CARE UNDER AGE 22	\$51,389.14	5	\$10,277.83	109	21.8	\$471.46
STATE INSTITUTIONS	¢245 822 20	574 *	\$602.48	14.242	24.8	\$24.28
ICF/INTELLECTUAL DISABILITIES	\$345,823.30 \$0.00	0	\$0.00	14,243	24.8	\$0.00
MENTAL HOSPITAL	\$0.00	0	\$0.00	0	0.0	\$0.00
PSYCH CARE UNDER AGE 22	\$222,684.10	3	\$74,228.03	86	28.7	\$2,589.35
PSYCH REHAB-PUBLIC	\$0.00	0	\$0.00	0	0.0	\$0.00
CSTAR - PUBLIC	\$0.00	0	\$0.00	0	0.0	\$0.00
TARGETED CASE MANAGEMENT	\$122,299.20	570	\$214.56	14,155	24.8	\$8.64
FSD CASE MANAGEMENT	\$840.00	1	\$840.00	2	2.0	\$420.00
EPSDT SERVICES	\$4,303,097.42	5,534 *	\$777.57	296,285	53.5	\$14.52
EPSDT SCREENINGS	\$1,614,370.72	950	\$1,699.34	91,485	96.3	\$17.65
EPSDT REFERRAL SERVICES	\$2,688,726.70	4,935	\$544.83	204,800	41.5	\$13.13
EPSDT TARGETED CASE MGMT	\$0.00	0	\$0.00	0	0.0	\$0.00
MANAGED CARE PREMIUMS	\$125,833,860.28	350,402 *	\$359.11	0	0.0	\$0.00
TOTAL	\$167,216,233.10	361,934 *	\$462.01	0	0.0	\$0.00

ELIGIBILITY CATEGORY: PRESUMPTIVE ELIGIBILITY NUMBER OF ELIGIBLES ENROLLED ON 09/30/24: 287

		DECIDICALTO	COST PER		UNITS PER	COST PER
	EXPENDITURES	RECIPIENTS	RECIPIENT	SERVICE	RECIPIENT	SERVICE
NURSING FACILITIES	\$0.00	0 *	\$0.00	0	0.0	\$0.00
HOSPITALS	\$108,284.90	269 *	\$402.55	1,789	6.7	\$60.53
INPATIENT	\$0.00	0	\$0.00	1,789	0.0	\$0.00
OUTPATIENT	\$108,284.90	269	\$402.55	1,789	6.7	\$60.53
DENTAL SERVICES	\$425.43	2 *	\$212.72	5	2.5	\$85.09
PHARMACY	\$11,819.96	189 *	\$62.54	394	2.1	\$30.00
PART D - COPAYS	\$0.00	0 *	\$0.00	0	0.0	\$0.00
	\$0.00	0	\$0.00	0	0.0	\$0.00
PHYSICIAN RELATED	\$173,379.31	543 *	\$319.30	2,482	4.6	\$69.85
PHYSICIAN	\$734.64	10	\$73.46	10	1.0	\$73.46
CLINIC	\$36,673.90	240	\$152.81	855	3.6	\$42.89
FAMILY PLANNING	\$2,523.88	13	\$194.14	37	2.9	\$68.21
X-RAY AND LAB	\$39,425.12	147	\$268.20	892	6.1	\$44.20
NURSE PRACTITIONER	\$0.00	0	\$0.00	0	0.0	\$0.00
PODIATRY	\$0.00	0	\$0.00	0	0.0	\$0.00
CRNA SERVICES	\$0.00	0	\$0.00	0	0.0	\$0.00
RURAL HEALTH CLINICS	\$8,969.09	<u>48</u> 35	\$186.86	58 37	1.2	\$154.64
CASE MANAGEMENT FED QUALIFIED HEALTH CARE	\$3,397.77 \$81.654.91	245	\$97.08 \$333.29	593	2.4	\$91.83 \$137.70
PSYCHOLOGIST SERVICES	\$81,654.91	0	\$333.29	0	0.0	\$137.70 \$0.00
	50.00	U	50.00		0.0	50.00
IN-HOME SERVICES	\$0.00	0 *	\$0.00	0	0.0	\$0.00
HOME HEALTH SERVICES	\$0.00	0	\$0.00	0	0.0	\$0.00
ADULT DAY HEALTH CARE	\$0.00	0	\$0.00	0	0.0	\$0.00
AGED AND DISABLED WAIVER	\$0.00	0	\$0.00	0	0.0	\$0.00
PERSONAL CARE	\$0.00	0	\$0.00	0	0.0	\$0.00
AIDS WAIVER	\$0.00	0	\$0.00	0	0.0	\$0.00
PHYSICAL DISABLED WAIVER	\$0.00	0	\$0.00	0	0.0	\$0.00
INDEPENDENT LIVING WAIVER	\$0.00	0	\$0.00	0	0.0	\$0.00
FAMILY CARE GIVING WAIVER	\$0.00	0	\$0.00	0	0.0	\$0.00
BRAIN INJURY WAIVER	\$0.00	0	\$0.00	0	0.0	\$0.00
REHAB AND SPECIALTY SERVICES	\$1,395.13	718 *	\$1.94	2,160	3.0	\$0.65
AUDIOLOGY SERVICES	\$0.00	0	\$0.00	2,100	0.0	\$0.00
OPTOMETRIC SERVICES	\$0.00	0	\$0.00	0	0.0	\$0.00
DURABLE MEDICAL EQUIPMENT	\$0.00	0	\$0.00	0	0.0	\$0.00
AMBULANCE SERVICES	\$0.00	0	\$0.00	0	0.0	\$0.00
REHABILITATION CENTER	\$0.00	0	\$0.00	0	0.0	\$0.00
HOSPICE	\$0.00	0	\$0.00	0	0.0	\$0.00
NON-EMERGENCY TRANS	\$1,395.13	718	\$1.94	2,160	3.0	\$0.65
NON-PARTICIPATING PROV	\$0.00	0	\$0.00	0	0.0	\$0.00
COMPREHENSIVE DAY REHAB	\$0.00	0	\$0.00	0	0.0	\$0.00
DISEASE MANAGEMENT	\$0.00	0	\$0.00	0	0.0	\$0.00
BUY-IN PREMIUMS	\$0.00	0 **	\$0.00	0	0.0	\$0.00
PART-A	\$0.00	0	\$0.00	0	0.0	\$0.00
PART-B	\$0.00	0	\$0.00	0	0.0	\$0.00
	+	ž			0.0	
MENTAL HEALTH SERVICES	\$0.00	0 *	\$0.00	0	0.0	\$0.00
PRIVATE HOME ICF/ID	\$0.00	0	\$0.00	0	0.0	\$0.00
ID/DD WAIVER	\$0.00	0	\$0.00	0	0.0	\$0.00
PSYCH REHAB-PRIVATE	\$0.00	0	\$0.00	0	0.0	\$0.00
CSTAR - PRIVATE	\$0.00	0	\$0.00	0	0.0	\$0.00
	\$0.00	0	\$0.00	0	0.0	\$0.00
	\$0.00	0	\$0.00	0	0.0	\$0.00
CERT COMM BEHAV HLTH CLINC PRIVATE PSYCH CARE UNDER AGE 22	\$0.00 \$0.00	0	\$0.00 \$0.00	0	0.0	\$0.00 \$0.00
	30.00	U	30.00	U	0.0	50.00
STATE INSTITUTIONS	\$0.00	0 *	\$0.00	0	0.0	\$0.00
ICF/INTELLECTUAL DISABILITIES	\$0.00	0	\$0.00	0	0.0	\$0.00
MENTAL HOSPITAL	\$0.00	0	\$0.00	0	0.0	\$0.00
PSYCH CARE UNDER AGE 22	\$0.00	0	\$0.00	0	0.0	\$0.00
PSYCH REHAB-PUBLIC	\$0.00	0	\$0.00	0	0.0	\$0.00
CSTAR - PUBLIC	\$0.00	0	\$0.00	0	0.0	\$0.00
TARGETED CASE MANAGEMENT	\$0.00	0	\$0.00	0	0.0	\$0.00
FSD CASE MANAGEMENT	\$0.00	0	\$0.00	0	0.0	\$0.00
	60.400.40	20.*	6242.47		2.0	6400 47
EPSDT SERVICES EPSDT SCREENINGS	\$8,100.49 \$0.00	<u> </u>	\$213.17 \$0.00	74 0	2.0	<u>\$109.47</u> \$0.00
EPSDT SCREENINGS EPSDT REFERRAL SERVICES	\$8,100.49	38	\$213.17	74	2.0	\$0.00
EPSDT TARGETED CASE MGMT	\$8,100.49	0	\$215.17	0	0.0	\$109.47
		v			0.0	Ç0.00
MANAGED CARE PREMIUMS	\$0.00	0 *	\$0.00	0	0.0	\$0.00
TOTAL	\$303,405.22	975 *	\$311.18	0	0.0	\$0.00

* Unduplicated total. ** Recipients are not added to the total.

ELIGIBILITY CATEGORY: MOCDD NUMBER OF ELIGIBLES ENROLLED ON 09/30/24: 319

	EXPENDITURES	RECIPIENTS	COST PER RECIPIENT	UNITS OF SERVICE	UNITS PER RECIPIENT	COST PER SERVICE
NURSING FACILITIES	\$0.00	0 *	\$0.00	0	0.0	\$0.00
HOSPITALS	\$13,377.65	25 *	\$535.11	152	6.1	\$88.01
INPATIENT	\$7,997.80	1	\$7,997.80	2	2.0	\$3,998.90
OUTPATIENT	\$5,379.85	25	\$215.19	150	6.0	\$35.87
DENTAL SERVICES	\$876.96	8 *	\$109.62	20	2.5	\$43.85
PHARMACY	\$93,547.51	173 *	\$540.74	568	3.3	\$164.70
PART D - COPAYS	\$0.00	0 *	\$0.00	0	0.0	\$0.00
PHYSICIAN RELATED	\$4,304.64	18 *	\$239.15	280	15.6	\$15.37
PHYSICIAN	\$123.92	1	\$123.92	2	2.0	\$61.96
CLINIC	\$4,059.97	15	\$270.66	276	18.4	\$14.71
FAMILY PLANNING	\$2.11	1	\$2.11	1	1.0	\$2.11
X-RAY AND LAB NURSE PRACTITIONER	\$0.00	0	\$0.00	0	0.0	\$0.00
PODIATRY	\$0.00 \$0.00	0	\$0.00 \$0.00	0	0.0	\$0.00 \$0.00
CRNA SERVICES	\$0.00	0	\$0.00	0	0.0	\$0.00
RURAL HEALTH CLINICS	\$118.64	1	\$118.64	1	1.0	\$118.64
CASE MANAGEMENT	\$0.00	0	\$0.00	0	0.0	\$0.00
FED QUALIFIED HEALTH CARE	\$0.00	0	\$0.00	0	0.0	\$0.00
PSYCHOLOGIST SERVICES	\$0.00	0	\$0.00	0	0.0	\$0.00
IN-HOME SERVICES	\$500.76	2 *	\$250.38	4	2.0	\$125.19
HOME HEALTH SERVICES	\$500.76	2	\$250.38	4	2.0	\$125.19
ADULT DAY HEALTH CARE	\$0.00	0	\$0.00	0	0.0	\$0.00
AGED AND DISABLED WAIVER	\$0.00	0	\$0.00	0	0.0	\$0.00
PERSONAL CARE	\$0.00	0	\$0.00	0	0.0	\$0.00
AIDS WAIVER	\$0.00	0	\$0.00	0	0.0	\$0.00
PHYSICAL DISABLED WAIVER	\$0.00	0	\$0.00	0	0.0	\$0.00
INDEPENDENT LIVING WAIVER	\$0.00	0	\$0.00	0	0.0	\$0.00
FAMILY CARE GIVING WAIVER	\$0.00	0	\$0.00	0	0.0	\$0.00
BRAIN INJURY WAIVER	\$0.00	0	\$0.00	0	0.0	\$0.00
REHAB AND SPECIALTY SERVICES	\$24,579,44	329 *	\$74.71	831	2.5	\$29.58
AUDIOLOGY SERVICES	\$0.00	0	\$0.00	0	0.0	\$0.00
OPTOMETRIC SERVICES	\$252.70	4	\$63.18	5	1.3	\$50.54
DURABLE MEDICAL EQUIPMENT	\$16,234.00	16	\$1,014.63	115	7.2	\$141.17
AMBULANCE SERVICES	\$0.00	0	\$0.00	0	0.0	\$0.00
REHABILITATION CENTER	\$877.65	3	\$292.55	31	10.3	\$28.31
HOSPICE	\$0.00	0	\$0.00	0	0.0	\$0.00
NON-EMERGENCY TRANS	\$6,913.57	329	\$21.01	672	2.0	\$10.29
NON-PARTICIPATING PROV	\$0.00	0	\$0.00	0	0.0	\$0.00
COMPREHENSIVE DAY REHAB	\$0.00	0	\$0.00	0	0.0	\$0.00
DISEASE MANAGEMENT	\$301.52	2	\$150.76	8	4.0	\$37.69
BUY-IN PREMIUMS	\$0.00	0 **	\$0.00	0	0.0	\$0.00
PART-A	\$0.00	0	\$0.00	0	0.0	\$0.00
PART-B	\$0.00	0	\$0.00	0	0.0	\$0.00
MENTAL HEALTH SERVICES	\$1,133,889.36	290 *	\$3,909.96	145,514	501.8	\$7.79
PRIVATE HOME ICF/ID	\$0.00	0	\$0.00	0	0.0	\$0.00
ID/DD WAIVER	\$1,053,827.16	261	\$4,037.65	136,450	522.8	\$7.72
PSYCH REHAB-PRIVATE	\$0.00	0	\$0.00	0	0.0	\$0.00
CSTAR - PRIVATE	\$0.00	0	\$0.00	0	0.0	\$0.00
	\$76,455.36	188	\$406.68	8,849	47.1	\$8.64
COMMUNITY SUPPORT WAIVER CERT COMM BEHAV HLTH CLINC	\$1,807.72 \$1,799.12	2	\$903.86 \$449.78	208	104.0	\$8.69 \$257.02
PRIVATE PSYCH CARE UNDER AGE 22	\$1,799.12	4 0	\$0.00	0	0.0	\$2.57.02
STATE INSTITUTIONS	\$33,471.36	84 *	\$398.47	3,874	46.1	\$8.64
ICF/INTELLECTUAL DISABILITIES	\$0.00	0	\$0.00	3,874	40.1	\$0.00
MENTAL HOSPITAL	\$0.00	0	\$0.00	0	0.0	\$0.00
PSYCH CARE UNDER AGE 22	\$0.00	0	\$0.00	0	0.0	\$0.00
PSYCH REHAB-PUBLIC	\$0.00	0	\$0.00	0	0.0	\$0.00
CSTAR - PUBLIC	\$0.00	0	\$0.00	0	0.0	\$0.00
TARGETED CASE MANAGEMENT FSD CASE MANAGEMENT	\$33,471.36 \$0.00	<u>84</u> 0	\$398.47 \$0.00	<u>3,874</u> 0	46.1	\$8.64 \$0.00
			\$0.00		0.0	
EPSDT SERVICES EPSDT SCREENINGS	\$1,139,663.46 \$9,761.00	<u>216 *</u> 6	\$5,276.22 \$1,626.83	<u>114,740</u> 809	<u>531.2</u> 134.8	\$9.93 \$12.07
EPSDT SCREENINGS EPSDT REFERRAL SERVICES	\$1,129,902.46	213	\$5,304.71	113,931	534.9	\$12.07
EPSDT TARGETED CASE MGMT	\$1,129,902.46	0	\$0.00	0	0.0	\$9.92
MANAGED CARE PREMIUMS	\$0.00	0 *	\$0.00	0	0.0	\$0.00
TOTAL	\$2,444,211.14	334 *	\$7,318.00	0	0.0	\$0.00

ELIGIBILITY CATEGORY: MO HEALTHNET FOR KIDS (SCHIP) NUMBER OF ELIGIBLES ENROLLED ON 09/30/24: 67,976

	EXPENDITURES	RECIPIENTS	COST PER RECIPIENT	UNITS OF SERVICE	UNITS PER RECIPIENT	COST PER SERVICE
NURSING FACILITIES	\$0.00	0 *	\$0.00		0.0	\$0.00
	ço.oo				0.0	\$0.00
HOSPITALS	\$439,198.83	989 *	\$444.08	3,572	3.6	\$122.96
	\$308,546.74	13	\$23,734.36	126	9.7	\$2,448.78
OUTPATIENT	\$130,652.09	980	\$133.32	3,446	3.5	\$37.91
DENTAL SERVICES	\$1,644.98	7 *	\$235.00	29	4.1	\$56.72
PHARMACY	\$4,034,230.45	11,509 *	\$350.53	21,392	1.9	\$188.59
PART D - COPAYS	\$2.50	1 *	\$2.50	7	7.0	\$0.36
			-			
PHYSICIAN RELATED	\$104,180.02	908 *	\$114.74	4,016	4.4	\$25.94
PHYSICIAN	\$0.00	0	\$0.00	0	0.0	\$0.00
CLINIC FAMILY PLANNING	\$30,563.09	92	\$332.21 \$64.78	3,074	33.4	\$9.94
X-RAY AND LAB	\$45,217.47 \$1,127.61	<u> </u>	\$75.17	<u> </u>	<u> </u>	\$66.59 \$25.63
NURSE PRACTITIONER	\$1,127.01	0	\$0.00	0	0.0	\$0.00
PODIATRY	\$237.76	3	\$79.25	3	1.0	\$79.25
CRNA SERVICES	\$0.00	0	\$0.00	0	0.0	\$0.00
RURAL HEALTH CLINICS	\$4,209.64	25	\$168.39	29	1.2	\$145.16
CASE MANAGEMENT	\$0.00	0	\$0.00	0	0.0	\$0.00
FED QUALIFIED HEALTH CARE	\$22,532.15	90	\$250.36	182	2.0	\$123.80
PSYCHOLOGIST SERVICES	\$292.30	3	\$97.43		1.7	\$58.46
IN-HOME SERVICES	\$0.00	0 *	\$0.00	0	0.0	\$0.00
HOME HEALTH SERVICES	\$0.00	0	\$0.00	0	0.0	\$0.00
ADULT DAY HEALTH CARE	\$0.00	0	\$0.00	0	0.0	\$0.00
AGED AND DISABLED WAIVER	\$0.00	0	\$0.00	0	0.0	\$0.00
PERSONAL CARE	\$0.00	0	\$0.00	0	0.0	\$0.00
AIDS WAIVER	\$0.00	0	\$0.00	0	0.0	\$0.00
PHYSICAL DISABLED WAIVER	\$0.00	0	\$0.00	0	0.0	\$0.00
INDEPENDENT LIVING WAIVER	\$0.00	0	\$0.00	0	0.0	\$0.00
FAMILY CARE GIVING WAIVER	\$0.00	0	\$0.00	0	0.0	\$0.00
BRAIN INJURY WAIVER	\$0.00	0	\$0.00	0	0.0	\$0.00
REHAB AND SPECIALTY SERVICES	\$35,500.64	118 *	\$300.85	828	7.0	\$42.88
AUDIOLOGY SERVICES	\$123.69	4	\$30.92	4	1.0	\$30.92
OPTOMETRIC SERVICES	\$810.65	6	\$135.11		2.8	\$47.69
DURABLE MEDICAL EQUIPMENT	\$19,486.86	11	\$1,771.53	418	38.0	\$46.62
AMBULANCE SERVICES	\$11,804.23	4	\$2,951.06	210	52.5	\$56.21
REHABILITATION CENTER	\$0.00	0	\$0.00	0	0.0	\$0.00
HOSPICE NON-EMERGENCY TRANS	\$0.00 \$70.68	56	\$0.00 \$1.26	96	1.7	\$0.00 \$0.74
NON-PARTICIPATING PROV	\$0.00	0	\$0.00	0	0.0	\$0.00
COMPREHENSIVE DAY REHAB	\$0.00	0	\$0.00	0	0.0	\$0.00
DISEASE MANAGEMENT	\$3,204.53	38	\$84.33	83	2.2	\$38.61
BUY-IN PREMIUMS	\$0.00	0 **	\$0.00	0	0.0	\$0.00
PART-A PART-B	\$0.00 \$0.00	0 0	\$0.00 \$0.00	0	0.0	\$0.00 \$0.00
MENTAL HEALTH SERVICES	\$1,356,546.28	1,425 *	\$951.96	58,436	41.0	\$23.21
PRIVATE HOME ICF/ID	\$1,330,340.28	1,425	\$0.00	58,450	0.0	\$0.00
ID/DD WAIVER	\$15,915.15	20	\$795.76	2,255	112.8	\$7.06
PSYCH REHAB-PRIVATE	\$0.00	0	\$0.00	0	0.0	\$0.00
CSTAR - PRIVATE	\$39,466.41	15	\$2,631.09	261	17.4	\$151.21
TARGETED CASE MANAGEMENT	\$131,405.76	534	\$246.08	15,209	28.5	\$8.64
COMMUNITY SUPPORT WAIVER	\$294,887.23	59	\$4,998.09	37,983	643.8	\$7.76
CERT COMM BEHAV HLTH CLINC	\$874,871.73	882	\$991.92	2,728	3.1	\$320.70
PRIVATE PSYCH CARE UNDER AGE 22	\$0.00	0	\$0.00	0	0.0	\$0.00
STATE INSTITUTIONS	\$31,190.40	130 *	\$239.93	3,610	27.8	\$8.64
ICF/INTELLECTUAL DISABILITIES	\$0.00	0	\$0.00	0	0.0	\$0.00
MENTAL HOSPITAL	\$0.00	0	\$0.00	0	0.0	\$0.00
PSYCH CARE UNDER AGE 22	\$0.00	0	\$0.00	0	0.0	\$0.00
PSYCH REHAB-PUBLIC	\$0.00	0	\$0.00	0	0.0	\$0.00
CSTAR - PUBLIC	\$0.00	0	\$0.00	0	0.0	\$0.00
TARGETED CASE MANAGEMENT FSD CASE MANAGEMENT	\$31,190.40 \$0.00	130 0	\$239.93 \$0.00	3,610 0	27.8 0.0	\$8.64 \$0.00
		047 *		CE 700	74 7	
EPSDT SERVICES EPSDT SCREENINGS	\$875,435.17 \$325,318.81	<u>917 *</u> 107	\$954.67 \$3,040.36	<u>65,768</u> 19,378	71.7 181.1	\$13.31 \$16.79
EPSDT SCREENINGS EPSDT REFERRAL SERVICES	\$550,116.36	825	\$666.81	46,390	56.2	\$11.86
EPSDT TARGETED CASE MGMT	\$350,110.50	0	\$0.00	0	0.0	\$0.00
MANAGED CARE PREMIUMS	\$18,406,933.07	66,633 *	\$276.24	0	0.0	\$0.00
TOTAL						
	\$25,284,862.34	67,468 *	\$374.77	0	0.0	\$0.00

* Unduplicated total. ** Recipients are not added to the total.

ELIGIBILITY CATEGORY: TICKET TO WORK - PREMIUM NUMBER OF ELIGIBLES ENROLLED ON 09/30/24: 1,419

NURSING FACILITIES	EXPENDITURES \$4,735.92	RECIPIENTS	COST PER RECIPIENT \$4,735.92	UNITS OF SERVICE	UNITS PER RECIPIENT 1.0	COST PER SERVICE \$4,735.92
	¢100 710 20		¢500.62	F 150	45.2	¢22.74
HOSPITALS INPATIENT	\$168,710.36 \$26,738.65	<u> </u>	\$500.62 \$5.347.73	5,158	<u> </u>	<u>\$32.71</u> \$1,782.58
OUTPATIENT	\$141,971.71	335	\$423.80	5,143	15.4	\$1,782.58
DENTAL SERVICES	\$11,557.70	40 *	\$288.94	112	2.8	\$103.19
PHARMACY	\$279,817.35	320 *	\$874.43	2,033	6.4	\$137.64
PART D - COPAYS	\$1,055.25	246 *	\$4.29	1,507	6.1	\$0.70
					-	
PHYSICIAN RELATED	\$138,784.52	686 *	\$202.31	4,267	6.2	\$32.53
PHYSICIAN	\$613.90	11	\$55.81	26	2.4	\$23.61
	\$80,564.95	530	\$152.01	3,537	6.7	\$22.78
FAMILY PLANNING X-RAY AND LAB	\$927.51 \$8,218.35	<u> </u>	\$92.75 \$167.72	<u> </u>	<u> </u>	\$54.56 \$55.16
NURSE PRACTITIONER	\$0.00	0	\$0.00	0	0.0	\$0.00
PODIATRY	\$4.199.11	33	\$127.25	69	2.1	\$60.86
CRNA SERVICES	\$0.00	0	\$0.00	0	0.0	\$0.00
RURAL HEALTH CLINICS	\$12,592.42	89	\$141.49	127	1.4	\$99.15
CASE MANAGEMENT	\$0.00	0	\$0.00	0	0.0	\$0.00
FED QUALIFIED HEALTH CARE	\$28,910.14	93	\$310.86	239	2.6	\$120.96
PSYCHOLOGIST SERVICES	\$2,758.14	33	\$83.58	103	3.1	\$26.78
	\$266,857.87	140 *	\$1,906.13	44,173	315.5	\$6.04
HOME HEALTH SERVICES	\$825.66	1	\$825.66	6	6.0	\$137.61
	\$2,762.24	2	\$1,381.12	832	416.0	\$3.32
AGED AND DISABLED WAIVER	\$423.28	1	\$423.28	26 715	52.0	\$8.14
PERSONAL CARE AIDS WAIVER	\$207,183.89 \$0.00	<u> </u>	\$1,569.57 \$0.00	36,715	278.1	\$5.64 \$0.00
PHYSICAL DISABLED WAIVER	\$31,948.40	1	\$31,948.40	2,098	2,098.0	\$0.00 \$15.23
INDEPENDENT LIVING WAIVER	\$23,714.40	17	\$1,394.96	4,470	2,098.0	\$15.23
FAMILY CARE GIVING WAIVER	\$0.00	0	\$0.00	4,470	0.0	\$0.00
BRAIN INJURY WAIVER	\$0.00	0	\$0.00	0	0.0	\$0.00
REHAB AND SPECIALTY SERVICES	\$71,438.20	2.182 *	\$32.74	12,824	5.9	\$5.57
AUDIOLOGY SERVICES	\$20.09	2,182	\$10.05	12,824	2.0	\$5.02
OPTOMETRIC SERVICES	\$2,955.37	29	\$101.91	71	2.5	\$41.62
DURABLE MEDICAL EQUIPMENT	\$19,560.45	113	\$173.10	8,019	71.0	\$2.44
AMBULANCE SERVICES	\$886.09	9	\$98.45	30	3.3	\$29.54
REHABILITATION CENTER	\$0.00	0	\$0.00	0	0.0	\$0.00
HOSPICE	\$0.00	0	\$0.00	0	0.0	\$0.00
NON-EMERGENCY TRANS	\$46,787.74	2,174	\$21.52	4,665	2.2	\$10.03
NON-PARTICIPATING PROV	\$0.00	0	\$0.00	0	0.0	\$0.00
COMPREHENSIVE DAY REHAB	\$0.00 \$1.228.46	0 8	\$0.00 \$153.56	0 35	0.0	\$0.00 \$35.10
DISEASE MANAGEMENT	\$1,228.40	8	\$153.50	35	4.4	\$35.10
BUY-IN PREMIUMS	\$0.00	0 **	\$0.00	0	0.0	\$0.00
PART-A	\$0.00	0	\$0.00	0	0.0	\$0.00
PART-B	\$0.00	0	\$0.00	0	0.0	\$0.00
MENTAL HEALTH SERVICES	\$3,797,179.82	655 *	\$5,797.22	119,006	181.7	\$31.91
PRIVATE HOME ICF/ID	\$0.00	0	\$0.00	0	0.0	\$0.00
ID/DD WAIVER	\$2,993,556.27	242	\$12,370.07	60,208	248.8	\$49.72
PSYCH REHAB-PRIVATE	\$31,766.82	17	\$1,868.64	669	39.4	\$47.48
CSTAR - PRIVATE	\$832.11	3	\$277.37	33	11.0	<u>\$25.22</u> \$8.64
TARGETED CASE MANAGEMENT COMMUNITY SUPPORT WAIVER	\$157,671.36 \$399,430.04	<u>429</u> 103	\$367.53 \$3,877.96	<u>18,249</u> 39,184	42.5	\$8.64
CERT COMM BEHAV HLTH CLINC	\$213,923.22	165	\$1,296.50	663	4.0	\$322.66
PRIVATE PSYCH CARE UNDER AGE 22	\$0.00	0	\$0.00	0	0.0	\$0.00
STATE INSTITUTIONS	\$10,860.48	39 *	\$278.47	1,257	32.2	\$8.64
ICF/INTELLECTUAL DISABILITIES	\$0.00	0	\$0.00	1,237	0.0	\$0.00
MENTAL HOSPITAL	\$0.00	0	\$0.00	0	0.0	\$0.00
PSYCH CARE UNDER AGE 22	\$0.00	0	\$0.00	0	0.0	\$0.00
PSYCH REHAB-PUBLIC	\$0.00	0	\$0.00	0	0.0	\$0.00
CSTAR - PUBLIC	\$0.00	0	\$0.00	0	0.0	\$0.00
TARGETED CASE MANAGEMENT FSD CASE MANAGEMENT	\$10,860.48 \$0.00	<u> </u>	\$278.47 \$0.00	<u>1,257</u> 0	32.2	\$8.64 \$0.00
EPSDT SERVICES EPSDT SCREENINGS	\$180.60 \$0.00	<u> </u>	<u>\$60.20</u> \$0.00	3	<u> </u>	<u>\$60.20</u> \$0.00
EPSDT SCREENINGS EPSDT REFERRAL SERVICES	\$0.00	3	\$0.00	3	1.0	\$0.00
EPSDT TARGETED CASE MGMT	\$180.80	0	\$0.00	0	0.0	\$0.00
MANAGED CARE PREMIUMS	\$0.00	0 *	\$0.00	0	0.0	\$0.00
TOTAL	\$4,751,178.07	2,296 *	\$2,069.33	0	0.0	\$0.00

ELIGIBILITY CATEGORY: TICKET TO WORK - NON-PREMIUM NUMBER OF ELIGIBLES ENROLLED ON 09/30/24: 565

NURSING FACILITIES	EXPENDITURES \$0.00	RECIPIENTS 0 *	COST PER RECIPIENT \$0.00	UNITS OF SERVICE 0	UNITS PER RECIPIENT 0.0	COST PER SERVICE \$0.00
	¢91.042.04	110 *	¢con cr	007	7.0	¢90.25
HOSPITALS INPATIENT	\$81,042.94 \$29,270.92	<u> </u>	\$698.65 \$29,270.92	907	7.8	<u>\$89.35</u> \$1,045.39
OUTPATIENT	\$51,772.02	115	\$450.19	879	7.6	\$1,043.39
DENTAL SERVICES	\$1,628.78	10 *	\$162.88	29	2.9	\$56.16
PHARMACY	\$100,389.89	137 *	\$732.77	513	3.7	\$195.69
PART D - COPAYS	\$192.83	67 *	\$2.88	554	8.3	\$0.35
	<u> </u>	202 *	<u> </u>	4 407		<u> </u>
PHYSICIAN RELATED	\$32,620.33	203 *	\$160.69	1,407	6.9	\$23.18
CLINIC	\$511.50 \$17,694.61	<u> </u>	\$170.50 \$114.16	1,165	1.7	\$102.30 \$15.19
FAMILY PLANNING	\$34.97	2	\$17.49	2	1.0	\$17.49
X-RAY AND LAB	\$1,428.05	13	\$109.85	55	4.2	\$25.96
NURSE PRACTITIONER	\$15.08	1	\$15.08	1	1.0	\$15.08
PODIATRY	\$713.51	16	\$44.59	32	2.0	\$22.30
CRNA SERVICES	\$0.00	0	\$0.00	0	0.0	\$0.00
RURAL HEALTH CLINICS	\$1,759.04	28	\$62.82	33	1.2	\$53.30
CASE MANAGEMENT	\$0.00	0	\$0.00	0	0.0	\$0.00
FED QUALIFIED HEALTH CARE	\$9,855.42	31	\$317.92	89	2.9	\$110.74
PSYCHOLOGIST SERVICES	\$608.15	10	\$60.82	25	2.5	\$24.33
IN-HOME SERVICES	\$60,131.86	41 *	\$1,466.63	10,061	245.4	\$5.98
HOME HEALTH SERVICES	\$0.00	0	\$0.00	0	0.0	\$0.00
ADULT DAY HEALTH CARE	\$2,227.72	2	\$1,113.86	671	335.5	\$3.32
AGED AND DISABLED WAIVER	\$846.56	1	\$846.56	104	104.0	\$8.14
PERSONAL CARE	\$57,057.58	39	\$1,463.01	9,286	238.1	\$6.14
AIDS WAIVER	\$0.00	0	\$0.00	0	0.0	\$0.00
PHYSICAL DISABLED WAIVER	\$0.00	0	\$0.00	0	0.0	\$0.00
	\$0.00	0	\$0.00	0	0.0	\$0.00
FAMILY CARE GIVING WAIVER BRAIN INJURY WAIVER	\$0.00 \$0.00	0 0	\$0.00 \$0.00	0	0.0 0.0	\$0.00 \$0.00
REHAB AND SPECIALTY SERVICES	\$3,914.90	45 *	\$87.00	558	12.4	\$7.02
	\$6.53	1	\$6.53	1	1.0	\$6.53
OPTOMETRIC SERVICES DURABLE MEDICAL EQUIPMENT	\$1,134.55 \$1,505.86	<u> </u>	\$126.06 \$47.06	<u>25</u> 459	2.8	\$45.38 \$3.28
AMBULANCE SERVICES	\$1,102.20	5	\$220.44	68	13.6	\$16.21
REHABILITATION CENTER	\$0.00	0	\$0.00	0	0.0	\$0.00
HOSPICE	\$0.00	0	\$0.00	0	0.0	\$0.00
NON-EMERGENCY TRANS	\$0.00	0	\$0.00	0	0.0	\$0.00
NON-PARTICIPATING PROV	\$0.00	0	\$0.00	0	0.0	\$0.00
COMPREHENSIVE DAY REHAB	\$0.00	0	\$0.00	0	0.0	\$0.00
DISEASE MANAGEMENT	\$165.76	2	\$82.88	5	2.5	\$33.15
BUY-IN PREMIUMS	\$0.00	0 **	\$0.00	0	0.0	\$0.00
PART-A	\$0.00	0	\$0.00	0	0.0	\$0.00
PART-B	\$0.00	0	\$0.00	0	0.0	\$0.00
MENTAL HEALTH SERVICES	\$2,007,024.70	311 *	\$6,453.46	57,947	186.3	\$34.64
PRIVATE HOME ICF/ID	\$0.00	0	\$0.00	0	0.0	\$0.00
ID/DD WAIVER	\$1,706,014.21	153	\$11,150.42	35,502	232.0	\$48.05
PSYCH REHAB-PRIVATE	\$2,078.70	<u>1</u>	\$2,078.70	65	65.0	\$31.98
TARGETED CASE MANAGEMENT	\$1,031.67 \$74,839.68	<u> </u>	\$206.33 \$338.64	<u> </u>	6.6	\$31.26 \$8.64
COMMUNITY SUPPORT WAIVER	\$145,538.41	55	\$2,646.15	13,436	244.3	\$10.83
CERT COMM BEHAV HLTH CLINC	\$77,522.03	62	\$1,250.36	249	4.0	\$311.33
PRIVATE PSYCH CARE UNDER AGE 22	\$0.00	0	\$0.00	0	0.0	\$0.00
STATE INSTITUTIONS	\$7,637.76	27 *	\$282.88	884	32.7	\$8.64
ICF/INTELLECTUAL DISABILITIES	\$0.00	0	\$0.00	0	0.0	\$0.00
MENTAL HOSPITAL	\$0.00	0	\$0.00	0	0.0	\$0.00
PSYCH CARE UNDER AGE 22	\$0.00	0	\$0.00	0	0.0	\$0.00
PSYCH REHAB-PUBLIC	\$0.00	Ő	\$0.00	0	0.0	\$0.00
CSTAR - PUBLIC	\$0.00	0	\$0.00	0	0.0	\$0.00
TARGETED CASE MANAGEMENT FSD CASE MANAGEMENT	\$7,637.76 \$0.00	<u>27</u> 0	\$282.88 \$0.00	<u>884</u> 0	32.7	\$8.64 \$0.00
EPSDT SERVICES	\$61.82	1 *	\$61.82	12	12.0	\$5.15
EPSDT SCREENINGS EPSDT REFERRAL SERVICES	\$0.00 \$61.82	0	\$0.00	0	0.0	\$0.00 \$5.15
EPSDT TARGETED CASE MGMT	\$61.82 \$0.00	0	\$61.82 \$0.00	0	12.0 0.0	\$5.15 \$0.00
MANAGED CARE PREMIUMS	\$0.00	0 *	\$0.00	0	0.0	\$0.00
TOTAL	\$2,294,645.81	475 *	\$4,830.83	0	0.0	\$0.00

* Unduplicated total. ** Recipients are not added to the total.

ELIGIBILITY CATEGORY: WOMEN WITH BREAST OR CERVICAL CANCER (BCCT) NUMBER OF ELIGIBLES ENROLLED ON 09/30/24: 2,185

	EXPENDITURES	RECIPIENTS	COST PER RECIPIENT	UNITS OF SERVICE	UNITS PER RECIPIENT	COST PER SERVICE
NURSING FACILITIES	\$21,056.13	1 *	\$21,056.13	3	3.0	\$7,018.71
HOSPITALS	\$910,592.31	580 *	\$1,569.99	7,034	12.1	\$129.46
INPATIENT	\$120,815.88	15	\$8,054.39	61	4.1	\$1,980.59
OUTPATIENT	\$789,776.43	580	\$1,361.68	6,973	12.0	\$113.26
DENTAL SERVICES	\$6,840.04	19 *	\$360.00	83	4.4	\$82.41
PHARMACY	\$747,859.88	897 *	\$833.73	4,410	4.9	\$169.58
PART D - COPAYS	\$228.30	89 *	\$2.57	516	5.8	\$0.44
PHYSICIAN RELATED	\$312,818.01	869 *	\$359.97	8,226	9.5	\$38.03
PHYSICIAN	\$904.82	11	\$82.26	15	1.4	\$60.32
CLINIC FAMILY PLANNING	\$179,962.14 \$209.68	704	\$255.63 \$52.42	7,165	<u> </u>	\$25.12 \$34.95
X-RAY AND LAB	\$67,770.18	162	\$418.33	576	3.6	\$117.66
NURSE PRACTITIONER	\$0.00	0	\$0.00	0	0.0	\$0.00
PODIATRY	\$921.55	15	\$61.44	23	1.5	\$40.07
CRNA SERVICES	\$0.00	0	\$0.00	0	0.0	\$0.00
RURAL HEALTH CLINICS	\$20,231.53	105	\$192.68	131	1.3	\$154.44
CASE MANAGEMENT	\$0.00	0	\$0.00	0	0.0	\$0.00
FED QUALIFIED HEALTH CARE	\$40,098.56	111	\$361.25	275	2.5	\$145.81
PSYCHOLOGIST SERVICES	\$2,719.55	12	\$226.63	35	2.9	\$77.70
IN-HOME SERVICES	\$298,693.52	173 *	\$1,726.55	54,271	313.7	\$5.50
HOME HEALTH SERVICES	\$2,283.79	1	\$2,283.79	299	299.0	\$7.64
ADULT DAY HEALTH CARE	\$1,513.92	1	\$1,513.92	456	456.0	\$3.32
AGED AND DISABLED WAIVER	\$18,310.67	14	\$1,307.91	2,860	204.3	\$6.40
PERSONAL CARE	\$270,686.30	172	\$1,573.76	49,331	286.8	\$5.49
AIDS WAIVER	\$0.00	0	\$0.00	0	0.0	\$0.00
PHYSICAL DISABLED WAIVER	\$0.00	0	\$0.00	0	0.0	\$0.00
INDEPENDENT LIVING WAIVER FAMILY CARE GIVING WAIVER	\$5,898.84 \$0.00	<u> 4 </u> 0	\$1,474.71 \$0.00	1,325	331.3	\$4.45 \$0.00
BRAIN INJURY WAIVER	\$0.00	0	\$0.00	0	0.0	\$0.00
REHAB AND SPECIALTY SERVICES	\$84,780.84	2,224 *	\$38.12	5,890	2.7	\$14.39
AUDIOLOGY SERVICES	\$64.38	2,224	\$32.19	2	1.0	\$32.19
OPTOMETRIC SERVICES	\$2,929.02	25	\$117.16	58	2.3	\$50.50
DURABLE MEDICAL EQUIPMENT	\$14,180.93	78	\$181.81	657	8.4	\$21.58
AMBULANCE SERVICES	\$12,301.68	23	\$534.86	530	23.0	\$23.21
REHABILITATION CENTER	\$0.00	0	\$0.00	0	0.0	\$0.00
HOSPICE	\$46,785.26	7	\$6,683.61	179	25.6	\$261.37
NON-EMERGENCY TRANS	\$7,631.63	2,220	\$3.44	4,434	2.0	\$1.72
NON-PARTICIPATING PROV	\$0.00	0	\$0.00	0	0.0	\$0.00
COMPREHENSIVE DAY REHAB	\$0.00	0	\$0.00	0	0.0	\$0.00
DISEASE MANAGEMENT	\$887.94	9	\$98.66	30	3.3	\$29.60
BUY-IN PREMIUMS	\$0.00	0 **	\$0.00	0	0.0	\$0.00
PART-A	\$0.00	0	\$0.00	0	0.0	\$0.00
PART-B	\$0.00	0	\$0.00	0	0.0	\$0.00
MENTAL HEALTH SERVICES	\$43,168.75	43 *	\$1,003.92	706	16.4	\$61.15
PRIVATE HOME ICF/ID	\$0.00	0	\$0.00	0	0.0	\$0.00
ID/DD WAIVER	\$0.00	0	\$0.00	0	0.0	\$0.00
PSYCH REHAB-PRIVATE	\$3,317.03	2	\$1,658.52	317	158.5	\$10.46
CSTAR - PRIVATE TARGETED CASE MANAGEMENT	\$14,211.54	11	\$1,291.96	304	27.6	\$46.75
COMMUNITY SUPPORT WAIVER	\$0.00 \$0.00	0	\$0.00 \$0.00	0	0.0	\$0.00 \$0.00
CERT COMM BEHAV HLTH CLINC	\$25,640.18	31	\$827.10	85	2.7	\$301.65
PRIVATE PSYCH CARE UNDER AGE 22	\$0.00	0	\$0.00	0	0.0	\$0.00
STATE INSTITUTIONS	\$0.00	0 *	\$0.00	0	0.0	\$0.00
ICF/INTELLECTUAL DISABILITIES	\$0.00	0	\$0.00	0	0.0	\$0.00
MENTAL HOSPITAL	\$0.00	0	\$0.00	0	0.0	\$0.00
PSYCH CARE UNDER AGE 22	\$0.00	0	\$0.00	0	0.0	\$0.00
PSYCH REHAB-PUBLIC	\$0.00	0	\$0.00	0	0.0	\$0.00
CSTAR - PUBLIC	\$0.00	0	\$0.00	0	0.0	\$0.00
TARGETED CASE MANAGEMENT FSD CASE MANAGEMENT	\$0.00 \$0.00	0	\$0.00 \$0.00	0	0.0	\$0.00 \$0.00
EPSDT SERVICES EPSDT SCREENINGS	\$1,007.57 \$0.00	<u> </u>	\$335.86 \$0.00	33	<u> </u>	\$30.53 \$0.00
EPSDT REFERRAL SERVICES	\$1,007.57	3	\$335.86	33	11.0	\$30.53
EPSDT TARGETED CASE MGMT	\$0.00	0	\$0.00	0	0.0	\$0.00
MANAGED CARE PREMIUMS	\$0.00	0 *	\$0.00	0	0.0	\$0.00
ΤΟΤΑΙ		2.240 *				
TOTAL	\$2,427,045.35	2,240 *	\$1,083.50	0	0.0	\$0.00

ELIGIBILITY CATEGORY: PRESUMPTIVE ELIGIBILITY FOR KIDS NUMBER OF ELIGIBLES ENROLLED ON 09/30/24: 597

	EXPENDITURES	RECIPIENTS	COST PER RECIPIENT	UNITS OF SERVICE	UNITS PER RECIPIENT	COST PER SERVICE
NURSING FACILITIES	\$0.00	0 *	\$0.00	0	0.0	\$0.00
HOSPITALS	\$553,640.89	258 *	\$2,145.89	1,503	5.8	\$368.36
INPATIENT	\$381,956.74	34	\$11,234.02	167	4.9	\$2,287.17
OUTPATIENT	\$171,684.15	242	\$709.44	1,336	5.5	\$128.51
DENTAL SERVICES	\$18,546.22	29 *	\$639.52	157	5.4	\$118.13
PHARMACY	\$63,878.98	477 *	\$133.92	957	2.0	\$66.75
PART D - COPAYS	\$0.00	0 *	\$0.00	0	0.0	\$0.00
	620C 42C 47	F70 *	<u> </u>	F 400		
PHYSICIAN RELATED PHYSICIAN	\$206,426.47 \$2,514.70	<u> </u>	\$356.52	5,400	9.3	\$38.23 \$228.61
CLINIC	\$70,658.29	203	\$279.41 \$348.07	4,088	20.1	\$17.28
FAMILY PLANNING	\$2,040.46	203	\$92.75	23	1.0	\$88.72
X-RAY AND LAB	\$2,626.72	53	\$49.56	202	3.8	\$13.00
NURSE PRACTITIONER	\$0.00	0	\$0.00	0	0.0	\$0.00
PODIATRY	\$75.21	1	\$75.21	1	1.0	\$75.21
CRNA SERVICES	\$0.00	0	\$0.00	0	0.0	\$0.00
RURAL HEALTH CLINICS	\$5,977.51	40	\$149.44	43	1.1	\$139.01
CASE MANAGEMENT	\$0.00	0	\$0.00	0	0.0	\$0.00
FED QUALIFIED HEALTH CARE	\$120,845.92	301	\$401.48	1,002	3.3	\$120.60
PSYCHOLOGIST SERVICES	\$1.687.66	7	\$241.09	30	4.3	\$56.26
IN-HOME SERVICES	\$0.00	0 *	\$0.00	0	0.0	\$0.00
HOME HEALTH SERVICES	\$0.00	0	\$0.00	0	0.0	\$0.00
ADULT DAY HEALTH CARE	\$0.00	0	\$0.00	0	0.0	\$0.00
AGED AND DISABLED WAIVER	\$0.00	0	\$0.00	0	0.0	\$0.00
PERSONAL CARE	\$0.00	0	\$0.00	0	0.0	\$0.00
AIDS WAIVER	\$0.00	0	\$0.00	0	0.0	\$0.00
PHYSICAL DISABLED WAIVER	\$0.00	0	\$0.00	0	0.0	\$0.00
	\$0.00	0	\$0.00	0	0.0	\$0.00
FAMILY CARE GIVING WAIVER BRAIN INJURY WAIVER	\$0.00 \$0.00	0	\$0.00 \$0.00	0	0.0	\$0.00 \$0.00
Biolit insolit writer	<i></i>			U	0.0	
REHAB AND SPECIALTY SERVICES	\$32,271.26	3,404 *	\$9.48	7,807	2.3	\$4.13
AUDIOLOGY SERVICES	\$0.00	0	\$0.00	0	0.0	\$0.00
OPTOMETRIC SERVICES	\$3,003.15	19	\$158.06	67	3.5	\$44.82
DURABLE MEDICAL EQUIPMENT	\$510.59	4	\$127.65	23	5.8	\$22.20
AMBULANCE SERVICES	\$18,882.81	15	\$1,258.85	529	35.3	\$35.70
REHABILITATION CENTER	\$0.00	0	\$0.00	0	0.0	\$0.00
HOSPICE NON-EMERGENCY TRANS	\$0.00 \$9.837.02	<u> </u>	\$0.00 \$2.89	7.187	0.0	\$0.00 \$1.37
NON-PARTICIPATING PROV	\$9,837.02	3,400	\$0.00	0	0.0	\$0.00
COMPREHENSIVE DAY REHAB	\$0.00	0	\$0.00	0	0.0	\$0.00
DISEASE MANAGEMENT	\$37.69	1	\$37.69	1	1.0	\$37.69
BUY-IN PREMIUMS	\$0.00	0 **	\$0.00	0	0.0	\$0.00
PART-A	\$0.00	0	\$0.00	0	0.0	\$0.00
PART-B	\$0.00	0	\$0.00	0	0.0	\$0.00
MENTAL HEALTH SERVICES	\$279,799.64	285 *	\$981.75	3,032	10.6	\$92.28
PRIVATE HOME ICF/ID	\$0.00	0	\$0.00	<u>5,052</u> 0	0.0	\$0.00
ID/DD WAIVER	\$0.00	0	\$0.00	0	0.0	\$0.00
PSYCH REHAB-PRIVATE	\$0.00	0	\$0.00	0	0.0	\$0.00
CSTAR - PRIVATE	\$14,107.87	4	\$3,526.97	58	14.5	\$243.24
TARGETED CASE MANAGEMENT	\$3,939.84	16	\$246.24	456	28.5	\$8.64
COMMUNITY SUPPORT WAIVER	\$14,001.40	3	\$4,667.13	1,773	591.0	\$7.90
CERT COMM BEHAV HLTH CLINC	\$247,750.53	270	\$917.59	745	2.8	\$332.55
PRIVATE PSYCH CARE UNDER AGE 22	\$0.00	0	\$0.00	0	0.0	\$0.00
STATE INSTITUTIONS	\$1,667.52	3 *	\$555.84	193	64.3	\$8.64
ICF/INTELLECTUAL DISABILITIES	\$0.00	0	\$0.00	0	0.0	\$0.00
MENTAL HOSPITAL	\$0.00	0	\$0.00	0	0.0	\$0.00
PSYCH CARE UNDER AGE 22	\$0.00	0	\$0.00	0	0.0	\$0.00
PSYCH REHAB-PUBLIC	\$0.00	0	\$0.00	0	0.0	\$0.00
CSTAR - PUBLIC	\$0.00	0	\$0.00	0	0.0	\$0.00
TARGETED CASE MANAGEMENT FSD CASE MANAGEMENT	\$1,667.52 \$0.00	3	\$555.84 \$0.00	193 0	64.3	\$8.64 \$0.00
	50.00	U	ŞU.UU	0	0.0	ŞU.UU
EPSDT SERVICES	\$203,680.32	738 *	\$275.99	3,852	5.2	\$52.88
EPSDT SCREENINGS	\$48,939.01	206	\$237.57	427	2.1	\$114.61
EPSDT REFERRAL SERVICES	\$154,741.31	646	\$239.54	3,425	5.3	\$45.18
EPSDT TARGETED CASE MGMT	\$0.00	0	\$0.00	0	0.0	\$0.00
MANAGED CARE PREMIUMS	\$0.00	0 *	\$0.00	0	0.0	\$0.00

* Unduplicated total. ** Recipients are not added to the total.

ELIGIBILITY CATEGORY: INDEPENDENT FOSTER CARE CHILDREN AGE 18-26 NUMBER OF ELIGIBLES ENROLLED ON 09/30/24: 4,056

	EXPENDITURES	RECIPIENTS	COST PER RECIPIENT	UNITS OF SERVICE	UNITS PER RECIPIENT	COST PER SERVICE
NURSING FACILITIES	\$0.00	0 *	\$0.00	0	0.0	\$0.00
HOSPITALS	\$262.597.22	273 *	\$961.89	1.325	4.9	\$198.19
INPATIENT	\$173,352.78	10	\$17,335.28	154	15.4	\$1,125.67
OUTPATIENT	\$89,244.44	268	\$333.00	1,171	4.4	\$76.21
DENTAL SERVICES	\$5,327.68	21 *	\$253.70	44	2.1	\$121.08
PHARMACY	\$682,084.37	912 *	\$747.90	3,060	3.4	\$222.90
PART D - COPAYS	\$128.75	26 *	\$4.95	206	7.9	\$0.63
						· · · · · · · · · · · · · · · · · · ·
PHYSICIAN RELATED	\$77,599.14	328 *	\$236.58	2,643	8.1	\$29.36
PHYSICIAN	\$302.74	2	\$151.37	3	1.5	\$100.91
CLINIC	\$32,755.77	165	\$198.52	2,134	12.9	\$15.35
FAMILY PLANNING	\$9,649.96		\$125.32	79	1.0	\$122.15
X-RAY AND LAB	\$8,695.69	48	\$181.16	215	4.5	\$40.45
NURSE PRACTITIONER	\$1.80	1	\$1.80	1	1.0	\$1.80
	\$185.82	2	\$92.91	2	1.0	\$92.91
CRNA SERVICES RURAL HEALTH CLINICS	\$0.00 \$7,846.05	046	\$0.00 \$170.57	0 61	0.0	\$0.00 \$128.62
CASE MANAGEMENT	\$0.00	0	\$170.37	0	0.0	\$0.00
FED QUALIFIED HEALTH CARE	\$17,381.27	53	\$327.95	137	2.6	\$126.87
PSYCHOLOGIST SERVICES	\$780.04	8	\$97.51	137	1.4	\$70.91
IN-HOME SERVICES	\$27,398.72	5 *	\$5.479.74	2,492	498.4	\$10.99
HOME HEALTH SERVICES	\$0.00	0	\$0.00	0	0.0	\$0.00
ADULT DAY HEALTH CARE	\$0.00	0	\$0.00	0	0.0	\$0.00
AGED AND DISABLED WAIVER	\$0.00	0	\$0.00	0	0.0	\$0.00
PERSONAL CARE	\$7,036.34	4	\$1,759.09	1,160	290.0	\$6.07
AIDS WAIVER	\$0.00	0	\$0.00	0	0.0	\$0.00
PHYSICAL DISABLED WAIVER	\$20,362.38	1	\$20,362.38	1,332	1,332.0	\$15.29
INDEPENDENT LIVING WAIVER	\$0.00	0	\$0.00	0	0.0	\$0.00
FAMILY CARE GIVING WAIVER	\$0.00	0	\$0.00	0	0.0	\$0.00
BRAIN INJURY WAIVER	\$0.00	0	\$0.00	0	0.0	\$0.00
REHAB AND SPECIALTY SERVICES	\$13,386.58	2,824 *	\$4.74	4,937	1.8	\$2.71
AUDIOLOGY SERVICES	\$0.00	0	\$0.00	0	0.0	\$0.00
OPTOMETRIC SERVICES	\$674.77		\$112.46	17	2.8	\$39.69
DURABLE MEDICAL EQUIPMENT	\$1,120.33	9	\$124.48	731	81.2	\$1.53
AMBULANCE SERVICES	\$8,743.03	16	\$546.44	291	18.2	\$30.04
REHABILITATION CENTER	\$0.00	0	\$0.00	0	0.0	\$0.00
	\$0.00	0	\$0.00	0	0.0	\$0.00
NON-EMERGENCY TRANS	\$2,476.69	2,809	\$0.88	3,886	1.4	\$0.64
NON-PARTICIPATING PROV COMPREHENSIVE DAY REHAB	\$0.00	0	\$0.00	0	0.0	\$0.00
DISEASE MANAGEMENT	\$0.00 \$371.76	0	\$0.00 \$92.94	0	0.0	\$0.00 \$30.98
BUY-IN PREMIUMS	\$0.00	0 **	\$0.00	0	0.0	\$0.00
PART-A PART-B	\$0.00 \$0.00	0	\$0.00 \$0.00	0	0.0	\$0.00 \$0.00
	\$4,577,118.03	430 *	\$10,644.46	107,038	248.9	\$42.76
PRIVATE HOME ICF/ID	\$0.00	0	\$0.00	0	0.0	\$0.00
ID/DD WAIVER PSYCH REHAB-PRIVATE	\$4,082,853.64 \$35.147.94	231	\$17,674.69	85,104	368.4	\$47.97
CSTAR - PRIVATE	\$28.352.62	<u>5</u> 14	\$7,029.59 \$2,025.19	778	<u>155.6</u> 10.4	\$45.18 \$194.20
TARGETED CASE MANAGEMENT	\$113,529.60	227	\$500.13	13,140	57.9	\$8.64
COMMUNITY SUPPORT WAIVER	\$56,979.04	15	\$3,798.60	7,088	472.5	\$8.04
CERT COMM BEHAV HLTH CLINC	\$260,255.19	160	\$1,626.59	782	4.9	\$332.81
PRIVATE PSYCH CARE UNDER AGE 22	\$0.00	0	\$0.00	0	0.0	\$0.00
STATE INSTITUTIONS	\$76,088.72	55 *	\$1,383.43	2,205	40.1	\$34.51
ICF/INTELLECTUAL DISABILITIES	\$76,088.72	0	\$1,383.43	2,205	40.1	\$0.00
MENTAL HOSPITAL	\$0.00	0	\$0.00	0	0.0	\$0.00
PSYCH CARE UNDER AGE 22	\$57,573.20	2	\$28,786.60	62	31.0	\$928.60
PSYCH REHAB-PUBLIC	\$0.00	0	\$0.00	0	0.0	\$0.00
CSTAR - PUBLIC	\$0.00	0	\$0.00	0	0.0	\$0.00
TARGETED CASE MANAGEMENT	\$18,515.52	53	\$349.35	2,143	40.4	\$8.64
FSD CASE MANAGEMENT	\$0.00	0	\$0.00	0	0.0	\$0.00
EPSDT SERVICES	\$7,063.50	14 *	\$504.54	102	7.3	\$69.25
EPSDT SCREENINGS	\$0.00	0	\$0.00	0	0.0	\$0.00
EPSDT REFERRAL SERVICES EPSDT TARGETED CASE MGMT	\$7,063.50 \$0.00	<u> </u>	\$504.54 \$0.00	<u> </u>	7.3	\$69.25 \$0.00
MANAGED CARE PREMIUMS				-		
	\$2,104,117.91	2,797 *	\$752.28	0	0.0	\$0.00
TOTAL	\$7,832,910.62	3,611 *	\$2,169.18	0	0.0	\$0.00

ELIGIBILITY CATEGORY: SHOW ME HEALTHY BABIES NUMBER OF ELIGIBLES ENROLLED ON 09/30/24: 5,843

	EXPENDITURES	RECIPIENTS	COST PER RECIPIENT	UNITS OF SERVICE	UNITS PER RECIPIENT	COST PER SERVICE
NURSING FACILITIES	\$0.00	0 *	\$0.00	0	0.0	\$0.00
HOSPITALS	\$361.862.48	399 *	\$906.92	1,608	4.0	\$225.04
INPATIENT	\$313,266.20	28	\$11,188.08	276	9.9	\$1,135.02
OUTPATIENT	\$48,596.28	383	\$126.88	1,332	3.5	\$36.48
DENTAL SERVICES	\$519.20	3 *	\$173.07	8	2.7	\$64.90
PHARMACY	\$98,842.51	917 *	\$107.79	1,851	2.0	\$53.40
PART D - COPAYS	\$3.71	2 *	\$1.86	4	2.0	\$0.93
PHYSICIAN RELATED	\$146,151.74	531 *	\$275.24	3,919	7.4	\$37.29
PHYSICIAN	\$784.09	8	\$98.01	10	1.3	\$78.41
	\$40,323.83	162	\$248.91	2,937	18.1	\$13.73
FAMILY PLANNING X-RAY AND LAB	\$37,569.45 \$13,846.93	<u> </u>	\$332.47 \$282.59	<u> </u>	1.0	\$326.69 \$39.12
NURSE PRACTITIONER	\$13,840.93	0	\$0.00	0	0.0	\$0.00
PODIATRY	\$0.00	0	\$0.00	0	0.0	\$0.00
CRNA SERVICES	\$0.00	0	\$0.00	0	0.0	\$0.00
RURAL HEALTH CLINICS	\$2,711.35	11	\$246.49	16	1.5	\$169.46
CASE MANAGEMENT	\$2,301.50	14	\$164.39	14	1.0	\$164.39
FED QUALIFIED HEALTH CARE	\$48,614.59	234	\$207.75	473	2.0	\$102.78
PSYCHOLOGIST SERVICES	\$0.00	0	\$0.00	0	0.0	\$0.00
IN-HOME SERVICES	\$0.00	0 *	\$0.00	0	0.0	\$0.00
HOME HEALTH SERVICES	\$0.00	0	\$0.00	0	0.0	\$0.00
ADULT DAY HEALTH CARE	\$0.00	0	\$0.00	0	0.0	\$0.00
AGED AND DISABLED WAIVER	\$0.00	0	\$0.00	0	0.0	\$0.00
PERSONAL CARE	\$0.00	0	\$0.00	0	0.0	\$0.00
AIDS WAIVER	\$0.00	0	\$0.00	0	0.0	\$0.00
PHYSICAL DISABLED WAIVER	\$0.00	0	\$0.00	0	0.0	\$0.00
INDEPENDENT LIVING WAIVER FAMILY CARE GIVING WAIVER	\$0.00	0	\$0.00	0	0.0	\$0.00
BRAIN INJURY WAIVER	\$0.00 \$0.00	0	\$0.00 \$0.00	0	0.0	\$0.00 \$0.00
BRAININJORT WAIVER	30.00	U	\$0.00	0	0.0	\$0.00
REHAB AND SPECIALTY SERVICES	\$2,379.81	4,143 *	\$0.57	9,112	2.2	\$0.26
AUDIOLOGY SERVICES	\$182.50	5	\$36.50	5	1.0	\$36.50
OPTOMETRIC SERVICES	\$0.00	0	\$0.00	0	0.0	\$0.00
DURABLE MEDICAL EQUIPMENT	\$0.00	0	\$0.00	0	0.0	\$0.00
AMBULANCE SERVICES	\$298.31	2	\$149.16	45	22.5	\$6.63
REHABILITATION CENTER	\$0.00	0	\$0.00	0	0.0	\$0.00
	\$0.00	0	\$0.00	0	0.0	\$0.00
NON-EMERGENCY TRANS	\$1,831.84	4,139	\$0.44	9,060	2.2	\$0.20
NON-PARTICIPATING PROV COMPREHENSIVE DAY REHAB	\$0.00 \$0.00	0	\$0.00 \$0.00	0	0.0	\$0.00 \$0.00
DISEASE MANAGEMENT	\$67.16	2	\$33.58	2	1.0	\$33.58
	<i>\$07.10</i>		<i></i>		1.0	<i>ç</i> ,,,,,,,,,,,,,,,,,,,,,,,,,,,,,,,,,,,,
BUY-IN PREMIUMS	\$0.00	0 **	\$0.00	0	0.0	\$0.00
PART-A	\$0.00	0	\$0.00	0	0.0	\$0.00
PART-B	\$0.00	0	\$0.00	0	0.0	\$0.00
MENTAL HEALTH SERVICES	\$2,693.84	2 *	\$1,346.92	8	4.0	\$336.73
PRIVATE HOME ICF/ID	\$0.00	0	\$0.00	0	0.0	\$0.00
ID/DD WAIVER	\$0.00	0	\$0.00	0	0.0	\$0.00
PSYCH REHAB-PRIVATE	\$0.00	0	\$0.00	0	0.0	\$0.00
CSTAR - PRIVATE	\$0.00	0	\$0.00	0	0.0	\$0.00
TARGETED CASE MANAGEMENT	\$0.00	0	\$0.00	0	0.0	\$0.00
COMMUNITY SUPPORT WAIVER	\$0.00	0	\$0.00	0	0.0	\$0.00
CERT COMM BEHAV HLTH CLINC PRIVATE PSYCH CARE UNDER AGE 22	\$2,693.84 \$0.00	2	\$1,346.92 \$0.00	8	4.0	\$336.73 \$0.00
	\$0.00	0 *	\$0.00	0	0.0	\$0.00
ICF/INTELLECTUAL DISABILITIES	\$0.00	0	\$0.00	0	0.0	\$0.00
MENTAL HOSPITAL PSYCH CARE UNDER AGE 22	\$0.00 \$0.00	0	\$0.00 \$0.00	0	0.0	\$0.00 \$0.00
PSYCH REHAB-PUBLIC	\$0.00	0	\$0.00	0	0.0	\$0.00
CSTAR - PUBLIC	\$0.00	0	\$0.00	0	0.0	\$0.00
TARGETED CASE MANAGEMENT	\$0.00	0	\$0.00	0	0.0	\$0.00
FSD CASE MANAGEMENT	\$0.00	0	\$0.00	0	0.0	\$0.00
EPSDT SERVICES	\$7,522.98	32 *	\$235.09	57	1.8	\$131.98
EPSDT SCREENINGS	\$406.57	2	\$203.29	3	1.5	\$135.52
EPSDT REFERRAL SERVICES EPSDT TARGETED CASE MGMT	\$7,116.41 \$0.00	<u>31</u> 0	\$229.56 \$0.00	54 0	1.7 0.0	\$131.79 \$0.00
MANAGED CARE PREMIUMS	\$1,482,332.45	4,173 *	\$355.22	0	0.0	\$0.00
TOTAL	\$2,102,308.72	5,200 *	\$404.29	0	0.0	\$0.00

ELIGIBILITY CATEGORY: ADULT EXPANSION NUMBER OF ELIGIBLES ENROLLED ON 09/30/24: 335,174

	EXPENDITURES	RECIPIENTS	COST PER RECIPIENT	UNITS OF SERVICE	UNITS PER RECIPIENT	COST PER SERVICE
NURSING FACILITIES	\$2,471,393.14	334 *	\$7,399.38	1,560	4.7	\$1,584.23
HOSPITALS	\$26,649,128.23	22,657 *	\$1,176.20	151,359	6.7	\$176.07
INPATIENT	\$15,641,046.29	1,002	\$15,609.83	11,311	11.3	\$1,382.82
OUTPATIENT	\$11,008,081.94	22,191	\$496.06	140,048	6.3	\$78.60
DENTAL SERVICES	\$85,751.36	376 *	\$228.06	722	1.9	\$118.77
	565,751.50	570	\$228.00	122	1.5	Ş110.77
PHARMACY	\$58,087,594.94	112,664 *	\$515.58	429,628	3.8	\$135.20
PART D - COPAYS	\$4,535.53	1,199 *	\$3.78	7,403	6.2	\$0.61
PHYSICIAN RELATED	\$6,115,068.15	20,619 *	\$296.57	185,767	9.0	\$32.92
PHYSICIAN	\$9,819.90	55	\$178.54	114	2.1	\$86.14
CLINIC	\$3,414,447.32	8,350	\$408.92	152,493	18.3	\$22.39
FAMILY PLANNING	\$478,842.05	5,576	\$85.88	6,030	1.1	\$79.41
X-RAY AND LAB	\$226,541.18	1,568	\$144.48	7,145	4.6	\$31.71
NURSE PRACTITIONER	\$819.18	4	\$204.80	9	2.3	\$91.02
PODIATRY	\$17,305.83	136	\$127.25	217	1.6	\$79.75
CRNA SERVICES RURAL HEALTH CLINICS	\$0.00 \$184,925.17	<u> </u>	\$0.00 \$189.67	0	0.0	\$0.00
CASE MANAGEMENT	\$184,925.17	975	\$189.67	1,288	1.3	\$143.58 \$174.57
FED QUALIFIED HEALTH CARE	\$1,756,528.06	5,869	\$299.29	18,066	3.1	\$97.23
PSYCHOLOGIST SERVICES	\$25,664.89	167	\$153.68	404	2.4	\$63.53
	\$23,004.05	107	00.00	404	2.4	
IN-HOME SERVICES	\$4,943,841.71	3,358 *	\$1,472.26	936,963	279.0	\$5.28
HOME HEALTH SERVICES	\$10,984.54	16	\$686.53	186	11.6	\$59.06
ADULT DAY HEALTH CARE	\$0.00	0	\$0.00	0	0.0	\$0.00
AGED AND DISABLED WAIVER	\$179.08	1	\$179.08	22	22.0	\$8.14
PERSONAL CARE	\$4,915,375.89	3,273	\$1,501.80	935,622	285.9	\$5.25
AIDS WAIVER	\$0.00	0	\$0.00	0	0.0	\$0.00
PHYSICAL DISABLED WAIVER	\$17,302.20	1	\$17,302.20	1,133	1,133.0	\$15.27
INDEPENDENT LIVING WAIVER	\$0.00	0	\$0.00	0	0.0	\$0.00
FAMILY CARE GIVING WAIVER	\$0.00	0	\$0.00	0	0.0	\$0.00
BRAIN INJURY WAIVER	\$0.00	0	\$0.00	0	0.0	\$0.00
REHAB AND SPECIALTY SERVICES	\$1,014,754.15	332,089 *	\$3.06	476,024	1.4	\$2.13
AUDIOLOGY SERVICES	\$300.00	13	\$23.08	15	1.1	\$20.00
OPTOMETRIC SERVICES	\$18.184.08	141	\$128.97	371	2.6	\$49.01
DURABLE MEDICAL EQUIPMENT	\$112,811.10	355	\$317.78	10,975	30.9	\$10.28
AMBULANCE SERVICES	\$570,505.65	854	\$668.04	19,596	23.0	\$29.11
REHABILITATION CENTER	\$213.88	3	\$71.29	15	5.0	\$14.26
HOSPICE	\$104,803.99	19	\$5,516.00	574	30.2	\$182.59
NON-EMERGENCY TRANS	\$147,932.20	331,917	\$0.45	442,861	1.3	\$0.33
NON-PARTICIPATING PROV	\$0.00	0	\$0.00	0	0.0	\$0.00
COMPREHENSIVE DAY REHAB	\$0.00	0	\$0.00	0	0.0	\$0.00
DISEASE MANAGEMENT	\$60,003.25	497	\$120.73	1,617	3.3	\$37.11
BUY-IN PREMIUMS	\$0.00	0 **	\$0.00	0	0.0	\$0.00
PART-A	\$0.00	0	\$0.00	0	0.0	\$0.00
PART-B	\$0.00	0	\$0.00	0	0.0	\$0.00
MENTAL HEALTH SERVICES	\$16,619,549.02	13,410 *	\$1,239.34	159,788	11.9	\$104.01
PRIVATE HOME ICF/ID	\$0.00	0	\$0.00	0	0.0	\$0.00
ID/DD WAIVER	\$328,764.68	28	\$11,741.60	8,878	317.1	\$37.03
PSYCH REHAB-PRIVATE	\$543,295.55	461	\$1,178.52	14,219	30.8	\$38.21
CSTAR - PRIVATE	\$3,119,390.33	3,318	\$940.14	69,951	21.1	\$44.59
TARGETED CASE MANAGEMENT	\$134,360.64	525	\$255.93	15,551	29.6	\$8.64
COMMUNITY SUPPORT WAIVER	\$113,064.13	29	\$3,898.76	12,867	443.7	\$8.79
CERT COMM BEHAV HLTH CLINC	\$12,380,673.69	9,352	\$1,323.85	38,322	4.1	\$323.07
PRIVATE PSYCH CARE UNDER AGE 22	\$0.00	0	\$0.00	0	0.0	\$0.00
STATE INSTITUTIONS	\$17,789.76	86 *	\$206.86	2,059	23.9	\$8.64
ICF/INTELLECTUAL DISABILITIES	\$0.00	0	\$200.80	2,039	0.0	\$0.00
MENTAL HOSPITAL	\$0.00	0	\$0.00	0	0.0	\$0.00
PSYCH CARE UNDER AGE 22	\$0.00	0	\$0.00	0	0.0	\$0.00
PSYCH REHAB-PUBLIC	\$0.00	0	\$0.00	0	0.0	\$0.00
CSTAR - PUBLIC	\$0.00	0	\$0.00	0	0.0	\$0.00
TARGETED CASE MANAGEMENT FSD CASE MANAGEMENT	\$17,789.76 \$0.00	86	\$206.86 \$0.00	2,059	23.9	\$8.64 \$0.00
EPSDT SERVICES	\$152,194.74	501 *	\$303.78	3,173	6.3	\$47.97
EPSDT SCREENINGS	\$616.86	3	\$205.62	3	1.0	\$205.62
EPSDT REFERRAL SERVICES EPSDT TARGETED CASE MGMT	\$151,577.88 \$0.00	<u>498</u> 0	\$304.37 \$0.00	3,170	6.4	<u>\$47.82</u> \$0.00
MANAGED CARE PREMIUMS	\$152,279,921.48	318,830 *	\$477.62	0	0.0	\$0.00
TOTAL	\$268,441,522.21	337,929 *	\$794.37	531,052	1.6	\$505.49

ELIGIBILITY CATEGORY: WOMEN'S HEALTH SERVICES NUMBER OF ELIGIBLES ENROLLED ON 09/30/24: 25,641

	EXPENDITURES	RECIPIENTS	COST PER RECIPIENT	UNITS OF SERVICE	UNITS PER RECIPIENT	COST PER SERVICE
NURSING FACILITIES	\$0.00	0 *	\$0.00	0	0.0	\$0.00
HOSPITALS	\$7,392.58	50 *	\$147.85	105	2.1	\$70.41
INPATIENT	\$0.00	0	\$0.00	0	0.0	\$0.00
OUTPATIENT	\$7,392.58	50	\$147.85	105	2.1	\$70.41
DENTAL SERVICES	\$0.00	0 *	\$0.00	0	0.0	\$0.00
	50.00				0.0	30.00
PHARMACY	\$14,298.53	787 *	\$18.17	876	1.1	\$16.32
PART D - COPAYS	\$18.44	13 *	\$1.42	20	1.5	\$0.92
	¢70 001 22	701 *	¢101.12	1 202	1.0	¢(2) 07
PHYSICIAN RELATED	\$76,961.32	761 *	\$101.13	1,203	<u>1.6</u> 0.0	\$63.97
PHYSICIAN	\$0.00 \$2.200.11	0	\$0.00	0 50		\$0.00
	\$3,209.11	43	\$74.63		1.2	\$64.18
FAMILY PLANNING	\$57,073.96	608	\$93.87	680	1.1	\$83.93
X-RAY AND LAB	\$10,319.83	107	\$96.45	413	3.9	\$24.99
NURSE PRACTITIONER	\$0.00	0	\$0.00	0	0.0	\$0.00
PODIATRY	\$0.00	0	\$0.00	0	0.0	\$0.00
CRNA SERVICES	\$0.00	0	\$0.00	0	0.0	\$0.00
RURAL HEALTH CLINICS	\$1,539.94	10	\$153.99	10	1.0	\$153.99
CASE MANAGEMENT	\$0.00	0	\$0.00	0	0.0	\$0.00
FED QUALIFIED HEALTH CARE	\$4,818.48	34	\$141.72	50	1.5	\$96.37
PSYCHOLOGIST SERVICES	\$0.00	0	\$0.00	0	0.0	\$0.00
IN-HOME SERVICES	\$0.00	0 *	\$0.00	0	0.0	\$0.00
HOME HEALTH SERVICES	\$0.00	0	\$0.00	0	0.0	\$0.00
ADULT DAY HEALTH CARE	\$0.00	0	\$0.00	0	0.0	\$0.00
AGED AND DISABLED WAIVER	\$0.00	0	\$0.00	0	0.0	\$0.00
PERSONAL CARE	\$0.00	0	\$0.00	0	0.0	\$0.00
AIDS WAIVER	\$0.00	0	\$0.00	0	0.0	\$0.00
PHYSICAL DISABLED WAIVER	\$0.00	0	\$0.00	0	0.0	\$0.00
INDEPENDENT LIVING WAIVER	\$0.00	0	\$0.00	0	0.0	\$0.00
FAMILY CARE GIVING WAIVER	\$0.00	0	\$0.00	0	0.0	\$0.00
BRAIN INJURY WAIVER	\$0.00	0	\$0.00	0	0.0	\$0.00
	¢0.00	*	¢0.00			ćo oo
REHAB AND SPECIALTY SERVICES	\$0.00	0 *	\$0.00	0	0.0	\$0.00
	\$0.00	0	\$0.00	0	0.0	\$0.00
	\$0.00	0	\$0.00	0	0.0	\$0.00
	\$0.00	0	\$0.00	0	0.0	\$0.00
AMBULANCE SERVICES	\$0.00	0	\$0.00	0	0.0	\$0.00
REHABILITATION CENTER	\$0.00	0	\$0.00	0	0.0	\$0.00
HOSPICE	\$0.00	0	\$0.00	0	0.0	\$0.00
NON-EMERGENCY TRANS	\$0.00	0	\$0.00	0	0.0	\$0.00
NON-PARTICIPATING PROV	\$0.00	0	\$0.00	0	0.0	\$0.00
COMPREHENSIVE DAY REHAB	\$0.00	0	\$0.00	0	0.0	\$0.00
DISEASE MANAGEMENT	\$0.00	0	\$0.00	0	0.0	\$0.00
BUY-IN PREMIUMS	\$0.00	0 **	\$0.00	0	0.0	\$0.00
PART-A	\$0.00	0	\$0.00	0	0.0	\$0.00
PART-B	\$0.00	0	\$0.00	0	0.0	\$0.00
MENTAL HEALTH SERVICES	ćo oo	0 *	¢o oo	0	0.0	¢0.00
PRIVATE HOME ICF/ID	\$0.00		\$0.00	0	0.0	\$0.00 \$0.00
	\$0.00	0	\$0.00	~~~~~	0.0	\$0.00
ID/DD WAIVER PSYCH REHAB-PRIVATE	\$0.00 \$0.00	0	\$0.00 \$0.00	0	0.0	\$0.00 \$0.00
CSTAR - PRIVATE				~~~~~		\$0.00 \$0.00
	\$0.00	0	\$0.00	0	0.0	\$0.00
	\$0.00	0	\$0.00	0	0.0	\$0.00
COMMUNITY SUPPORT WAIVER	\$0.00	0	\$0.00	0	0.0	\$0.00
CERT COMM BEHAV HLTH CLINC	\$0.00	0	\$0.00	0	0.0	\$0.00
PRIVATE PSYCH CARE UNDER AGE 22	\$0.00	0	\$0.00	0	0.0	\$0.00
STATE INSTITUTIONS	\$0.00	0 *	\$0.00	0	0.0	\$0.00
ICF/INTELLECTUAL DISABILITIES	\$0.00	0	\$0.00	0	0.0	\$0.00
MENTAL HOSPITAL	\$0.00	0	\$0.00	0	0.0	\$0.00
PSYCH CARE UNDER AGE 22	\$0.00	0	\$0.00	0	0.0	\$0.00
PSYCH REHAB-PUBLIC	\$0.00	0	\$0.00	0	0.0	\$0.00
CSTAR - PUBLIC	\$0.00	0	\$0.00	0	0.0	\$0.00
TARGETED CASE MANAGEMENT	\$0.00	0	\$0.00	0	0.0	\$0.00
FSD CASE MANAGEMENT	\$0.00	0	\$0.00	0	0.0	\$0.00
EPSDT SERVICES	\$38.71	1 *	\$38.71	1	1.0	\$38.71
EPSDT SCREENINGS	\$0.00	0	\$0.00	0	0.0	\$0.00
EPSDT REFERRAL SERVICES	\$38.71	1	\$38.71	1	1.0	\$38.71
EPSDT TARGETED CASE MGMT	\$0.00	0	\$0.00	0	0.0	\$0.00
MANAGED CARE PREMIUMS	\$0.00	0 *	\$0.00	0	0.0	\$0.00
IVIANAGED CARE PREIVIIUIVIS	\$0.00	U *	50.00	U	0.0	ŞU.UU
TOTAL	\$98.709.58	1,504 *	\$65.63	0	0.0	\$0.00

* Unduplicated total. ** Recipients are not added to the total. Note: The number of eligibles enrolled on the last day of the month is a point in time count of eligibles active on that date.