

Family Support Division MO HealthNet Division

MONTHLY MANAGEMENT REPORT

May 2017

Missouri Department of Social Services Research and Data Analysis 221 W. High Street Jefferson City, MO 65101

TABLE OF CONTENTS

Glossary	/	Definition of Categories of Assistance and Types of MO HealthNet Services1
Figure	1	Map of the Department of Social Services Regions
TEMPO	RARY AS	SISTANCE
Figure	2	Temporary Assistance Families – 60-Month Trend 4
Figure	3	Temporary Assistance Payments – 60-Month Trend 4
Table	1	Statewide Summary 5
Table	1A	Drug Testing7
Table	2	Applications 8-9
Table	3	Families and Payments 10-11
Table	4	Families and Persons Receiving Cash
Table	5	Work Activities
Table	6	Reviews
MO HEA	ALTHNET	
Table	7	
	7	Statewide Eligibility Summary
Table	8	Statewide Eligibility Summary
Table Table		
	8	Eligibility by Region24-25
Table	8	Eligibility by Region
Table Table	8 9 10	Eligibility by Region
Table Table Table	8 9 10 10A	Eligibility by Region
Table Table Table Table	8 9 10 10A 11	Eligibility by Region
Table Table Table Table Table	8 9 10 10A 11 12	Eligibility by Region

Table	16	MHABD Non-Blind Applications for Persons 65+ Years of Age 86-87
Table	17	MHABD Blind Applications
Table	18	MO HealthNet for the Aged, Blind and Disabled
Table	19	Qualified Medicare Beneficiary92-93
Table	20	Specified Low-Income Medicare Beneficiary
Table	21	Reviews
Figure	4	MO HealthNet Recipients – 60-Month Trend
Figure	5	MO HealthNet Payments – 60-Month Trend
Table	22	MO HealthNet Recipients and Payments by Type of Service 104-125
Table	23	MO HealthNet Recipients and Payments by Eligibility Category 126-154
Table	24	Women's Health Services Recipients and Payments
FOOD S	TAMPS	
FOOD S	TAMPS 6	Food Stamp Households – 60-Month Trend
		Food Stamp Households – 60-Month Trend
Figure	6	·
Figure Figure	6 7	Food Stamp Benefits – 60-Month Trend
Figure Figure Table	6 7 25	Food Stamp Benefits – 60-Month Trend
Figure Figure Table Table	6 7 25 26	Food Stamp Benefits – 60-Month Trend
Figure Figure Table Table Table	6 7 25 26 27	Food Stamp Benefits – 60-Month Trend

NOTE

- Payment data is for informational purposes only and is not meant to provide an auditable account of expenditures.
- Observe caution in use of percentages when base for computations is small, especially if observations total less than 100.

GLOSSARY

DEFINITION OF CATEGORIES OF ASSISTANCE AND TYPES OF MO HEALTHNET SERVICES

AIDS Acquired Immune Deficiency Syndrome **BCCT Breast & Cervical Cancer Treatment**

BP Blind Pension

CHIP Children's Health Initiative Programs **CRNA** Certified Registered Nurse Anesthetist

CSTAR Comprehensive Substance Treatment and Rehabilitation

Community Work Experience Program/Alternative Work Experience Program CWEP/AWEP

Durable Medical Equipment DME DYS Division of Youth Services

FPSDT Early and Periodic Screening, Diagnosis and Treatment

Federally Facilitated Marketplace **FFM**

FSD Family Support Division

Homeless, Dependent, Neglected HDN

ICF/IID Intermediate Care Facilities for Individuals with Intellectual Disabilities

MHABD MO HealthNet for the Aged, Blind and Disabled

MHCC MO HealthNet for Children in Care

MHF MO HealthNet for Families MHK MO HealthNet for Kids

MOCDD Missouri Children with Developmental Disabilities MR/DD Mentally Retarded/Developmentally Disabled

NC Nursing Care - Cash program for recipients in practical or professional homes,

> domiciliary homes or boarding homes; NC-General Relief and NC-Aid to Blind Supplemental cases are included in the NC data and are not listed separately

PA **Public Assistance** PF Presumptive Eligibility

QMB Qualified Medicare Beneficiary

RCF Residential Care Facility

SAB Supplemental Aid to the Blind

Specified Low-Income Medicare Beneficiary SLMB

SNF Skilled Nursing Facility

Supplemental Security Income SSI

SSI-SP Supplemental Security Income and State Supplementation

SP State Supplementation Only **TCM Targeted Case Management** Transitional Employment Benefit TEB Transitional MO HealthNet TMH

TWHA Ticket to Work Health Assurance Program **UWHS** Uninsured Women's Health Services

Nursing Homes and Other Institutions directly reimbursed by MO HealthNet Vendor Cases

Figure 1

Department of Social Services

Regions

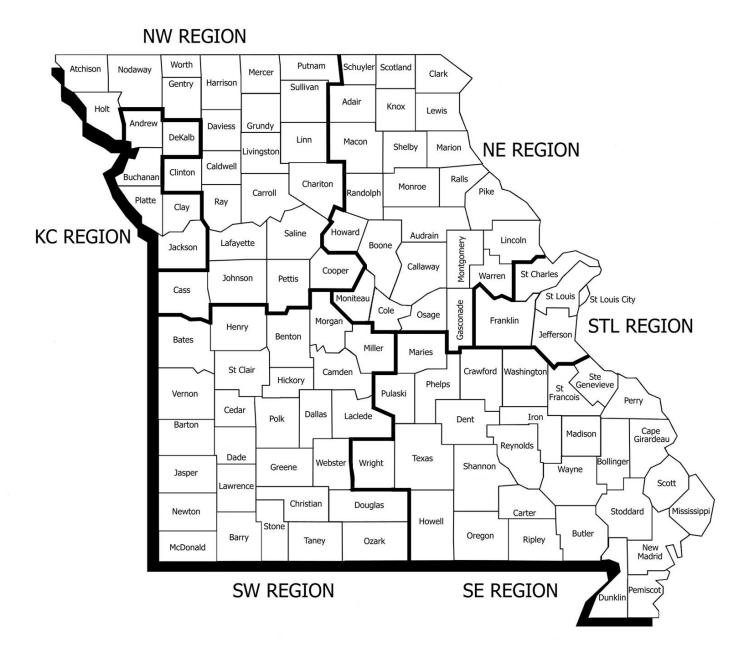




Figure 2
Temporary Assistance Families
60-Month Trend through May 2017



Figure 3
Temporary Assistance Payments
60-Month Trend through May 2017



TABLE 1 TEMPORARY ASSISTANCE MAY 2017

	NUMBER OR AMOUNT MAY-2017	NUMBER OR AMOUNT APR-2017	NUMBER OR AMOUNT MAR-2017	NUMBER OR AMOUNT MAY-2016	CHANGE FROM LAST MONTH	CHANGE FROM 2 MONTHS AGO	CHANGE FROM LAST YEAR
*** TEMPORARY ASSISTANCE							
APPLICATIONS RECEIVED	2,812	2,106	2,027	2,226	33.5%	38.7%	26.3%
APPLICATIONS APPROVED	1,119	928	921	1,091	20.6%	21.5%	2.6%
APPLICATIONS REJECTED	1,272	942	965	1,007	35.0%	31.8%	26.3%
APPLICATIONS PENDING	1,373	1,066	932	1,055	28.8%	47.3%	30.1%
CASES CLOSED	1,600	1,214	1,337	1,850	31.8%	19.7%	-13.5%
CHILDREN ONLY RECEIVING CASH							
FAMILIES	5,803	5,847	5,894	6,525	-0.8%	-1.5%	-11.1%
CHILDREN	10,186	10,270	10,347	11,396	-0.8%	-1.6%	-10.6%
PAYMENTS	\$1,125,551	\$1,135,088	\$1,146,799	\$1,262,574	-0.8%	-1.9%	-10.9%
ONE DADENT DECENTING CASH							
ONE PARENT RECEIVING CASH	6.067	6 125	6 441	0.450	1 10/	E 00/	25 69/
FAMILIES	6,067	6,135	6,441	8,153	-1.1%	-5.8%	-25.6%
CHILDREN	10,397	10,467	10,959	13,579	-0.7%	-5.1%	-23.4%
PARENTS/CARETAKERS	6,068	6,137	6,443	8,155	-1.1%	-5.8%	-25.6%
PERSONS	16,465	16,604	17,402	21,734	-0.8%	-5.4%	-24.2%
PAYMENTS	\$1,427,151	\$1,453,589	\$1,576,387	\$1,964,671	-1.8%	-9.5%	-27.4%
TWO PARENTS RECEIVING CASH							
FAMILIES	553	544	553	684	1.7%	0.0%	-19.2%
CHILDREN	1,396	1,386	1,390	1,545	0.7%	0.4%	-9.6%
PARENTS/CARETAKERS	1,099	1,083	1,098	1,357	1.5%	0.1%	-19.0%
PERSONS	2,495	2,469	2,488	2,902	1.1%	0.3%	-14.0%
PAYMENTS	\$176,917	\$174,368	\$177,764	\$206,103	1.5%	-0.5%	-14.2%
ALL RECEIVING CASH							
TOTAL FAMILIES	12,423	12,526	12,888	15,362	-0.8%	-3.6%	-19.1%
TOTAL CHILDREN	21,979	22,123	22,696	26,520	-0.7%	-3.2%	-17.1%
TOTAL PARENTS/CARETAKERS	7,167	7,220	7,541	9,512	-0.7%	-5.0%	-24.7%
TOTAL PERSONS	29,146	29,343	30,237	36,032	-0.7%	-3.6%	-19.1%
TOTAL PAYMENTS	\$2,729,619	\$2,763,045	\$2,900,950	\$3,433,348	-1.2%	-5.9%	-20.5%
AVERAGE PER FAMILY	\$219.72	\$220.58	\$225.09	\$223.50	-0.4%	-2.4%	-1.7%
*** TEB							
APPLICATIONS APPROVED	221	220	234	277	0.5%	-5.6%	-20.2%
APPLICATIONS REJECTED	168	126	153	165	33.3%	9.8%	1.8%
FAMILIES	1,001	994	1,023	1,557	0.7%	-2.2%	-35.7%
CHILDREN	1,774	1,792	1,859	2,677	-1.0%	-4.6%	-33.7%
PARENTS/CARETAKERS	984	983	1,002	1,539		-1.8%	-36.1%
PERSONS	2,758	2,775	2,861	4,216	-0.6%	-3.6%	-34.6%
PAYMENTS	\$50,100	\$49,700	\$51,150	\$77,900	0.8%	-2.1%	-35.7%
CASES CLOSED	123	85	109	150	44.7%	12.8%	-18.0%
*** TA DIVERSION							
FAMILIES	1	2	1	1	-50.0%	0.0%	0.0%
PAYMENTS	\$702	\$1,344	\$876	\$1,026	-47.8%	-19.9%	-31.6%




TABLE 1A TEMPORARY ASSISTANCE DRUG TESTING MAY 2017

	NUMBER MAY-2017	CY 2017-	NUMBER CY 2016		NUMBER CY 2014	
DRUG TESTING		TO-DATE				
# OF DRUG TEST REFERRALS DUE TO SCREENING	15	72	240	329	446	527
# OF DRUG TEST REFERRALS DUE TO HIGHWAY PATROL MATCH	0	100	224	474	442	431
COUNT OF POSITIVE DRUG TESTS	0	4	23	38	48	
COUNT OF NEGATIVE DRUG TESTS	12	37	164	255	359	
COUNT OF DID NOT COOPERATE	0	1	6	17	24	
COUNT OF NO SHOWS	0	100	285	280	603	187
COUNT OF UNABLE TO LOCATE	0	2	30	59	59	
# PENDING TESTS BUT TA CASE CLOSES	2	35	91	104	69	
TREATMENT	_					
# THAT WAIVED DRUG TEST AND IN TREATMENT	3	11	35	48	41	61
# IN TREATMENT FROM SCREENING & TESTED POSITIVE	0	2	22	25	11	7
# IN TREATMENT FROM HP MATCH & TESTED POSITIVE	0	2	7	24	9	1
# REFERRED THAT COMPLETED TREATMENT (CMP)	0	2	1	1	0	0
# REFERRED THAT DID NOT NEED TREATMENT (ACM)	0	0	3	1	0	0
# REFERRED THAT DID NOT COMPLETE TREATMENT (RFA,RET,RTC)	0	15	5	15	3	15
# REFERRED THAT TA CASE CLOSED PRIOR TO TREATMENT COMPLETION (CLO)	1	13	53	27	32	20
DISQUALIFICATIONS						
FAILED TO COOPERATE WITH MANDATORY SCREENING QUESTIONS (MSQ)	6	23	16	6	4	4
FAILED TO PROVIDE A VALID SAMPLE (DNC)	0	1	5	16	8	1
DID NOT SHOW-UP FOR DRUG TEST (DNS)	0	99	283	284	189	12
DRUG TEST RETURNED POSITIVE RESULT (DTP)	0	0	0	0	0	0
FAILURE TO PARTICIPATE IN MANDATORY TREATMENT (TRP)	0	15	15	34	23	15
FAILURE TO COMPLETE MANDATORY TREATMENT (TRC)	0	2	4	9	0	0
DRUG TEST RETURNED POSITIVE RESULT - 6 MONTHS (DP6)	0	0	2	2	1	0
DID NOT SHOW-UP FOR DRUG TEST - 6 MONTHS (6NS)	0	2	3	1	11	0
FAILED TO PROVIDE A VALID SAMPLE - 6 MONTHS (6FC)	0	0	1	0	0	0
VIOLATION OR MISUSE OF TA FUNDS BY PROTECTIVE PAYEE (PPV)	0	0	0	0	0	0

THE FIGURES PROVIDED ABOVE REPRESENT OUTCOMES REPORTED THROUGHOUT THE MONTH. A TEMPORARY ASSISTANCE PARTICIPANT MAY BE INCLUDED IN ONE OR MORE OF THE REPORTING CATEGORIES DURING A GIVEN MONTH. THE PROCESS OF DRUG TESTING TA PARTICIPANTS INVOLVES A NUMBER OF STEPS, FOR EXAMPLE: A PARTICIPANT REFERRED FOR TESTING AT THE END OF THE REPORTING MONTH MAY NOT BE SCHEDULED TO TEST UNTIL THE FOLLOWING MONTH. ADDITIONALLY, THOSE PARTICIPANTS TESTED IN THE LATTER PART OF A MONTH MAY NOT HAVE A TEST RESULT UNTIL THE FOLLOWING MONTH. RESULTS WILL NOT EQUAL REFERRALS IN ANY GIVEN MONTH.

NOTE: TEMPORARY ASSISTANCE DRUG TESTING BEGAN 03/04/2013

TABLE 2 TEMPORARY ASSISTANCE APPLICATIONS MAY 2017

					WAT Z	, , ,							
										RESOLU			
		# RECEIVED	# APPROVED	# REJECTED	PERCENT REJECTED	TOTAL RESOLVED	30 OR LESS DAYS	31-45 DAYS	46-90 DAYS	91-105 DAYS	OVER 105 DAYS	% OVER 45 DAYS	AVERAGE DAYS
NW REGION	ATCHISON	1	0		100.0%	1	0		0		0		41
	CALDWELL	2	0	2	100.0%	2	2	0	0	0	0	0.0%	17
	CARROLL	2	1	1	50.0%	2	2	0	0	0	0	0.0%	28
	CASS	31	8	19	70.4%	27	27	0	0	0	0	0.0%	16
	CHARITON	0	0	0	0.0%	0	0	0	0	0	0	0.0%	0
	CLINTON	11	3	6	66.7%	9	9	0	0	0	0	0.0%	18
	COOPER	6	1	0	0.0%	1	1	0	0	0	0	0.0%	5
	DAVIESS	2	0	2	100.0%	2	2	0	0	0	0	0.0%	30
	GENTRY	0	0	0		0					0		0
	GRUNDY	5	0	3	100.0%	3	3	0	0	0	0	0.0%	3
	HARRISON	6	3		25.0%	4	3		1	0	0	25.0%	24
	HOLT	0	0			0					0		0
	JOHNSON	19	5		44.4%	9		0	0	0	0		18
	LAFAYETTE	10	6		64.7%	17	17	0			0		17
	LINN	9	2	2		4	4	0			0		14
	LIVINGSTON	7	4	6		10		0			0		18
	MERCER	2	1	0		1	1	0	0		0		30
	NODAWAY	3	1	2	66.7%	3	3	0		0	0		20
	PETTIS	30	10	11	52.4%	21	21	0		0	0		14
	PUTNAM	2	2	0		2		0	0	0	0		16
	RAY	4 12	1	2		3		1	0		0		15
	SALINE SULLIVAN	5	3 1	1	25.0% 50.0%	2		0	0	0	0		12 16
		1	0			0		0		0	0		0
	WORTH NW TOTAL	170	52	75		127	124	2	1	0	0		17
NE REGION	ADAIR	7	1	5		6	6	0	0	0	0		21
NE REGION	AUDRAIN	12	2	11	84.6%	13		1	0		0		23
	BOONE	84	34	32	48.5%	66		0		0	0		14
	CALLAWAY	18	6	9		15	15	0	0		0		17
	CLARK	2	1	3		4	4	0			0		22
	COLE	39	16	19		35		_			0		20
	GASCONADE	0	0	0		0			0	0	0		0
	HOWARD	3	2		33.3%	3	·		0		0		5
	KNOX	1	0		100.0%	1	1	0			0		30
	LEWIS	0	0	1	100.0%	1	1	0	0	0	0	0.0%	29
	LINCOLN	24	10	12	54.5%	22	21	1	0	0	0	0.0%	19
	MACON	4	2	1	33.3%	3	3	0	0	0	0	0.0%	8
	MARION	13	7	5	41.7%	12	12	0	0	0	0	0.0%	14
	MONITEAU	5	2	0	0.0%	2	2	0	0	0	0	0.0%	14
	MONROE	3	0	2	100.0%	2		0	0	0	0	0.0%	
	MONTGOMERY	9	5	3	37.5%	8	7	1	0	0	0	0.0%	20
	OSAGE	4	1	1	50.0%	2		0	0	0	0	0.0%	7
	PIKE	8	4			7	7	0			0		12
	RALLS	4	2		33.3%	3					0		26
	RANDOLPH	10	2			7		0			0		
	SCHUYLER	4	3			3					0		
	SCOTLAND	3	1		50.0%	2					0		10
<u> </u>	SHELBY	0	0			0					0		0
	WARREN	8	7		12.5%	8					0		14
OF DECION	NE TOTAL	265	108	117	52.0%	225	221	3		0	0		16
SE REGION	BOLLINGER	8	6		14.3%	7	6				0		
<u> </u>	BUTLER	34	13			36					0		
<u> </u>	CAPE GIRARDEAU CARTER	31 2	19 0		51.3% 100.0%	39 1	38 1	1 0			0		18 9
<u> </u>	CRAWFORD	10	1			6		_			0		22
<u> </u>	DENT	10	4			9		_		0	0		19
	DUNKLIN	39	10			20					0		
	HOWELL	18	2			17					0		
	IRON	8	1	6		7		0			0		
	MADISON	5	3			5		1	0		0		28
	MARIES	5	1		50.0%	2		1			0		32
	_	J		'	70					_	J	, 0	

TABLE 2 TEMPORARY ASSISTANCE APPLICATIONS MAY 2017

							DAYS	FOR APP	LICATION	I RESOLU	TION		
		#	#	#	PERCENT		30 OR LESS	31-45	46-90	91-105	OVER 105		AVERAGE
SE REGION	MISSISSIPPI		APPROVED		REJECTED	RESOLVED 19	DAYS	DAYS	DAYS	DAYS	DAYS	45 DAYS	
SE REGION	NEW MADRID	14 17	10 9	9 7	47.4% 43.8%	16	18 16	1 0			0		1
	OREGON	7	2	5	71.4%	7	7	0			0		
	PEMISCOT	24	8	8	50.0%	16	16	0	_		0		-
	PERRY	9	0	6	100.0%	6	6	0		_	0		
	PHELPS	17	8	12	60.0%	20	20	0	_		0		ł
	PULASKI	30	5	13	72.2%	18	18	0			0	0.0%	
	REYNOLDS	1	2	2	50.0%	4	4	0	_		0		†
	RIPLEY	4	1	3	75.0%	4	4	0	_		0		
	ST FRANCOIS	37	15	21	58.3%	36	35	1	0		0		
	STE GENEVIEVE	6	1	4	80.0%	5	5	0	0	0	0	0.0%	-
	SCOTT	45	15	24	61.5%	39	36	3	0	0	0	0.0%	
	SHANNON	7	3	3	50.0%	6	6	0	0	0	0	0.0%	13
	STODDARD	18	16	6	27.3%	22	21	1	0	0	0	0.0%	19
	TEXAS	11	7	5	41.7%	12	12	0	0	0	0	0.0%	18
	WASHINGTON	19	9	11	55.0%	20	18	2	0	0	0	0.0%	22
	WAYNE	1	0	1	100.0%	1	1	0	0	0	0	0.0%	_
	WRIGHT	10	4	4	50.0%	8	7	0	1	0	0	12.5%	
	SE TOTAL	447	175	233	57.1%	408	393	13	2	0	0	0.5%	<u> </u>
SW REGION	BARRY	26	9	8	47.1%	17	17	0			0	0.0%	_
	BARTON	5	2	0	0.0%	2	2	0	_		0		
	BATES	2	1	3	75.0%	4	4	0			0		_
	BENTON	8	1	2	66.7%	3	3	0			0		
	CAMDEN	8	2	2	50.0%	4	4	0			0		
	CEDAR	7	1	3	75.0%	4	4	0			0		<u> </u>
	CHRISTIAN	16	4	12	75.0%	16	16	0		_	0		
	DADE	0	0	0	0.0%	0	0	0			0		
	DALLAS	8	5	4	44.4%	9	9	0	_		0		_
	DOUGLAS	8	4	3	42.9%	7	7	0			0		
	GREENE	143	41	69	62.7%	110	105	5			0		
	HENRY HICKORY	11 8	3 1	9	75.0% 50.0%	12 2	12 2	0			0	0.0%	
	JASPER		-	· ·	65.2%	46		0	_		0		†
	LACLEDE	55 27	16 8	30 7	46.7%	15	46 15	0			0		
	LAWRENCE	22	7	9	56.3%	16	16	0	_	0	0		-
	MCDONALD	8	1	3	75.0%	4	4	0	0		0		-
	MILLER	8	5	4	44.4%	9		0	_		0		-
	MORGAN	14	4	6	60.0%	10		_	_		0		
	NEWTON	22	8	12	60.0%	20	19	1			0		1
	OZARK	5	1	5	83.3%	6		0	_				_
	POLK	13	4	4	50.0%	8		0					
	ST CLAIR	5	2	3	60.0%	5	5	0			0		1
	STONE	6	5	8	61.5%	13		1	0	0	0	0.0%	
	TANEY	28	11	15	57.7%	26	23	3	0	0	0		_
	VERNON	16	8	5	38.5%	13	13	0	0	0	0	0.0%	
	WEBSTER	16	3	11	78.6%	14	13	0	1	0	0	7.1%	17
	SW TOTAL	495	157	238	60.3%	395	384	10	1	0	0	0.3%	17
KC REGION	ANDREW	2	0	2	100.0%	2	2	0		0	0	0.0%	
	BUCHANAN	50	24	25	51.0%	49	48	0	1	0	0	2.0%	
	CLAY	65	18	26	59.1%	44	44	0			0		
	DE KALB	2	2	2	50.0%	4	4	0			0		
	JACKSON	420	195	168	46.3%	363	358	5					
	PLATTE	24	10	13	56.5%	23	23	0	_		0		
	KC TOTAL	563	249	236	48.7%	485	479	5		0	0		
STL REGION		41	15	25	62.5%	40	40	0			0		
	JEFFERSON	61	18	30	62.5%	48		1					
	ST CHARLES	63	31	30	49.2%	61	59	2			0		
	ST LOUIS COUNTY	418	163	180	52.5%	343	338	4		0	0		
	ST LOUIS CITY	289	151	108	41.7%	259	256	3					
OTATEL	STL TOTAL	872	378	373	49.7%	751	740	10		0	0		
STATEWIDE		2,812	1,119	1,272	53.2%	2,391	2,341	43	7	0	0	0.3%	16

TABLE 3 TEMPORARY ASSISTANCE FAMILIES AND PAYMENTS MAY 2017

		CHILD ONLY	ONE PARENT	TWO PARENT	TOTAL	TOTAL	AVE PAYMENT	TEB	TEB
NW REGION	ATCHISON	FAMILIES 3	FAMILIES 4	FAMILIES 2	FAMILIES 9	PAYMENTS \$1,909	PER FAMILY \$212.11	FAMILIES 0	PAYMENTS \$0
IVV KLOIOIV	CALDWELL	5	4	0	9	\$2,117	\$235.22	0	+ -
	CARROLL	9	7	0	16	\$2,522	\$157.63	2	
	CASS	40	56	2	98	\$21,896	\$223.43	15	+
	CHARITON	2	3	1	6	\$1,305	\$217.50	0	+
	CLINTON	10	12	2	24	\$5,593	\$233.04	3	
	COOPER	15	13	0	28	\$6,101	\$217.89	0	
	DAVIESS	7	5	0	12	\$2,800	\$233.33	0	
	GENTRY	2	4	0	6	\$1,522	\$253.67	0	
	GRUNDY	12	8	1	21	\$3,999	\$190.43	3	
	HARRISON	11	13	2	26	\$5,395	\$207.50	0	· · · · · · · · · · · · · · · · · · ·
	HOLT	0	0	0	0	\$0	\$0.00	1	\$50
	JOHNSON	21	23	3	47	\$10,718	\$228.04	4	
	LAFAYETTE	24	19	2	45	\$9,896	\$219.91	6	\$300
	LINN	14	9	3	26	\$5,321	\$204.65	1	\$50
	LIVINGSTON	8	7	5	20	\$5,201	\$260.05	1	
	MERCER	1	1	0	2	\$351	\$175.50	1	
	NODAWAY	4	5	2	11	\$2,495	\$226.82	0	
	PETTIS	70	56	10	136	\$32,607	\$239.76	12	\$600
	PUTNAM	4	4	0	8	\$1,694	\$211.75	2	\$100
	RAY	18	14	2	34	\$8,183	\$240.68	2	\$100
	SALINE	32	20	3	55	\$13,097	\$238.13	4	\$200
	SULLIVAN	8	9	1	18	\$4,156	\$230.89	0	\$0
	WORTH	1	2	0	3	\$490	\$163.33	1	\$50
	NW TOTAL	321	298	41	660	\$149,368	\$226.32	58	\$2,900
NE REGION	ADAIR	13	15	2	30	\$6,293	\$209.77	3	\$150
	AUDRAIN	26	22	4	52	\$11,321	\$217.71	6	\$300
	BOONE	160	121	7	288	\$64,270	\$223.16	41	\$2,050
	CALLAWAY	27	42	4	73	\$16,219	\$222.18	8	\$400
	CLARK	3	6	1	10	\$1,974	\$197.40	1	\$50
	COLE	61	72	5	138	\$32,177	\$233.17	12	\$600
	GASCONADE	9	10	2	21	\$4,885	\$232.62	3	\$150
	HOWARD	9	7	1	17	\$3,625	\$213.24	3	\$150
	KNOX	0	1	0	1	\$234	\$234.00	0	\$0
	LEWIS	13	6	0	19	\$4,122	\$216.95	0	
	LINCOLN	56	55	5	116	\$23,863	\$205.72	4	\$200
	MACON	3	10	0	13	\$2,992	\$230.15	2	\$100
	MARION	33	53	0	86	\$17,662	\$205.37	8	\$400
	MONITEAU	14	8	1	23	\$4,345	\$188.91	2	\$100
	MONROE	10	5	1	16	\$3,624	\$226.50	1	\$50
	MONTGOMERY	13	12	2	27	\$6,302	\$233.41	0	\$0
	OSAGE	2	1	0	3	\$389	\$129.67	2	\$100
	PIKE	17	18	3	38	\$8,375	\$220.39	2	\$100
	RALLS	10	7	1	18	\$3,715	\$206.39	2	\$100
	RANDOLPH	33	29	4	66	\$14,188	\$214.97	1	\$50
	SCHUYLER	4	10	0	14	\$3,033	\$216.64	0	\$0
	SCOTLAND	2	6	2	10	\$2,296	\$229.60	0	\$0
	SHELBY	3	0	2	5	\$1,190	\$238.00	0	\$0
	WARREN	35	24	4	63	\$13,610	\$216.03	8	\$400
	NE TOTAL	556	540	51	1,147	\$250,704	\$218.57	109	\$5,450
SE REGION	BOLLINGER	12	16	0	28	\$6,251	\$223.25	2	\$100
	BUTLER	85	57	6	148	\$31,099	\$210.13	16	\$800
	CAPE GIRARDEAU	80	78	7	165	\$35,558	\$215.50	8	\$400
	CARTER	8	7	1	16	\$3,489	\$218.06	1	\$50
	CRAWFORD	40	31	4	75	\$16,414	\$218.85	1	\$50
	DENT	23	23	4	50	\$10,803	\$216.06		\$150
	DUNKLIN	128	73	5	206	\$43,179	\$209.61	8	
	HOWELL	76	49	4	129	\$26,872	\$208.31	7	
	IRON	15	11	0	26	\$5,208	\$200.31	1	\$50
	MADISON	21	17	3	41	\$9,099	\$221.93	2	
	MARIES	2	5	1	8	\$1,715	\$214.38		

TABLE 3 TEMPORARY ASSISTANCE FAMILIES AND PAYMENTS MAY 2017

		CHILD ONLY	ONE PARENT	TWO PARENT	TOTAL	TOTAL	AVE PAYMENT	TEB	TEB
05.0501011	li ucciocinni	FAMILIES	FAMILIES	FAMILIES	FAMILIES	PAYMENTS	PER FAMILY	FAMILIES	PAYMENTS
SE REGION	MISSISSIPPI	30	34	1	65	\$12,761	\$196.32	0	* -
	NEW MADRID	49	28	4	81	\$16,263	\$200.78	2	
	OREGON	23	12	2	37	\$8,012	\$216.54	3	+
	PENDY	78	53	2	133	\$26,101	\$196.25	9	+
	PERRY	12	17	0	29	\$6,430	\$221.72	0	
	PHELPS	39	41	3	83	\$17,552 \$44.740	\$211.47	3	+
	PULASKI	27	42	2	71	\$14,746	\$207.69	2	\$100
	REYNOLDS	5	8	0	13	\$2,630	\$202.31	0	
	RIPLEY	31	23	2	56	\$12,190	\$217.68	1	\$50
	ST FRANCOIS	106	75	3	184	\$37,229	\$202.33	7	\$350
	STE GENEVIEVE	12	6	2	20	\$4,667	\$233.35	5	\$250
	SCOTT	122	66	7	195	\$37,858	\$194.14	13	\$650
	SHANNON	6	19	2	27	\$6,936	\$256.89	1	\$50
	STODDARD	32	35	3	70	\$14,894	\$212.77	4	\$200
	TEXAS WASHINGTON	37 49	33 49	0 8	70	\$15,020 \$22,727	\$214.57	4	\$200 \$300
					106	\$22,737	\$214.50	6	
	WAYNE	15 24	16	4	35	\$7,764 \$12,200	\$221.83	2	7.
	WRIGHT		34	3	61	\$13,300	\$218.03	_	\$100
CW/ DECION	SE TOTAL	1,187	958	83	2,228	\$466,777	\$209.50	111	\$5,600
SW REGION	BARRY	42	41	8	91	\$21,472	\$235.96	4	\$200
	BARTON	13	14	3	30	\$6,800	\$226.67	0	\$0
	BATES	14 27	14	1	29	\$6,262	\$215.93	2	\$100
	BENTON		17	0	44	\$8,608	\$195.64	1	\$50
	CAMDEN	28	25	3	56	\$10,932	\$195.21	2	\$100
	CEDAR	15	13	3	31	\$7,132	\$230.06	2	\$100 \$450
	CHRISTIAN DADE	41 3	30 1	6 0	77 4	\$15,865 \$954	\$206.04 \$238.50	3 2	\$150 \$100
					•		· · · · · · · · · · · · · · · · · · ·		
	DALLAS	21	10	2	33	\$7,190 \$6,530	\$217.88	1	\$50 \$50
	DOUGLAS	9	15	3 24	27	\$6,520	\$241.48	1	\$50 \$4.700
	GREENE	208	279		511	\$116,417	\$227.82	34	\$1,700
	HENRY	24	26	1	51	\$11,158	\$218.78	3	\$150
	HICKORY	7	7	1	15	\$3,093	\$206.20	1	\$50 \$50
	JASPER	117	104	10	231	\$51,744 \$20,446	\$224.00	19	\$950
	LACLEDE	40	48 32	4	92	\$20,116	\$218.65	6	\$300
	LAWRENCE	33 37	32 14	5 2	70 53	\$15,966 \$12,227	\$228.09	2	\$100 \$100
	MCDONALD	_				\$12,237 \$44,405	\$230.89		
	MILLER MORGAN	31 20	25 22	1	57 43	\$11,105 \$0.254	\$194.82	3	\$50 \$150
		_		1		\$9,354	\$217.53		,
	NEWTON	43	39			\$19,870	\$223.26		
	OZARK	9	5	1	15	\$3,038	\$202.53	1	+
	POLK	25 10	29	2	56	\$12,043	\$215.05	5	
	ST CLAIR STONE	18	5 17	2	17 35	\$3,888	\$228.71 \$196.63	3	
			47			\$6,882			
	TANEY	36		7	90	\$20,324	\$225.82	8	+
	VERNON	29	28	2	59	\$12,085 \$15,663	\$204.83	2	
	WEBSTER	39	32	6	1 092	\$15,662 \$436,717	\$203.40	110	+
KC BEGION	SW TOTAL	939	939	105	1,983	\$436,717	\$220.23		, ,
KC REGION	ANDREW	4	95	7	7	\$1,325 \$40,603	\$189.29	1	\$50 \$700
	BUCHANAN	119			221	\$49,693 \$40,590	\$224.86	14	
	CLAY	70	121	20	211	\$49,589 \$3,675	\$235.02	17	\$850 \$50
	DE KALB	5	10	2	17	\$3,675	\$216.18	1	\$50 \$10,300
	JACKSON	826	1,092	110		\$474,333	\$233.89	204	\$10,200
	PLATTE	1.054	1 254	142	67 2.551	\$16,608 \$505,333	\$247.88	9	+
OTL DECION	KC TOTAL	1,054	1,354	143	2,551	\$595,223	\$233.33	246	
STL REGION	FRANKLIN	90	79	3	172	\$37,338 \$45,275	\$217.08	8	+
	JEFFERSON ST. CHARLES	83	113	8	204	\$45,275 \$40,486	\$221.94	16	
	ST CHARLES	112	121	4	237	\$49,486 \$334,460	\$208.80	25	\$1,250 \$7,200
	ST LOUIS COUNTY	675	811	30	1,516	\$321,169	\$211.85	144	\$7,200
	ST LOUIS CITY	786	854	85	1,725	\$377,562	\$218.88	166	. ,
OTATELATISE	STL TOTAL	1,746	1,978		3,854	\$830,830	\$215.58		
STATEWIDE		5,803	6,067	553	12,423	\$2,729,619	\$219.72	1,001	\$50,100

TABLE 4 TEMPORARY ASSISTANCE FAMILIES AND PERSONS RECEIVING CASH MAY 2017

		FAMILIES RECEIVING	CHILDREN RECEIVING	PARENTS/ CARETAKERS RECEIVING	PERSONS RECEIVING	TEB FAMILIES RECEIVING	TEB CHILDREN RECEIVING	TEB PARENTS/ CARETAKERS	TEB PERSONS RECEIVING	TOTAL TA & TEB PERSONS
NW REGION	ATCHISON	9	18	8	26	0	0	0	0	26
	CALDWELL	9	17	4	21	0	0	0	0	21
	CARROLL	16	23	7	30	2	3	2	5	35
	CASS	98	175	60	235	15	20	16	36	271
	CHARITON	6	8	5	13	0	0	0	0	13
	CLINTON	24	45	16	61	3	3	3	6	67
	COOPER	28	49	13	62	0	0	0	0	62
	DAVIESS	12	25	5	30	0	0	0	0	30
	GENTRY	6	9	4	13	0	0	0	0	13
	GRUNDY	21	29	10	39	3	5	4	9	48
	HARRISON	26	45	17	62	0	0	0	0	62
	HOLT	0	0	0	0	1	1	1	2	2
	JOHNSON	47	83	29	112	4	4	4	8	120
	LAFAYETTE	45	74	23	97	6	13	5	18	115
	LINN	26	35	15	50	1	2	1	3	53
	LIVINGSTON	20	49	17	66	1	3	1	4	70
	MERCER	2	3	1	4	1	2	1	3	7
	NODAWAY	11	15	9	24	0	0	0	0	24
	PETTIS	136	281	75	356	12	23	13	36	392
	PUTNAM	8	11	4	15	2	5	2	7	22
	RAY	34	69	18	87	2	3	1	4	91
	SALINE	55	107	26	133	4	6	4	10	143
	SULLIVAN	18	31	11	42	0	0	0	0	42
	WORTH	3	6	2	8	1	4	1	5	13
	NW TOTAL	660	1,207	379	1,586	58	97	59	156	1,742
NE REGION	ADAIR	30	50	19	69	3	6	3	9	78
	AUDRAIN	52	87	30	117	6	11	5	16	133
	BOONE	288	527	135	662	41	70	40	110	772
	CALLAWAY	73	124	50	174	8	13	6	19	193
	CLARK	10	17	8	25	1	1	1	2	27
	COLE	138	254	82	336	12	18	11	29	365
	GASCONADE	21	42	14	56	3	6	3	9	65
	HOWARD	17	25	9	34	3	5	3	8	42
	KNOX	1	1	1	2	0	0	0	0	2
	LEWIS	19	39	6	45	0	0	0	0	45
	LINCOLN	116	192	65	257	4	5	4	9	266
	MACON	13	25	10	35	2	6	2	8	43
	MARION	86	153	53		8	14	8	22	228
	MONITEAU	23	35	10	45	2		1	6	51
	MONROE	16	28	7	35	1	1	0	1	36
	MONTGOMERY	27	48	16		0	0	0	0	64
	OSAGE	3	3	1	4	2	3	2	5	9
	PIKE	38	76	24	100	2		1	5	105
	RALLS	18	28	9	37	2		2		43
	RANDOLPH	66	112	37	149	1	1	0	1	150
	SCHUYLER	14	22	10	32	0	0	0	0	32
	SCOTLAND	10	14	10		0	0	0		
	SHELBY	5	8	4	12	0	0	0	0	12
	WARREN	63	113	31	144	8	11	8	19	163
	NE TOTAL	1,147	2,023	641	2,664	109	184	100	284	2,948
SE REGION	BOLLINGER	28	49	16	65	2	6	2	8	73
	BUTLER	148	248	69	317	16	33	15	48	365
	CAPE GIRARDEAU	165	298	92	390	8	10	7	17	407
	CARTER	16	27	9	36	1	3	1	4	40
	CRAWFORD	75	129	39	168	1		1	2	170
	DENT	50	91	31	122	3	6	3		131
	DUNKLIN	206	387	82	469	8		8	21	490
	HOWELL	129	218	57	275	7		7	20	295
	IRON	26	42	11	53	1		1		55
	MADISON	41	71	23	94	2	6	2		102
	MARIES	8	11			0				

TABLE 4 TEMPORARY ASSISTANCE FAMILIES AND PERSONS RECEIVING CASH MAY 2017

SE REGION MISSISSIPPI NEW MADRID OREGON PEMISCOT PERRY PHELPS PULASKI REYNOLDS RIPLEY ST FRANCOIS STE GENEVIEV SCOTT SHANNON STODDARD TEXAS WASHINGTON WAYNE WRIGHT SE TOTAL SW REGION BARRY BARTON BATES BENTON CAMDEN CEDAR CHRISTIAN DADE DALLAS DOUGLAS	FAMILIES RECEIVING 65 81 37 133 29 83 71 13 56 184 E 20 195 27 70 70 106 35 61 2,228 91 30 29	CHILDREN RECEIVING 107 120 62 231 50 136 125 19 101 293 38 321 46 127 118 185 59 100 3,809 173 58	PARENTS/ CARETAKERS RECEIVING 36 35 16 57 17 47 46 8 27 81 10 80 23 41 33 65 24 40 1,122 57	PERSONS RECEIVING 143 155 78 288 67 183 171 27 128 374 48 401 69 168 151 250 83 140	TEB FAMILIES RECEIVING 0 2 3 9 0 3 2 0 1 7 5 13 1 4 4 6 0 0	3 4 14 0 5 5 0 3 10 9 26 1 7	TEB PARENTS/ CARETAKERS 0 2 33 9 0 33 2 0 1 7 4 12 0 4 4 6	TEB PERSONS RECEIVING 0 5 7 23 0 8 7 0 4 17 13 38 1 11 9 15	143 160 85 311 67 191 178 27 132 391 61 439 70 179
NEW MADRID OREGON PEMISCOT PERRY PHELPS PHELPS PULASKI REYNOLDS RIPLEY ST FRANCOIS STE GENEVIEV SCOTT SHANNON STODDARD TEXAS WASHINGTON WAYNE WRIGHT SE TOTAL SW REGION BARRY BARTON BATES BENTON CAMDEN CEDAR CHRISTIAN DADE DALLAS	81 37 133 29 83 71 13 56 184 E 20 195 27 70 70 106 35 61 2,228 91 30 29	120 62 231 50 136 125 19 101 293 38 321 46 127 118 185 59 100 3,809	35 16 57 17 47 46 8 27 81 10 80 23 41 33 65 24 40 1,122	155 78 288 67 183 171 27 128 374 48 401 69 168 151 250 83	2 3 9 0 3 2 0 1 7 5 13 14 4	3 4 14 0 5 5 0 3 10 9 26 1 7	2 3 9 0 3 2 0 1 7 4 12 0 4	5 7 23 0 8 7 0 4 17 13 38 1	160 85 311 67 191 178 27 132 391 61 439 70 179
OREGON PEMISCOT PERRY PHELPS PULASKI REYNOLDS RIPLEY ST FRANCOIS STE GENEVIEV SCOTT SHANNON STODDARD TEXAS WASHINGTON WAYNE WRIGHT SE TOTAL SW REGION BARRY BARTON BATES BENTON CAMDEN CEDAR CHRISTIAN DADE DALLAS	37 133 29 83 71 13 56 184 E 20 195 27 70 70 106 35 61 2,228 91 30 29	62 231 50 136 125 19 101 293 38 321 46 127 118 185 59 100 3,809	16 57 17 47 46 8 27 81 10 80 23 41 33 65 24 40 1,122	78 288 67 183 171 27 128 374 48 401 69 168 151 250 83	3 9 0 3 2 0 1 7 5 13 1 4 4	4 14 0 5 5 0 3 10 9 26 1 7	3 9 0 3 2 0 1 7 4 12 0 4	7 23 0 8 7 0 4 17 13 38 1	85 311 67 191 178 27 132 391 61 439 70 179
PEMISCOT PERRY PHELPS PULASKI REYNOLDS RIPLEY ST FRANCOIS STE GENEVIEV SCOTT SHANNON STODDARD TEXAS WASHINGTON WAYNE WRIGHT SE TOTAL SW REGION BARRY BARTON BATES BENTON CAMDEN CEDAR CHRISTIAN DADE DALLAS	133 29 83 71 13 56 184 E 20 195 27 70 70 106 35 61 2,228 91 30 29	231 50 136 125 19 101 293 38 321 46 127 118 185 59 100 3,809 173	57 17 47 46 8 27 81 10 80 23 41 33 65 24 40	288 67 183 171 27 128 374 48 401 69 168 151 250 83	9 0 3 2 0 1 7 5 13 1 4 4	14 0 5 5 0 3 10 9 26 1 7	9 0 3 2 0 1 7 4 12 0 4	23 0 8 7 0 4 17 13 38 1	311 67 191 178 27 132 391 61 439 70 179
PERRY PHELPS PULASKI REYNOLDS RIPLEY ST FRANCOIS STE GENEVIEV SCOTT SHANNON STODDARD TEXAS WASHINGTON WAYNE WRIGHT SE TOTAL SW REGION BARRY BARTON BATES BENTON CAMDEN CEDAR CHRISTIAN DADE DALLAS	29 83 71 13 56 184 E 20 195 27 70 70 106 35 61 2,228 91 30 29	50 136 125 19 101 293 38 321 46 127 118 185 59 100 3,809	177 447 466 8 277 811 100 800 233 411 333 655 244 400	67 183 171 27 128 374 48 401 69 168 151 250 83	0 3 2 0 1 7 5 13 1 4 4	0 5 5 0 3 10 9 26 1 7 5	0 3 2 0 1 7 4 12 0 4	0 8 7 0 4 17 13 38 1 11	67 191 178 27 132 391 61 439 70 179
PHELPS PULASKI REYNOLDS RIPLEY ST FRANCOIS STE GENEVIEV SCOTT SHANNON STODDARD TEXAS WASHINGTON WAYNE WRIGHT SE TOTAL SW REGION BARRY BARTON BATES BENTON CAMDEN CEDAR CHRISTIAN DADE DALLAS	83 71 13 56 184 E 20 195 27 70 70 106 35 61 2,228 91 30 29	136 125 19 101 293 38 321 46 127 118 185 59 100 3,809	47 46 8 27 81 10 80 23 41 33 65 24 40	183 171 27 128 374 48 401 69 168 151 250	3 2 0 1 7 5 13 1 4 4	5 5 0 3 10 9 26 1 7 5	3 2 0 1 7 4 12 0 4	8 7 0 4 17 13 38 1 11	191 178 27 132 391 61 439 70 179
PULASKI REYNOLDS RIPLEY ST FRANCOIS STE GENEVIEV SCOTT SHANNON STODDARD TEXAS WASHINGTON WAYNE WRIGHT SE TOTAL SW REGION BARRY BARTON BATES BENTON CAMDEN CEDAR CHRISTIAN DADE DALLAS	71 13 56 184 E 20 195 27 70 70 106 35 61 2,228 91 30 29	125 19 101 293 38 321 46 127 118 185 59 100 3,809	46 8 27 81 10 80 23 41 33 65 24 40	171 27 128 374 48 401 69 168 151 250	2 0 1 7 5 13 1 4 4	5 0 3 10 9 26 1 7 5	2 0 1 7 4 12 0 4	7 0 4 17 13 38 1 11	178 27 132 391 61 439 70 179
REYNOLDS RIPLEY ST FRANCOIS STE GENEVIEV SCOTT SHANNON STODDARD TEXAS WASHINGTON WAYNE WRIGHT SE TOTAL SW REGION BARRY BARTON BATES BENTON CAMDEN CEDAR CHRISTIAN DADE DALLAS	13 56 184 E 20 195 27 70 70 106 35 61 2,228 91 30 29	19 101 293 38 321 46 127 118 185 59 100 3,809	8 27 81 10 80 23 41 33 65 24 40	27 128 374 48 401 69 168 151 250 83	0 1 7 5 13 1 4 4	0 3 10 9 26 1 7 5	0 1 7 4 12 0 4	0 4 17 13 38 1 11	27 132 391 61 439 70 179
RIPLEY ST FRANCOIS STE GENEVIEV SCOTT SHANNON STODDARD TEXAS WASHINGTON WAYNE WRIGHT SE TOTAL SW REGION BARRY BARTON BATES BENTON CAMDEN CEDAR CHRISTIAN DADE DALLAS	56 184 E 20 195 27 70 70 106 35 61 2,228 91 30 29	101 293 38 321 46 127 118 185 59 100 3,809	27 81 10 80 23 41 33 65 24 40	128 374 48 401 69 168 151 250 83	1 7 5 13 1 4 4	3 10 9 26 1 7 5	1 7 4 12 0 4 4	4 17 13 38 1 1 11	132 391 61 439 70 179
ST FRANCOIS STE GENEVIEV SCOTT SHANNON STODDARD TEXAS WASHINGTON WAYNE WRIGHT SE TOTAL SW REGION BARRY BARTON BATES BENTON CAMDEN CEDAR CHRISTIAN DADE DALLAS	184 E 20 195 27 70 70 106 35 61 2,228 91 30 29	293 38 321 46 127 118 185 59 100 3,809 173	81 10 80 23 41 33 65 24 40	374 48 401 69 168 151 250 83	7 5 13 1 4 4 6	10 9 26 1 7 5	7 4 12 0 4	17 13 38 1 11	391 61 439 70 179 160
STE GENEVIEV SCOTT SHANNON STODDARD TEXAS WASHINGTON WAYNE WRIGHT SE TOTAL SW REGION BARRY BARTON BATES BENTON CAMDEN CEDAR CHRISTIAN DADE DALLAS	E 20 195 27 70 70 106 35 61 2,228 91 30	38 321 46 127 118 185 59 100 3,809	10 80 23 41 33 65 24 40 1,122	48 401 69 168 151 250 83	5 13 1 4 4 6	9 26 1 7 5	4 12 0 4 4	13 38 1 11 9	61 439 70 179 160
SCOTT SHANNON STODDARD TEXAS WASHINGTON WAYNE WRIGHT SE TOTAL SW REGION BARRY BARTON BATES BENTON CAMDEN CEDAR CHRISTIAN DADE DALLAS	195 27 70 70 106 35 61 2,228 91 30	321 46 127 118 185 59 100 3,809	80 23 41 33 65 24 40 1,122	401 69 168 151 250 83	13 1 4 4 6	26 1 7 5	12 0 4	38 1 11 9	439 70 179 160
SHANNON STODDARD TEXAS WASHINGTON WAYNE WRIGHT SE TOTAL SW REGION BARRY BARTON BATES BENTON CAMDEN CEDAR CHRISTIAN DADE DALLAS	27 70 70 106 35 61 2,228 91 30	46 127 118 185 59 100 3,809	23 41 33 65 24 40 1,122	69 168 151 250 83	1 4 4 6	1 7 5 9	0 4 4	1 11 9	70 179 160
STODDARD TEXAS WASHINGTON WAYNE WRIGHT SE TOTAL SW REGION BARRY BARTON BATES BENTON CAMDEN CEDAR CHRISTIAN DADE DALLAS	70 70 106 35 61 2,228 91 30	127 118 185 59 100 3,809 173	41 33 65 24 40 1,122	168 151 250 83	4 4 6	7 5 9	4	11 9	179 160
TEXAS WASHINGTON WAYNE WRIGHT SE TOTAL SW REGION BARRY BARTON BATES BENTON CAMDEN CEDAR CHRISTIAN DADE DALLAS	70 106 35 61 2,228 91 30	118 185 59 100 3,809 173	33 65 24 40 1,122	151 250 83	4 6	5 9	4	9	160
WASHINGTON WAYNE WRIGHT SE TOTAL SW REGION BARRY BARTON BATES BENTON CAMDEN CEDAR CHRISTIAN DADE DALLAS	106 35 61 2,228 91 30	185 59 100 3,809 173	65 24 40 1,122	250 83	6	9			
WAYNE WRIGHT SE TOTAL SW REGION BARRY BARTON BATES BENTON CAMDEN CEDAR CHRISTIAN DADE DALLAS	35 61 2,228 91 30 29	59 100 3,809 173	24 40 1,122	83			6	15	00-
WRIGHT SE TOTAL SW REGION BARRY BARTON BATES BENTON CAMDEN CEDAR CHRISTIAN DADE DALLAS	61 2,228 91 30 29	100 3,809 173	40 1,122		0	_		13	265
SE TOTAL SW REGION BARRY BARTON BATES BENTON CAMDEN CEDAR CHRISTIAN DADE DALLAS	2,228 91 30 29	3,809 173	1,122	140		0	0	0	83
SW REGION BARRY BARTON BATES BENTON CAMDEN CEDAR CHRISTIAN DADE DALLAS	91 30 29	173	,		2	5	2	7	147
BARTON BATES BENTON CAMDEN CEDAR CHRISTIAN DADE DALLAS	30 29		57	4,931	111	198	106	304	5,235
BATES BENTON CAMDEN CEDAR CHRISTIAN DADE DALLAS	29	58	57	230	4	4	4	8	238
BENTON CAMDEN CEDAR CHRISTIAN DADE DALLAS			20	78	0	0	0	0	78
CAMDEN CEDAR CHRISTIAN DADE DALLAS	44	49	16	65	2	3	2	5	70
CEDAR CHRISTIAN DADE DALLAS		68	17	85	1	2	1	3	88
CHRISTIAN DADE DALLAS	56	88	31	119	2	2	2	4	123
DADE DALLAS	31	62	18	80	2	3	2	5	85
DALLAS	77	129	42	171	3	9	3	12	183
	4	8	1	9	2	4	2	6	15
DOLICI VS	33	53	14	67	1	1	1	2	69
IDOUGLAS	27	54	21	75	1	1	1	2	77
GREENE	511	883	328	1,211	34	63	33	96	1,307
HENRY	51	84	28	112	3	4	3	7	119
HICKORY	15	24	9	33	1	2	1	3	36
JASPER	231	437	124	561	19	42	19	61	622
LACLEDE	92	163	56	219	6	11	5	16	235
LAWRENCE	70	133	42	175	2	5	2	7	182
MCDONALD	53	103	18	121	2	2	2	4	125
MILLER	57	81	27	108	1	3	1	4	112
MORGAN	43	64	24	88	3	8	3	11	99
NEWTON	89	158	53	211	5		5	13	224
OZARK	15	19	7	26	1	3	1	4	30
POLK	56	87	33	120	5	8	5	13	133
ST CLAIR	17	34	9	43	1	1	1	2	45
STONE	35	54	17	71	3	6	3	9	80
TANEY	90	157	61	218	8		8	16	234
VERNON	59	91	32	123	2		2	7	130
WEBSTER	77	122	44	166	4	5	4	9	175
SW TOTAL	1,983	3,436	1,149	4,585	118	213	116	329	4,914
KC REGION ANDREW	7	9	3	12	1	3	1	4	16
BUCHANAN	221	397	109	506	14	30	14	44	550
CLAY	211	368	161	529	17	29	18	47	576
DE KALB	17	39	14	53	1	1	1	2	55
JACKSON	2,028	3,919	1,312	5,231	204	376	208	584	5,815
PLATTE	67	137	41	178	9	14	9	23	201
KC TOTAL	2,551	4,869	1,640	6,509	246	453	251	704	7,213
STL REGION FRANKLIN	172	290	85	375	8		7	19	394
JEFFERSON	204	360	129	489	16		14	36	525
ST CHARLES	237	390	129	519	25		23	71	590
ST LOUIS COU		2,557	871	3,428	144	258	143	401	3,829
ST LOUIS CITY	1,725	3,038	1,022	4,060	166		165	454	4,514
STL TOTAL	3,854	6,635	2,236	8,871	359		352	981	9,852
STATEWIDE	3,034	21,979	7,167	29,146	1,001	1,774	984	2,758	31,904

TABLE 5 WORK ACTIVITIES OF PERSONS RECEIVING TEMPORARY ASSISTANCE AS OF MAY 31, 2017

		TOTAL PERSONS ENROLLED	EDUCATION RELATED TO EMPLOYMENT	VOC EDUC AND TRAINING	CWEP/ AWEP	ON-THE-JOB TRAINING	JOB SEARCH/ READINESS	JOB ENTRY	OTHER
NW REGION	ATCHISON	2	0	0	0	0	0	1	1
	CALDWELL	4	0	0	0	0	0	2	2
	CARROLL	1	0	0	0	0	0	1	C
	CASS	7	0	1	0	0	2	5	C
	CHARITON	1	0	0	0	0	0	0	1
	CLINTON	2	0	0	0	0	0	1	1
	COOPER	5	0	0	0	0	1	1	3
	DAVIESS	1	0	0	0	0	0	1	C
	GENTRY	2	0	0	0	0	0	0	2
	GRUNDY	2	0	0	1	0	0	0	2
	HARRISON	4	0	0	1	0	0	3	1
	HOLT	0	0	0	0	0	0	0	C
	JOHNSON	11	0	0	0	0	6	4	5
	LAFAYETTE	6	0	0	0	0	1	4	1
	LINN	3	0	0	0	0	1	1	1
	LIVINGSTON	5	0	0	0	0	1	3	1
	MERCER	1	0	0	0	0	1	0	C
	NODAWAY	2	0	1	0	0	0	0	1
	PETTIS	20	5	0	0	0	5	10	5
	PUTNAM	1	0	0	0	0	0	1	C
	RAY	0	0	0	0	0	0	0	C
	SALINE	3	0	0	0	0	1	2	C
	SULLIVAN	0	0	0	0	0	0	0	C
	WORTH	0	0	0	0	0	0	0	C
	NW TOTAL	83	5	2	2	0	19	40	27
NE REGION	ADAIR	5	0	0	0	0	2	3	C
	AUDRAIN	5	0	0	0	0	1	2	2
	BOONE	30	0	2	0	0	0	14	14
	CALLAWAY	10	0	4	1	0	1	4	3
	CLARK	0	0	0	0	0	0	0	C
	COLE	12	0	0	0	0	2	8	3
	GASCONADE	0	0	0	0	0	0	0	C
	HOWARD	2	0	0	0	0	0	0	2
	KNOX	1	1	0	0	0	1	0	C
	LEWIS	2	0	0	0	0	1	1	C
	LINCOLN	12	0	3	0	0	8	4	C
	MACON	2	0	0	0	0	2	0	C
	MARION	12	0	2	0	0	3	7	C
	MONITEAU	2	0	0	0	0	0	2	C
	MONROE	1	0	1	0	0	0	0	C
	MONTGOMERY	1	0	0	0	0	1	0	C
	OSAGE	0	0	0	0	0	0	0	
	PIKE	10	0	1	0	0	1	6	2
	RALLS	3	0	0	0	0	0	2	1
	RANDOLPH	12	0	2	0	0	8	6	
	SCHUYLER	4	0	1	1	0			_
	SCOTLAND	0	0	0	0	0	0		
	SHELBY	0	0	0	0	0	0		_
	WARREN	9	0	0	0	0			C
	NE TOTAL	135	1	16	2	0	38	64	27
SE REGION	BOLLINGER	2	0	0	0	0			
	BUTLER	16	0	1	2	0	2		
	CAPE GIRARDEAU	14	0	2	0	0	2	6	
	CARTER	2	0	0	0	0	0	2	C
	CRAWFORD	2	0	0	0	0	2	1	C
	DENT	5	0	1	1	0	1		
	DUNKLIN	12	0	1	4	0	1	5	2
	HOWELL	5	0	2	1	0	0	2	
	IRON	1	0	0	0	0	1	1	C
	MADISON	4	0	0	0	0	2	2	
	W/ NDIOON							_	

NOTE: PARTICIPANTS MAY BE ENROLLED IN MORE THAN ONE ACTIVITY.

TABLE 5 WORK ACTIVITIES OF PERSONS RECEIVING TEMPORARY ASSISTANCE AS OF MAY 31, 2017

		TOTAL PERSONS ENROLLED	EDUCATION RELATED TO EMPLOYMENT	VOC EDUC AND TRAINING	CWEP/ AWEP	ON-THE-JOB TRAINING	JOB SEARCH/ READINESS	JOB ENTRY	OTHER
SE REGION	MISSISSIPPI	3	0	0	0	0	0	3	0
	NEW MADRID	3	0	0	1	0	0	2	1
	OREGON	2	0	2	0	0	0	0	0
	PEMISCOT	5	1	1	0	0	0	3	1
	PERRY	4	0	0	0	0	2	3	1
	PHELPS	9	1	2	1	0	7	2	0
	PULASKI	8	0	0	5	0	3	3	1
	REYNOLDS	2	0	0	0	0	1	1	0
	RIPLEY	3	0	0	1	0	1	2	0
	ST FRANCOIS	15	1	0	0	0	6	8	5
	STE GENEVIEVE	1	0	0	0	0	0	1	0
	SCOTT	6	0	1	0	0	1	2	2
	SHANNON	3	0	0	0	0	0	1	2
	STODDARD	4	0	0	0	0	1	3	0
	TEXAS	6	1	0	0	0	0	4	1
	WASHINGTON	12 7	0	1 0	0	0	2	7	3
	WAYNE			2			0	7	2
-	WRIGHT SE TOTAL	13 170	0 4	16	0 18	0	37	85	40
SW REGION	BARRY	170	1	16	18	0	9	5	40
SW REGION	BARTON	3	0	0	0	0	0	3	0
	BATES	4	0	0	0	0	4	2	0
	BENTON	4	0	1	0	0	2	1	0
	CAMDEN	3	0	0	0	0	2	2	0
	CEDAR	4	1	0	0	0	1	3	0
	CHRISTIAN	11	0	2	0	0	0	7	3
	DADE	0	0	0	0	0	0	0	0
	DALLAS	2	1	0	0	0	1	0	0
	DOUGLAS	5	0	0	1	0	1	3	0
	GREENE	84	3	12	8	0	21	37	19
	HENRY	6	0	1	0	0	3	4	1
	HICKORY	2	0	0	0	0	0	2	0
	JASPER	32	0	3	1	0	15	16	4
	LACLEDE	10	0	0	3	0	7	5	1
	LAWRENCE	11	0	0	1	0	7	3	2
	MCDONALD	2	0	0	0	0	0	0	2
	MILLER	4	0	1	1	0	4	0	0
	MORGAN	3	0	1	0	0	2	1	0
	NEWTON	7	0	1	0	0	2	2	2
	OZARK	1	0	0	0	0	0	1	0
	POLK	9	0	1	0	0	2	3	4
	ST CLAIR	3	0	0	0	0	3	0	0
	STONE	2	0	0	0	0	0	1	1
	TANEY	9	1	0	0	0	0	6	2
	VERNON	7	0	0	0	0	6	2	C
	WEBSTER	8	0	2	1	0	5	3	C
	SW TOTAL	249	7	26	16	0	97	112	42
KC REGION	ANDREW	0	0	0	0	0	0	0	0
	BUCHANAN	9	0	0	0	0	5	4	0
	CLAY	39	4	3	3	0	7	16	8
	DE KALB	6	0	2	0	0	0	4	0
	JACKSON	321	33	27	40	0	73	146	46
	PLATTE	12	0	2	0	0	5	5	1
	KC TOTAL	387	37	34	43	0	90	175	55
STL REGION	FRANKLIN	28	1	4	0	0	17	8	5
	JEFFERSON	32	0	2	2	0	21	11	3
	ST CHARLES	40	1	2	3	0	26	9	1
	ST LOUIS COUNTY	126	4	14	13	0	35	40	34
	ST LOUIS CITY	166	5	43	4	0	36	62	29
	STL TOTAL	392	11	65	22	0	135	130	72
STATEWIDE		1,416	65	159	103	0	416	606	263


NOTE: PARTICIPANTS MAY BE ENROLLED IN MORE THAN ONE ACTIVITY.

TABLE 6 TEMPORARY ASSISTANCE REVIEWS MAY 2017

		CASES AS OF END OF MONTH	REVIEWS COMPLETED DURING MONTH	CASES OVERDUE FOR REVIEW	% OVERDUE FOR REVIEW
NW REGION	ATCHISON	10	2	0	0.00%
	CALDWELL	11	1	0	0.00%
	CARROLL	14	1	0	0.00%
	CASS	83	7	4	4.82%
	CHARITON	6	0	0	0.00%
	CLINTON	18	0	3	16.70%
	COOPER DAVIESS	26	2	1	3.85%
	GENTRY	9	0	1 0	11.10% 0.00%
	GRUNDY	20	3	2	10.00%
	HARRISON	22	4	1	4.55%
	HOLT	0	0	0	0.00%
	JOHNSON	36	4	0	0.00%
	LAFAYETTE	41	5	2	4.88%
	LINN	21	3	2	9.52%
	LIVINGSTON	17	0	0	0.00%
	MERCER	3	1	1	33.30%
	NODAWAY	8	1	2	25.00%
	PETTIS	120	7	1	0.83%
	PUTNAM	7	1	0	0.00%
	RAY	30	3	1	3.33%
	SALINE	46	1	3	6.52%
	SULLIVAN	16	0	0	0.00%
	WORTH	3	0	0	0.00%
NE DECION	NW TOTAL	574	46	24	4.18%
NE REGION	ADAIR AUDRAIN	24 51		3	8.33% 5.88%
	BOONE	251	<u>5</u> 19	<u> </u>	4.38%
	CALLAWAY	60	7	3	5.00%
	CLARK	10	0	0	0.00%
	COLE	120	11	7	5.83%
	GASCONADE	17	1	1	5.88%
	HOWARD	16	0	0	0.00%
	KNOX	1	0	0	0.00%
	LEWIS	17	0	2	11.80%
	LINCOLN	101	4	2	1.98%
	MACON	13	0	1	7.69%
	MARION	69	5	7	10.10%
	MONITEAU	18	1	1	5.56%
	MONROE	13	5	1	7.69%
	MONTGOMERY	25	2	1	4.00%
	OSAGE	4	0	0	0.00%
	PIKE	34	5	0	0.00%
<u> </u>	RALLS	15	2	2	13.30%
	RANDOLPH SCHUYLER	57 11	6	0	7.02%
	SCHUYLER	8	<u> </u>	0	0.00% 0.00%
	SHELBY	5	<u></u>	0	0.00%
	WARREN	56	4	4	7.14%
	NE TOTAL	996	81	52	5.22%
SE REGION	BOLLINGER	28	1	2	7.14%
	BUTLER	134	7	10	7.46%
	CAPE GIRARDEAU	139	9	11	7.91%
	CARTER	13	4	0	0.00%
	CRAWFORD	69	6	5	7.25%
	DENT	40	3	3	7.50%
	DUNKLIN	178	14	14	7.87%
	HOWELL	112	14	0	0.00%
	IRON	25	1	0	0.00%
	MADISON	33	3	4	12.10%
	MARIES	6	0	1	16.70%

TABLE 6 TEMPORARY ASSISTANCE REVIEWS MAY 2017

		CASES	REVIEWS	CASES	% OVERDUE
		AS OF	COMPLETED	OVERDUE	FOR
SE DECION	MISSISSIPPI	END OF MONTH	DURING MONTH	FOR REVIEW	REVIEW
SE REGION	NEW MADRID	59 71	5 5	1 2	1.69% 2.82%
	OREGON	34	3	2	5.88%
	PEMISCOT	115	12	6	5.22%
	PERRY	23	4	2	8.70%
	PHELPS	74	6	2	2.70%
	PULASKI	65	4		1.54%
	REYNOLDS	11	1	1	9.09%
	RIPLEY	50	6	3	6.00%
	ST FRANCOIS	155	15	11	7.10%
	STE GENEVIEVE	16	1	0	0.00%
	SCOTT	176	15	6	3.41%
	SHANNON	27	2	0	0.00%
	STODDARD	66	6	1	1.52%
	TEXAS	66	3	5	7.58%
	WASHINGTON	90	12	5	5.56%
	WAYNE	32	3	3	9.38%
	WRIGHT	58	1	3	5.17%
	SE TOTAL	1,965	166	104	5.29%
SW REGION	BARRY	80	8	5	6.25%
	BARTON	28	2	2	7.14%
	BATES	28	2	0	0.00%
	BENTON	37	5	2	5.41%
	CAMDEN	49	3	0	0.00%
	CEDAR	31	3	0	0.00%
	CHRISTIAN DADE	77	14 0	11	14.30% 25.00%
	DALLAS	33	5	3	9.09%
	DOUGLAS	24	3	0	0.00%
	GREENE	467	34	17	3.64%
	HENRY	47	5	4	8.51%
	HICKORY	15	2	1	6.67%
	JASPER	202	15	9	4.46%
	LACLEDE	75	7	4	5.33%
	LAWRENCE	64	2	2	3.13%
	MCDONALD	51	2	6	11.80%
	MILLER	55	7	0	0.00%
	MORGAN	43	2	2	4.65%
	NEWTON	79	7	5	6.33%
	OZARK	15	1	1	6.67%
	POLK	48	3	3	6.25%
	ST CLAIR	15	1	0	0.00%
	STONE	33	1	2	6.06%
	TANEY	81	3	1	1.23%
	VERNON	57	3	4	7.02%
	WEBSTER	69	4	5	7.25%
	SW TOTAL	1,807	144	90	4.98%
KC REGION	ANDREW	6	0	1	16.70%
	BUCHANAN	209	10	8	3.83%
			9	3	1.60%
	CLAY	187		<u>^</u> i	0.000/
	DE KALB	13	1	0	
	DE KALB JACKSON	13 1,804	1 136	28	1.55%
	DE KALB JACKSON PLATTE	13 1,804 64	1 136 5	28 2	1.55% 3.13%
STI REGION	DE KALB JACKSON PLATTE KC TOTAL	13 1,804 64 2,283	1 136 5 161	28 2 42	1.55% 3.13% 1.84%
STL REGION	DE KALB JACKSON PLATTE KC TOTAL FRANKLIN	13 1,804 64 2,283 153	1 136 5 161 8	28 2 42 13	1.55% 3.13% 1.84% 8.50%
STL REGION	DE KALB JACKSON PLATTE KC TOTAL FRANKLIN JEFFERSON	13 1,804 64 2,283 153 187	1 136 5 161 8 10	28 2 42 13 15	0.00% 1.55% 3.13% 1.84% 8.50% 8.02% 6.51%
STL REGION	DE KALB JACKSON PLATTE KC TOTAL FRANKLIN JEFFERSON ST CHARLES	13 1,804 64 2,283 153 187 215	1 136 5 161 8 10 12	28 2 42 13 15	1.55% 3.13% 1.84% 8.50% 8.02% 6.51%
STL REGION	DE KALB JACKSON PLATTE KC TOTAL FRANKLIN JEFFERSON ST CHARLES ST LOUIS COUNTY	13 1,804 64 2,283 153 187 215 1,309	1 136 5 161 8 10 12 118	28 2 42 13 15 14 31	1.55% 3.13% 1.84% 8.50% 8.02% 6.51% 2.37%
STL REGION	DE KALB JACKSON PLATTE KC TOTAL FRANKLIN JEFFERSON ST CHARLES	13 1,804 64 2,283 153 187 215	1 136 5 161 8 10 12	28 2 42 13 15	1.55% 3.13% 1.84% 8.50% 8.02% 6.51%








TABLE 7 MO HEALTHNET ELIGIBILITY MAY 2017

	NUMBER OR AMOUNT	NUMBER OR AMOUNT	NUMBER OR AMOUNT	NUMBER OR AMOUNT	CHANGE FROM	CHANGE FROM	CHANGE FROM
	MAY-2017	APR-2017	MAR-2017	MAY-2016		2 MONTHS AGO	_
*** FAMILY MO HEALTHNET NON-FFM							
APPLICATIONS RECEIVED	6,601	6,214	7,254	7,057	6.2%	-9.0%	-6.5%
APPLICATIONS APPROVED	2,519	4,173	4,483	2,720	-39.6%	-43.8%	-7.4%
APPLICATIONS REJECTED	952	1,161	903	1,782	-18.0%	5.4%	-46.6%
APPLICATIONS WITHDRAWN	2,035	2,959	3,602	2,633	-31.2%	-43.5%	-22.7%
APPLICATIONS PENDING	7,944	6,724	8,571	7,077	18.1%	-7.3%	12.3%
*** FAMILY MO HEALTHNET FFM							
APPLICATIONS RECEIVED	1,383	1,740	2,218	3,088	-20.5%	-37.6%	-55.2%
APPLICATIONS APPROVED	253	664	1,134	317	-61.9%	-77.7%	-20.2%
APPLICATIONS REJECTED	1,004	1,936	2,413	1,191	-48.1%	-58.4%	-15.7%
APPLICATIONS WITHDRAWN	415	1,853	3,708	1,479	-77.6%	-88.8%	-71.9%
APPLICATIONS PENDING	2,110	2,381	5,063	2,887	-11.4%	-58.3%	-26.9%
MO HEALTHNET FOR KIDS							
NON-CHIP POVERTY CHILDREN	341,416	342,216	347,420	317,494	-0.2%	-1.7%	7.5%
CHIP NON-PREMIUM CHILDREN	1,455	1,480	1,492	635	-1.7%	-2.5%	129.1%
CHIP PREMIUM CHILDREN	25,798	24,611	24,792	25,326	4.8%	4.1%	1.9%
MO HEALTHNET FOR FAMILIES							
PARENTS/CARETAKERS	98,495	98,051	97,433	94,662	0.5%	1.1%	4.0%
CHILDREN	190,512	190,242	192,041	181,355	0.1%	-0.8%	5.0%
TRANSITIONAL MO HEALTHNET							
PARENTS/CARETAKERS	0	0	0	21	0.0%	0.0%	-100.0%
CHILDREN	0	0	0	7	0.0%	0.0%	-100.0%
TOTAL MHK/MHF/TMH							
FAMILIES	296,225	295,651	297,920	276,609	0.2%	-0.6%	7.1%
PARENTS/CARETAKERS	98,495	98,051	97,433	94,683	0.5%	1.1%	4.0%
CHILDREN	559,181	558,549	565,745	524,817	0.1%	-1.2%	6.5%
NEWBORNS							
CHILDREN	50,630	49,543	47,696	70,904	2.2%	6.2%	-28.6%
MPW							
MO HEALTHNET FOR PREG WOMEN	23,282	23,408	23,314	24,974	-0.5%	-0.1%	-6.8%
EXTENDED WOMEN'S HEALTH	28,810	29,263	29,566	32,668	-1.5%	-2.6%	-11.8%
UNINSURED WOMEN'S HEALTH							
PERSONS	42,192	41,822	41,898	43,309	0.9%	0.7%	-2.6%
SHOW ME HEALTHY BABIES							
PERSONS	2,316	2,192	2,093	702	5.7%	10.7%	229.9%

NOTE: FAMILY MO HEALTHNET APPLICATIONS INCLUDE MHK, MHF, TMH, MPW and UWHS. EFFECTIVE JANUARY 1, 2014, CLOSING INFORMATION IS OMITTED FROM TABLE 7.

TABLE 7 MO HEALTHNET ELIGIBILITY MAY 2017

	NUMBER OR AMOUNT MAY-2017	NUMBER OR AMOUNT APR-2017	NUMBER OR AMOUNT MAR-2017	NUMBER OR AMOUNT MAY-2016		CHANGE FROM 2 MONTHS AGO	CHANGE FROM LAST YEAR
		74 11 2011					
*** BCCT							
PERSONS	1,729	1,722	1,733	1,632	0.4%	-0.2%	5.9%
PRESUMPTIVE ELIGIBILITY PERSONS	40	53	45	41	-24.5%	-11.1%	-2.4%
*** PE FOR KIDS							
PERSONS	255	318	297	284	-19.8%	-14.1%	-10.2%
*** MHCC							
APPLICATIONS RECEIVED	122	75	90	02	60.70/	25.60/	24 20/
APPLICATIONS RECEIVED		75 71	90 87	93 90		35.6%	31.2%
DEPT. OF MENTAL HEALTH	114	0	0		60.6% 0.0%	31.0% 0.0%	26.7% 0.0%
JUVENILE COURT	72	39	_	_	84.6%	84.6%	67.4%
DIV. OF YOUTH SERVICES	42	39	48		31.3%	-12.5%	-10.6%
VOLUNTARY PLACEMENTS	0	0			0.0%	0.0%	0.0%
APPLICATIONS REJECTED	5	5		1	0.0%	25.0%	400.0%
APPLICATIONS PENDING	4	2	2	-	100.0%	100.0%	-81.8%
ALL EIGATIONS I ENDING	1	2	2	22	100.076	100.078	-01.070
TOTAL PERSONS	1,271	1,232	1,244	1,272	3.2%	2.2%	-0.1%
DEPT. OF MENTAL HEALTH	0	0	0	0	0.0%	0.0%	0.0%
JUVENILE COURT	352	319	310	276	10.3%	13.5%	27.5%
DIV. OF YOUTH SERVICES	919	913	934	996	0.7%	-1.6%	-7.7%
VOLUNTARY PLACEMENTS	0	0	0	0	0.0%	0.0%	0.0%
*** REFUGEE							
APPLICATIONS RECEIVED	39	27	35	47	44.4%	11.4%	-17.0%
APPLICATIONS APPROVED	36	25	39		44.4%	-7.7%	-18.2%
APPLICATIONS REJECTED	2	2	3	3	0.0%	-33.3%	-33.3%
APPLICATIONS PENDING	1	0	1	10	0.0%	0.0%	-90.0%
7 T. P. S. KINGTON P. P. S.		ŭ	·	10	0.070	0.070	00.070
CASES	307	380	434	280	-19.2%	-29.3%	9.6%
PERSONS	334	409	467	307	-18.3%	-28.5%	8.8%
TOTAL PAYMENTS	\$26,570	\$36,052	\$42,662	\$30,890	-26.3%	-37.7%	-14.0%
*** SSI ONLY	147	151	151	211	-2.6%	-2.6%	-30.3%
331 ONE I	147	131	131	211	-2.076	-2.076	-30.376
*** SSI-SP							
PERSONS	42	43	47	52	-2.3%	-10.6%	-19.2%
TOTAL PAYMENTS	\$1,628	\$1,673	\$2,343	\$3,465	-2.7%	-30.5%	-53.0%
*** SP ONLY							
PERSONS	8	8	8	13	0.0%	0.0%	-38.5%
TOTAL PAYMENTS	\$420						-68.8%

TABLE 7 MO HEALTHNET ELIGIBILITY MAY 2017

	NUMBER OR AMOUNT MAY-2017	NUMBER OR AMOUNT APR-2017	NUMBER OR AMOUNT MAR-2017	NUMBER OR AMOUNT MAY-2016		CHANGE FROM 2 MONTHS AGO	CHANGE FROM LAST YEAR
		741112011	1117.117.12.011				27.01 127.11
*** MHABD							
APPLICATIONS RECEIVED	11,636	10,454	12,900	11,369	11.3%	-9.8%	2.3%
APPLICATIONS APPROVED	5,705	5,108	6,690	5,277	11.7%	-14.7%	8.1%
APPLICATIONS REJECTED	5,720	5,479	7,042	6,542	4.4%	-18.8%	-12.6%
APPLICATIONS PENDING	15,764	15,350	15,378	13,887	2.7%	2.5%	13.5%
BLIND PENSION							
PERSONS	2,869	2,861	2,867	2,823	0.3%	0.1%	1.6%
PAYMENTS	\$2,085,720	\$2,081,352	\$2,086,448	\$2,026,196	0.2%	0.0%	2.9%
SUPPLEMENTAL AID TO THE BLIND							
PERSONS	1,005	1,004	1,023	1,057	0.1%	-1.8%	-4.9%
PAYMENTS	\$597,257	\$600,385	\$614,562	\$629,057	-0.5%	-2.8%	-5.1%
SPENDDOWN							
PERSONS	18,581	18,578	19,502	19,129	0.0%	-4.7%	-2.9%
NON-SPENDDOWN							
PERSONS	158,251	158,264	156,701	158,220	0.0%	1.0%	0.0%
TICKET TO WORK							
NON-PREMIUM PERSONS	226	222	221	239	1.8%	2.3%	-5.4%
PREMIUM PERSONS	1,308	1,302	1,290	1,196	0.5%	1.4%	9.4%
NURSING CARE							
TOTAL PERSONS	6,906	6,885	6,916	6,884	0.3%	-0.1%	0.3%
RCF-II	4,863	4,840	4,850	4,779	0.5%	0.3%	1.8%
RCF-I	1,884	1,884	1,897	1,922	0.0%	-0.7%	-2.0%
SNF-ICF	159	161	169	183	-1.2%	-5.9%	-13.1%
TOTAL PAYMENTS	\$2,048,487	\$2,040,804	\$2,039,617	\$2,028,895	0.4%	0.4%	1.0%
RCF-II	\$1,616,056	\$1,606,997	\$1,600,865	\$1,580,897	0.6%	0.9%	2.2%
RCF-I	\$61,055	\$61,935	\$65,528	\$70,238	-1.4%	-6.8%	-13.1%
SNF-ICF	\$371,376	\$371,872	\$373,224	\$377,760	-0.1%	-0.5%	-1.7%
QMB							
PERSONS	15,494	15,416	14,800	14,703	0.5%	4.7%	5.4%
SLMB							
PERSONS	23,649	23,520	24,250	24,459	0.5%	-2.5%	-3.3%
VENDOR							
PERSONS	36,252	36,153	36,264	36,190	0.3%	0.0%	0.2%

TABLE 8 MO HEALTHNET ELIGIBILITY BY REGION FOR MAY 2017

	I		0= 0=0:0::	l		la=: ==a.a	
*** FAMILY MO LIFAL TUNET NON FEM	NW REGION	NE REGION	SE REGION	SW REGION	KC REGION	STL REGION	UNKNOWN
*** FAMILY MO HEALTHNET NON-FFM	40.4	000	004	4.500	4 004	4.570	100
APPLICATIONS RECEIVED	494	623	921	1,528	1,331	1,578	126
APPLICATIONS APPROVED	175	235	383	611	485		3
APPLICATIONS REJECTED	85	79	119	222	235	192	20
APPLICATIONS WITHDRAWN	167	168	273	480	414	491	42
APPLICATIONS PENDING	625	781	1,179	1,876	1,533	1,808	142
*** FAMILY MO HEALTHNET FFM							
APPLICATIONS RECEIVED	48	57	65	127	134	178	774
APPLICATIONS APPROVED	30	21	25		50		5
APPLICATIONS REJECTED	32	45	49	90	120		492
APPLICATIONS WITHDRAWN	19	28	34	62	68		104
APPLICATIONS PENDING	84	112	146	226	252	320	970
74 FEIGHT ENDING	0.	112	110	220	202	020	010
MO HEALTHNET FOR KIDS							
NON-CHIP POVERTY CHILDREN	24,517	33,476	51,411	75,724	63,358	92,869	61
CHIP NO COST CHILDREN	115	179	190	325	291	355	0
CHIP PREMIUM CHILDREN	2,285	3,143	3,889	5,901	4,485	6,095	0
MO HEALTHNET FOR FAMILIES							
PARENTS/CARETAKERS	6,575	0.050	16 045	10.000	10.040	20.405	38
	· · · · · ·	,	16,315		19,212		
CHILDREN	12,098	16,690	30,262	34,467	40,384	56,571	40
TRANSITIONAL MO HEALTHNET							
PARENTS/CARETAKERS	0	0	0	0	0	0	0
CHILDREN	0	0	0	0	0	0	0
TOTAL MHK/MHF/TMH							
FAMILIES	20,522	28,573	45,986	,	56,294	83,553	35
PARENTS/CARETAKERS	6,575	8,950	16,315	· · · · ·	19,212		38
CHILDREN	39,015	53,488	85,752	116,417	108,518	155,890	101
NEWBORNS							
CHILDREN	3,379	4,961	7,607	10,607	9,696	14,379	1
MPW	4.550	2.007	0.704	5.440		2 222	
MO HEALTHNET FOR PREG WOMEN	1,550		3,731	,	,		3
EXTENDED WOMEN'S HEALTH	1,991	2,953	4,330	6,428	5,145	7,955	8
uwhs							
PERSONS	2,482	4,140	5,904	7,844	7,051	14,762	9
CHOW ME HEALTHY DADIES							
PERSONS	117	175	101	426	761	736	0
LINGONG	117	173	101	420	701	730	0
*** BCCT							
PERSONS	85	123	266	445	193	617	0
PRESUMPTIVE ELIGIBILITY PERSONS	4	1	5	12	9	9	0
*** PE FOR KIDS	20	24		91	E-7	54	^
FE FOR KIDS	20	24	9	91	57	54	0
*** MHCC							
APPLICATIONS RECEIVED	1	22	17	13	38	31	0
APPLICATIONS APPROVED	1	20	16	13	32	32	0
APPLICATIONS REJECTED	0	1	0	0	4	0	0
APPLICATIONS PENDING	0	2	0	0	2	0	0
PERSONS	76		228	203			0
*** PETHOE							
*** REFUGEE					45	00	
APPLICATIONS RECEIVED	0		0				0
APPLICATIONS APPROVED	0	3	0	1	13	19	0

DSS MONTHLY MANAGEMENT REPORT / PAGE 24

TABLE 8 MO HEALTHNET ELIGIBILITY BY REGION FOR MAY 2017

	INW BECION	NE REGION	SE BECION	CW DECION	KC BECION	STI DECION	TINIKNOWN
*** REFUGEE (CONTINUED)	INW REGION	NE REGION	SE REGION	SW REGION	KC REGION	STE REGION	UNKNOWN
APPLICATIONS REJECTED	0	0	0	0	2	0	0
APPLICATIONS PENDING	0	0	0			1	0
CASES	7	18	2	8		125	0
PERSONS	9	19	3	10	155	138	0
TOTAL PAYMENTS	\$876	\$1,730	\$0	\$778	\$15,564	\$7,622	\$0
TOTALTATMENTS	ψ070	ψ1,730	ψυ	ψΠΟ	φ10,004	Ψ1,022	ΨΟ
*** SSI ONLY							
PERSONS	10	19	27	19	11	61	0
*** SSI-SP							
PERSONS	2	13	7	8	1	11	0
TOTAL PAYMENTS	\$44	\$424	\$140	\$529	\$82	\$409	\$0
TOTALTATINLETT	V	Ψ121	ΨΠΟ	φοΣο	ΨΟΣ	ψ100	ΨΟ
*** SP ONLY							
PERSONS	0	1	3	1	2	1	0
TOTAL PAYMENTS	\$0	\$58	\$142	\$55	\$102	\$63	\$0
*** MHABD		4.0==	4 00=	0 15 1	0.00-	0.40-	_
APPLICATIONS RECEIVED	773	1,052	1,835	2,454	2,099	3,423	0
APPLICATIONS APPROVED	328	522	804	1,131	991	1,929	0
APPLICATIONS REJECTED	387	530	972	1,246		1,590	0
APPLICATIONS PENDING	1,121	1,530	2,798	3,574	2,986	3,755	0
BLIND PENSION							
PERSONS	171	263	418	480	657	880	0
PAYMENTS	\$124,488	\$192,192	\$304,304	\$348,712	\$476,840	\$639,184	\$0
SUPPLEMENTAL AID TO THE BLIND		70	400	404	040	004	
PERSONS	56	73	182	181	219	294	0
PAYMENTS	\$33,077	\$43,852	\$108,937	\$105,894	\$131,639	\$173,858	\$0
SPENDDOWN							
PERSONS	1,354	1,852	3,756	3,452	2,901	5,266	0
	,	,	.,	-, -	,	.,	
NON-SPENDDOWN							
PERSONS	9,720	14,757	32,393	32,391	24,576	44,414	0
TICKET-TO-WORK							
NON-PREMIUM PERSONS	30	42	44	27	33	50	0
PREMIUM PERSONS	101	214	158	201	240		0
T REMINITER EROCITO	101	217	100	201	240	004	
NURSING CARE							
TOTAL PERSONS	405	938	1,772	1,267	984	1,540	0
RCF-II	243	691	1,289	908	653	1,079	0
RCF-I	135	235	462	348	271	433	0
SNF-ICF	27	12	21	11	60	28	0
TOTAL PAYMENTS	\$117,925	\$277,363	\$532,450	\$380,491	\$286,862	\$453,396	\$0
RCF-II	\$80,346	\$226,087	\$431,380	\$305,681	\$211,937	\$360,625	\$0
RCF-I	\$10,575	\$4,142	\$8,296	\$4,068	\$23,810	\$10,164	\$0
SNF-ICF	\$27,004	\$47,134	\$92,774	\$70,742	\$51,115	\$82,607	\$0
OMB							
QMB	4.440	4 540	0.774	0.700	0.454	0.705	
PERSONS	1,146	1,546	2,774	3,789	2,454	3,785	0
SLMB							
PERSONS	1,719	2,303	4,501	5,920	3,659	5,547	0
VENDOR							
PERSONS	3,389	3,463	7,366	6,203	5,254	10,577	0

	NW	NW	NW	NW	NW
	ATCHISON	CALDWELL	CARROLL	CASS	CHARITON
*** FAMILY MO HEALTHNET NON-FFM					
APPLICATIONS RECEIVED	6	11	12	115	7
APPLICATIONS APPROVED	0	3	3	36	3
APPLICATIONS REJECTED	1	2	1	20	3
APPLICATIONS WITHDRAWN	2	3	5	33	3
APPLICATIONS PENDING	8	12	18	141	7
*** FAMILY MO HEALTHNET FFM					
APPLICATIONS RECEIVED		0	0	47	0
APPLICATIONS RECEIVED APPLICATIONS APPROVED	0	0	0		3
APPLICATIONS APPROVED APPLICATIONS REJECTED	0	1	0		0
APPLICATIONS WITHDRAWN	0	0	0		0
APPLICATIONS PENDING	2	1	2		4
AT LICATIONS I ENDING	2			10	4
MO HEALTHNET FOR KIDS					
NON-CHIP POVERTY CHILDREN	262	517	496	4,783	417
CHIP NO COST CHILDREN	0	1	2	38	2
CHIP PREMIUM CHILDREN	24	42	51	542	45
MO HEALTHNET FOR FAMILIES					
PARENTS/CARETAKERS	67	134	139	1,414	104
CHILDREN	98			,	
CHILDREN	98	219	229	2,600	189
TRANSITIONAL MO HEALTHNET					
PARENTS/CARETAKERS	0	0	0	0	0
CHILDREN	0	0	0	0	0
TOTAL MHK/MHF/TMH					
FAMILIES	208	410	421	4,220	357
PARENTS/CARETAKERS	67	134	139	1,414	104
CHILDREN	384	779	778	7,963	653
NEWBORNS					
CHILDREN	38	75	59	649	49
MPW					
MO HEALTHNET FOR PREG WOMEN	14	33	29	310	24
EXTENDED WOMEN'S HEALTH	27	48	36	355	31
LIMITIC					
PERSONS	25	37	61	517	42
FERSONS	25	37	61	517	42
SHOW ME HEALTHY BABIES					
PERSONS	0	1	1	29	0
*** BCCT				0.4	
PERSONS PRESUMPTIVE ELIGIBILITY PERSONS	1 0	1 0	5		1
PRESONIF TIVE ELIGIBILITY FERSONS	U	U	0	2	0
*** PE FOR KIDS	0	0	0	4	0
*** MHCC					
APPLICATIONS RECEIVED	0	0	0	0	0
APPLICATIONS APPROVED	0	0	0		0
APPLICATIONS REJECTED	0	0	0		0
APPLICATIONS PENDING	0	0	0		0
PERSONS	0	3	0		1
					·
*** REFUGEE					
APPLICATIONS RECEIVED	0	0	0		0
APPLICATIONS APPROVED	0	0	0	0	0

	NA/	NDA/	NA/	NDA/	N DA/
	NW ATCHISON	NW CALDWELL	NW CARROLL	NW CASS	NW CHARITON
*** REFUGEE (CONTINUED)	ATCHISON	CALDWELL	CARROLL	CAGG	CHARTION
APPLICATIONS REJECTED	0	0	0	0	0
APPLICATIONS PENDING	0	0	0	0	0
CASES	0	0	0	0	0
PERSONS	0	0	0	0	0
TOTAL PAYMENTS	\$0	\$0	\$0	\$0	\$0
*** SSI ONLY					
PERSONS	0	0	0	2	0
*** SSI-SP					
PERSONS	0	0	0	0	0
TOTAL PAYMENTS	\$0	\$0	\$0	\$0	\$0
*** SP ONLY		0	0	0	0
PERSONS TOTAL PAYMENTS	0 \$0	0 \$0	0 \$0	0	0 \$0
TOTAL PATIMENTS	20	\$0	\$0	\$0	Φ0
*** MHABD					
APPLICATIONS RECEIVED	6	13	14	125	12
APPLICATIONS APPROVED	8	6	6	59	3
APPLICATIONS REJECTED	4	10	13	65	11
APPLICATIONS PENDING	9	26	30	179	17
THE EIGHTIONS I ENDING	5	20	30	173	17
BLIND PENSION					
PERSONS	2	3	5	35	4
PAYMENTS	\$1,456	\$2,184	\$3,640	\$25,480	\$2,912
	+ 1, 100		*	V =0,100	+-101-
SUPPLEMENTAL AID TO THE BLIND					
PERSONS	0	2	0	8	1
PAYMENTS	\$0	\$1,349	\$0	\$4,867	\$727
SPENDDOWN					
PERSONS	20	21	39	167	30
NON-SPENDDOWN					
PERSONS	124	183	266	1,333	177
TICKET-TO-WORK					
NON-PREMIUM PERSONS	1	0	0	6	0
PREMIUM PERSONS	2	1	0	14	1
NURSING OARE					
NURSING CARE					
TOTAL PERSONS	0	4	1	22	1
RCF-II	0	0	0	13	0
RCF-I	0	4	1	9	1
SNF-ICF	0	0	0	0	0
TOTAL PAYMENTS RCF-II	\$0	\$824	\$199	\$6,078	\$206
	\$0 \$0	\$0 \$0	\$0 \$0	\$4,256	\$0 \$0
RCF-I SNF-ICF	\$0 \$0	\$0 \$24	\$0 \$100	\$0 \$1,933	\$0 \$206
SIVE-ICE	\$0	\$824	\$199	\$1,822	\$206
QMB					
PERSONS	19	29	30	161	15
	19	29	30	101	13
SLMB					
PERSONS	29	45	38	281	29
	23	+5	30	201	23
VENDOR					
PERSONS	62	60	80	527	159
	32	30	90	021	100

	NW	NW	NW	NW	NW
	CLINTON	COOPER	DAVIESS	GENTRY	GRUNDY
*** FAMILY MO HEALTHNET NON-FFM					
APPLICATIONS RECEIVED	26	23	4	4	13
APPLICATIONS APPROVED	3	7	2		
APPLICATIONS REJECTED	1	2			
APPLICATIONS WITHDRAWN	10	5	0	4	5
APPLICATIONS PENDING	31	30	9	18	18
*** FAMILY MO HEALTHNET FFM					
APPLICATIONS RECEIVED	5	0	0	0	0
APPLICATIONS APPROVED	2	0			
APPLICATIONS REJECTED	0	1		0	
APPLICATIONS WITHDRAWN	2	0		0	
APPLICATIONS PENDING	7	0		0	
7 II FEIGHTIGHT ENDING	,	- U			
MO HEALTHNET FOR KIDS					
NON-CHIP POVERTY CHILDREN	941	1,046	546	418	657
CHIP NO COST CHILDREN	3	10	3	0	1
CHIP PREMIUM CHILDREN	81	109	51	50	55
MO HEALTHNET FOR FAMILIES					
PARENTS/CARETAKERS	279	225	136	83	176
CHILDREN	509	391	282	146	273
TRANSITIONAL MO HEALTHNET					
PARENTS/CARETAKERS	0	0	0	0	0
CHILDREN	0	0	0	0	0
TOTAL MHK/MHF/TMH					
FAMILIES	797	795	439	318	
PARENTS/CARETAKERS	279	225	136	83	
CHILDREN	1,534	1,556	882	614	986
NEWDORNE					
NEWBORNS CHILDREN	105	100	0.2	00	405
CHILDREN	165	122	83	66	105
MPW					
MO HEALTHNET FOR PREG WOMEN	65	56	33	16	40
EXTENDED WOMEN'S HEALTH	104	77			
	101			0,	,,,
UWHS					
PERSONS	94	140	47	45	55
SHOW ME HEALTHY BABIES					
PERSONS	3	3	2	0	0
*** BCCT					
PERSONS	1	2	5	0	3
PRESUMPTIVE ELIGIBILITY PERSONS	0	0	0	0	0
*** PE FOR KIDS	0	1	0	0	0
*** MHCC					
APPLICATIONS RECEIVED	0	0		_	
APPLICATIONS APPROVED	0	0			
APPLICATIONS REJECTED	0	0			
APPLICATIONS PENDING	0	0			
PERSONS	4	0	1	0	0
L. BEELLOEE					ļ
*** REFUGEE					1
APPLICATIONS RECEIVED	0	0			
APPLICATIONS APPROVED	0	0	0	0	0

	NW	NW	NW	NW	NW
	CLINTON	COOPER	DAVIESS	GENTRY	GRUNDY
*** REFUGEE (CONTINUED)		000,,		02/////	0.101.12
APPLICATIONS REJECTED	0	0	0	0	0
APPLICATIONS PENDING	0	0	0	0	0
CASES	0	0	0	0	0
PERSONS	0	0	0	0	0
TOTAL PAYMENTS	\$0	\$0	\$0	\$0	\$0
*** SSI ONLY					
PERSONS	0	0	0	1	1
*** SSI-SP					
PERSONS	0	0	0	0	0
TOTAL PAYMENTS	\$0	\$0	\$0	\$0	\$0
	•	* -	* -	**	* -
*** SP ONLY					
PERSONS	0	0	0	0	0
TOTAL PAYMENTS	\$0	\$0	\$0	\$0	\$0
*** MHABD					
APPLICATIONS RECEIVED	21	22	10	4-7	40
	24	32	13	17 7	19
APPLICATIONS APPROVED	16	15	4		11
APPLICATIONS REJECTED APPLICATIONS PENDING	14	11	5	1	9
APPLICATIONS PENDING	33	41	20	18	36
BLIND PENSION					
PERSONS	8	6	3	4	5
PAYMENTS	\$5,824	\$4,368	\$2,184	\$2,912	\$3,640
SUPPLEMENTAL AID TO THE BLIND					
PERSONS	1	0	2	1	1
PAYMENTS	\$728	\$0	\$951	\$429	\$728
SPENDDOWN					
PERSONS	33	71	22	38	42
LINGONG		7 1		30	72
NON-SPENDDOWN					
PERSONS	297	425	210	181	345
TICKET-TO-WORK					
NON-PREMIUM PERSONS	0	1	0	3	1
PREMIUM PERSONS	7	4	2	4	4
NURSING CARE					
TOTAL PERSONS	1	6	0	0	13
RCF-II	<u>'</u> 1	2	0	0	3
RCF-I	0	4	0	0	9
SNF-ICF	0	0	0	0	1
TOTAL PAYMENTS	\$342	\$1,508	\$0	\$0	\$3,072
RCF-II	\$342	\$684	\$0	\$0	\$1,026
RCF-I	\$0	\$0	\$0	\$0	\$342
SNF-ICF	\$0	\$824	\$0	\$0	\$1,704
QMB					
PERSONS	30	46	20	20	32
SLMB					
PERSONS	77	69	57	33	56
	- 11	09	37		30
VENDOR					
PERSONS	140	141	34	63	153

	NW	NW	NW	NW	NW
	HARRISON	HOLT	JOHNSON	LAFAYETTE	LINN
*** FAMILY MO HEALTHNET NON-FFM					
APPLICATIONS RECEIVED	13	1	54		14
APPLICATIONS APPROVED	5	3	22	18	4
APPLICATIONS REJECTED	3	0	8		1
APPLICATIONS WITHDRAWN	1	1	16		5
APPLICATIONS PENDING	11	3	58	42	20
*** FAMILY MO HEALTHNET FFM					
APPLICATIONS RECEIVED	0	0	4	3	1
APPLICATIONS APPROVED	0	0	4		0
APPLICATIONS REJECTED	0	0	1	2	
APPLICATIONS WITHDRAWN	0	0	1	3	
APPLICATIONS PENDING	1	0	8		
THE ELECTRONIC PENDING		0		, , , , , , , , , , , , , , , , , , ,	
MO HEALTHNET FOR KIDS					
NON-CHIP POVERTY CHILDREN	688	244	2,144	1,807	806
CHIP NO COST CHILDREN	5	1	1	4	1
CHIP PREMIUM CHILDREN	66	29	176		48
	30				.,
MO HEALTHNET FOR FAMILIES					
PARENTS/CARETAKERS	146	46	657	512	184
CHILDREN	264	83	1,130	974	308
TRANSITIONAL MO HEALTHNET					
PARENTS/CARETAKERS	0	0	0	0	0
CHILDREN	0	0	0	0	0
TOTAL MHK/MHF/TMH					
FAMILIES	533	187	1,853	1,562	638
PARENTS/CARETAKERS	146	46	657	512	184
CHILDREN	1,023	357	3,451	2,982	1,163
NEWBORNS					
CHILDREN	97	30	281	266	100
MPW					
MO HEALTHNET FOR PREG WOMEN	32	14	142		
EXTENDED WOMEN'S HEALTH	48	21	169	162	67
LIMILIE					
UWHS		0.4	0.40	405	77
PERSONS	57	21	240	195	77
SHOW ME HEALTHY BABIES					
PERSONS	1	1	8	7	2
FERSONS	ı	<u> </u>	0	/	
*** BCCT					
PERSONS	3	1	8	8	4
PRESUMPTIVE ELIGIBILITY PERSONS	0	1	1	0	0
	Ü			Ŭ	
*** PE FOR KIDS	0	0	0	1	1
			-		
*** MHCC					
APPLICATIONS RECEIVED	0	0	0	1	0
APPLICATIONS APPROVED	0	0	0		0
APPLICATIONS REJECTED	0	0	0		0
APPLICATIONS PENDING	0	0	0		0
PERSONS	1	1	2		
				40	2
*** REFUGEE					
APPLICATIONS RECEIVED	0	0	0	0	0
APPLICATIONS APPROVED	0	0	0		
	U	U	U		U

	NIVA	NIM	NIM	NIM	NDA/
	NW HARRISON	NW HOLT	NW JOHNSON	NW LAFAYETTE	NW LINN
*** REFUGEE (CONTINUED)	HARRIOON	HOLI	3011140014	LAIAILIIL	LIMIN
APPLICATIONS REJECTED	0	0	0	0	0
APPLICATIONS PENDING	0	0	0	0	0
CASES	0	0	0	0	0
PERSONS	0	0	0	0	0
TOTAL PAYMENTS	\$0	\$0	\$0	\$0	\$0
	4 0	Ψ0	Ų.	40	Ψ0
*** SSI ONLY					
PERSONS	0	0	0	0	0
*** SSI-SP					
PERSONS	1	0	0	0	0
TOTAL PAYMENTS	\$1	\$0	\$0	\$0	\$0
*** CD ONLY					
*** SP ONLY PERSONS	0	0	0	0	0
TOTAL PAYMENTS	\$0	\$0	\$0	\$0	\$0
	* -	¥ -	* -	* -	* -
*** MHABD					
APPLICATIONS RECEIVED	22	10	79	49	29
APPLICATIONS APPROVED	4	3	25	29	12
APPLICATIONS REJECTED	18	8	36	26	5
APPLICATIONS PENDING	26	14	109	81	36
BLIND PENSION					
PERSONS	3	1	10	14	2
PAYMENTS	\$2,184	\$728	\$7,280	\$10,192	\$1,456
.,,,,,,,	Ψ2,101	ψ.25	Ψ1,200	ψ10,10 <u>2</u>	\$1,100
SUPPLEMENTAL AID TO THE BLIND					
PERSONS	2	2	8	1	1
PAYMENTS	\$1,344	\$1,228	\$4,877	\$728	\$303
SPENDDOWN					
PERSONS	40	42	00	4.47	44
PERSONS	40	13	88	147	41
NON-SPENDDOWN					
PERSONS	295	91	773	742	442
TIOVET TO WORK					
TICKET-TO-WORK NON-PREMIUM PERSONS	0	0	2	4	0
PREMIUM PERSONS	0	0	10	7	3
T KEMIOW T EKSONS	- '	4	10		3
NURSING CARE					
TOTAL PERSONS	6	0	27	11	6
RCF-II	0	0	5	3	1
RCF-I	6	0	22	8	5
SNF-ICF	0	0	0	0	0
TOTAL PAYMENTS	\$1,236	\$0	\$6,007	\$2,584	\$1,372
RCF-II	\$0	\$0	\$1,660	\$1,026	\$342
RCF-I	\$0	\$0	\$0	\$0	\$0
SNF-ICF	\$1,236	\$0	\$4,347	\$1,558	\$1,030
OMP					
QMB PERSONS	32	11	93	70	52
LINGOING	32		93	70	52
SLMB					
PERSONS	52	12	133	142	65
VENDOR					
PERSONS	83	52	193	264	139

	NW	NW	NW	NW	NW
	LIVINGSTON	MERCER	NODAWAY	PETTIS	PUTNAM
*** FAMILY MO HEALTHNET NON-FFM			-	-	
APPLICATIONS RECEIVED	12	0	15	62	7
APPLICATIONS APPROVED	8	0	3	21	0
APPLICATIONS REJECTED	1	0	5	20	2
APPLICATIONS WITHDRAWN	6	0	5	26	1
APPLICATIONS PENDING	19	3	19	71	9
*** FAMILY MO HEALTHNET FFM				_	
APPLICATIONS RECEIVED	3	0	1	5	
APPLICATIONS APPROVED APPLICATIONS REJECTED	1	0	0		
APPLICATIONS WITHDRAWN	0	0			1 0
APPLICATIONS WITHDRAWN APPLICATIONS PENDING	4	1	2	12	
ALL FIGATIONS I ENDING	4			12	'
MO HEALTHNET FOR KIDS					
NON-CHIP POVERTY CHILDREN	771	155	736	3,632	281
CHIP NO COST CHILDREN	6	0	8	5	0
CHIP PREMIUM CHILDREN	82	21	117	236	24
MO HEALTHNET FOR FAMILIES					
PARENTS/CARETAKERS	219	41	174	830	61
CHILDREN	390	91	259	1,802	113
TRANSITIONAL MO HEALTHNET					
PARENTS/CARETAKERS	0	0	0	0	0
CHILDREN	0	0	0		
CHILDREN	0	0	0	0	0
TOTAL MHK/MHF/TMH					
FAMILIES	671	131	590	2,828	218
PARENTS/CARETAKERS	219	41	174	830	61
CHILDREN	1,249	267	1,120	5,675	418
NEWBORNS					
CHILDREN	111	16	112	472	42
MPW					
MO HEALTHNET FOR PREG WOMEN	62	13	39	248	23
EXTENDED WOMEN'S HEALTH	74	9			22
EXTENSES WOMENSTIEXETT	7-7	J		207	
UWHS					
PERSONS	77	13	79	333	20
SHOW ME HEALTHY BABIES					
PERSONS	1	0	0	40	0
*** BCCT					
PERSONS	0	1	1	8	2
PRESUMPTIVE ELIGIBILITY PERSONS	0	0	0	0	
				<u> </u>	,
*** PE FOR KIDS	4	0	0	8	0
*** MHCC					
APPLICATIONS RECEIVED	0	0	0	0	0
APPLICATIONS APPROVED	0	0		_	
APPLICATIONS REJECTED	0	0			
APPLICATIONS PENDING	0	0			
PERSONS	2	0			_
*** REFUGEE					
APPLICATIONS RECEIVED	0	0	0	0	
APPLICATIONS APPROVED	0	0	0	0	0

	NNA/	NNA/	NA/	NIM/	NIVA/
	NW LIVINGSTON	NW MERCER	NW NODAWAY	NW PETTIS	NW PUTNAM
*** REFUGEE (CONTINUED)	LIVINGSTON	WENCEN	NODAWAT	FEITIS	FUTNAM
APPLICATIONS REJECTED	0	0	0	0	0
APPLICATIONS PENDING	0	0	0	0	0
CASES	0	0	0	7	0
PERSONS	0	0	0	9	0
TOTAL PAYMENTS	\$0	\$0	\$0	\$876	\$0
	Ψ	ΨŪ	Ψ	ψο. σ	
*** SSI ONLY					
PERSONS	1	0	3	1	0
*** SSI-SP					
PERSONS	0	0	1	0	0
TOTAL PAYMENTS	\$0	\$0	\$43	\$0	\$0
	* -	* -	,	* -	•
*** SP ONLY					
PERSONS	0	0	0	0	0
TOTAL PAYMENTS	\$0	\$0	\$0	\$0	\$0
*** MHABD					_
APPLICATIONS RECEIVED	27	3	40	106	6
APPLICATIONS APPROVED	11	5	13	46	2
APPLICATIONS REJECTED	16	6	14	55	6
APPLICATIONS PENDING	51	4	47	160	8
ALL EIGATIONS LENDING	31	4	47	100	0
BLIND PENSION					
PERSONS	9	1	5	24	3
PAYMENTS	\$6,552	\$728	\$3,640	\$17,472	\$2,184
CURRIEMENTAL AIR TO THE RUND					
SUPPLEMENTAL AID TO THE BLIND		0		40	
PERSONS	3	0	2	13	2
PAYMENTS	\$1,852	\$0	\$1,256	\$7,553	\$1,148
SPENDDOWN					
PERSONS	61	10	60	161	12
NON OBENIDO ONA					
NON-SPENDDOWN PERSONS	440	00	250	4.007	454
PERSONS	443	96	356	1,387	154
TICKET-TO-WORK					
NON-PREMIUM PERSONS	4	0	3	3	0
PREMIUM PERSONS	5	0	3	13	0
NURSING CARE					
TOTAL PERSONS	89	11	2	113	2
RCF-II	59	4	0	95	0
RCF-I	10	4	2	16	2
SNF-ICF	20	3	0	2	0
TOTAL PAYMENTS	\$29,311	\$3,218	\$412	\$35,870	\$412
RCF-II	\$19,172	\$1,368	\$0	\$31,980	\$0
RCF-I	\$8,181	\$1,026	\$0	\$684	\$0
SNF-ICF	\$1,958	\$824	\$412	\$3,206	\$412
QMB					
PERSONS	46	11	84	159	21
SLMB					
PERSONS	57	17	60	195	40
VENDOR					
VENDOR PERSONS	160	29	112	437	43
LIVOONO	160	29	112	437	43

	NW	NW	NW	NW	NE
	RAY	SALINE	SULLIVAN	WORTH	ADAIR
*** FAMILY MO HEALTHNET NON-FFM					
APPLICATIONS RECEIVED	16	28	7		32
APPLICATIONS APPROVED	9	12	2		10
APPLICATIONS REJECTED	3	5	2		8
APPLICATIONS WITHDRAWN	9	6	3		7
APPLICATIONS PENDING	29	35	8	6	36
*** FAMILY MO HEALTHNET FFM					
APPLICATIONS RECEIVED	3	1	0	1	2
APPLICATIONS APPROVED	0	1	0		1
APPLICATIONS REJECTED	1	4	0		0
APPLICATIONS WITHDRAWN	1	2	0		0
APPLICATIONS PENDING	6	5	1	0	2
ATT EIGHTIONS I ENDING	0			Ŭ	
MO HEALTHNET FOR KIDS					
NON-CHIP POVERTY CHILDREN	1,152	1,533	378	107	1,335
CHIP NO COST CHILDREN	14	6	4	0	7
CHIP PREMIUM CHILDREN	97	110	18	14	139
MO HEALTHNET FOR FAMILIES					
PARENTS/CARETAKERS	373	411	129	35	395
CHILDREN	665	775	249	59	580
TRANSITIONAL MO HEALTHNET					
PARENTS/CARETAKERS	0	0	0	0	0
CHILDREN	0		0		_
CHILDREN	0	0	0	U	0
TOTAL MHK/MHF/TMH					
FAMILIES	1,075	1,276	369	102	1,113
PARENTS/CARETAKERS	373	411	129	35	395
CHILDREN	1,928	2,424	649	180	2,061
NEWBORNS					
CHILDREN	155	206	66	14	238
MPW					
MO HEALTHNET FOR PREG WOMEN	92	78	27	8	106
EXTENDED WOMEN'S HEALTH	91	114	43		172
			-		
UWHS					
PERSONS	121	143	34	9	128
CHOW ME HEALTHY DADIES					
PERSONS	1	9	8	0	15
LINGONG		9			13
*** BCCT					
PERSONS	4	2	3	0	17
PRESUMPTIVE ELIGIBILITY PERSONS	0	0	0	0	0
*** PE FOR KIDS	0	1	0	0	1
*** MHCC					
APPLICATIONS RECEIVED	0	0	0	0	3
APPLICATIONS APPROVED	0	0	0		2
APPLICATIONS REJECTED	0	0	0		1
APPLICATIONS PENDING	0	0	0		1
PERSONS	2	3	0		11
LICONO		<u> </u>	0	0	
*** REFUGEE					
APPLICATIONS RECEIVED	0	0	0	0	0
APPLICATIONS APPROVED	0	0	0	0	0

	NIM	NIVA	NDAZ	NNA/	NE
	NW RAY	NW SALINE	NW SULLIVAN	NW WORTH	NE ADAIR
*** REFUGEE (CONTINUED)	IXAT	SALINE	SOLLIVAIN	WORTH	ADAIN
APPLICATIONS REJECTED	0	0	0	0	0
APPLICATIONS PENDING	0	0	0	0	0
CASES	0	0	0	0	0
PERSONS	0	0	0	0	0
TOTAL PAYMENTS	\$0	\$0	\$0	\$0	\$0
TO THE TANNETTE	ΨΟ	ΨΟ	ΨΟ	ΨΟ	ΨΟ
*** SSI ONLY					
PERSONS	0	1	0	0	1
*** SSI-SP					
PERSONS	0	0	0	0	1
TOTAL PAYMENTS	\$0	\$0	\$0	\$0	\$5
	Ψ	Ψ	Ψΰ	ΨΟ	Ψ0
*** SP ONLY					
PERSONS	0	0	0	0	0
TOTAL PAYMENTS	\$0	\$0	\$0	\$0	\$0
*** MHABD					
APPLICATIONS RECEIVED	40	73	10	4	40
APPLICATIONS RECEIVED APPLICATIONS APPROVED					48
APPLICATIONS REJECTED	19	18	4	2	22
APPLICATIONS REJECTED APPLICATIONS PENDING	17 57	29 93	8 20		25
APPLICATIONS PENDING	57	93	20	6	69
BLIND PENSION					
PERSONS	12	9	3	0	19
PAYMENTS	\$8,736	\$6,552	\$2,184	\$0	\$13,832
SUPPLEMENTAL AID TO THE BLIND					
PERSONS	1	3	2	0	2
PAYMENTS	\$728	\$1,120	\$1,161	\$0	\$1,456
SPENDDOWN					
PERSONS	84	126	20	8	112
LINGONG	04	120	20	0	112
NON-SPENDDOWN					
PERSONS	465	687	195	53	767
TICKET-TO-WORK					
NON-PREMIUM PERSONS	3	2	0	0	1
PREMIUM PERSONS	3	7	5	1	16
NURSING CARE					
TOTAL PERSONS	0	61	26	3	26
RCF-II	0	53	1	3	25
RCF-I	0	7	25	0	1
SNF-ICF	0	1	0	0	0
TOTAL PAYMENTS	\$0	\$19,049	\$5,342	\$883	\$7,382
RCF-II	\$0	\$17,265	\$342	\$883	\$7,176
RCF-I	\$0	\$342	\$0	\$0	\$0
SNF-ICF	\$0	\$1,442	\$5,000	\$0	\$206
QMB					
PERSONS	55	67	29	14	75
SLMB					
	00	400	00	40	400
PERSONS	83	109	28	12	108
VENDOR					
PERSONS	179	156	104	19	143
		:301			0

	NE AUDRAIN	NE BOONE	NE CALLAWAY	NE CLARK	NE COLE
*** FAMILY MO HEALTHNET NON-FFM	7 (ODIT) (III)	BOONE	O/ (EL/ (V// ()	OLATOR	OOLL
APPLICATIONS RECEIVED	24	143	55	7	74
APPLICATIONS APPROVED	11	48	21	4	29
APPLICATIONS REJECTED	3	16	7	0	6
APPLICATIONS WITHDRAWN	7	32	15	1	28
APPLICATIONS PENDING	34	168	56	9	105
*** FAMILY MO HEALTHNET FFM					
APPLICATIONS RECEIVED	2	11	2	0	6
APPLICATIONS APPROVED	1	6	0	0	
APPLICATIONS REJECTED	2	7	2	0	
APPLICATIONS WITHDRAWN	2	6	1	0	
APPLICATIONS PENDING	4	22	3	2	11
= ================================			-		
MO HEALTHNET FOR KIDS					
NON-CHIP POVERTY CHILDREN	1,557	7,245	2,356	464	3,625
CHIP NO COST CHILDREN	13	37	2,000	1	12
CHIP PREMIUM CHILDREN	113	703	180	55	304
J I KEIMOW OF HEDITEIN	113	703	100	- 55	304
MO HEALTHNET FOR FAMILIES					
PARENTS/CARETAKERS	418	1,876	690	135	1,041
CHILDREN	746	3,606	1.186	218	2,140
CHILDREN	740	3,000	1,100	210	2,140
TRANSITIONAL MO HEALTHNET					
PARENTS/CARETAKERS	0	0	0	0	0
CHILDREN	0	0	0	0	_
CHILDREN	0	0	U	0	0
TOTAL MHK/MHF/TMH					
FAMILIES	4 220	0.040	2.022	202	2.405
	1,329	6,242	2,032	393	3,195
PARENTS/CARETAKERS	418	1,876	690	135	1,041
CHILDREN	2,429	11,591	3,724	738	6,081
NEWBORNS					
CHILDREN	000	4.404	222	4.4	540
CHILDREN	229	1,101	330	44	540
MPW					
MO HEALTHNET FOR PREG WOMEN	0.5	505	457	00	055
	95	535	157	23	
EXTENDED WOMEN'S HEALTH	147	634	201	44	337
LIMILIO					
UWHS		1 001	20.4		
PERSONS	147	1,091	294	43	457
OHOW ME LIEAL THY BARIES					
SHOW ME HEALTHY BABIES	_				
PERSONS	7	90	8	1	19
*** 0007					
*** BCCT	_				
PERSONS	3	15	6	0	12
PRESUMPTIVE ELIGIBILITY PERSONS	0	0	0	0	1

*** PE FOR KIDS	7	1	0	0	9
*** MHCC					
APPLICATIONS RECEIVED	0	10	2	0	
APPLICATIONS APPROVED	0	9	2	0	_
APPLICATIONS REJECTED	0	0	0	0	
APPLICATIONS PENDING	0	1	0	0	0
PERSONS	2	52	35	0	7
*** REFUGEE					
APPLICATIONS RECEIVED	0	3	0	0	0
APPLICATIONS APPROVED	0	3	0	0	0

	NE AUDRAIN	NE BOONE	NE CALLAWAY	NE CLARK	NE COLE
*** REFUGEE (CONTINUED)	710270	200.12	07.1227.1177.1	02	0011
APPLICATIONS REJECTED	0	0	0	0	0
APPLICATIONS PENDING	0	0	0	0	0
CASES	0	18	0	0	0
PERSONS	0	19	0	0	0
TOTAL PAYMENTS	\$0	\$1,730	\$0	\$0	\$0
*** SSI ONLY					
PERSONS	0	0	0	0	0
*** SSI-SP					
PERSONS	2	0	1	0	0
TOTAL PAYMENTS	\$44	\$0	\$20	\$0	\$0
*** SP ONLY					
PERSONS	0	0	0	0	0
TOTAL PAYMENTS	\$0	\$0	\$0	\$0	\$0
*** MHABD					
APPLICATIONS RECEIVED	44	262	78	16	118
APPLICATIONS APPROVED	25	120	51	6	54
APPLICATIONS REJECTED	23	132	40	8	63
APPLICATIONS PENDING	72	382	100	23	156
BLIND PENSION					
PERSONS	17	55	10	4	39
PAYMENTS	\$12,376	\$40,768	\$7,280	\$2,912	\$28,392
OURDI EMENTAL AIR TO THE RUND					
SUPPLEMENTAL AID TO THE BLIND		4.4			44
PERSONS	4	14	3	1	11
PAYMENTS	\$2,912	\$6,579	\$2,021	\$728	\$7,632
SPENDDOWN					
PERSONS	96	405	92	16	182
NON-SPENDDOWN					
PERSONS	691	3,198	1,007	180	1,496
TICKET-TO-WORK					
NON-PREMIUM PERSONS	1	10	2	2	2
PREMIUM PERSONS	6	57	13	3	30
NURSING CARE					
TOTAL PERSONS	62	84	82	0	64
RCF-II	53	64	78	0	52
RCF-I	7	16	4	0	12
SNF-ICF	2	4	0	0	0
TOTAL PAYMENTS	\$19,606	\$25,960	\$26,975	\$0	\$18,436
RCF-II	\$17,344	\$21,308	\$26,151	\$0	\$16,206
RCF-I	\$684	\$1,406	\$0	\$0	\$0
SNF-ICF	\$1,578	\$3,246	\$824	\$0	\$2,230
QMB					
PERSONS	83	292	128	27	139
SLMB					
PERSONS	97	419	178	36	203
VENDOR					
PERSONS	407	400	400	4.4	000
FENOUNO	127	426	169	44	286

	NE	NE	NE	NE	NE
	GASCONADE	HOWARD	KNOX	LEWIS	LINCOLN
*** FAMILY MO HEALTHNET NON-FFM					
APPLICATIONS RECEIVED	15	14	2	10	48
APPLICATIONS APPROVED	3	4	2		
APPLICATIONS REJECTED	4	3	0		
APPLICATIONS WITHDRAWN	3	3	1	4	17
APPLICATIONS PENDING	20	19	3	13	56
*** FAMILY MO HEALTHNET FFM					
APPLICATIONS RECEIVED	3	2	0	0	1
APPLICATIONS APPROVED	<u> </u>	1	0		
APPLICATIONS REJECTED	<u>1</u>	1	0		
APPLICATIONS WITHDRAWN	<u>'</u> 1	2	0		
APPLICATIONS PENDING	2	3	0		
ALL FIGATIONS I ENDING		3	0	0	3
MO HEALTHNET FOR KIDS					
NON-CHIP POVERTY CHILDREN	879	616	254	495	2,943
CHIP NO COST CHILDREN	6	1	3	5	23
CHIP PREMIUM CHILDREN	84	83	31	45	
	<u> </u>		0.		
MO HEALTHNET FOR FAMILIES					
PARENTS/CARETAKERS	197	104	38	136	948
CHILDREN	333	206	53	218	1,779
TRANSITIONAL MO HEALTHNET					
PARENTS/CARETAKERS	0	0	0	0	0
CHILDREN	0	0	0	0	0
TOTAL MHK/MHF/TMH					
FAMILIES	677	475	176	430	2,650
PARENTS/CARETAKERS	197	104	38	136	948
CHILDREN	1,302	906	341	763	4,978
NEWDODNE					
NEWBORNS CHILDREN	107	87	34	75	473
CHILDREN	107	07		75	473
MPW					
MO HEALTHNET FOR PREG WOMEN	50	38	16	50	198
EXTENDED WOMEN'S HEALTH	65	47	22		
UWHS					
PERSONS	102	72	18	54	360
SHOW ME HEALTHY BABIES					
PERSONS	1	1	0	1	5
*** BCCT					
PERSONS	2	1	3	3	
PRESUMPTIVE ELIGIBILITY PERSONS	0	0	0	0	0
*** PE FOR KIRO					
*** PE FOR KIDS	0	0	0	0	0
*** MHCC					
APPLICATIONS RECEIVED	0	0	0	0	3
APPLICATIONS APPROVED	0	0		_	
APPLICATIONS REJECTED	0	0			
APPLICATIONS REJECTED APPLICATIONS PENDING	0	0			
PERSONS	1	0			
	ı	0	0	0	30
*** REFUGEE					
APPLICATIONS RECEIVED	0	0	0	0	0
APPLICATIONS APPROVED	0	0	0		
	U	U	U	ı	

	NE	NE	NE	NE	NE
	GASCONADE	HOWARD	KNOX	LEWIS	NE LINCOLN
*** REFUGEE (CONTINUED)	0,1000111122	1101111112	1		
APPLICATIONS REJECTED	0	0	0	0	0
APPLICATIONS PENDING	0	0	0	0	0
CASES	0	0	0	0	0
PERSONS	0	0	0	0	0
TOTAL PAYMENTS	\$0	\$0	\$0	\$0	\$0
*** SSI ONLY					
PERSONS	1	0	0	0	14
*** SSI-SP					
PERSONS	0	0	0	0	5
TOTAL PAYMENTS	\$0	\$0		\$0	\$167
*** SP ONLY					
PERSONS	0	0		0	1
TOTAL PAYMENTS	\$0	\$0	\$0	\$0	\$58
*** MHABD					
APPLICATIONS RECEIVED	30	7	4	23	82
APPLICATIONS APPROVED	11	3	2	11	39
APPLICATIONS REJECTED	11	11	3	17	38
APPLICATIONS PENDING	41	13	8	33	130
BLIND PENSION					
PERSONS	5	8	1	4	16
PAYMENTS	\$3,640	\$5,824	\$728	\$2,912	\$11,648
OURDI EMENTAL AIR TO THE RUND					
SUPPLEMENTAL AID TO THE BLIND					
PERSONS	2	0	-	0	4
PAYMENTS	\$400	\$0	\$0	\$0	\$2,079
SPENDDOWN					
PERSONS	44	38	11	33	139
NON-SPENDDOWN					
PERSONS	363	291	105	227	1,076
TICKET-TO-WORK					
NON-PREMIUM PERSONS	2	1	0	1	6
PREMIUM PERSONS	2	1	0	2	15
					10
NURSING CARE					
TOTAL PERSONS	11	36	49	1	191
RCF-II	3	35	47	1	95
RCF-I	8	1	1	0	95
SNF-ICF	0	0	1	0	1
TOTAL PAYMENTS	\$2,596	\$11,632	\$16,572	\$342	\$49,440
RCF-II	\$948	\$11,426	\$16,024	\$342	\$30,132
RCF-I	\$0	\$0	\$342	\$0	\$342
SNF-ICF	\$1,648	\$206	\$206	\$0	\$18,966
OMB					
PERSONS	46	21	16	23	140
LICONO	46	21	16	23	140
SLMB		_			
PERSONS	78	43	26	31	221
VENDOR	15-				2=-
PERSONS	158	67	20	111	275

*** FAMILY MO HEALTHNET NON-FFM APPLICATIONS RECEIVED APPLICATIONS APPROVED APPLICATIONS WITHDRAWN APPLICATIONS PENDING *** FAMILY MO HEALTHNET FFM APPLICATIONS RECEIVED APPLICATIONS APPROVED APPLICATIONS REJECTED APPLICATIONS WITHDRAWN APPLICATIONS WITHDRAWN APPLICATIONS WITHDRAWN APPLICATIONS PENDING	NE MACON 12 3 4 11 3 0 1 0	NE MARION 35 12 1 9 41	NE MONITEAU 19 7 0 5 19	NE MONROE 5 0 1 2 6	1 5
APPLICATIONS RECEIVED APPLICATIONS APPROVED APPLICATIONS REJECTED APPLICATIONS WITHDRAWN APPLICATIONS PENDING *** FAMILY MO HEALTHNET FFM APPLICATIONS RECEIVED APPLICATIONS APPROVED APPLICATIONS REJECTED APPLICATIONS WITHDRAWN	3 3 4 11 3 0	12 1 9 41	7 0 5	0 1 2	5 1 5
APPLICATIONS APPROVED APPLICATIONS REJECTED APPLICATIONS WITHDRAWN APPLICATIONS PENDING *** FAMILY MO HEALTHNET FFM APPLICATIONS RECEIVED APPLICATIONS APPROVED APPLICATIONS REJECTED APPLICATIONS WITHDRAWN	3 3 4 11 3 0	12 1 9 41	7 0 5	0 1 2	5 1 5
APPLICATIONS REJECTED APPLICATIONS WITHDRAWN APPLICATIONS PENDING *** FAMILY MO HEALTHNET FFM APPLICATIONS RECEIVED APPLICATIONS APPROVED APPLICATIONS REJECTED APPLICATIONS WITHDRAWN	3 4 11 3 0	1 9 41	0 5	1 2	1 5
APPLICATIONS WITHDRAWN APPLICATIONS PENDING *** FAMILY MO HEALTHNET FFM APPLICATIONS RECEIVED APPLICATIONS APPROVED APPLICATIONS REJECTED APPLICATIONS WITHDRAWN	4 11 3 0	9 41	5	2	5
APPLICATIONS PENDING *** FAMILY MO HEALTHNET FFM APPLICATIONS RECEIVED APPLICATIONS APPROVED APPLICATIONS REJECTED APPLICATIONS WITHDRAWN	3 0 1	41			
*** FAMILY MO HEALTHNET FFM APPLICATIONS RECEIVED APPLICATIONS APPROVED APPLICATIONS REJECTED APPLICATIONS WITHDRAWN	3 0	4	19	6	
APPLICATIONS RECEIVED APPLICATIONS APPROVED APPLICATIONS REJECTED APPLICATIONS WITHDRAWN	0				25
APPLICATIONS RECEIVED APPLICATIONS APPROVED APPLICATIONS REJECTED APPLICATIONS WITHDRAWN	0				
APPLICATIONS APPROVED APPLICATIONS REJECTED APPLICATIONS WITHDRAWN	0		1	2	0
APPLICATIONS REJECTED APPLICATIONS WITHDRAWN	1		0	0	
APPLICATIONS WITHDRAWN	-	1	2	2	0
		1		2	
	4	8	3	2	
MO LIE AL TUNIET FOR MIDO					
MO HEALTHNET FOR KIDS	201	4.040	207	10.1	
NON-CHIP POVERTY CHILDREN	981	1,940	927	481	688
CHIP NO COST CHILDREN	4	13	5	3	5
CHIP PREMIUM CHILDREN	118	164	84	54	72
MO HEALTHNET FOR FAMILIES					
PARENTS/CARETAKERS	198	476	204	123	206
CHILDREN	348	899	345	228	406
TRANSITIONAL MO HEALTHNET					
PARENTS/CARETAKERS	0	0	0	0	0
CHILDREN	0	0	0	0	0
OTHEBREIN	Ü	0	U	0	
TOTAL MHK/MHF/TMH					
FAMILIES	761	1,629	706	426	606
PARENTS/CARETAKERS	198	476	204	123	206
CHILDREN	1,451	3,016	1,361	766	1,171
NEWBORNS					
CHILDREN	128	300	110	88	107
OTHEBREN	120	300	110	00	107
MPW					
MO HEALTHNET FOR PREG WOMEN	70	138	48	33	41
EXTENDED WOMEN'S HEALTH	74	180	58	55	47
luwhs					
PERSONS	102	273	84	54	79
I ENGINE	102	210	0-1	J-1	73
SHOW ME HEALTHY BABIES					
PERSONS	0	4	2	4	1
*** BCCT					
PERSONS	3	14	5	3	0
PRESUMPTIVE ELIGIBILITY PERSONS	0	0	0	0	0
*** PE FOR KIDS	0	1	2	0	0
*** MHCC					
APPLICATIONS RECEIVED	0	0	0	0	0
APPLICATIONS APPROVED	0	0	0	0	0
APPLICATIONS REJECTED	0	0	0	0	
APPLICATIONS PENDING	0	0	0	0	
PERSONS	0	5	2	1	1
*** PERIOR					
*** REFUGEE	_	_		-	_
APPLICATIONS RECEIVED APPLICATIONS APPROVED	0	0	0	0	

	NE	NE.	NE	NE	NIT
	NE MACON	NE MARION	NE MONITEAU	NE MONROE	NE MONTGOMERY
*** REFUGEE (CONTINUED)	MACON	MARION	MONTEAU	WONKUE	MONTGOMERY
APPLICATIONS REJECTED	0	0	0	0	0
APPLICATIONS PENDING	0	0	0	0	
CASES	0	0	0	0	
PERSONS	0	0	0	0	
TOTAL PAYMENTS	\$0	\$0	\$0	\$0	\$0
TOTAL PATIMENTS	ΨΟ	ΨΟ	ΨΟ	ΨΟ	ΨΟ
*** SSI ONLY					
PERSONS	0	2	0	0	1
*** SSI-SP					
PERSONS	0	2	0	0	0
TOTAL PAYMENTS	\$0	\$126	\$0	\$0	
		·			
*** SP ONLY					
PERSONS	0	0	0	0	0
TOTAL PAYMENTS	\$0	\$0	\$0	\$0	\$0
*** MHABD					
APPLICATIONS RECEIVED	21	70	26	11	16
APPLICATIONS APPROVED	10	45	8	8	10
APPLICATIONS REJECTED	10	31	16	4	7
APPLICATIONS PENDING	44	95	33	19	35
					30
BLIND PENSION					
PERSONS	8	13	0	4	7
PAYMENTS	\$5,824	\$9,464	\$0	\$2,912	\$5,096
CURRIEMENTAL AIR TO THE RUND					
SUPPLEMENTAL AID TO THE BLIND		4			•
PERSONS	4	4	1	1	6
PAYMENTS	\$2,912	\$2,493	\$728	\$728	\$3,645
SPENDDOWN					
PERSONS	67	142	35	33	38
NON OBENDOMAN					
NON-SPENDDOWN	400	4.005	007	200	050
PERSONS	408	1,085	287	222	358
TICKET-TO-WORK					
NON-PREMIUM PERSONS	2	2	1	0	0
PREMIUM PERSONS	11	20	1	3	
NURSING CARE					
TOTAL PERSONS	2	151	6	43	3
RCF-II	1	123	2	10	
RCF-I	1	25	4	33	
SNF-ICF	0	3	0	0	
TOTAL PAYMENTS	\$548	\$46,104	\$1,508	\$9,960	\$754
RCF-II	\$342	\$40,394	\$684	\$3,162	\$342
RCF-I	\$0	\$1,026	\$0	\$0	
SNF-ICF	\$206	\$4,684	\$824	\$6,798	\$412
QMB					
PERSONS	41	82	28	32	48
SLMB					
PERSONS	71	145	48	31	69
VENDOR					
PERSONS	133	431	83	55	160
LINOUNU	133	431	83	55	160

	NE	NE	NE	NE	NE
	OSAGE	PIKE	RALLS	RANDOLPH	SCHUYLER
*** FAMILY MO HEALTHNET NON-FFM					
APPLICATIONS RECEIVED	12	18	8	28	7
APPLICATIONS APPROVED	5	13	2	10	5
APPLICATIONS REJECTED	0	3	2	2	0
APPLICATIONS WITHDRAWN	2	6	2	8	1
APPLICATIONS PENDING	20	17	14	47	9
*** FAMILY MO HEALTHNET FFM					
APPLICATIONS RECEIVED	1	3		2	2
APPLICATIONS APPROVED	1	0		0	
APPLICATIONS REJECTED	1	0		6	
APPLICATIONS WITHDRAWN	1	1	0	2	
APPLICATIONS PENDING	3	4	3	6	3
MO HEALTHNET FOR KIDS					
NON-CHIP POVERTY CHILDREN	457	1,161	433	1,756	273
CHIP NO COST CHILDREN	15	7,101	0	1,730	0
CHIP PREMIUM CHILDREN	35	98	56	158	32
OTHER TREMINION OF HEBREIN	33	30	30	100	52
MO HEALTHNET FOR FAMILIES					
PARENTS/CARETAKERS	108	262	105	494	74
CHILDREN	189	464	215	879	151
TRANSITIONAL MO HEALTHNET					
PARENTS/CARETAKERS	0	0		0	0
CHILDREN	0	0	0	0	0
TOTAL MULICIPALITY					
TOTAL MHK/MHF/TMH	07.1			4.500	
FAMILIES	374	925	386	1,530	238
PARENTS/CARETAKERS	108	262	105	494	74
CHILDREN	696	1,730	704	2,803	456
NEWBORNS					
CHILDREN	57	178	57	269	50
MPW					
MO HEALTHNET FOR PREG WOMEN	34	78	32	136	29
EXTENDED WOMEN'S HEALTH	37	108	27	152	25
UWHS					
PERSONS	48	127	60	235	32
SHOW ME HEALTHY BABIES					
PERSONS	0	3	0	2	0
1 ENGONO	0	3	0		0
*** BCCT					
PERSONS	1	4	3	6	2
PRESUMPTIVE ELIGIBILITY PERSONS	0	0	0	0	0
*** PE FOR KIDS	0	0	0	3	0
*** MHCC					
APPLICATIONS RECEIVED	0	0	0	0	0
APPLICATIONS RECEIVED APPLICATIONS APPROVED	0	0		0	_
APPLICATIONS APPROVED APPLICATIONS REJECTED	0	0		0	0
APPLICATIONS REJECTED APPLICATIONS PENDING	0	0		0	_
PERSONS	0	0		2	
I LIGOING	U	U	0		0
*** REFUGEE					
APPLICATIONS RECEIVED	0	0	0	0	0
APPLICATIONS APPROVED	0	0		0	
ALL FIGHTIONS ALLINOVED	U	Ü	L U	U	ı

				NE.	NE
	NE OSAGE	NE PIKE	NE RALLS	NE RANDOLPH	NE SCHUYLER
*** REFUGEE (CONTINUED)	USAGE	PINE	KALLS	KANDOLPH	SCHUTLER
APPLICATIONS REJECTED	0	0	0	0	0
APPLICATIONS PENDING	0			0	0
CASES	0			0	0
PERSONS	0	0	0	0	0
TOTAL PAYMENTS	\$0	\$0	\$0	\$0	\$0
	* -	* -	* -	* -	* -
*** SSI ONLY					
PERSONS	0	0	0	0	0
*** SSI-SP					
PERSONS	0	0	1	1	0
TOTAL PAYMENTS	\$0		\$51	\$11	\$0
					,
*** SP ONLY					
PERSONS	0	0	0	0	0
TOTAL PAYMENTS	\$0	\$0	\$0	\$0	\$0
*** MHABD					
APPLICATIONS RECEIVED	13	32	9	62	10
APPLICATIONS APPROVED	3		3	40	4
APPLICATIONS REJECTED	8	13	10	24	6
APPLICATIONS PENDING	20	33	16	87	14
				<u> </u>	
BLIND PENSION					
PERSONS	10	8	3	14	0
PAYMENTS	\$7,280	\$5,824	\$2,184	\$10,192	\$0
SUPPLEMENTAL AID TO THE BLIND					
	2	4	0		0
PERSONS PAYMENTS	\$1,472	4 \$2,422	0 \$0	4 \$2.707	0 \$0
PATMENTS	\$1,472	\$2,422	\$0	\$2,787	\$0
SPENDDOWN					
PERSONS	23	76	33	99	20
NON-SPENDDOWN					
	404	500	000	070	400
PERSONS	191	526	203	979	128
TICKET-TO-WORK					
NON-PREMIUM PERSONS	3	1	0	0	0
PREMIUM PERSONS	3		3	5	0
NURSING CARE					
TOTAL PERSONS	2	20	16		0
RCF-II	2		15		0
RCF-I	0			11	0
SNF-ICF	0	0	0	1	0
TOTAL PAYMENTS	\$684	\$6,799	\$4,941	\$21,026	\$0
RCF-II RCF-I	\$684	\$6,799	\$4,735	\$18,468	\$0 \$0
SNF-ICF	\$0	\$0	\$0	\$342	\$0 \$0
SINT-IOF	\$0	\$0	\$206	\$2,216	\$0
QMB					
PERSONS	19	43	20	105	14
SLMB					
PERSONS	38	95	41	145	23
VENDOR					
PERSONS	71	120	67	316	36
. 200110	/ 1	120	07	310	30

*** FAMILY MO HEALTHNET NON-FFM APPLICATIONS RECEIVED *** FAMILY MO HEALTHNET NON-FFM APPLICATIONS RECEIVED *** SAME APPROVED *** SAME APPROVED		NE	NE	NE	SE	SE
APPLICATIONS RECEIVED 5 5 10 27 13 555 APPLICATIONS APPROVED 3 3 6 10 9 15 APPLICATIONS REJECTED 0 0 1 1 8 2 2 5 5 16 APPLICATIONS PENDING 1 0 1 1 8 2 2 5 5 16 APPLICATIONS PENDING 1 1 1 3 3 1 1 1 1 1 1 3 3 1 1 1 1 1 1					_	_
APPLICATIONS APPROVED APPLICATIONS RELECTED O O 1 APPLICATIONS RELECTED O O 1 APPLICATIONS SELECTED APPLICATIONS PENDING	*** FAMILY MO HEALTHNET NON-FFM		-			-
APPLICATIONS REJECTED 0 0 1 8 2 2 5 5 APPLICATIONS MUTHORAWN 0 0 1 5 1 17 APPLICATIONS MUTHORAWN 0 0 1 1 5 1 17 APPLICATIONS MUTHORAWN 0 0 1 1 5 1 17 APPLICATIONS RECEIVED 1 1 0 5 5 1 1 5 APPLICATIONS RECEIVED 1 1 0 0 5 5 1 1 5 APPLICATIONS RECEIVED 0 0 0 0 2 0 0 0 2 APPLICATIONS APPROVED 0 0 0 0 2 0 0 0 2 APPLICATIONS APPROVED 0 0 0 0 2 0 0 0 2 APPLICATIONS MUTHORAWN 1 1 0 0 2 0 0 4 APPLICATIONS WITHORAWN 1 1 0 0 2 0 0 4 APPLICATIONS WITHORAWN 1 1 0 0 2 0 0 4 APPLICATIONS WITHORAWN 1 1 0 0 2 0 0 4 APPLICATIONS WITHORAWN 1 1 0 0 2 0 0 0 4 APPLICATIONS WITHORAWN 1 1 0 0 2 0 0 0 4 APPLICATIONS WITHORAWN 1 1 0 0 0 0 0 0 0 0 0 0 0 0 0 0 0 0 0	APPLICATIONS RECEIVED	5	10	27	13	59
APPLICATIONS WITHDRAWN APPLICATIONS PRODING APPLICATIONS PRODING APPLICATION SPENDING APPLICATION SPENDING APPLICATION SPECEVED APPLICA	APPLICATIONS APPROVED	3	5	10	9	19
APPLICATIONS PENDING 4 11 38 16 77 "FAMILY MO HEALTHRET FFM APPLICATIONS RECEIVED APPLICATIONS RECEIVED 1 1 0 0 5 1 1 5 APPLICATIONS RECEIVED APPLICATIONS REPORTED 1 0 0 6 0 2 0 0 4 APPLICATIONS REPORTED 1 0 0 6 0 2 0 0 4 APPLICATIONS REPORTED 1 0 0 6 0 2 0 0 4 APPLICATIONS PENDING 0 3 111 3 113 10 0 6 0 0 2 0 0 4 APPLICATIONS PENDING 1 1 0 6 0 0 2 0 0 4 APPLICATIONS PENDING 1 1 1 5 1 1 3 113 10 0 6 0 0 2 0 0 4 APPLICATIONS PENDING 1 1 1 1 5 1 10 5 0 10 0 0 0 0 0 0 0 0 0 0 0 0 0 0 0 0 0	APPLICATIONS REJECTED	0	1	8	2	9
***FAMILY MO HEALTHNET FFM APPLICATIONS RECEIVED 1 0 0 5 1 0 0 0 2 0 0 0 0 2 0 0 0 0 0 0 0 0 0 0	APPLICATIONS WITHDRAWN	0	1	5	1	17
APPLICATIONS RECEIVED APPLICATIONS PREVENDE APPLICATIONS PREVENDE APPLICATIONS PREVENDE APPLICATIONS WITHDRAWN 1	APPLICATIONS PENDING	4	11	38	16	77
APPLICATIONS RECEIVED APPLICATIONS PREVENDE APPLICATIONS PREVENDE APPLICATIONS PREVENDE APPLICATIONS WITHDRAWN 1						
APPLICATIONS APPROVED APPLICATIONS REJECTED APPLICATIONS REJECTED APPLICATIONS WITHDRAWN APPLICATIONS WITHDRAWN APPLICATIONS WITHDRAWN APPLICATIONS FENDING O	*** FAMILY MO HEALTHNET FFM					
APPLICATIONS REJECTED APPLICATIONS WITHDRAWN APPLICATIONS PENDING APPLICATIONS PERDING APPLICATIONS PERDIN	APPLICATIONS RECEIVED	1	0	5	1	5
APPLICATIONS WITHDRAWN APPLICATIONS PRIDING 0 3 111 3 13 APPLICATIONS PENDING 0 3 111 3 13 MON-CHIP POVERTY CHILDREN 11 1 1 5 10 5 5 CHIP NO COST CHILDREN 11 1 1 5 10 5 5 CHIP NO COST CHILDREN 11 1 1 5 10 5 5 CHIP REMILIEN CHILDREN 15 4 6 3 175 95 295 MO HEALTHNET FOR FAMILES PARENTS/CARETAKERS 74 94 554 261 1,268 CHILDREN 154 141 1,206 477 2,223 TRANSITIONAL MO HEALTHNET 1 0 0 0 0 0 0 0 CHILDREN 1 1 1 1 20 0 0 0 0 0 0 0 CHILDREN 1 1 1 1 2 0 0 0 0 0 0 0 0 0 0 0 0 0 0 0	APPLICATIONS APPROVED	0	0	2	0	0
APPLICATIONS PENDING 0	APPLICATIONS REJECTED	1	0	6	0	2
MO HEALTHNET FOR KIDS	APPLICATIONS WITHDRAWN	1	0	2	0	4
NON-CHIP POVERTY CHILDREN	APPLICATIONS PENDING	0	3	11	3	13
NON-CHIP POVERTY CHILDREN	MO LIEAL TUNET FOR KIRS					
CHIP NO COST CHILDREN 1 1 1 5 5 10 6 5 10 C 5 C 5 C 5 P 5 20 5 20 5 20 5 20 5 20 5 20 5 20		040	400	4 004	0.40	0.575
CHIP PREMIUM CHILDREN MO HEALTHNET FOR FAMILIES PARENTS/CARETAKERS 74 94 554 261 1.266 A77 2.223 TRANSITIONAL MO HEALTHNET PARENTS/CARETAKERS 0 0 0 0 0 0 0 0 0 0 0 0 0 0 0 0 0 0 0		313		,		·
MO HEALTHNET FOR FAMILIES PARENTS/CARETAKERS 74 94 554 261 1.288 CHILDREN 154 141 1.206 477 2.223 TRANSITIONAL MO HEALTHNET PARENTS/CARETAKERS 0 0 0 0 0 0 0 0 CITOTAL MHK/MHF/TMH FAMILIES 280 342 1.668 799 3.398 PARENTS/CARETAKERS 74 94 554 261 1.288 CHILDREN 532 671 3.217 1,530 6.098 PARENTS/CARETAKERS 74 94 554 261 1.288 CHILDREN 532 671 3.217 1,530 6.098 CHILDREN 532 671 3.217 1,530 6.098 WEWBORNS CHILDREN 46 55 228 117 601 MPW MO HEALTHNET FOR PREG WOMEN 16 28 121 68 253 EXTENDED WOMEN'S HEALTH 29 31 140 66 338 WHYS WHYS PERSONS 27 46 207 126 403 SHOW ME HEALTHY BABIES PERSONS 0 0 0 111 1 1 2 **** BCCT PERSONS 1 0 0 0 11 0 0 **** BCCT PERSONS 0 0 0 11 0 0 ***** BCCT PERSONS 0 0 0 1 1 0 1 APPLICATIONS RECEIVED 0 0 0 0 0 0 0 0 0 0 APPLICATIONS REJECTED 0 0 0 0 0 0 0 0 0 0 APPLICATIONS REJECTED 0 0 0 0 0 0 0 0 0 0 0 0 0 0 0 0 0 0 0		1				
PARENTS/CARETAKERS 74 94 554 261 1,268 CHILDREN 154 141 1,206 477 2,223 TRANSITIONAL MO HEALTHNET	CHIP PREMION CHILDREN	64	63	1/5	95	295
CHILDREN 154 141 1,206 477 2,223 TRANSITIONAL MO HEALTHNET	MO HEALTHNET FOR FAMILIES					
CHILDREN 154 141 1,206 477 2,223 TRANSITIONAL MO HEALTHNET	PARENTS/CARETAKERS	74	94	554	261	1,268
PARENTS/CARETAKERS 0 0 0 0 0 0 0 0 0 0 0 0 0 0 0 0 0 0 0	CHILDREN	154	141	1,206	477	2,223
PARENTS/CARETAKERS 0 0 0 0 0 0 0 0 0 0 0 0 0 0 0 0 0 0 0						
CHILDREN 0 0 0 0 0 0 0 0 0 0 0 0 0 0 0 0 0 0 0						
TOTAL MHK/MHF/TMH FAMILIES 280 342 1.668 799 3.399 PARENTS/CARETAKERS 74 94 554 261 1.268 CHILDREN 532 671 3.217 1.530 6.098 NEWBORNS CHILDREN 46 55 258 117 601 MPW MO HEALTHNET FOR PREG WOMEN 16 28 121 68 253 EXTENDED WOMEN'S HEALTH 29 31 140 66 338 UWHS PERSONS 27 46 207 126 403 SHOW ME HEALTHY BABIES PERSONS 0 0 0 11 1 1 2 2 7 PESUMPTIVE ELIGIBILITY PERSONS 0 0 0 0 1 1 0 1 1 0 1 1 1 1 1 1 1 1 1	PARENTS/CARETAKERS	0	0	0	0	0
FAMILIES 280 342 1,658 799 3,399 PARENTS/CARETAKERS 74 94 554 261 1,268 CHILDRIN 532 671 3,217 1,530 6,098 NEWBORNS Image: Children of the control of the cont	CHILDREN	0	0	0	0	0
FAMILIES 280 342 1,658 799 3,399 PARENTS/CARETAKERS 74 94 554 261 1,268 CHILDRIN 532 671 3,217 1,530 6,098 NEWBORNS Image: Children of the control of the cont	TOTAL MUK/MUE/TMU					
PARENTS/CARETAKERS 74 94 554 261 1,268 CHILDREN 532 671 3,217 1,530 6,098 NEWBORNS CHILDREN 46 55 258 117 601 MPW MO HEALTHNET FOR PREG WOMEN 16 28 121 68 253 EXTENDED WOMEN'S HEALTH 29 31 140 66 338 UWHS PERSONS 27 46 207 126 403 SHOW ME HEALTHY BABIES PERSONS 0 0 0 11 1 1 2 2 **** BCCT PERSONS 1 1 0 8 2 2 27 PRESUMPTIVE ELIGIBILITY PERSONS 0 0 0 0 1 1 0 0 **** PF FOR KIDS 0 0 0 1 1 0 1 1 0 1 1 0 1 1 0 1 1 0 1 1 0 1 1 0 1 1 0 1 1 0 1 1 0 1 1 0 1 1 0 1 1 0 1 1 0 1 1 0 1 1 0 1 1 0 1 1 0 1 1 0 1 1 0 1 1 0 1 1 0 1 1 0 1 1 0 1 1 0 1 1 0 1 1 0 1 1 0 1 1 0 1 1 0 1 1 0 1 1 0 1 1 0 1 1 0 1 1 0 1 1 0 1 1 0 1 1 0 1 1 0 1 1 0 1 1 0 1 1 0 1 1 0 1 1 0 1 1 0 1 1 0 1 1 0 1 1 0 1 1 0 1 1 0 1 1 0 1 1 0 1 1 0 1 1 0 1 1 0 1 1 0 1 1 0 1 1 0 1 1 0 1 1 0 1 1 0 1 1 0 1 1 0 1 1 0 1 1 0 1 1 0 1 1 0 1 1 0 1 1 0 1 1 0 1 1 0 1 1 0 1 1 0 1 1 0 1 1 0 1 1 0 1 1 0 1 1 0 1 1 0 1 1 0 1 1 0 1 1 0 1 1 0 1 1 0 1 1 0 1 1 0 1 1 0 1 1 0 1 1 0 1 1 0 1 1 0 1 1 0 1 1 0 1 1 0 1 1 0 1 1 0 1 1 0 1 1 0 1 1 0 1 1 0 1 1 0 1 1 0 1 1 0 1 1 0 1 1 0 1 1 0 1 1 0 1 1 0 1 1 0 1 1 0 1 1 0 1 1 0 1 1 0 1 1 0 1 1 0 1 1 0 1 1 0 1 1 0 1 1 0 1 1 0 1 1 0 1 1 0 1 1 0 1 1 0 1 1 0 1 1 0 1 1 0 1 1 0 1 1 0 1 1 0 1 1 0 1 1 0 1 1 0 1 1 0 1 1 0 1 1 0 1 1 0 1 1 0 1 1 0 1 1 0 1 1 0 1 1 0 1 1 0 1 1 0 1 1 0 1 1 0 1 1 0 1 1 0 1 1 0 1 1 0 1 1 0 1 1 0 1 1 0 1 1 0 1 1 0 1 1 0 1 1 0 1 1 0 1 1 0 1 1 0 1 1 0 1 1 0 1 1 0 1 1 0 1 1 0 1 1 0 1 1 0 1 1 0 1 1 0 1 1 0 1 1 0 1 1 0 1 1 0 1 1 0 1 1 0 1 1 0 1 1 0 1 1 0 1 1 0 1 1 0 1 1 0 1 1 0 1 1 0 1 1 0 1 1 0 1 1 0 1 1 0 1 1 0 1 1 0 1 1 1 0 1 1 1 0 1 1 1 0 1 1 1 0 1 1 1 1 1 1 1 1 1 1 1 1 1 1 1 1 1 1 1 1		200	242	4.050	700	2 200
CHILDREN 532 671 3,217 1,530 6,098				•		•
NEWBORNS CHILDREN 46 55 258 117 601 MPW MO HEALTHINET FOR PREG WOMEN 16 28 121 68 253 EXTENDED WOMEN'S HEALTH 29 31 140 66 338 UWHS UWHS PERSONS 27 46 207 126 403 SHOW ME HEALTHY BABIES PERSONS 0 0 11 1 1 2 **** BCCT PERSONS 1 0 0 0 11 0 1 0 ****PEFOR KIDS 0 0 0 0 0 1 1 0 0 0 0 0 0 0 0 0 0 0 0						·
CHILDREN	CHILDREIN	532	0/1	3,217	1,530	6,098
MPW	NEWBORNS					
MO HEALTHNET FOR PREG WOMEN 16 28 121 68 253 EXTENDED WOMEN'S HEALTH 29 31 140 66 338 WHS PERSONS 27 46 207 126 403 SHOW ME HEALTHY BABIES PERSONS 0 0 0 11 1 1 2 2 **** BCCT PERSONS 1 0 0 0 11 1 1 2 2 **** BCCT PERSONS 0 0 0 0 0 1 1 0 0 1 0 0 0 0 0 0 0 0 0	CHILDREN	46	55	258	117	601
MO HEALTHNET FOR PREG WOMEN 16 28 121 68 253 EXTENDED WOMEN'S HEALTH 29 31 140 66 338 WHS PERSONS 27 46 207 126 403 SHOW ME HEALTHY BABIES PERSONS 0 0 0 11 1 1 2 2 **** BCCT PERSONS 1 0 0 0 11 1 1 2 2 **** BCCT PERSONS 0 0 0 0 0 1 1 0 0 1 0 0 0 0 0 0 0 0 0						
EXTENDED WOMEN'S HEALTH						
UWHS PERSONS 27 46 207 126 403 SHOW ME HEALTHY BABIES PERSONS 0 0 11 1 1 2 **** BCCT PERSONS 1 0 0 0 11 1 1 2 **** PERSONS 1 0 0 0 0 1 1 0 0 **** PEFOR KIDS 0 0 0 0 0 1 1 0 0 ***** PE FOR KIDS 0 0 0 0 0 0 1 1 0 0 **** PAPLICATIONS RECEIVED 0 0 0 0 1 0 0 1 1 0 0 1 1 0 0 1 1 0 0 1 1 0 0 1 1 0 0 1 1 0 0 1 1 0 0 1 1 0 0 1 1 0 0 1 1 0 0 1 1 0 0 1 1 0 0 1 1 0 0 1 1 0 0 1 1 0 0 1 1 0 0 1 1 0 0 1 1 0 0 1 1 0 0 1 1 0 0 1 1 0 0 1 1 0 0 1 1 0 0 1 1 0 0 1 1 0 0 1 1 0 0 1 1 0 0 1 1 0 0 1 1 0 0 1 1 0 0 1 1 0 0 1 1 0 0 1 1 0 0 1 1 0 0 1 1 0 0 1 1 0 0 1 1 0 0 1 1 0 0 1 1 0 0 1 1 0 0 1 1 0 0 1 1 0 0 1 1 0 0 1 1 0 0 1 1 0 0 1 1 0 0 1 1 0 0 1 1 0 0 1 1 0 0 1 1 0 0 1 1 0 0 1 1 0 0 1 1 0 0 1 1 0 0 1 1 0 0 1 1 0 0 1 1 0 0 1 1 0 0 1 1 0 0 1 1 0 0 1 1 0 0 1 1 0 0 1 1 0 0 1 1 0 0 1 1 0 0 1 1 0 0 1 1 0 0 1 1 0 0 1 1 0 0 1 1 0 0 1 1 0 0 1 1 0 0 1 1 0 0 1 1 0 0 1 1 0 0 1 1 0 0 1 1 0 0 1 1 0 0 1 1 0 0 1 1 0 0 1 1 0 0 1 1 0 0 1 1 0 0 1 1 0 0 1 1 0 0 1 1 0 0 1 1 0 0 1 1 0 0 1 1 0 0 1 1 0 0 1 1 0 0 1 1 0 0 1 1 0 0 1 1 0 0 1 1 0 0 1 1 0 0 1 1 0 0 1 1 0 0 1 1 0 0 1 1 0 0 1 1 0 0 1 1 0 0 1 1 0 0 1 1 0 0 1 1 0 0 1 1 0 0 1 1 0 0 1 1 0 0 1 1 0 0 1 1 0 0 1 1 0 0 1 1 0 0 1 1 0 0 1 1 0 0 1 1 0 0 1 1 0 0 1 1 0 0 1 1 0 0 1 1 0 0 1 1 0 0 1 1 0 0 1 1 0 0 1 1 0 0 1 1 0 0 1 1 0 0 1 1 0 0 1 1 0 0 1 1 0 0 1 1 0 0 1 1 0 0 1 1 0 0 1 1 0 0 1 1 0 0 1 1 0 0 1 1 0 0 1 1 0 0 1 1 0 0 1 1 0 0 1 1 0 0 1 1 0 0 1 1 0 0 1 1 0 0 1 1 0 0 1 1 0 0 1 1 0 0 1 1 0 0 1 1 0 0 1 1 0 0 1 1 0 0 1 1 0 0 1 1 0 0 1 1 0 0 1 1 0 0 1 1 0 0 1 1 0 0 1 1 0 0 1 1 0 0 1 1 0 0 1 1 0 0 1 1 0 0 1 1 0 0 1 1 0 0 1 1 1 0 0 1 1 1 0 0 1 1 1 0 0 1 1 1 1 0 0 1 1 1 0 0 1 1 1 1 0 0 1 1 1 1 0 0 1 1 1 1 0 0 1 1 1 1 0 0 1 1 1 1 0 0 1 1 1 1 0 0 1 1 1 1 0 0 1 1 1 1 0 0 1 1 1 1 0 0 1 1 1 1 0 0 1 1 1 1 0 0 1 1 1 1 0 0 1 1 1 1 1 0 0 1 1 1 1 1 0 0 1 1 1 1 1 1 1 1 1 1 1 1 1 1 1 1 1 1 1 1	<u> </u>					253
PERSONS	EXTENDED WOMEN'S HEALTH	29	31	140	66	338
PERSONS	LIWHS					
SHOW ME HEALTHY BABIES		27	16	207	126	403
PERSONS 0 0 11 1 1 2 **** BCCT	LICONO	21	40	207	120	403
*** BCCT PERSONS 1 0 8 2 27 PRESUMPTIVE ELIGIBILITY PERSONS 0 0 0 0 1 0 0 **** PE FOR KIDS 0 0 0 0 0 0 0 0 **** MHCC APPLICATIONS RECEIVED 0 0 0 1 0 1 0 1 APPLICATIONS REJECTED 0 0 0 0 1 0 0 1 APPLICATIONS REJECTED 0 0 0 0 0 0 0 0 0 0 0 0 0 0 0 0 0 0 0	SHOW ME HEALTHY BABIES					
PERSONS 1 0 8 2 27 PRESUMPTIVE ELIGIBILITY PERSONS 0 0 0 1 0 **** PE FOR KIDS 0 0 0 0 0 0 **** MHCC **** MHCC **** APPLICATIONS RECEIVED 0 0 1 0 1 APPLICATIONS REJECTED 0 0 0 1 0 0 0 APPLICATIONS REJECTED 0 0 0 0 0 0 0 0 0 0 0 0 0 0 0 0 0 0 0 0 0 0 0 0 0 0 0 0 0 0 0 0 0 0 0 0 0 0 0 0 0 0 0 0 0 0 0 0 0 0 0 0 0 0 0 0 0 0 0	PERSONS	0	0	11	1	2
PERSONS 1 0 8 2 27 PRESUMPTIVE ELIGIBILITY PERSONS 0 0 0 1 0 **** PE FOR KIDS 0 0 0 0 0 0 **** MHCC **** MHCC **** APPLICATIONS RECEIVED 0 0 1 0 1 APPLICATIONS REJECTED 0 0 0 1 0 0 0 APPLICATIONS REJECTED 0 0 0 0 0 0 0 0 0 0 0 0 0 0 0 0 0 0 0 0 0 0 0 0 0 0 0 0 0 0 0 0 0 0 0 0 0 0 0 0 0 0 0 0 0 0 0 0 0 0 0 0 0 0 0 0 0 0 0						
PRESUMPTIVE ELIGIBILITY PERSONS 0 0 0 1 0 0 0 0 0 0 0 0 0 0 0 0 0 0 0						
*** PE FOR KIDS 0 0 0 0 0 0 0 0 0 0 0 0 0 0 0 0 0 0 0		1				
*** MHCC APPLICATIONS RECEIVED	PRESUMPTIVE ELIGIBILITY PERSONS	0	0	0	1	0
APPLICATIONS RECEIVED 0 0 1 0 1 0 1 APPLICATIONS APPROVED 0 0 0 1 0 0 1 APPLICATIONS REJECTED 0 0 0 0 0 0 0 0 0 0 0 0 0 0 0 0 0 0 0	*** PE FOR KIDS	0	0	0	0	0
APPLICATIONS RECEIVED 0 0 1 0 1 0 1 APPLICATIONS APPROVED 0 0 0 1 0 0 1 APPLICATIONS REJECTED 0 0 0 0 0 0 0 0 0 0 0 0 0 0 0 0 0 0 0	*** MHCC					
APPLICATIONS APPROVED 0 0 1 0 1 0 1 APPLICATIONS REJECTED 0 0 0 0 0 0 0 0 0 0 0 0 0 0 0 0 0 0 0		0	0	1	0	1
APPLICATIONS REJECTED 0 0 0 0 0 APPLICATIONS PENDING 0 0 0 0 0 PERSONS 0 2 3 1 75 **** REFUGEE **** REFUGEE **** APPLICATIONS RECEIVED 0 0 0 0 0 0	<u> </u>		_			1
APPLICATIONS PENDING 0 0 0 0 0 0 0 0 0 0 0 0 0 0 0 0 0 0 0 0 0 0 0 0 0 0 0 0 0 0 0 0 0 0 0 0 0 0 0 0 0 0 0 0 0 0 0 0 0 0 0 0 0 0 0 0 0 0 0 0 0 0 0 0 0 0 0 0 0 0 0 0 0 0 0 0 0 0 0 0 0 0 0 0 0 0 0 0 0 0 0 0 0 0 0 0 0 0 0 0 0 0 0 0 0						-
PERSONS 0 2 3 1 75 **** REFUGEE APPLICATIONS RECEIVED 0 0 0 0 0 0	<u> </u>			_		
*** REFUGEE APPLICATIONS RECEIVED 0 0 0 0 0 0 0	1					
APPLICATIONS RECEIVED 0 0 0 0	1 21.00110	0		3	'	75
	*** REFUGEE					
APPLICATIONS APPROVED 0 0 0 0	APPLICATIONS RECEIVED	0	0	0	0	0
	APPLICATIONS APPROVED	0	0	0	0	0

					25
	NE SCOTLAND	NE SHELBY	NE WARREN	SE BOLLINGER	SE BUTLER
*** REFUGEE (CONTINUED)	SCOTLAND	SHELBY	WARREN	BULLINGER	BUILER
APPLICATIONS REJECTED	0	0	0	0	0
APPLICATIONS PENDING	0	0	0	0	0
CASES	0	0	0	0	1
PERSONS	0	0	0	0	1
TOTAL PAYMENTS	\$0	\$0	\$0	\$0	\$0
TOTALTATIMENTO	ΨΟ	ΨΟ	ΨΟ	ΨΟ	ΨΟ
*** SSI ONLY					
PERSONS	0	0	0	0	0
*** SSI-SP					
PERSONS	0	0	0	0	2
TOTAL PAYMENTS	\$0	\$0	\$0	\$0	\$44
*** SP ONLY	0				
PERSONS	0	0	0	0	0
TOTAL PAYMENTS	\$0	\$0	\$0	\$0	\$0
*** MHABD					
APPLICATIONS RECEIVED	8	14	48	25	134
APPLICATIONS APPROVED	7	4	22	9	65
APPLICATIONS REJECTED	2	9	19	18	52
APPLICATIONS PENDING	11	21	75	57	189
BLIND PENSION					
PERSONS	2	1	15	1	32
PAYMENTS	\$1,456	\$728	\$10,920	\$728	\$23,296
SUPPLEMENTAL AID TO THE BLIND					
PERSONS	0	2	3	3	13
PAYMENTS	\$0	\$763	\$2,095	\$2,132	\$6,961
TATMENTS	φυ	\$703	\$2,095	φ2,132	φ0,901
SPENDDOWN					
PERSONS	13	19	86	82	278
NON-SPENDDOWN					
PERSONS	88	161	720	508	2.498
LINGONO	00	101	720	300	2,490
TICKET-TO-WORK					
NON-PREMIUM PERSONS	0	2	3	0	3
PREMIUM PERSONS	0	2	14	2	15
NURSING CARE					
TOTAL PERSONS	4	0	40	95	172
RCF-II	1 0	9	13 1		
RCF-II		0	12	40 55	128
SNF-ICF	1 0	0	0	0	0
TOTAL PAYMENTS		_		\$24,310	ű
RCF-II	\$206	\$3,078	\$2,814		\$51,216
RCF-II	\$0 \$0	\$3,078 \$0	\$342 \$0	\$13,380 \$0	\$42,292 \$0
SNF-ICF	\$0 \$206	\$0 \$0	\$0 \$2,472	\$0 \$10,930	\$0 \$8,924
SIVE-ICE	\$206	ΦΟ	\$2,472	\$10,930	φο,924
QMB					
PERSONS	16	18	90	42	183
SLMB					
PERSONS	15	25	117	56	288
VENDOR					
PERSONS	30	51	84	99	515
. =::	30	31	04	33	313

	SE	SE	SE	SE	SE
	SE CAPE GIRARDEAU	CARTER	CRAWFORD	DENT	DUNKLIN
*** FAMILY MO HEALTHNET NON-FFM	OAI E GINANDEAG	OARTER	ONAWI OND	DLIVI	DONNEIN
APPLICATIONS RECEIVED	71	7	29	18	59
APPLICATIONS APPROVED	39	1	13		
APPLICATIONS REJECTED	14	1	6	2	
APPLICATIONS WITHDRAWN	23	3	12	4	
APPLICATIONS PENDING	73	14	39	16	
*** FAMILY MO HEALTHNET FFM					
APPLICATIONS RECEIVED	5	0	3	0	5
APPLICATIONS APPROVED	4	0	2	0	
APPLICATIONS REJECTED	6	1	1	1	
APPLICATIONS WITHDRAWN	3	0	0	0	
APPLICATIONS PENDING	11	1	8	2	10
MO HEALTHNET FOR KIDS					
NON-CHIP POVERTY CHILDREN	4,021	615	1,770	1,173	2,991
CHIP NO COST CHILDREN	13	2	4	3	10
CHIP PREMIUM CHILDREN	340	47	145	108	
MO HEALTHNET FOR FAMILIES					
PARENTS/CARETAKERS	1,115	123	636	376	1,103
CHILDREN	2,195	239	1,127	642	2,406
			.,,	¥	_,,,,,
TRANSITIONAL MO HEALTHNET					
PARENTS/CARETAKERS	0	0	0	0	0
CHILDREN	0	0	0		
					-
TOTAL MHK/MHF/TMH					
FAMILIES	3,548	475	1,629	1,025	2,892
PARENTS/CARETAKERS	1,115	123	636	376	
CHILDREN	6,569	903	3,046	1,926	5,567
	0,000		0,010	1,020	0,00.
NEWBORNS					
CHILDREN	641	75	273	152	463
MPW					
MO HEALTHNET FOR PREG WOMEN	286	40	130	83	182
EXTENDED WOMEN'S HEALTH	412	47	132	99	
UWHS					
PERSONS	529	66	172	133	317
SHOW ME HEALTHY BABIES					
PERSONS	16	0	1	2	18
*** BCCT					
PERSONS	22	2	1	5	11
PRESUMPTIVE ELIGIBILITY PERSONS	1	0	0	0	0
*** PE FOR KIDS	0	0	0	0	0
*** MHCC					
APPLICATIONS RECEIVED	0	0	0	0	0
APPLICATIONS APPROVED	0	0		0	0
APPLICATIONS REJECTED	0	0			
APPLICATIONS PENDING	0	0			
PERSONS	27	0		1	3
	21	Ü	-		
*** REFUGEE					
APPLICATIONS RECEIVED	0	0	0	0	0
APPLICATIONS APPROVED	0	0	0		
ALL FIGHTIONS ALLEGED	U	U	U	L U	1 0

	SE	SE	SE	SE	SE
	CAPE GIRARDEAU	_	CRAWFORD	DENT	DUNKLIN
*** REFUGEE (CONTINUED)		57.11.1.2.11	0.0.00	22.11	2011112111
APPLICATIONS REJECTED	0	0	0	0	0
APPLICATIONS PENDING	0	0	0	0	0
CASES	0	0	0	0	0
PERSONS	0	0	0	0	0
TOTAL PAYMENTS	\$0	\$0	\$0	\$0	\$0
*** ***					
*** SSI ONLY					
PERSONS	0	0	4	1	0
*** SSI-SP					
PERSONS	0	0	0	0	1
TOTAL PAYMENTS	\$0	\$0	\$0	\$0	\$58
*** OD ON! V					
*** SP ONLY PERSONS	0	0	0	0	0
TOTAL PAYMENTS	\$0	\$0	\$0	\$0	-
	4 0	Ψ	Ψ0	Ψ0	Ψ0
*** MHABD					
APPLICATIONS RECEIVED	146	21	55	45	144
APPLICATIONS APPROVED	62	7	25	30	61
APPLICATIONS REJECTED	68	2	35	27	62
APPLICATIONS PENDING	244	22	99	64	182
BLIND PENSION					
PERSONS	26	2	1.1	6	20
PAYMENTS	26 \$18,038	2	14 \$10.102	6	29 \$21,112
PATIVIENTS	\$18,928	\$1,456	\$10,192	\$4,368	\$21,112
SUPPLEMENTAL AID TO THE BLIND					
PERSONS	14	0	5	4	13
PAYMENTS	\$8,471	\$0	\$2,929	\$1,461	\$6,559
CRENDROWN					
SPENDDOWN	007		400	0.4	004
PERSONS	237	50	126	94	231
NON-SPENDDOWN					
PERSONS	1,868	378	933	797	2,341
TIONET TO WORK					
TICKET-TO-WORK	_	0	4	2	0
NON-PREMIUM PERSONS PREMIUM PERSONS	5	0	1	<u>3</u>	
PREIVIIOIVI PERSONS	15	0	2	5	3
NURSING CARE					
TOTAL PERSONS	176	16	101	15	97
RCF-II	159	16	29	7	96
RCF-I	16	0	72	8	1
SNF-ICF	1	0	0	0	0
TOTAL PAYMENTS	\$56,245	\$5,472	\$24,881	\$4,042	\$31,719
RCF-II	\$52,607	\$5,472	\$9,918	\$2,394	\$31,513
RCF-I	\$342	\$0	\$0	\$0	\$0
SNF-ICF	\$3,296	\$0	\$14,963	\$1,648	\$206
QMB	1				
PERSONS	153	20	91	57	176
SLMB					
PERSONS	259	49	185	104	257
VENDOR					
PERSONS	503	62	185	143	574
	500	52	.00	1 10	

	SE	SE	SE	SE	SE
	HOWELL	IRON	MADISON	MARIES	MISSISSIPPI
*** FAMILY MO HEALTHNET NON-FFM	-	-			
APPLICATIONS RECEIVED	57	9	12	5	18
APPLICATIONS APPROVED	20	7	7	6	12
APPLICATIONS REJECTED	10	1	1	1	1
APPLICATIONS WITHDRAWN	16	4	4	0	6
APPLICATIONS PENDING	72	14	19	9	26
*** FAMILY MO HEALTHNET FFM					
APPLICATIONS RECEIVED	3	0		1	1
APPLICATIONS APPROVED	3	0		0	
APPLICATIONS REJECTED	3	0			
APPLICATIONS WITHDRAWN	2	1	0		
APPLICATIONS PENDING	7	1	3	2	2
MO HEALTHNET FOR KIDS					
NON-CHIP POVERTY CHILDREN	3,467	791	994	430	1,201
CHIP NO COST CHILDREN	7	1	8	2	7
CHIP PREMIUM CHILDREN	282	48	79	26	77
MO HEALTHNET FOR FAMILIES					
PARENTS/CARETAKERS	977	258	257	156	
CHILDREN	1,858	426	436	238	728
TRANSITIONAL MO HEALTHNET					
PARENTS/CARETAKERS	0	0	0	0	0
CHILDREN	0	0			
		-	, and the second		
TOTAL MHK/MHF/TMH					
FAMILIES	2,935	694	812	368	1,104
PARENTS/CARETAKERS	977	258	257	156	375
CHILDREN	5,614	1,266	1,517	696	2,013
NEWBORNS					
	500	0.7	404	F-7	470
CHILDREN	523	97	131	57	170
MPW					
MO HEALTHNET FOR PREG WOMEN	304	49	59	25	78
EXTENDED WOMEN'S HEALTH	299	55	84	27	92
UWHS					
PERSONS	325	82	106	38	170
SHOW ME HEALTHY BABIES					
PERSONS	7	0	2	1	2
*** BCCT					
PERSONS	27	1	6	0	14
PRESUMPTIVE ELIGIBILITY PERSONS	0	1	0	0	0
*** PE FOR KIDS	0	0	0	0	0
121600000	Ü		0		
*** MHCC					
APPLICATIONS RECEIVED	0	0		0	1
APPLICATIONS APPROVED	0	0	0	0	1
APPLICATIONS REJECTED	0	0		0	0
APPLICATIONS PENDING	0	0	0	0	0
PERSONS	5	0	1	0	8
*** REFUGEE					
APPLICATIONS RECEIVED	0	0	0	0	0
APPLICATIONS RECEIVED APPLICATIONS APPROVED	0	0			

	SE	SE	SE	SE	SE
	HOWELL	IRON	MADISON	MARIES	MISSISSIPPI
*** REFUGEE (CONTINUED)		-			
APPLICATIONS REJECTED	0	0	0	0	0
APPLICATIONS PENDING	0	0	0	0	0
CASES	1	0	0	0	0
PERSONS	2	0	0	0	0
TOTAL PAYMENTS	\$0	\$0	\$0	\$0	\$0
*** COLONILY					
*** SSI ONLY		•			0
PERSONS	0	0	0	1	0
*** SSI-SP					
PERSONS	0	1	0	0	0
TOTAL PAYMENTS	\$0	\$9	\$0	\$0	\$0
*** SP ONLY					
PERSONS	0	0	0	1	0
TOTAL PAYMENTS	\$0	\$0	\$0	\$53	\$0
			·	·	
*** MHABD					
APPLICATIONS RECEIVED	106	28	32	9	35
APPLICATIONS APPROVED	44	17	18	8	15
APPLICATIONS REJECTED	68	12	16	4	23
APPLICATIONS PENDING	177	38	54	21	59
BLIND PENSION					
PERSONS	20	9	7	5	6
PAYMENTS	\$14,560	\$6,552	\$5,096	\$3,640	\$4,368
17THERTO	Ψ14,000	ψ0,002	φο,οσο	ψ0,040	ψ4,000
SUPPLEMENTAL AID TO THE BLIND					
PERSONS	7	5	5	4	6
PAYMENTS	\$4,523	\$2,421	\$3,425	\$2,308	\$3,858
SPENDDOWN					
	400	7.4	75	00	404
PERSONS	198	74	75	29	101
NON-SPENDDOWN					
PERSONS	2,032	596	568	206	828
TICKET-TO-WORK		•	2		0
NON-PREMIUM PERSONS PREMIUM PERSONS	2	3		0	2
PREIVIIUIVI PERSONS	6	3	5	2	4
NURSING CARE					
TOTAL PERSONS	73	99	69	3	0
RCF-II	71	22	29	1	0
RCF-I	2	60	40	2	0
SNF-ICF	0	17	0	0	0
TOTAL PAYMENTS	\$24,368	\$27,033	\$17,936	\$754	\$0
RCF-II	\$24,162	\$7,833	\$9,696	\$342	\$0
RCF-I	\$0	\$7,040	\$0	\$0	\$0
SNF-ICF	\$206	\$12,160	\$8,240	\$412	\$0
OMP					
QMB PERSONS	233	38	45	38	60
. 200110	233	36	45	30	60
SLMB					
PERSONS	399	82	85	32	89
VENDOR					
VENDOR PERSONS	445	206	240	74	205
I LIVOOINO	445	206	∠40	/4	235

	SE	SE	SE	SE	SE
	NEW MADRID	OREGON	PEMISCOT	PERRY	PHELPS
*** FAMILY MO HEALTHNET NON-FFM	NEW MADIND	OKLOON	1 EIVIIOCO1	I LIKKI	TTILLI
APPLICATIONS RECEIVED	23	14	34	22	54
APPLICATIONS APPROVED	10	2	10	9	24
APPLICATIONS REJECTED	1	3	5	4	7
APPLICATIONS WITHDRAWN	7	6	9	8	19
APPLICATIONS PENDING	34	21	49	21	74
*** FAMILY MO HEALTHNET FFM					
APPLICATIONS RECEIVED	0	0	0	2	5
APPLICATIONS APPROVED	0	1	2	1	4
APPLICATIONS REJECTED	1	0	2	2	5
APPLICATIONS WITHDRAWN	1	0	2	1	1
APPLICATIONS PENDING	1	1	4	5	8
MO HEALTHNET FOR KIDS					
NON-CHIP POVERTY CHILDREN	1,504	984	1,739	1,009	2,599
CHIP NO COST CHILDREN	4	10	3	0	9
CHIP PREMIUM CHILDREN	89	80	72	83	222
MO HEALTHNET FOR FAMILIES					
PARENTS/CARETAKERS	414	285	678	305	754
CHILDREN	851	541	1,476	536	1,325
		2.,	.,		.,,===
TRANSITIONAL MO HEALTHNET					
PARENTS/CARETAKERS	0	0	0	0	0
CHILDREN	0	0	0		0
TOTAL MHK/MHF/TMH					
FAMILIES	1,301	830	1,695	872	2,267
PARENTS/CARETAKERS	414	285	678	305	754
CHILDREN	2,448	1,615	3,290	1,628	4,155
	_,	1,010	-,	,,,,,	.,
NEWBORNS					
CHILDREN	222	126	277	139	353
MPW					
MO HEALTHNET FOR PREG WOMEN	109	58	140	67	167
EXTENDED WOMEN'S HEALTH	129	94	155	79	200
UWHS					
PERSONS	158	98	202	108	279
SHOW ME HEALTHY BABIES					
PERSONS	0	1	8	2	16
*** BCCT					
PERSONS	7	7	3	1	5
PRESUMPTIVE ELIGIBILITY PERSONS	1	0	0	0	0
*** PE FOR KIDS	0	0	0	0	1
				·	
*** MHCC				·	
APPLICATIONS RECEIVED	0	0	0	0	0
APPLICATIONS APPROVED	0	0	0	0	0
APPLICATIONS REJECTED	0	0	0	0	0
APPLICATIONS PENDING	0	0	0	0	0
PERSONS	22	1	1	2	6
*** REFUGEE					
APPLICATIONS RECEIVED	0	0	0	0	0
APPLICATIONS APPROVED	0	0	0		0

	05	05	OF.	05	05
	SE NEW MADRID	SE OREGON	SE PEMISCOT	SE PERRY	SE PHELPS
*** REFUGEE (CONTINUED)	TAE VV TVIA (B) (TB	OKEGOI	1 EMIGGOT	LIKKI	TTILLI
APPLICATIONS REJECTED	0	0	0	0	0
APPLICATIONS PENDING	0	0	0	0	0
CASES	0	0	0	0	0
PERSONS	0	0	0	0	0
TOTAL PAYMENTS	\$0	\$0	\$0	\$0	\$0
*** SSI ONLY					
PERSONS	0	3	0	0	2
*** SSI-SP					
PERSONS	1	0	0	0	0
TOTAL PAYMENTS	\$10	\$0	\$0	\$0	\$0
*** SP ONLY					
PERSONS	0	0	0	0	0
TOTAL PAYMENTS	\$0	\$0	\$0	\$0	\$0
*** MUADD					
*** MHABD			.= .1		
APPLICATIONS RECEIVED	47	41	84	39	94
APPLICATIONS APPROVED	18	15	26	11	56
APPLICATIONS REJECTED	34	24	36	21	53
APPLICATIONS PENDING	77	58	106	52	140
DI IND DENCION					
BLIND PENSION	4.5	0	40		45
PERSONS	15	3	13	6	15
PAYMENTS	\$10,920	\$2,184	\$9,464	\$4,368	\$10,920
SUPPLEMENTAL AID TO THE BLIND					
PERSONS	7	4	11	1	8
PAYMENTS	\$4,073	\$1,931			
FATIVIENTS	\$4,073	क्।,931	\$6,395	\$363	\$5,182
SPENDDOWN					
PERSONS	147	69	165	61	157
TENCONO	147	03	100	01	107
NON-SPENDDOWN					
PERSONS	993	682	1,453	448	1,426
	000	002	1,100		.,.20
TICKET-TO-WORK					
NON-PREMIUM PERSONS	0	1	0	6	1
PREMIUM PERSONS	0	1	3	15	16
NURSING CARE					
TOTAL PERSONS	0	9	1	13	78
RCF-II	0	9	1	13	77
RCF-I	0	0	0	0	1
SNF-ICF	0	0	0	0	0
TOTAL PAYMENTS	\$0	\$3,078	\$342	\$4,209	\$25,880
RCF-II	\$0	\$3,078	\$342	\$4,209	\$25,674
RCF-I	\$0	\$0	\$0	\$0	\$0
SNF-ICF	\$0	\$0	\$0	\$0	\$206
QMB					
PERSONS	72	67	84	34	142
SLMB					
PERSONS	107	106	124	58	223
VENDOR					
PERSONS	364	94	295	174	296

	SE	SE	SE	SE	SE
	PULASKI	REYNOLDS	RIPLEY	ST FRANCOIS	STE GENEVIEVE
*** FAMILY MO HEALTHNET NON-FFM					
APPLICATIONS RECEIVED	62	3		79	15
APPLICATIONS APPROVED	20	2		37	6
APPLICATIONS REJECTED	9	2		5	4
APPLICATIONS WITHDRAWN	19	2		25	2
APPLICATIONS PENDING	69	6	29	99	20
*** FAMILY MO HEALTHNET FFM					
APPLICATIONS RECEIVED	6	0	1	6	1
APPLICATIONS APPROVED	2	0		0	
APPLICATIONS REJECTED	2	0		5	
APPLICATIONS WITHDRAWN	0	0		5	
APPLICATIONS PENDING	6	1	4	10	
	<u>_</u>				
MO HEALTHNET FOR KIDS					
NON-CHIP POVERTY CHILDREN	2,142	464	1,296	4,295	908
CHIP NO COST CHILDREN	11	0	5	16	2
CHIP PREMIUM CHILDREN	207	29	108	267	57
MO HEALTHNET FOR FAMILIES					
PARENTS/CARETAKERS	728	133	409	1,453	294
CHILDREN	1,286	235	745	2,513	534
OFFICER	1,200	233	143	2,010	354
TRANSITIONAL MO HEALTHNET					
PARENTS/CARETAKERS	0	0	0	0	0
CHILDREN	0	0	0	0	0
TOTAL MHK/MHF/TMH					
FAMILIES	1.060	387	1 152	2.056	805
PARENTS/CARETAKERS	1,960 728	133	1,152 409	3,956 1,453	294
CHILDREN	3,646	728	2,154	7,091	1,501
CHILDIXLIN	3,040	720	2,134	7,091	1,501
NEWBORNS					
CHILDREN	339	50	199	653	124
MPW					
MO HEALTHNET FOR PREG WOMEN	137	37	75	221	66
EXTENDED WOMEN'S HEALTH	185	33			
EXTENDED WOMENS HEALTH	100	33	116	330	11
UWHS					
PERSONS	246	55	128	553	106
SHOW ME HEALTHY BABIES					
PERSONS	4	1	1	5	0
*** BCCT					
PERSONS	8	4	12	25	4
PRESUMPTIVE ELIGIBILITY PERSONS	0	1	0	0	0
*** PE FOR KIDS	1	0	1	0	0
*** MHCC					
APPLICATIONS RECEIVED	0	0	0	2	0
APPLICATIONS APPROVED	0	0		2	
APPLICATIONS REJECTED	0	0		0	0
APPLICATIONS PENDING	0	0		0	_
PERSONS	4	4		10	_
*** REFUGEE					
APPLICATIONS RECEIVED	0	0		0	
APPLICATIONS APPROVED	0	0	0	0	0

	0.5	0.5	0.5	OF.	05
	SE PULASKI	SE REYNOLDS	SE RIPLEY	SE ST FRANCOIS	SE STE GENEVIEVE
*** REFUGEE (CONTINUED)	1 OL/TORT	RETHOLDO	I LL I	01110410010	OTE GENEVIEVE
APPLICATIONS REJECTED	0	0	0	0	0
APPLICATIONS PENDING	0	0	0	0	0
CASES	0	0	0	0	0
PERSONS	0	0	0	0	0
TOTAL PAYMENTS	\$0	\$0	\$0	\$0	\$0
	·			,	
*** SSI ONLY					
PERSONS	1	0	1	3	0
*** SSI-SP					
PERSONS	0	0	0	0	0
TOTAL PAYMENTS	\$0	\$0	\$0	\$0	\$0
*** SP ONLY					
PERSONS	0	0	0	1	0
TOTAL PAYMENTS	\$0	\$0	\$0	\$61	\$0
*** MHABD					
	05	4.4	40	405	05
APPLICATIONS RECEIVED	85	14	42	135	25
APPLICATIONS APPROVED	32	8	22	57	10
APPLICATIONS REJECTED	43	10	27	89	18
APPLICATIONS PENDING	123	19	77	204	38
BLIND PENSION					
PERSONS	17	3	13	64	2
PAYMENTS	\$12,376	\$2,184	\$9,464	\$46,592	\$2,184
PATMENTS	\$12,376	Φ 2,104	\$9,404	\$40,592	φ2,104
SUPPLEMENTAL AID TO THE BLIND					
PERSONS	2	4	2	15	3
PAYMENTS	\$1,456	\$2,242	\$1,266	\$9,122	\$1,930
TATMENTO	ψ1,430	ΨΖ,Ζ4Ζ	ψ1,200	ψ3,122	ψ1,930
SPENDDOWN					
PERSONS	90	48	127	309	63
NON-SPENDDOWN					
PERSONS	998	333	945	2,919	386
				,	
TICKET-TO-WORK					
NON-PREMIUM PERSONS	1	0	0	5	3
PREMIUM PERSONS	3	1	2	15	5
NURSING CARE					
TOTAL PERSONS	3	10	26	388	63
RCF-II	1	1	26	278	63
RCF-I	2	9	0	109	0
SNF-ICF	0	0	0	1	0
TOTAL PAYMENTS	\$754	\$2,196	\$8,756	\$113,393	\$21,174
RCF-II	\$342	\$342	\$8,756	\$92,180	\$21,174
RCF-I	\$0	\$0	\$0	\$342	\$0
SNF-ICF	\$412	\$1,854	\$0	\$20,871	\$0
QMB					
PERSONS	94	28	71	229	35
SLMB					
PERSONS	122	44	125	417	63
VENDOR					
VENDOR				2	
PERSONS	183	86	189	685	109

APPLICATIONS APPROVED		SE	SE	SE	SE	SE
APPLICATIONS RECEIVED		SCOTT	SHANNON	STODDARD	TEXAS	WASHINGTON
APPLICATIONS APPROVED APPLICATION SELECTED 5 0 0 3 2 13 APPLICATIONS ELECTED 5 0 0 3 2 2 3 APPLICATIONS ELECTED 5 0 0 3 2 2 3 APPLICATIONS ELECTED 75 177 39 55 46 APPLICATIONS PENDING ***FAMILY MO HEALTHNET FFM APPLICATIONS RECEIVED 3 1 1 7 0 0 4 APPLICATIONS RECEIVED 3 1 1 7 0 0 4 APPLICATIONS RECEIVED 4 1 0 0 1 1 0 0 3 APPLICATIONS REJECTED 4 2 0 1 1 0 0 3 APPLICATIONS REJECTED 4 2 0 0 1 1 0 0 3 APPLICATIONS REJECTED 5 0 0 1 1 0 0 3 APPLICATIONS REJECTED 5 0 0 1 1 0 0 3 APPLICATIONS REJECTED 5 0 0 1 1 0 0 3 APPLICATIONS REJECTED 6 0 0 1 1 0 0 3 APPLICATIONS WITHORAWN 7 1 1 3 0 0 2 APPLICATIONS WITHORAWN 7 1 1 2 9 9 3 3 AND HEALTHNET FOR KIOS 8 1 1 7 1 2 43 1 11 1 11 *** ***MO HEALTHNET FOR KIOS ***OHIP POVERTY CHILDREN 10 0 0 13 8 8 65 ***OHIP POVERTY CHILDREN 10 0 0 13 8 8 65 ***OHIP POVERTY CHILDREN 10 0 0 0 0 0 0 0 0 0 0 0 0 0 0 0 0 0 0	*** FAMILY MO HEALTHNET NON-FFM					
APPLICATIONS REJECTED 5 0 3 2 3 3 2 3 3 APPLICATIONS MUTHORAWN 21 2 2 14 4 7 5 5 APPLICATIONS MUTHORAWN 21 2 2 14 4 7 5 5 APPLICATIONS MUTHORAWN 21 3 2 1 7 0 0 4 4 7 5 5 APPLICATIONS RECEIVED 3 3 1 7 7 0 0 4 APPLICATIONS RECEIVED 3 3 1 7 7 0 0 4 APPLICATIONS RECEIVED 3 3 1 7 7 0 0 1 1 0 0 3 APPLICATIONS APPROVED 1 1 0 0 1 1 0 0 3 APPLICATIONS APPROVED 1 1 0 0 1 1 0 0 3 APPLICATIONS MUTHORAWN 2 1 1 3 0 0 2 APPLICATIONS WITHORAWN 2 1 1 3 0 0 2 APPLICATIONS WITHORAWN 2 1 1 3 0 0 2 APPLICATIONS WITHORAWN 2 1 1 3 0 0 2 APPLICATIONS WITHORAWN 3 1 1 2 9 9 3 0 4 APPLICATIONS WITHORAWN 3 1 1 1 2 9 9 3 0 4 APPLICATIONS WITHORAWN 3 1 1 1 1 1 1 1 1 1 1 1 1 1 1 1 1 1 1	APPLICATIONS RECEIVED	59	11	38	38	36
APPLICATIONS WITHDRAWN APPLICATIONS PENDING APPLICATIONS PENDING APPLICATIONS PENDING APPLICATIONS PERDING APPLICATIONS PERDING APPLICATIONS RECEIVED APPLICATIONS RECEIVED APPLICATIONS RECEIVED APPLICATIONS RECEIVED APPLICATIONS APPROVED APPL	APPLICATIONS APPROVED	20	3	22	16	14
APPLICATIONS PENDING 75	APPLICATIONS REJECTED	5	0	3	2	3
### FAMILY MO HEALTHNET FFM APPLICATIONS RECEIVED APPLICATIONS RECEIVED APPLICATIONS RECEIVED APPLICATIONS RECEIVED APPLICATIONS RECEIVED APPLICATIONS RECEIVED APPLICATIONS RECEIVED APPLICATIONS RECEIVED APPLICATIONS RECEIVED APPLICATIONS RECEIVED APPLICATIONS RECEIVED APPLICATIONS RECEIVED APPLICATIONS RECEIVED APPLICATIONS RECEIVED APPLICATIONS RECEIVED APPLICATIONS RECEIVED APPLICATIONS RECEIVED APPLICATIONS RECEIVED APPLICATIONS RECEIVED APPLICATIONS RECEIVED APPLICATIONS RECEIVED APPLICATIONS RECEIVED APPLICATIONS RECEIVED APPLICATIONS RECEIVED APPLICATIONS RECEIVED APPLICATIONS RECEIVED APPLICATIONS RECEIVED APPLICATIONS RECEIVED APPLICATIONS RECEIVED APPLICATIONS RECEIVED APPLICATIONS RECEIVED APPLICATIONS RECEIVED APPLICATIONS RECEIVED APPLICATIONS RECEIVED APPLICATIONS RECEIVED APPLICATIONS RECEIVED APPLICATIONS RECEIVED APPLICATIONS RECEIVED APPLICATIONS RECEIVED APPLICATIONS RECEIVED APPLICATIONS RECEIVED APPLICATIONS RECEIVED APPLICATIONS RECEIVED APPLICATIONS RECEIVED APPLICATIONS RECEIVED APPLICATIONS RECEIVED APPLICATIONS RECEIVED APPLICATIONS RECEIVED APPLICATIONS RECEIVED APPLICATIONS RECEIVED APPLICATIONS RECEIVED APPLICATIONS RECEIVED APPLICATIONS RECEIVED APPLICATIONS RECEIVED APPLICATIONS RECEIVED APPLICATIONS RECEIVED APPLICATIONS RECEIVED APPLICATIONS RECEIVED APPLICATIONS RECEIVED APPLICATIONS RECEIVED APPLICATIONS RECEIVED APPLICATIONS RECEIVED APPLICATIONS RECEIVED APPLICATIONS RECEIVED APPLICATIONS RECEIVED APPLICATIONS RECEIVED APPLICATIONS RECEIVED APPLICATIONS RECEIVED APPLICATIONS RECEIVED APPLICATIONS RECEIVED APPLICATIONS RECEIVED APPLICATIONS RECEIVED APPLICATIONS RECEIVED APPLICATIONS RECEIVED APPLICATIONS RECEIVED APPLICATIONS RECEIVED APPLICATIONS RECEIVED APPLICATIONS RECEIVED APPL	APPLICATIONS WITHDRAWN	21	2	14	7	5
APPLICATIONS RECEIVED APPLICATIONS PROPROVED APPLICATIONS REPROVED APPLICATIONS REJECTED 2 0 11 0 0 3 APPLICATIONS WITHDRAWN 2 11 3 0 2 APPLICATIONS WITHDRAWN 2 11 3 0 2 APPLICATIONS WITHDRAWN 3 14 753 2,157 1,700 1,191 MO HEALTHNET FOR KIDS NON-CHIP POVERTY CHILDREN 3.134 753 2,157 1,700 1,191 MO HEALTHNET FOR FAMILIES CHIP PREMIUM CHILDREN 187 71 243 111 111 MO HEALTHNET FOR FAMILIES PARENTS CANETAKERS 1,065 219 659 534 677 CHILDREN 2,141 378 1,170 956 1,162 TRANSTIONAL MO HEALTHNET PARENTS CANETAKERS 0 0 0 0 0 0 0 0 COHILDREN 10 0 0 0 0 0 0 0 TOTAL MHKMHFTMH FAMILIES 2,970 620 1,940 1,420 1,756 PARENTS CANETAKERS 1,065 219 659 534 677 TOTAL MHKMHFTMH FAMILIES 2,970 620 1,940 1,420 1,756 PARENTS CANETAKERS 1,065 219 659 534 677 TOTAL WHKMHFTMH FAMILIES 2,970 620 1,940 1,420 1,756 PARENTS CANETAKERS 1,065 219 659 534 677 TOTAL WHKMHFTMH FAMILIES 2,970 620 1,940 1,420 1,756 PARENTS CANETAKERS 1,065 219 659 534 677 TOTAL WHKMHFTMH FAMILIES 2,970 620 1,940 1,420 1,756 PARENTS CANETAKERS 1,065 219 659 534 677 TOTAL WHKMHFTMH FAMILIES 2,970 620 1,940 1,420 1,756 PARENTS CANETAKERS 1,065 219 659 534 677 TOTAL WHKMHFTMH FAMILIES 2,970 620 1,940 1,420 1,756 PARENTS CANETAKERS 1,065 219 659 534 677 TOTAL WHKMHFTMH FAMILIES 2,970 620 1,940 1,420 1,756 PARENTS CANETAKERS 1,065 219 659 534 677 TOTAL WHKMHFTMH FAMILIES 2,970 620 1,940 1,420 1,756 PARENTS CANETAKERS 1,065 219 659 534 677 TOTAL WHKMHFTMH FAMILIES 2,970 620 1,940 1,420 1,756 PARENTS CANETAKERS 1,065 219 659 534 677 TOTAL WHKMHFTMH FAMILIES 2,970 620 1,940 1,420 1,756 PARENTS CANETAKERS 1,065 219 659 534 677 TOTAL WHKMHFTMH PARENTS CANETAKERS 1,065 219 659 534 677 TOTAL WHKMHFTMH PARENTS CANETAKERS 1,065 219 659 534 677 TOTAL WHKMHFTMH PARENTS CANETAKERS 1,065 219 659 534 677 TOTAL WHKMHFTMH PARENTS CANETAKERS 1,065 219 659 534 677 TOTAL WHKMHFTMH PARENTS CANETAKERS 1,065 219 659 534 677 TOTAL WHKMHFTMH PARENTS CANETAKERS 1,065 219 659 534 677 TOTAL WHKMHFTMH PARENTS CANETAKERS 1,065 219 659 534 6	APPLICATIONS PENDING	75	17	39	55	49
APPLICATIONS RECEIVED APPLICATIONS PROPROVED APPLICATIONS REPROVED APPLICATIONS REJECTED 2 0 11 0 0 3 APPLICATIONS WITHDRAWN 2 11 3 0 2 APPLICATIONS WITHDRAWN 2 11 3 0 2 APPLICATIONS WITHDRAWN 3 14 753 2,157 1,700 1,191 MO HEALTHNET FOR KIDS NON-CHIP POVERTY CHILDREN 3.134 753 2,157 1,700 1,191 MO HEALTHNET FOR FAMILIES CHIP PREMIUM CHILDREN 187 71 243 111 111 MO HEALTHNET FOR FAMILIES PARENTS CANETAKERS 1,065 219 659 534 677 CHILDREN 2,141 378 1,170 956 1,162 TRANSTIONAL MO HEALTHNET PARENTS CANETAKERS 0 0 0 0 0 0 0 0 COHILDREN 10 0 0 0 0 0 0 0 TOTAL MHKMHFTMH FAMILIES 2,970 620 1,940 1,420 1,756 PARENTS CANETAKERS 1,065 219 659 534 677 TOTAL MHKMHFTMH FAMILIES 2,970 620 1,940 1,420 1,756 PARENTS CANETAKERS 1,065 219 659 534 677 TOTAL WHKMHFTMH FAMILIES 2,970 620 1,940 1,420 1,756 PARENTS CANETAKERS 1,065 219 659 534 677 TOTAL WHKMHFTMH FAMILIES 2,970 620 1,940 1,420 1,756 PARENTS CANETAKERS 1,065 219 659 534 677 TOTAL WHKMHFTMH FAMILIES 2,970 620 1,940 1,420 1,756 PARENTS CANETAKERS 1,065 219 659 534 677 TOTAL WHKMHFTMH FAMILIES 2,970 620 1,940 1,420 1,756 PARENTS CANETAKERS 1,065 219 659 534 677 TOTAL WHKMHFTMH FAMILIES 2,970 620 1,940 1,420 1,756 PARENTS CANETAKERS 1,065 219 659 534 677 TOTAL WHKMHFTMH FAMILIES 2,970 620 1,940 1,420 1,756 PARENTS CANETAKERS 1,065 219 659 534 677 TOTAL WHKMHFTMH FAMILIES 2,970 620 1,940 1,420 1,756 PARENTS CANETAKERS 1,065 219 659 534 677 TOTAL WHKMHFTMH FAMILIES 2,970 620 1,940 1,420 1,756 PARENTS CANETAKERS 1,065 219 659 534 677 TOTAL WHKMHFTMH FAMILIES 2,970 620 1,940 1,420 1,756 PARENTS CANETAKERS 1,065 219 659 534 677 TOTAL WHKMHFTMH PARENTS CANETAKERS 1,065 219 659 534 677 TOTAL WHKMHFTMH PARENTS CANETAKERS 1,065 219 659 534 677 TOTAL WHKMHFTMH PARENTS CANETAKERS 1,065 219 659 534 677 TOTAL WHKMHFTMH PARENTS CANETAKERS 1,065 219 659 534 677 TOTAL WHKMHFTMH PARENTS CANETAKERS 1,065 219 659 534 677 TOTAL WHKMHFTMH PARENTS CANETAKERS 1,065 219 659 534 677 TOTAL WHKMHFTMH PARENTS CANETAKERS 1,065 219 659 534 6						
APPLICATIONS APPROVED APPLICATIONS REJECTED APPLICATIONS REJECTED APPLICATIONS WITHDRAWN 2						
APPLICATIONS REJECTED 2 0 1 1 0 2 3 APPLICATIONS REJECTED 2 1 1 3 0 0 2 APPLICATIONS PENDING 11 1 3 0 0 2 APPLICATIONS PENDING 11 1 2 9 8 3 3 4 APPLICATIONS PENDING 11 2 9 8 3 3 4 APPLICATIONS PENDING 11 2 9 8 3 3 4 APPLICATIONS PENDING 11 2 9 8 3 3 4 APPLICATIONS PENDING 11 2 9 8 3 3 4 APPLICATIONS PENDING 11 2 9 8 3 3 4 APPLICATIONS PENDING 11 2 9 8 3 3 4 APPLICATIONS PENDING 11 1 2 9 8 3 3 4 APPLICATIONS PENDING 11 1 1 1 1 1 1 1 1 1 1 1 1 1 1 1 1 1						4
APPLICATIONS WITHDRAWN APPLICATIONS PINDING 11 2 9 3 3 4 4 5 6 6 6 6 158 140 156 164 17 1 1 1 1 1 1 1 1 1 1 1 1 1 1 1 1 1 1						
APPLICATIONS PENDING 11 2 9 3 4 4						
MO HEALTHNET FOR KIDS						
NON-CHIP POVERTY CHILDREN 3,134 783 2,157 1,700 1,919 CHIP NO COST CHILDREN 10 0 13 8 9 9 9 111 111 111	APPLICATIONS PENDING	11	2	9	3	4
CHIP NO COST CHILDREN 10 0 13 6 8 CHIP PREMIUM CHILDREN 187 7T 243 111 111 111 111 111 111 111 111 111 11	MO HEALTHNET FOR KIDS					
CHIP NO COST CHILDREN 10 0 13 8 9 CHIP PREMIUM CHILDREN 187 71 243 111 111 111 111 111 111 11	NON-CHIP POVERTY CHILDREN	3.134	753	2.157	1.700	1.919
CHIP PREMIUM CHILDREN				,		9
MO HEALTHNET FOR FAMILIES PARENTS/CARETAKERS 1,085 219 659 534 67C CHILDREN 2,141 378 1,170 958 1,152 TRANSITIONAL MO HEALTHNET PARENTS/CARETAKERS 0 0 0 0 0 0 0 0 0 0 0 0 0 0 0 0 0 0 0						111
PARENTS/CARETAKERS 1,065 219 659 534 670 CHILDREN 2,141 378 1,170 956 1,152 TRANSITIONAL MO HEALTHNET		.57	7.1	240		
CHILDREN 2,141 378 1,170 956 1,152 TRANSITIONAL MO HEALTHNET	MO HEALTHNET FOR FAMILIES					
TRANSITIONAL MO HEALTHNET PARENTS/CARETAKERS 0 0 0 0 0 0 0 0 0 0 0 0 0 0 0 0 0 0 0	PARENTS/CARETAKERS	1,065	219	659	534	670
PARENTS/CARETAKERS 0 0 0 0 0 0 0 0 0 0 0 0 0 0 0 0 0 0 0	CHILDREN	2,141	378	1,170	956	1,152
PARENTS/CARETAKERS 0 0 0 0 0 0 0 0 0 0 0 0 0 0 0 0 0 0 0						
CHILDREN 0 0 0 0 0 0 0 0 0 0 0 0 0 0 0 0 0 0 0			_			_
TOTAL MHK/MHF/TMH FAMILIES 2,979 620 1,949 1,420 1,756 PARENTS/CARETAKERS 1,065 219 659 534 670 CHILDREN 5,472 1,202 3,583 2,775 3,191 NEWBORNS CHILDREN 459 95 311 235 315 MPW MO HEALTHNET FOR PREG WOMEN 262 60 158 140 152 EXTENDED WOMEN'S HEALTH 252 48 189 145 164 UWHS PERSONS 409 110 257 182 224 SHOW ME HEALTHY BABIES PERSONS 5 0 2 0 1 ***PEFOR KIDS 0 0 0 0 0 0 0 0 0 0 0 0 0						0
FAMILIES 2,979 620 1,949 1,420 1,756 1,756 219 659 534 670 670 670 670 670 670 670 670 670 670 670 670 670 670 670 670 670 670 670 670 670 670 670 670 670 670 670 670 670 670 670 670 670 670 670 670 670 670 670 670 670 670 670 670 670 670 670 670 670 670 670 670 670 670 670 670 670 670 670 670 670 670 670 670 670 670 670 670 670 670 670 670 670 670 670 670 670 670 670 670 670 670 670 670 670 670 670 670 670 670 670 670 670 670 670 670 670 670 670 670 670 670 670 670 670 670 670 670 670 670 670 670 670 670 670 670 670 670 670 670 670 670 670 670 670 670 670 670 670 670 670 670 670 670 670 670 670 670 670 670 670 670 670 670 670 670 670 670 670 670 670 670 670 670 670 670 670 670 670 670 670 670 670 670 670 670 670 670 670 670 670 670 670 670 670 670 670 670 670 670 670 670 670 670 670 670 670 670 670 670 670 670 670 670 670 670 670 670 670 670 670 670 670 670 670 670 670 670 670 670 670 670 670 670 670 670 670 670 670 670 670 670 670 670 670 670 670 670 670 670 670 670 670 670 670 670 670 670 670 670 670 670 670 670 670 670 670 670 670 670 670 670 670 670 670 670 670 670 670 670 670 670 670 670 670 670 670 670 670 670 670 670 670 670 670 670 670 670 670 670 670 670 670 670 670 670 670 670 670 670 670 670 670 670 670 670 670 670 670 670 670 670 670 670 670 670 670 670 670 670 670 670 670 670 670 670 670 670 670 670 670 670 670 670 670 670 670 670 6	CHILDREN	0	0	0	0	0
FAMILIES 2,979 620 1,949 1,420 1,756 1,756 219 659 534 670 670 670 670 670 670 670 670 670 670 670 670 670 670 670 670 670 670 670 670 670 670 670 670 670 670 670 670 670 670 670 670 670 670 670 670 670 670 670 670 670 670 670 670 670 670 670 670 670 670 670 670 670 670 670 670 670 670 670 670 670 670 670 670 670 670 670 670 670 670 670 670 670 670 670 670 670 670 670 670 670 670 670 670 670 670 670 670 670 670 670 670 670 670 670 670 670 670 670 670 670 670 670 670 670 670 670 670 670 670 670 670 670 670 670 670 670 670 670 670 670 670 670 670 670 670 670 670 670 670 670 670 670 670 670 670 670 670 670 670 670 670 670 670 670 670 670 670 670 670 670 670 670 670 670 670 670 670 670 670 670 670 670 670 670 670 670 670 670 670 670 670 670 670 670 670 670 670 670 670 670 670 670 670 670 670 670 670 670 670 670 670 670 670 670 670 670 670 670 670 670 670 670 670 670 670 670 670 670 670 670 670 670 670 670 670 670 670 670 670 670 670 670 670 670 670 670 670 670 670 670 670 670 670 670 670 670 670 670 670 670 670 670 670 670 670 670 670 670 670 670 670 670 670 670 670 670 670 670 670 670 670 670 670 670 670 670 670 670 670 670 670 670 670 670 670 670 670 670 670 670 670 670 670 670 670 670 670 670 670 670 670 670 670 670 670 670 670 670 670 670 670 670 670 670 670 670 670 670 670 670 670 670 670 670 670 670 670 670 670 670 670 670 670 670 670 670 670 6	TOTAL MHK/MHF/TMH					
PARENTS/CARETAKERS 1,065 219 659 534 677 CHILDREN 5,472 1,202 3,583 2,776 3,191 NEWBORNS CHILDREN 459 95 311 236 315 MPW MO HEALTHNET FOR PREG WOMEN 262 60 158 140 152 EXTENDED WOMEN'S HEALTH 252 48 189 145 164 UWHS PERSONS 409 110 257 182 224 SHOW ME HEALTHY BABIES PERSONS 5 0 2 0 11 **** BCCT PERSONS 14 8 7 13 21 PRESUMPTIVE ELIGIBILITY PERSONS 0 0 0 0 0 0 0 ***********************		2 070	620	1 0/10	1 //20	1 756
CHILDREN 5,472 1,202 3,583 2,775 3,191		·			·	·
NEWBORNS CHILDREN 459 95 311 235 315 MPW MO HEALTHNET FOR PREG WOMEN 262 60 158 140 152 EXTENDED WOMEN'S HEALTH 252 48 189 146 164 164 164 164 165 164 165 166 166 167 178 182 224 188 189 146 189 146 189 146 189 146 189 189 189 189 189 189 189 189 189 189		·				
CHILDREN		2, =	.,			2,121
MPW MO HEALTHNET FOR PREG WOMEN 262 60 158 140 152 EXTENDED WOMEN'S HEALTH 252 48 189 145 164 UWHS PERSONS 409 110 257 182 224 SHOW ME HEALTHY BABIES PERSONS 5 0 2 0 11 **** BCCT PERSONS 14 8 7 13 21 PRESUMPTIVE ELIGIBILITY PERSONS 0 0 0 0 0 0 0 0 0 0 0 0 0 0 0 0 0 0 0	NEWBORNS					
MO HEALTHNET FOR PREG WOMEN 262 60 158 140 152 EXTENDED WOMEN'S HEALTH 252 48 189 145 164 164 164 165 165 165 165 165 165 165 165 165 165	CHILDREN	459	95	311	235	315
MO HEALTHNET FOR PREG WOMEN 262 60 158 140 152 EXTENDED WOMEN'S HEALTH 252 48 189 145 164 164 164 165 165 165 165 165 165 165 165 165 165						
EXTENDED WOMEN'S HEALTH 252 48 189 145 164 UWHS PERSONS 409 110 257 182 224 SHOW ME HEALTHY BABIES PERSONS 5 0 2 0 1 **** BCCT PERSONS 14 8 7 13 21 PRESUMPTIVE ELIGIBILITY PERSONS 0 0 0 0 0 0 0 0 **** PE FOR KIDS 0 0 0 0 0 0 0 0 0 0 0 0 0 0 0 0 0 0 0						
UWHS PERSONS 409 110 257 182 224 SHOW ME HEALTHY BABIES PERSONS 5 0 2 0 11 *** BCCT PERSONS 14 8 7 13 21 PRESUMPTIVE ELIGIBILITY PERSONS 0 0 0 0 0 0 0 0 0 0 0 0 0 0 0 0 0 0 0						
PERSONS	EXTENDED WOMEN'S HEALTH	252	48	189	145	164
PERSONS	UWHS					
SHOW ME HEALTHY BABIES		409	110	257	182	224
PERSONS 5 0 2 0 1 *** BCCT PERSONS 14 8 7 13 21 PRESUMPTIVE ELIGIBILITY PERSONS 0 0 0 0 0 0 0 0 0 0 0 0 0 0 0 0 0 0 0 0 0 0 0 0 0 0 0 0 0 0 0 0 0 0 0 0 0 0 0 0 0 0 0 0 0 0 0 0 0 0 0 0 0 0 0 0 0 0 0 0 0 0 0 0 0 0 0 0 0 0 0 0 0 0 0 0 0 0 0 0 0 0 0 0 0 0 <td>i Endone</td> <td>403</td> <td>110</td> <td>257</td> <td>102</td> <td>227</td>	i Endone	403	110	257	102	227
*** BCCT PERSONS 14 8 7 13 21 PRESUMPTIVE ELIGIBILITY PERSONS 0 0 0 0 0 0 0 0 **** PE FOR KIDS 0 0 0 0 0 0 0 0 **** MHCC APPLICATIONS RECEIVED 0 0 0 8 0 0 0 APPLICATIONS REJECTED 0 0 0 0 0 0 0 0 0 APPLICATIONS PENDING 0 0 0 0 0 0 0 0 0 0 0 0 0 0 0 0 0 0 0	SHOW ME HEALTHY BABIES					
PERSONS 14 8 7 13 21 PRESUMPTIVE ELIGIBILITY PERSONS 0 0 0 0 0 0 0 **** PE FOR KIDS 0 0 0 0 0 0 0 0 0 0 0 0 0 0 0 0 0 0 0 0 0 0 0 0 0 0 0 0 0 0 0 0 0 0 0 0 0 0 0 0 0 0 0 0 0 0 0 0 0 0 0 0 0 0 0 0 0 0 0 0 0 0 0 0 0 0 0 0 0 0 0 0 0 0 0 0 0 0 0 0 0 0 0 0 0 0 0	PERSONS	5	0	2	0	1
PERSONS 14 8 7 13 21 PRESUMPTIVE ELIGIBILITY PERSONS 0 0 0 0 0 0 0 **** PE FOR KIDS 0 0 0 0 0 0 0 0 0 0 0 0 0 0 0 0 0 0 0 0 0 0 0 0 0 0 0 0 0 0 0 0 0 0 0 0 0 0 0 0 0 0 0 0 0 0 0 0 0 0 0 0 0 0 0 0 0 0 0 0 0 0 0 0 0 0 0 0 0 0 0 0 0 0 0 0 0 0 0 0 0 0 0 0 0 0 0						
PRESUMPTIVE ELIGIBILITY PERSONS 0 0 0 0 0 0 0 0 0 0 0 0 0 0 0 0 0 0 0				_		0.4
*** PE FOR KIDS 0 0 0 0 0 0 0 0 0 0 0 0 0 0 0 0 0 0 0						
**** MHCC APPLICATIONS RECEIVED O APPLICATIONS APPROVED APPLICATIONS REJECTED O APPLICATIONS PENDING O APPLICATIONS RECEIVED O O O O O O O O O O O O O	PRESUMPTIVE ELIGIBILITY PERSONS	0	0	0	0	0
APPLICATIONS RECEIVED 0 0 8 0 0 0 0 0 0 0 0 0 0 0 0 0 0 0 0	*** PE FOR KIDS	0	0	0	0	0
APPLICATIONS RECEIVED 0 0 8 0 0 0 0 0 0 0 0 0 0 0 0 0 0 0 0	*** MUCC					
APPLICATIONS APPROVED 0 0 0 8 0 0 0 0 0 0 0 0 0 0 0 0 0 0 0		0	0	0	0	0
APPLICATIONS REJECTED 0 0 0 0 0 0 0 0 0 0 0 0 0 0 0 0 0 0 0	<u> </u>					
APPLICATIONS PENDING 0 0 0 0 0 0 0 0 0 0 0 0 0 0 0 0 0 0 0 0 0 0 0 0 0 0 0 0 0 0 0 0 0 0 0 0 0 0 0 0 0 0 0 0 0 0 0 0 0 0 0 0 0 0 0 0 0 0 0 0 0 0 0 0 0 0 0 0 0 0 0 0 0 0 0 0 0 0 0 0 0 0 0 0 0 0 0 0 0 0 0 0 0 0 0 0 0 0 0 0 0 0 0 0 0						
PERSONS 8 0 9 23 3 **** REFUGEE APPLICATIONS RECEIVED 0 0 0 0 0 0	<u> </u>					_
*** REFUGEE APPLICATIONS RECEIVED 0 0 0 0 0 0 0 0						
APPLICATIONS RECEIVED 0 0 0 0	FENOUNO	8	0	9	23	3
APPLICATIONS RECEIVED 0 0 0 0	*** REFUGEE					
		0	0	n	0	0
	APPLICATIONS APPROVED	0	0	0	0	

	SE	SE	SE	SE	SE
	SCOTT	SHANNON	STODDARD	TEXAS	SE WASHINGTON
*** REFUGEE (CONTINUED)	33311	OT II WHO I'V	010007110	127010	WACHINGTON
APPLICATIONS REJECTED	0	0	0	0	0
APPLICATIONS PENDING	0	0		0	0
CASES	0	0	0	0	0
PERSONS	0	0	0	0	0
TOTAL PAYMENTS	\$0	\$0	\$0	\$0	\$0
*** SSI ONLY					
PERSONS	3	0	0	0	3
*** SSI-SP					
PERSONS	0	0	0	0	0
TOTAL PAYMENTS	\$0	\$0	\$0	\$0	\$0
*** SP ONLY					
PERSONS	0	0	0	0	1
TOTAL PAYMENTS	\$0	\$0	\$0	\$0	\$28
*** MHABD					
APPLICATIONS RECEIVED	118	25	87	67	59
APPLICATIONS APPROVED	50	10	37	30	29
APPLICATIONS REJECTED	59	15	43	31	42
APPLICATIONS PENDING	179	45	128	90	104
BLIND PENSION					
PERSONS	31	4	18	11	21
PAYMENTS	\$22,568	\$2,912	\$13,104	\$8,008	\$15,288
SUPPLEMENTAL AID TO THE BLIND					
PERSONS	11	3	6	3	8
PAYMENTS	\$6,885	\$1,885	\$3,714	\$1,761	\$5,215
SPENDDOWN					
PERSONS	235	46	195	106	139
NON-SPENDDOWN					
PERSONS	2,012	483	1,396	987	1,530
TICKET-TO-WORK					
NON-PREMIUM PERSONS	1	0	3	2	1
PREMIUM PERSONS	21	1	3	3	3
NURSING CARE					
TOTAL PERSONS	82	13	84	25	35
RCF-II	81	0	66	23	31
RCF-I	1	13	17	2	3
SNF-ICF	0	0	1	0	1
TOTAL PAYMENTS RCF-II	\$27,858	\$2,678	\$26,254	\$8,278	\$11,512
RCF-II RCF-I	\$27,652	\$0 \$0	\$22,522	\$7,866	\$10,552
	\$0 \$306	\$0 \$3.678	\$230	\$0	\$342
SNF-ICF	\$206	\$2,678	\$3,502	\$412	\$618
QMB					
PERSONS	162	20	405	4.44	444
I LIGUINO	162	38	135	141	111
SLMB					
	00.4	70	045	400	400
PERSONS	294	73	215	192	166
VENDOR					
VENDOR DEDSONS	405	70	050	404	000
PERSONS	465	76	356	164	220

	SE	SE	SW	SW	SW
	WAYNE	WRIGHT	BARRY	BARTON	BATES
*** FAMILY MO HEALTHNET NON-FFM					
APPLICATIONS RECEIVED	26	32	54	13	
APPLICATIONS APPROVED	12	8	17	9	
APPLICATIONS REJECTED	5	2	9	2	
APPLICATIONS WITHDRAWN	11	10	10		
APPLICATIONS PENDING	26	38	73	15	23
*** FAMILY MO HEALTHNET FFM					
APPLICATIONS RECEIVED	2	2	0	0	3
APPLICATIONS APPROVED	0	0	2	0	
APPLICATIONS REJECTED	1	0			
APPLICATIONS WITHDRAWN	2	1	0		
APPLICATIONS PENDING	3	7	9		
ALL FLICATIONS I FINDING	3		9	0	,
MO HEALTHNET FOR KIDS					
NON-CHIP POVERTY CHILDREN	1,064	1,768	2,946	950	971
CHIP NO COST CHILDREN	11	7	11	8	4
CHIP PREMIUM CHILDREN	80	170	137	76	90
MO HEALTHNET FOR FAMILIES					
PARENTS/CARETAKERS	307	503	696	237	284
CHILDREN	526	902	1,350	411	517
TRANSITIONAL MO HEALTHNET					
PARENTS/CARETAKERS	0	0	0	0	0
CHILDREN	0	0	0		
CHILDREN	0	0	0	0	0
TOTAL MHK/MHF/TMH					
FAMILIES	914	1,443	2,262	737	827
PARENTS/CARETAKERS	307	503	696	237	284
CHILDREN	1,681	2,847	4,444	1,445	1,582
NEWBORNS					
CHILDREN	176	234	389	105	129
MPW					
MO HEALTHNET FOR PREG WOMEN	71	111	170	F.2	60
EXTENDED WOMEN'S HEALTH	96	144	178 224		
EXTENDED WOMEN'S HEALTH	90	139	224	52	84
UWHS					
PERSONS	127	195	240	87	94
				-	-
SHOW ME HEALTHY BABIES					
PERSONS	2	1	30	4	2
*** DOCT					
*** BCCT			44	0	0
PERSONS PRESUMPTIVE ELIGIBILITY PERSONS	<u>3</u>	0	11 0	0	2
TREGOIN TIVE ELIGIBLETT TERGOING	0	<u> </u>	0	0	0
*** PE FOR KIDS	0	6	8	0	2
*** MHCC					
APPLICATIONS RECEIVED	0	5	0	0	0
APPLICATIONS APPROVED	0	4	0	_	
APPLICATIONS REJECTED	0	0			
APPLICATIONS RESECTED APPLICATIONS PENDING	0	0			
PERSONS	0	2	0		
	0	2	0	3	22
*** REFUGEE					
APPLICATIONS RECEIVED	0	0	0	0	0
APPLICATIONS APPROVED	0	0	0		

	05	25	0111	0147	0147
	SE WAYNE	SE WRIGHT	SW BARRY	SW BARTON	SW BATES
*** REFUGEE (CONTINUED)	WATNE	WRIGHT	DARKI	BARTON	BATES
APPLICATIONS REJECTED	0	0	0	0	0
APPLICATIONS PENDING	0	0	0	0	0
CASES	0	0	1	0	0
PERSONS	0	0	1	0	0
TOTAL PAYMENTS	\$0	\$0	\$136	\$0	\$0
	Ţ,	Ψ0	ψ.00	ΨÜ	Ψ
*** SSI ONLY					
PERSONS	0	5	1	0	1
*** SSI-SP					
PERSONS	1	1	0	0	0
TOTAL PAYMENTS	\$5	\$14	\$0	\$0	\$0
	• •	*	* -	**	• •
*** SP ONLY					
PERSONS	0	0	0	0	1
TOTAL PAYMENTS	\$0	\$0	\$0	\$0	\$55
*** MHABD	+				
APPLICATIONS RECEIVED	39	54	78	23	30
APPLICATIONS APPROVED	12	20	50	11	15
APPLICATIONS REJECTED	20	20	40	14	17
APPLICATIONS PENDING	66	86	121	45	36
ALL FIGURES LINGUIS	00	00	121	43	30
BLIND PENSION					
PERSONS	16	8	18	4	13
PAYMENTS	\$11,648	\$5,824	\$13,104	\$2,912	\$9,464
SUPPLEMENTAL AID TO THE BLIND					
PERSONS	6	9	8	4	2
PAYMENTS	\$4,252	\$6,217	\$5,339	\$2,100	\$1,338
SPENDDOWN					
PERSONS	123	101	129	46	57
NON-SPENDDOWN					
PERSONS	868	981	1,238	391	493
TICKET-TO-WORK					
NON-PREMIUM PERSONS	1	1	0	0	0
PREMIUM PERSONS	2	2	3	1	3
			-		
NURSING CARE					
TOTAL PERSONS	15	11	56	12	10
RCF-II	10	11	38	2	1
RCF-I	5	0	18	10	9
SNF-ICF	0	0	0	0	0
TOTAL PAYMENTS	\$4,350	\$3,762	\$16,622	\$2,744	\$2,196
RCF-II	\$3,320	\$3,762	\$12,996	\$684	\$342
RCF-I	\$0	\$0	\$0	\$0	\$0
SNF-ICF	\$1,030	\$0	\$3,626	\$2,060	\$1,854
QMB					
PERSONS	69	126	140	40	66
	09	120	140	40	00
SLMB					
PERSONS	104	183	238	78	90
VENDO					
VENDOR DEDSONS	450	470	400	400	400
PERSONS	153	176	198	108	128

BENTON CAMDEN CEDAR CHRISTIAN	DADE 5
APPLICATIONS RECEIVED 21 37 19 99 APPLICATIONS REJECTED 7 19 5 36 APPLICATIONS REJECTED 3 111 3 9 APPLICATIONS WITHDRAWN 5 15 7 24 APPLICATIONS WITHDRAWN 6 15 7 24 APPLICATIONS PENDING 30 54 24 127 *** FAMILY MO HEALTHNET FFM APPLICATIONS REJECTED 0 2 0 2 APPLICATIONS REJECTED 0 3 4 1 2 0 2 APPLICATIONS REJECTED 0 3 0 7 APPLICATIONS REJECTED 0 3 0 7 APPLICATIONS REJECTED 0 3 0 7 APPLICATIONS WITHDRAWN 1 3 1 4 4 APPLICATIONS WITHDRAWN 1 3 1 4 4 APPLICATIONS WITHDRAWN 1 3 1 1 4 APPLICATIONS PENDING 4 6 1 12 *** MO HEALTHNET FOR KIDS NON-CHIP POVERTY CHILDREN 1,147 2,654 1,123 5,118 CHIP NO COST CHILDREN 1 1 13 8 19 CHIP NO COST CHILDREN 95 271 74 549 *** MO HEALTHNET FOR FAMILIES PARENTS/CARETAKERS 333 654 298 1,167 CHILDREN 570 1,099 487 1,941 *** TRANSITIONAL MO HEALTHNET PARENTS/CARETAKERS 0 0 0 0 0 C CHILDREN 0 0 0 0 0 T *** TOTAL MHK/MHF/TMH 5	3
APPLICATIONS APPROVED 7 19 5 36 APPLICATIONS REJECTED 3 111 3 9 APPLICATIONS WITHDRAWN 5 15 7 24 APPLICATIONS WITHDRAWN 5 15 7 24 APPLICATIONS PENDING 30 54 24 127 ***FAMILY MO HEALTNET FFM APPLICATIONS RECEIVED 3 4 1 2 2 APPLICATIONS RECEIVED 0 2 2 0 2 APPLICATIONS APPROVED 0 2 0 2 APPLICATIONS WITHDRAWN 1 3 1 4 APPLICATIONS WITHDRAWN 1 3 1 4 APPLICATIONS WITHDRAWN 1 1 3 1 4 APPLICATIONS WITHDRAWN 1 1 3 1 1 4 APPLICATIONS WITHDRAWN 1 1 3 1 1 4 APPLICATIONS WITHDRAWN 1 1 3 1 1 4 APPLICATIONS WITHDRAWN 1 1 3 8 1 19 CHIP POVERTY CHILDREN 1,147 2,654 1,123 5,118 CHIP NO COST CHILDREN 1 1 13 8 19 CHIP PREMIUM CHILDREN 95 271 74 549 ***MO HEALTHNET FOR FAMILIES PARENTS/CARETAKERS 333 654 298 1,167 CHILDREN 570 1,099 487 1,941 ***TRANSITIONAL MO HEALTHNET PARENTS/CARETAKERS 0 0 0 0 0 CHILDREN 0 0 0 0 0 CHILDREN 0 0 0 0 0 CHILDREN 0 0 0 0 0 ***TOTAL MHK/MHF/TMH FAMILES 986 2,155 888 4,036 PARENTS/CARETAKERS 333 654 298 1,167 CHILDREN 1,813 4,037 1,692 7,627 ***NEWBORNS 155 307 166 603 ***MPW MO HEALTHNET FOR PREG WOMEN 74 149 66 351	3
APPLICATIONS REJECTED 3 111 3 9 APPLICATIONS WITHDRAWN 5 15 7 24 APPLICATIONS PENDING 30 54 24 127 ****FAMILY MO HEALTHNET FFM 4 1 2 APPLICATIONS RECEIVED 3 4 1 2 APPLICATIONS APPROVED 0 2 0 2 APPLICATIONS REJECTED 0 3 0 7 APPLICATIONS REJECTED 0 3 1 4 1 2 APPLICATIONS REJECTED 0 3 1 4 1 1 2 APPLICATIONS PENDING 1 3 1 4 4 1 1 2 APPLICATIONS PENDING 1 3 1 1 4 1 1 1 1 1 1 1 1 1 1 1 1 1 1 1	
APPLICATIONS WITHDRAWN 5 15 7 24 APPLICATIONS PENDING 30 54 24 127 ****FAMILY MO HEALTHNET FFM APPLICATIONS RECEIVED 3 4 1 1 2 APPLICATIONS RECEIVED 0 2 0 2 APPLICATIONS REJECTED 0 3 0 7 APPLICATIONS WITHDRAWN 1 3 1 4 APPLICATIONS WITHDRAWN 1 3 1 4 APPLICATIONS WITHDRAWN 1 3 1 4 APPLICATIONS PENDING 4 6 1 122 ****MO HEALTHNET FOR KIDS NON-CHIP POVERTY CHILDREN 1,147 2,654 1,123 5,118 CHIP NO COST CHILDREN 1 13 8 19 CHIP PREMIUM CHILDREN 95 271 74 549 ****MO HEALTHNET FOR FAMILIES PARENTS/CARETAKERS 333 654 298 1,167 CHILDREN 570 1,099 487 1,941 ****TRANSITIONAL MO HEALTHNET PARENTS/CARETAKERS 0 0 0 0 0 CHILDREN 0 0 0 0 0 CHILDREN 0 0 0 0 0 ***TOTAL MHK/MHF/TMH FAMILIES PARENTS/CARETAKERS 1,813 4,037 1,692 7,627 ****NEWBORNS CHILDREN 155 307 166 603 ***MPW MO HEALTHNET FOR PREG WOMEN 74 149 66 351	
APPLICATIONS PENDING *** FAMILY MO HEALTHNET FFM APPLICATIONS RECEIVED APPLICATIONS RECEIVED APPLICATIONS REPROVED APPLICATIONS APPROVED APPLICATIONS SELECTED APPLICATIONS WITHDRAWN APPLICATIONS PENDING APPLICATIONS WITHDRAWN APPLICATIONS PENDING APPLICATIONS PENDING APPLICATIONS WITHDRAWN APPLICATIONS PENDING APPL	1
*** FAMILY MO HEALTHNET FFM APPLICATIONS RECEIVED APPLICATIONS RECEIVED APPLICATIONS REJECTED O APPLICATIONS REJECTED O APPLICATIONS REJECTED O APPLICATIONS PERDING APPLICATIONS PENDING APPLICATIONS APPLICATIONS PENDING APPLICATIONS APPLICATI	1
APPLICATIONS RECEIVED 3 4 1 1 2 APPLICATIONS APPROVED 0 2 0 2 APPLICATIONS APPROVED 0 2 0 2 APPLICATIONS REJECTED 0 3 0 7 APPLICATIONS WITHDRAWN 1 3 1 4 APPLICATIONS PENDING 4 6 1 12 MO HEALTHNET FOR KIDS NON-CHIP POVERTY CHILDREN 1,147 2,654 1,123 5,118 CHIP NO COST CHILDREN 1 13 8 19 CHIP PREMIUM CHILDREN 95 271 74 549 MO HEALTHNET FOR FAMILIES PARENTS/CARETAKERS 333 654 298 1,167 CHILDREN 570 1,099 487 1,941 TRANSITIONAL MO HEALTHNET PARENTS/CARETAKERS 0 0 0 0 0 CHILDREN 0 0 0 0 0 CHILDREN 0 0 0 0 0 TOTAL MHK/MHF/TMH FAMILIES 986 2,155 858 4,036 PARENTS/CARETAKERS 333 654 298 1,167 CHILDREN 1,813 4,037 1,692 7,627 NEWBORNS CHILDREN 155 307 166 603 MPW MO HEALTHNET FOR PREG WOMEN 74 149 66 351	9
APPLICATIONS RECEIVED 3 4 1 1 2 APPLICATIONS APPROVED 0 2 0 2 APPLICATIONS APPROVED 0 2 0 2 APPLICATIONS REJECTED 0 3 0 7 APPLICATIONS WITHDRAWN 1 3 1 4 APPLICATIONS PENDING 4 6 1 12 MO HEALTHNET FOR KIDS NON-CHIP POVERTY CHILDREN 1,147 2,654 1,123 5,118 CHIP NO COST CHILDREN 1 13 8 19 CHIP PREMIUM CHILDREN 95 271 74 549 MO HEALTHNET FOR FAMILIES PARENTS/CARETAKERS 333 654 298 1,167 CHILDREN 570 1,099 487 1,941 TRANSITIONAL MO HEALTHNET PARENTS/CARETAKERS 0 0 0 0 0 CHILDREN 0 0 0 0 0 CHILDREN 0 0 0 0 0 TOTAL MHK/MHF/TMH FAMILIES 986 2,155 858 4,036 PARENTS/CARETAKERS 333 654 298 1,167 CHILDREN 1,813 4,037 1,692 7,627 NEWBORNS CHILDREN 155 307 166 603 MPW MO HEALTHNET FOR PREG WOMEN 74 149 66 351	
APPLICATIONS APPROVED 0 2 0 2 APPLICATIONS REJECTED 0 3 0 7 APPLICATIONS REJECTED 0 3 0 7 APPLICATIONS WITHDRAWN 1 3 1 4 APPLICATIONS PENDING 4 6 1 122 MO HEALTHNET FOR KIDS	
APPLICATIONS REJECTED 0 3 0 7 APPLICATIONS WITHDRAWN 1 3 1 4 APPLICATIONS PENDING 4 6 1 12 MO HEALTHNET FOR KIDS 1 1 12 5,118 MON-CHIP POVERTY CHILDREN 1,147 2,654 1,123 5,118 CHIP NO COST CHILDREN 1 13 8 19 CHIP PREMIUM CHILDREN 95 271 74 549 MO HEALTHNET FOR FAMILIES 98 1,167 1,167 CHILDREN 570 1,099 487 1,941 TRANSITIONAL MO HEALTHNET 9 0 0 0 CHILDREN 0 0 0 0 0 CHILDREN 0 0 0 0 0 0 TOTAL MHK/MHF/TMH 986 2,155 858 4,036 4,036 4,037 1,692 7,627 NEWBORNS 1,813 4,037 1,692 7,627 7	C
APPLICATIONS WITHDRAWN 1 3 1 4 APPLICATIONS PENDING 4 6 1 1 12 MO HEALTHNET FOR KIDS NON-CHIP POVERTY CHILDREN 1,147 2,654 1,123 5,118 CHIP NO COST CHILDREN 1 13 8 19 CHIP PREMIUM CHILDREN 95 271 74 549 MO HEALTHNET FOR FAMILIES PARENTS/CARETAKERS 333 654 298 1,167 CHILDREN 570 1,099 487 1,941 TRANSITIONAL MO HEALTHNET PARENTS/CARETAKERS 0 0 0 0 0 0 CHILDREN 0 0 0 0 0 CHILDREN 0 0 0 0 0 TOTAL MHK/MHF/TMH FAMILIES 986 2,155 858 4,036 PARENTS/CARETAKERS 333 654 298 1,167 CHILDREN 1,813 4,037 1,692 7,627 NEWBORNS CHILDREN 1,813 4,037 166 603 MPW MO HEALTHNET FOR PREG WOMEN 74 149 66 351	C
APPLICATIONS PENDING	C
MO HEALTHNET FOR KIDS	C
NON-CHIP POVERTY CHILDREN	1
NON-CHIP POVERTY CHILDREN	
CHIP NO COST CHILDREN	583
CHIP PREMIUM CHILDREN 95 271 74 549	
MO HEALTHNET FOR FAMILIES	46
PARENTS/CARETAKERS 333 654 298 1,167 CHILDREN 570 1,099 487 1,941 TRANSITIONAL MO HEALTHNET PARENTS/CARETAKERS 0 0 0 0 CHILDREN 0 0 0 0 TOTAL MHK/MHF/TMH 0 0 0 0 FAMILIES 986 2,155 858 4,036 PARENTS/CARETAKERS 333 654 298 1,167 CHILDREN 1,813 4,037 1,692 7,627 NEWBORNS 0 0 0 0 0 0 MPW 0 0 0 0 0 0 0 0 0 0 0 0 0 0 0 0 0 0 0 0 0 0 0 0 0 0 0 0 0 0 0 0 0 0 0 0 0 <td< td=""><td>40</td></td<>	40
CHILDREN 570 1,099 487 1,941 TRANSITIONAL MO HEALTHNET 0 0 0 0 PARENTS/CARETAKERS 0 0 0 0 CHILDREN 0 0 0 0 TOTAL MHK/MHF/TMH 0 0 0 0 FAMILIES 986 2,155 858 4,036 PARENTS/CARETAKERS 333 654 298 1,167 CHILDREN 1,813 4,037 1,692 7,627 NEWBORNS 0 0 0 0 0 CHILDREN 155 307 166 603 MPW 0 0 0 0 0 MO HEALTHNET FOR PREG WOMEN 74 149 66 351	
TRANSITIONAL MO HEALTHNET PARENTS/CARETAKERS 0 0 0 0 0 0 0 0 0 0 0 0 0 0 0 0 0 0 0 0 0 0 0 0 0 0 0 0 0 0 0 0 0 0 0 0 0 0 0 0 0 0 0 0 0 0 0 0 0 0 0 0 0 0 0 0 0 0 0 0 0 0 0 0 0 0 0 0 0 0 0 0 0 0 0 0 0 0 0 0 0 0 0 0 0 0 0 0 0 0 0 0 0 0 0 0 0 0 1 0 0	130
PARENTS/CARETAKERS 0 0 0 0 0 CHILDREN 0 0 0 0 0 0 TOTAL MHK/MHF/TMH FAMILIES 986 2,155 858 4,036 PARENTS/CARETAKERS 333 654 298 1,167 CHILDREN 1,813 4,037 1,692 7,627 NEWBORNS CHILDREN 155 307 166 603 MPW MO HEALTHNET FOR PREG WOMEN 74 149 66 351	222
PARENTS/CARETAKERS 0 0 0 0 0 CHILDREN 0 0 0 0 0 0 TOTAL MHK/MHF/TMH FAMILIES 986 2,155 858 4,036 PARENTS/CARETAKERS 333 654 298 1,167 CHILDREN 1,813 4,037 1,692 7,627 NEWBORNS CHILDREN 155 307 166 603 MPW MO HEALTHNET FOR PREG WOMEN 74 149 66 351	
CHILDREN 0 0 0 0 TOTAL MHK/MHF/TMH 86 2,155 858 4,036 PARENTS/CARETAKERS 333 654 298 1,167 CHILDREN 1,813 4,037 1,692 7,627 NEWBORNS CHILDREN 155 307 166 603 MPW MO HEALTHNET FOR PREG WOMEN 74 149 66 351	
TOTAL MHK/MHF/TMH FAMILIES 986 2,155 858 4,036 PARENTS/CARETAKERS 333 654 298 1,167 CHILDREN 1,813 4,037 1,692 7,627 NEWBORNS CHILDREN 155 307 166 603 MPW MO HEALTHNET FOR PREG WOMEN 74 149 66 351	<u>C</u>
FAMILIES 986 2,155 858 4,036 PARENTS/CARETAKERS 333 654 298 1,167 CHILDREN 1,813 4,037 1,692 7,627 NEWBORNS CHILDREN 155 307 166 603 MPW MO HEALTHNET FOR PREG WOMEN 74 149 66 351	С
PARENTS/CARETAKERS 333 654 298 1,167 CHILDREN 1,813 4,037 1,692 7,627 NEWBORNS CHILDREN 155 307 166 603 MPW MO HEALTHNET FOR PREG WOMEN 74 149 66 351	
CHILDREN 1,813 4,037 1,692 7,627 NEWBORNS CHILDREN 155 307 166 603 MPW MO HEALTHNET FOR PREG WOMEN 74 149 66 351	437
CHILDREN 1,813 4,037 1,692 7,627 NEWBORNS CHILDREN 155 307 166 603 MPW MO HEALTHNET FOR PREG WOMEN 74 149 66 351	130
CHILDREN 155 307 166 603 MPW MO HEALTHNET FOR PREG WOMEN 74 149 66 351	855
CHILDREN 155 307 166 603 MPW MO HEALTHNET FOR PREG WOMEN 74 149 66 351	
MPW MO HEALTHNET FOR PREG WOMEN 74 149 66 351	
MO HEALTHNET FOR PREG WOMEN 74 149 66 351	58
MO HEALTHNET FOR PREG WOMEN 74 149 66 351	
	33
	35
UWHS	
PERSONS 116 264 98 555	46
OUGW ME LIEAU TILVED ADIED	
SHOW ME HEALTHY BABIES	
PERSONS 0 9 1 19	С
*** BCCT	
PERSONS 6 19 2 16	2
PRESUMPTIVE ELIGIBILITY PERSONS 0 0 2	C
*** PE FOR KIDS 0 4 0 3	C
*** MHCC	
APPLICATIONS RECEIVED 0 0 1	2
APPLICATIONS APPROVED 0 0 1	2
APPLICATIONS REJECTED 0 0 0	
APPLICATIONS REJECTED 0 0 0 0 0	
PERSONS 0 4 1 16	3
0 4 1 10	
*** REFUGEE	
APPLICATIONS RECEIVED 1 0 0	C
APPLICATIONS APPROVED 1 0 0	

	0)4/	0111	0111	0111	0147
	SW	SW	SW	SW	SW
*** REFUGEE (CONTINUED)	BENTON	CAMDEN	CEDAR	CHRISTIAN	DADE
APPLICATIONS REJECTED	0	0	0	0	0
APPLICATIONS PENDING	0	0	0	0	0
CASES	1	0	0	0	0
PERSONS	2	0	0	0	0
TOTAL PAYMENTS	\$234	\$0	\$0	\$0	\$0
TOTALTATMENTO	Ψ204	ΨΟ	ΨΟ	ΨΟ	φυ
*** SSI ONLY					
PERSONS	0	1	2	1	0
. English	Ü				Ü
*** SSI-SP					
PERSONS	0	0	0	0	0
TOTAL PAYMENTS	\$0	\$0	\$0	\$0	\$0
TOTALTATIMENTO	ΨΟ	ΨΟ	ΨΟ	ΨΟ	ΨΟ
*** SP ONLY					
PERSONS	0	0	0	0	0
TOTAL PAYMENTS	\$0	\$0	\$0	\$0	\$0
	ΨΟ	ΨΟ	ΨΟ	ΨΟ	ΨΟ
*** MHABD					
APPLICATIONS RECEIVED	65	54	37	114	15
APPLICATIONS APPROVED	39	29	17	51	6
APPLICATIONS REJECTED	29	28	11	51	10
APPLICATIONS PENDING	86	95	64	174	33
AFF LICATIONS FENDING	00	95	04	174	33
BLIND PENSION					
PERSONS	17	10	6	28	2
PAYMENTS	\$12,376	\$7,280	\$4,368	\$20,384	\$1,456
ATMENTO	\$12,370	Ψ1,200	ψ4,300	Ψ20,304	ψ1,430
SUPPLEMENTAL AID TO THE BLIND					
PERSONS	6	5	3	5	0
PAYMENTS	\$4,082	\$2,691	\$1,577	\$3,272	\$0
1 7 TTME I TTO	ψ+,002	Ψ2,001	Ψ1,077	ΨΟ,ΣΙΖ	ΨΟ
SPENDDOWN					
PERSONS	83	116	58	148	20
. Enterne		110		1 10	20
NON-SPENDDOWN					
PERSONS	745	940	572	1,284	226
		0.0	0.2	.,=0.	
TICKET-TO-WORK					
NON-PREMIUM PERSONS	0	2	0	0	0
PREMIUM PERSONS	2	9	4	7	1
	_		-	-	
NURSING CARE					
TOTAL PERSONS	37	10	39	201	0
RCF-II	30	5	1	174	0
RCF-I	7	5	38	21	0
SNF-ICF	0	0	0	6	0
TOTAL PAYMENTS	\$11,388	\$2,701	\$8,116	\$65,969	\$0
RCF-II	\$9,946	\$1,671	\$288	\$59,189	\$0
RCF-I	\$0	\$0	\$0	\$2,454	\$0
SNF-ICF	\$1,442	\$1,030	\$7,828	\$4,326	\$0
-	Ψ., 112	\$.,300	ψ.,320	ų .,320	Ψο
QMB					
PERSONS	117	125	72	157	35
		120	12	131	30
SLMB					
PERSONS	174	197	127	316	51
2 2 2	.,,	131	121	310	31
VENDOR					
PERSONS	176	154	123	205	54
	170	134	123	200	34

	SW	SW	SW	SW	SW
	DALLAS	DOUGLAS	GREENE	HENRY	HICKORY
*** FAMILY MO HEALTHNET NON-FFM					
APPLICATIONS RECEIVED	30	17	366	37	14
APPLICATIONS APPROVED	8	4	132	10	7
APPLICATIONS REJECTED	1	1	50	5	1
APPLICATIONS WITHDRAWN	7	6	138	12	6
APPLICATIONS PENDING	46	21	454	42	9
*** FAMILY MO HEALTHNET FFM					
APPLICATIONS RECEIVED	1	1	46	4	1
APPLICATIONS APPROVED	2	0	17	1	1
APPLICATIONS REJECTED	3	2	25	4	1
APPLICATIONS WITHDRAWN	0	1	21	0	1
APPLICATIONS PENDING	3	2	63	9	0
MO HEALTHNET FOR KIDS					
NON-CHIP POVERTY CHILDREN	1,136	1,132	16,768	1,454	585
CHIP NO COST CHILDREN	3	7	67	14	9
CHIP PREMIUM CHILDREN	145	109	1,283	120	48
MO HEALTHNET FOR FAMILIES					
PARENTS/CARETAKERS	338	291	4,592	398	171
CHILDREN	557	522	8,006	703	276
TRANSITIONAL MO HEALTHNET					
PARENTS/CARETAKERS	0	0	0	0	0
CHILDREN	0	0	0	0	0
TOTAL MHK/MHF/TMH					
FAMILIES	976	900	14,107	1,228	486
PARENTS/CARETAKERS	338	291	4,592	398	171
CHILDREN	1,841	1,770	26,124	2,291	918
NEWBORNS					
CHILDREN	151	148	2,531	200	75
MPW					
MO HEALTHNET FOR PREG WOMEN	77	82	1,323	80	44
EXTENDED WOMEN'S HEALTH	88	118	1,609	108	48
UWHS					
PERSONS	107	115	2,205	174	59
SHOW ME HEALTHY BABIES					
PERSONS	0	0	71	1	0
*** 0.007					
*** BCCT	_	_		_	
PERSONS	5	5	214	2	0
PRESUMPTIVE ELIGIBILITY PERSONS	1	0	4	0	0
*** PE FOR KIDS	4	0	00	0	4
PE FOR RIDS	ı	0	23	0	4
*** MHCC					
APPLICATIONS RECEIVED	0	0	0	1	0
APPLICATIONS RECEIVED APPLICATIONS APPROVED					
	0	0		1	0
APPLICATIONS REJECTED	0	0		0	0
APPLICATIONS PENDING	0	0		0	0
PERSONS	0	1	43	5	0
*** PEELICEE					
*** REFUGEE	<u> </u>		_	_	-
APPLICATIONS RECEIVED	0	0		0	0
APPLICATIONS APPROVED	0	0	0	0	0

	SW	SW	SW	SW	SW
	DALLAS	DOUGLAS	GREENE	HENRY	HICKORY
*** REFUGEE (CONTINUED)	DALLAS	DOUGLAG	GREENE	TILINIXT	THOROICE
APPLICATIONS REJECTED	0	0	0	0	0
APPLICATIONS PENDING	0	0	0	0	0
CASES	0	0	5	0	0
PERSONS	0	0	6	0	0
TOTAL PAYMENTS	\$0	\$0	\$272	\$0	\$0
TOTALTATIVILINIS	φυ	φυ	Φ212	φυ	ΨΟ
*** SSI ONLY					
PERSONS	1	0	9	0	0
		· ·	Ü	Ü	,
*** SSI-SP					
PERSONS	0	1	5	0	0
TOTAL PAYMENTS	\$0	\$60	\$266	\$0	\$0
TOTALTATMENTO	ΨΟ	φου	Ψ200	ΨΟ	ΨΟ
*** SP ONLY					
PERSONS	0	0	0	0	0
TOTAL PAYMENTS	\$0	\$0	\$0	\$0	\$0
	φυ	φυ	φυ	φυ	ΨΟ
*** MHABD					
APPLICATIONS RECEIVED	44	28	652	76	32
APPLICATIONS RECEIVED APPLICATIONS APPROVED	22		285	30	13
APPLICATIONS REJECTED	28	22	311	35	14
APPLICATIONS REJECTED APPLICATIONS PENDING	70				52
APPLICATIONS PENDING	70	40	918	91	52
BLIND PENSION					
PERSONS	4	4	404	45	2
PAYMENTS	\$2,912	4 ************************************	121	15 \$10,920	0 4 0 4
PATIMENTS	\$2,912	\$2,912	\$88,088	\$10,920	\$2,184
SUPPLEMENTAL AID TO THE BLIND					
		4	50	0	4
PERSONS	6	1	56	2	1
PAYMENTS	\$3,741	\$728	\$34,073	\$1,300	\$67
CDENDDOWN					
SPENDDOWN	00	7.1	000	00	
PERSONS	60	71	808	82	53
NON SPENDROWN					
NON-SPENDDOWN	700	500	0.000	040	200
PERSONS	702	599	8,080	913	368
TICKET-TO-WORK					
	0		40	0	0
NON-PREMIUM PERSONS PREMIUM PERSONS	0	<u> </u>	12	0	0
PREIMIUM PERSONS	2	<u> </u>	68	8	0
NURSING CARE					
	0.4	40	0.40	50	
TOTAL PERSONS RCF-II	24 1	12 12	249	52 44	1
			220		0
RCF-I	23	0	27	8	1
SNF-ICF	0	0	£00.070	0	0
TOTAL PAYMENTS	\$4,863	\$4,104	\$80,078	\$16,021	\$206
RCF-II	\$342	\$4,104	\$74,196	\$14,373	\$0
RCF-I	\$0 \$4.534	\$0	\$684 \$5.109	\$0 \$1,648	\$0 \$206
SNF-ICF	\$4,521	\$0	\$5,198	\$1,648	\$206
OMP					
QMB	A -	<u></u>	<u> </u>	==	
PERSONS	90	74	845	78	49
OLMD.					
SLMB					
PERSONS	136	120	1,177	162	83
VENDOR					
VENDOR				,	
PERSONS	144	90	1,530	173	63

	SW	SW	SW	SW	SW
	JASPER	LACLEDE	LAWRENCE	MCDONALD	MILLER
*** FAMILY MO HEALTHNET NON-FFM					
APPLICATIONS RECEIVED	204	63	40	60	23
APPLICATIONS APPROVED	95	24	23	34	8
APPLICATIONS REJECTED	30	9	7	9	4
APPLICATIONS WITHDRAWN	47	17	19	12	7
APPLICATIONS PENDING	249	75	52	64	43
*** FAMILY MO HEALTHNET FFM					
APPLICATIONS RECEIVED	12	2	5	6	3
APPLICATIONS APPROVED	5	2	4	0	
APPLICATIONS REJECTED	9	1	3	6	
APPLICATIONS WITHDRAWN	4	5	1	0	
APPLICATIONS PENDING	19	7	8	6	
A T Elektriene i Endine	10	,			,
MO HEALTHNET FOR KIDS					
NON-CHIP POVERTY CHILDREN	9,289	2,941	3,051	2,239	1,841
CHIP NO COST CHILDREN	26	14	12	5	13
CHIP PREMIUM CHILDREN	521	271	176	109	163
		_ <i>r</i> .		.00	.00
MO HEALTHNET FOR FAMILIES					
PARENTS/CARETAKERS	2,292	793	782	515	486
CHILDREN	4,515	1,333	1,455	1,076	847
TRANSITIONAL MO HEALTHNET					
PARENTS/CARETAKERS	0	0	0	0	0
CHILDREN	0	0	0	0	0
TOTAL MHK/MHF/TMH					
FAMILIES	7,576	2,414	2,378	1,679	1,568
PARENTS/CARETAKERS	2,292	793	782	515	486
CHILDREN	14,351	4,559	4,694	3,429	2,864
NEWBORNS				0.15	250
CHILDREN	1,413	506	441	315	256
BAIDVA/					
MPW	207	004	200	440	440
MO HEALTHNET FOR PREG WOMEN EXTENDED WOMEN'S HEALTH	607	221	206		
EXTENDED WOMEN'S REALTH	824	287	263	172	140
UWHS					
PERSONS	935	271	244	135	187
LICONO	933	211	244	133	107
SHOW ME HEALTHY BABIES					
PERSONS	132	3	15	35	2
					_
*** BCCT					
PERSONS	46	9	11	5	7
PRESUMPTIVE ELIGIBILITY PERSONS	0	1	2	1	0
*** PE FOR KIDS	8	3	1	17	1
*** MHCC					
APPLICATIONS RECEIVED	0	0	0	0	1
APPLICATIONS APPROVED	0	0	0	0	1
APPLICATIONS REJECTED	0	0	0	0	0
APPLICATIONS PENDING	0	0	0	0	0
PERSONS	18	1	35	8	3
*** REFUGEE					
APPLICATIONS RECEIVED	0	0	0	0	
APPLICATIONS APPROVED	0	0	0	0	0

	SW	SW	SW	SW	SW
	JASPER	LACLEDE	LAWRENCE	MCDONALD	MILLER
*** REFUGEE (CONTINUED)		-			
APPLICATIONS REJECTED	0	0	0	0	0
APPLICATIONS PENDING	0	0	0	0	0
CASES	0	0	0	1	0
PERSONS	0	0	0	1	0
TOTAL PAYMENTS	\$0	\$0	\$0	\$136	\$0
*** SSI ONLY					
PERSONS			0	0	
PERSONS	0	0	0	0	0
*** SSI-SP					
PERSONS	0	0	0	0	0
TOTAL PAYMENTS	\$0	\$0	\$0	\$0	\$0
*** CD ONLY					
*** SP ONLY PERSONS	0	0	0	0	0
TOTAL PAYMENTS	\$0	\$0	\$0	\$0	\$0
TOTALTATMENTO	ΨΟ	ΨΟ	φυ	ΨΟ	Ψ0
*** MHABD					
APPLICATIONS RECEIVED	302	92	87	49	58
APPLICATIONS APPROVED	125	50	38	22	34
APPLICATIONS REJECTED	152	51	56	31	36
APPLICATIONS PENDING	443	138	126	78	92
DI IND DENOISH					
BLIND PENSION				_	
PERSONS	56	21	13	8	10
PAYMENTS	\$40,040	\$15,288	\$9,464	\$5,824	\$7,280
SUPPLEMENTAL AID TO THE BLIND					
PERSONS	19	10	2	5	5
PAYMENTS	\$9,709	\$4,204	\$1,313	\$3,386	\$2,799
SPENDDOWN					
PERSONS	455	125	148	67	80
NON-SPENDDOWN					
PERSONS	3,738	1,415	1,146	683	810
TICKET-TO-WORK					
NON-PREMIUM PERSONS	5	2	0	0	1
PREMIUM PERSONS	28	3	3	3	6
NURSING CARE					
TOTAL PERSONS	106	71	33	2	6
RCF-II	74	38	31	2	2
RCF-I	32	31	2	0	4
SNF-ICF	0	2	0	0	0
TOTAL PAYMENTS	\$30,745	\$19,906	\$10,917	\$684	\$1,263
RCF-II	\$24,183	\$12,932	\$10,505	\$684	\$439
RCF-I	\$0	\$588	\$0	\$0	\$0
SNF-ICF	\$6,562	\$6,386	\$412	\$0	\$824
OMB.					
QMB PERSONS	363	172	146	80	107
LICONO	303	172	146	80	107
SLMB					
PERSONS	590	247	249	127	182
VENDOR					
PERSONS	559	207	210	105	230

	SW	SW	SW	SW	SW
	MORGAN	NEWTON	OZARK	POLK	ST CLAIR
*** FAMILY MO HEALTHNET NON-FFM					
APPLICATIONS RECEIVED	29	104	14	25	11
APPLICATIONS APPROVED	12	42	3	9	8
APPLICATIONS REJECTED	4	13	1	5	1
APPLICATIONS WITHDRAWN	15	29	3	9	7
APPLICATIONS PENDING	32	101	16	35	15
*** FAMILY MO HEALTHNET FFM					
APPLICATIONS RECEIVED	1	9	4	1	0
APPLICATIONS APPROVED	1	4	0		
APPLICATIONS REJECTED	0	5	2		2
APPLICATIONS WITHDRAWN	2	2	0		0
APPLICATIONS PENDING	1	17	6	2	0
MO HEALTHNET FOR KIDS					
NON-CHIP POVERTY CHILDREN	1,480	4,257	918	2.162	592
CHIP NO COST CHILDREN	4	23	3	9	4
CHIP PREMIUM CHILDREN	149	289	80		
OTHER TREMINENT OF HEBITETY	140	200		100	
MO HEALTHNET FOR FAMILIES					
PARENTS/CARETAKERS	392	916	203	569	202
CHILDREN	706	1,886	373	1,025	298
TRANSITIONAL MO HEALTHNET					
PARENTS/CARETAKERS	0	0	0		0
CHILDREN	0	0	0	0	0
TOTAL MHK/MHF/TMH					
FAMILIES	1,200	3,286	738	1,701	492
PARENTS/CARETAKERS	392	916	203	569	202
CHILDREN	2,339	6,455	1,374	3,385	933
OTHEBREIN	2,000	0,400	1,074	3,303	333
NEWBORNS					
CHILDREN	184	595	92	301	88
MPW					
MO HEALTHNET FOR PREG WOMEN	99	288	42	137	37
EXTENDED WOMEN'S HEALTH	93	348	66	179	44
UWHS					
PERSONS	153	411	105	209	52
I ENGONG	133	411	103	209	52
SHOW ME HEALTHY BABIES					
PERSONS	1	52	0	6	1
*** BCCT					
PERSONS	4	14	5	7	5
PRESUMPTIVE ELIGIBILITY PERSONS	0	0	0	1	0
*** PE FOR KIDS	0	2	2	4	0
FE FOR RIDS	0	2	2	1	0
*** MHCC					
APPLICATIONS RECEIVED	0	0	0	0	0
APPLICATIONS APPROVED	0	0	0	0	0
APPLICATIONS REJECTED	0	0			
APPLICATIONS PENDING	0	0			
PERSONS	1	6	0		0
*** REFUGEE					
APPLICATIONS RECEIVED	0	0	0	0	
APPLICATIONS APPROVED	0	0	0	0	0

	014/	0)4/	014/	0)4/	0)4/
	SW MORGAN	SW NEWTON	SW OZARK	SW POLK	SW ST CLAIR
*** REFUGEE (CONTINUED)	WORGAN	NEWTON	OZAKK	FOLK	31 CLAIR
APPLICATIONS REJECTED	0	0	0	0	0
APPLICATIONS PENDING	0	0	0	0	0
CASES	0	0	0	0	0
PERSONS	0	0	0	0	0
TOTAL PAYMENTS	\$0	\$0	\$0	\$0	\$0
	Ų,	Ψ0	40	Ψ.	Ψ0
*** SSI ONLY					
PERSONS	0	1	0	0	0
*** SSI-SP					
PERSONS	0	0	0	2	0
TOTAL PAYMENTS	\$0	\$0	\$0	\$203	\$0
	* -	•	* -	•	• •
*** SP ONLY					
PERSONS	0	0	0	0	0
TOTAL PAYMENTS	\$0	\$0	\$0	\$0	\$0
*** MHABD					
APPLICATIONS RECEIVED	48	126	28	71	26
APPLICATIONS APPROVED	24	53	15	32	10
APPLICATIONS REJECTED	28	72	11	34	8
APPLICATIONS PENDING	67	160	42	101	40
ALL FIGATIONS LENDING	07	100	42	101	40
BLIND PENSION					
PERSONS	15	27	7	9	10
PAYMENTS	\$10,920	\$19,656	\$5,096	\$6,552	\$7,280
SUPPLEMENTAL AID TO THE BLIND					
PERSONS	4	9	4	4	3
PAYMENTS	\$2,555	\$5,779	\$2,313	\$2,295	\$2,184
SPENDDOWN					
PERSONS	77	166	25	128	24
NON-SPENDDOWN					
PERSONS	850	1,417	385	1,033	406
TICKET-TO-WORK					
NON-PREMIUM PERSONS	2	1	0	0	0
PREMIUM PERSONS	7	12	0	5	0
			-	-	
NURSING CARE					
TOTAL PERSONS	23	40	7	124	1
RCF-II	17	27	5	109	1
RCF-I	6	13	2	15	0
SNF-ICF	0	0	0	0	0
TOTAL PAYMENTS	\$7,050	\$11,862	\$2,122	\$39,753	\$342
RCF-II	\$5,814	\$9,184	\$1,710	\$36,663	\$342
RCF-I	\$0	\$0	\$0	\$0	\$0
SNF-ICF	\$1,236	\$2,678	\$412	\$3,090	\$0
QMB					
PERSONS	114	160	57	123	49
	114	100	37	123	49
SLMB					
PERSONS	142	304	83	171	83
VENDO					
VENDOR DEDSONS	400	200	440	005	00
PERSONS	163	360	110	265	62

	SW	SW	SW	SW	KC
	STONE	TANEY	VERNON	WEBSTER	ANDREW
*** FAMILY MO HEALTHNET NON-FFM					
APPLICATIONS RECEIVED	39	119	21	45	15
APPLICATIONS APPROVED	15	38	9	22	11
APPLICATIONS REJECTED	5	21	3	8	2
APPLICATIONS WITHDRAWN	12	38	9	18	4
APPLICATIONS PENDING	46	136	31	54	15
*** FAMILY MO HEALTHNET FFM					
APPLICATIONS RECEIVED	2	8		6	
APPLICATIONS APPROVED	0	1			
APPLICATIONS REJECTED	0	4		4	
APPLICATIONS WITHDRAWN	4	6		3	
APPLICATIONS PENDING	7	19	2	8	4
MO HEALTHNET FOR KIDS					
NON-CHIP POVERTY CHILDREN	1,794	4,434	1,437	2,722	640
CHIP NO COST CHILDREN	1,794	4,434	1,437	10	5
CHIP PREMIUM CHILDREN	164	376	137	195	
OTHER PREMION OF HEDIVEN	104	3/6	137	195	52
MO HEALTHNET FOR FAMILIES					
PARENTS/CARETAKERS	485	987	358	651	189
CHILDREN	793	1,646	698	1,155	359
		.,0.0	300	1,100	300
TRANSITIONAL MO HEALTHNET					
PARENTS/CARETAKERS	0	0	0	0	0
CHILDREN	0	0			0
TOTAL MHK/MHF/TMH					
FAMILIES	1,460	3,512	1,181	2,082	583
PARENTS/CARETAKERS	485	987	358	651	189
CHILDREN	2,759	6,477	2,277	4,082	1,056
NEWBORNS					
CHILDREN	231	588	227	353	106
MPW					
MO HEALTHNET FOR PREG WOMEN	119	312			60
EXTENDED WOMEN'S HEALTH	141	378	115	236	61
UWHS					
PERSONS	159	446	130	247	63
CHOW ME HEALTHY DADIES					
PERSONS	2	22	4		4
PERSONS	3	32	1	6	1
*** BCCT					
PERSONS	7	27	6	8	2
PRESUMPTIVE ELIGIBILITY PERSONS	0	0		0	
TREGOMETIVE ELIGIBLETT TERCOTO	Ü	0			0
*** PE FOR KIDS	0	3	0	8	0
			,	,	,
*** MHCC					
APPLICATIONS RECEIVED	0	0	0	0	0
APPLICATIONS APPROVED	0	0	0	0	0
APPLICATIONS REJECTED	0	0			0
APPLICATIONS PENDING	0	0			
PERSONS	1	19			2
*** REFUGEE					
APPLICATIONS RECEIVED	0	0	0	0	0
APPLICATIONS APPROVED	0	0	0	0	0

	011/	0144	0111	0147	1/0
	SW STONE	SW TANEY	SW VERNON	SW WEBSTER	KC ANDREW
*** REFUGEE (CONTINUED)	STONE	TAINET	VERNON	WEDSIER	ANDREW
APPLICATIONS REJECTED	0	0	0	0	0
APPLICATIONS PENDING	0	0	0	0	0
CASES	0	0	0	0	0
PERSONS	0	0	0	0	0
TOTAL PAYMENTS	\$0	\$0	\$0	\$0	\$0
TO THE TATIMENTS	ΨΟ	ΨΟ	ΨΟ	ΨΟ	ΨΟ
*** SSI ONLY					
PERSONS	1	0	0	1	0
*** SSI-SP					
PERSONS	0	0	0	0	0
TOTAL PAYMENTS	\$0	\$0	\$0	\$0	\$0
*** CD ONLY					
*** SP ONLY PERSONS	0	0	0	0	0
TOTAL PAYMENTS	0 \$0	\$0	0 \$0	0 \$0	0 \$0
	Ψ	Ψ	Ψ0	Ψ0	Ψ0
*** MHABD					
APPLICATIONS RECEIVED	51	141	51	76	24
APPLICATIONS APPROVED	21	71	30	22	9
APPLICATIONS REJECTED	26	71	20	40	12
APPLICATIONS PENDING	77	185	84	116	35
BLIND PENSION					
PERSONS	11	29	9	10	4
PAYMENTS	\$8,008	\$21,112	\$6,552	\$7,280	\$2,912
	φο,σσο	Ψ21,112	ψ0,002	ψ1, <u>200</u>	ΨΣ,012
SUPPLEMENTAL AID TO THE BLIND					
PERSONS	1	7	2	7	1
PAYMENTS	\$728	\$4,606	\$920	\$2,795	\$630
SPENDDOWN					
PERSONS	76	133	97	120	27
FERSONS	76	133	97	120	21
NON-SPENDDOWN					
PERSONS	696	1,534	822	905	255
TICKET-TO-WORK					
NON-PREMIUM PERSONS	0	1	0	0	0
PREMIUM PERSONS	2	13	9	1	0
	-				
NURSING CARE					
TOTAL PERSONS	30	39	48	34	1
RCF-II	3	8	39	24	1
RCF-I	27	31	9	9	0
SNF-ICF	0	0	0	1	0
TOTAL PAYMENTS	\$6,588	\$9,000	\$15,023	\$10,228	\$342
RCF-II	\$1,026	\$2,736	\$13,300	\$8,032	\$342
RCF-I	\$0	\$0	\$0	\$342	\$0
SNF-ICF	\$5,562	\$6,264	\$1,723	\$1,854	\$0
QMB					
PERSONS	102	210	79	139	28
SLMB					
PERSONS	162	309	114	208	43
VENDOR					
PERSONS	174	266	185	161	120
. =::55::5	174	200	100	101	120

#** FAMILY MO HEALTHNET NON-FFM APPLICATIONS RECEIVED 99 187 12 APPLICATIONS REJECTED 19 44 4 APPLICATIONS WITHDRAWN 32 69 4 APPLICATIONS PENDING 127 223 10 **** FAMILY MO HEALTHNET FFM APPLICATIONS RECEIVED 12 37 0 APPLICATIONS RECEIVED 12 37 0 APPLICATIONS APPROVED 2 13 0 APPLICATIONS REJECTED 7 36 0 APPLICATIONS WITHDRAWN 5 14 0	934 319 155 279 1,059 70 28 69 47 151	PLATTE 84 26 11 26 99 12 7
APPLICATIONS RECEIVED 99 187 12 APPLICATIONS APPROVED 43 82 4 APPLICATIONS REJECTED 19 44 4 APPLICATIONS WITHDRAWN 32 69 4 APPLICATIONS PENDING 127 223 10 **** FAMILY MO HEALTHNET FFM APPLICATIONS RECEIVED 12 37 0 APPLICATIONS APPROVED 2 13 0 APPLICATIONS REJECTED 7 36 0	319 155 279 1,059 70 28 69 47	26 11 26 99
APPLICATIONS APPROVED 43 82 4 APPLICATIONS REJECTED 19 44 4 APPLICATIONS WITHDRAWN 32 69 4 APPLICATIONS PENDING 127 223 10 *** FAMILY MO HEALTHNET FFM APPLICATIONS RECEIVED 12 37 0 APPLICATIONS APPROVED 2 13 0 APPLICATIONS REJECTED 7 36 0	319 155 279 1,059 70 28 69 47	26 11 26 99
APPLICATIONS REJECTED 19 44 4 APPLICATIONS WITHDRAWN 32 69 4 APPLICATIONS PENDING 127 223 10 **** FAMILY MO HEALTHNET FFM APPLICATIONS RECEIVED 12 37 0 APPLICATIONS APPROVED 2 13 0 APPLICATIONS REJECTED 7 36 0	155 279 1,059 70 28 69 47	11 26 99
APPLICATIONS WITHDRAWN 32 69 4 APPLICATIONS PENDING 127 223 10 **** FAMILY MO HEALTHNET FFM APPLICATIONS RECEIVED 12 37 0 APPLICATIONS APPROVED 2 13 0 APPLICATIONS REJECTED 7 36 0	279 1,059 70 28 69 47	26 99 12
APPLICATIONS PENDING 127 223 10 **** FAMILY MO HEALTHNET FFM APPLICATIONS RECEIVED 12 37 0 APPLICATIONS APPROVED 2 13 0 APPLICATIONS REJECTED 7 36 0	70 28 69 47	99
**** FAMILY MO HEALTHNET FFM APPLICATIONS RECEIVED 12 37 0 APPLICATIONS APPROVED 2 13 0 APPLICATIONS REJECTED 7 36 0	70 28 69 47	12
APPLICATIONS RECEIVED 12 37 0 APPLICATIONS APPROVED 2 13 0 APPLICATIONS REJECTED 7 36 0	28 69 47	
APPLICATIONS RECEIVED 12 37 0 APPLICATIONS APPROVED 2 13 0 APPLICATIONS REJECTED 7 36 0	28 69 47	
APPLICATIONS APPROVED 2 13 0 APPLICATIONS REJECTED 7 36 0	28 69 47	
APPLICATIONS REJECTED 7 36 0	69 47	/ 1
	47	
TAPPLICATIONS WITHORAWN 1 51 1/11 "		8
	151	2
APPLICATIONS PENDING 23 58 1		15
MO HEALTHNET FOR KIDS		
	44,009	2,892
CHIP NO COST CHILDREN 16 51 1	203	15
CHIP PREMIUM CHILDREN 333 932 45	2,781	342
030 032 10	2,701	0.12
MO HEALTHNET FOR FAMILIES		
PARENTS/CARETAKERS 1,887 2,656 129	13,494	857
	29,703	1,535
TRANSITIONAL MO HEALTHNET		
PARENTS/CARETAKERS 0 0 0	0	0
CHILDREN 0 0	0	0
TOTAL MHK/MHF/TMH		
	39,143	2,638
	13,494	857
CHILDREN 9,824 15,450 708	76,696	4,784
NEWBORNS		
CHILDREN 1,059 1,271 65	6,762	433
1,039 1,271 03	0,702	433
MPW		
MO HEALTHNET FOR PREG WOMEN 421 662 18	2,793	186
EXTENDED WOMEN'S HEALTH 579 791 49	3,399	266
UWHS		
PERSONS 675 1,028 35	4,938	312
SHOW ME HEALTHY BABIES		
PERSONS 43 90 1	586	40
*** BCCT		
PERSONS 39 13 0	131	8
PRESUMPTIVE ELIGIBILITY PERSONS 1 0 0	8	0
*** PE FOR KIDS 3 11 2	39	2
FE FOR RIDS 3 11 2	39	
*** MHCC		
APPLICATIONS RECEIVED 4 3 0	30	1
APPLICATIONS APPROVED 4 2 0	25	1
APPLICATIONS REJECTED 0 0 0	4	0
APPLICATIONS PENDING 0 1 0	1	0
PERSONS 19 78 0	201	6
*** REFUGEE		
APPLICATIONS RECEIVED 0 3 0	12	0
APPLICATIONS APPROVED 0 1 0	12	0

TABLE 9 MO HEALTHNET ELIGIBILITY BY REGION AND COUNTY FOR MAY 2017

	KC	KC	KC	KC	KC
	BUCHANAN	CLAY	DE KALB	JACKSON	PLATTE
*** REFUGEE (CONTINUED)					
APPLICATIONS REJECTED	0	2	0	0	0
APPLICATIONS PENDING	0	0	0	0	0
CASES	17	18	0	110	2
PERSONS	17	21	0	115	2
TOTAL PAYMENTS	\$2,040	\$1,322	\$0	\$11,930	\$272
*** SSI ONLY					
PERSONS	1	0	0	10	0
	·				Ţ.
*** SSI-SP					
PERSONS	0	0	0	1	0
TOTAL PAYMENTS	\$0	\$0	\$0	\$82	\$0
*** SP ONLY					
PERSONS	0	0	0	2	0
TOTAL PAYMENTS	\$0	\$0	\$0	\$102	\$0
*** MHABD					
APPLICATIONS RECEIVED	214	312	15	1,446	88
APPLICATIONS RECEIVED APPLICATIONS APPROVED	101	145		1,446	38
APPLICATIONS APPROVED APPLICATIONS REJECTED			9		
APPLICATIONS REJECTED APPLICATIONS PENDING	117	144	_	674	39
APPLICATIONS PENDING	338	376	30	2,087	120
BLIND PENSION					
PERSONS	43	98	6	489	17
PAYMENTS	\$31,304	\$70,616	\$4,368	\$355,264	\$12,376
SUPPLEMENTAL AID TO THE BLIND					
	12	22	1	470	
PERSONS PAYMENTS			-	178	O #4 74.4
PATMENTS	\$6,761	\$14,625	\$728	\$107,181	\$1,714
SPENDDOWN					
PERSONS	317	478	35	1,936	108
NON-SPENDDOWN					
PERSONS	2,849	2,922	231	17,586	733
	·				
TICKET-TO-WORK					
NON-PREMIUM PERSONS	6	3	0	23	1
PREMIUM PERSONS	26	35	3	154	22
NURSING CARE					
TOTAL PERSONS	152	164	35	539	93
RCF-II	78	145	29	354	46
RCF-I	73	18	5	129	46
SNF-ICF	1	1	1	56	1
TOTAL PAYMENTS	\$37,106	\$53,143	\$11,236	\$161,040	\$23,995
RCF-II	\$23,967	\$49,286	\$9,864	\$113,977	\$14,501
RCF-I	\$202	\$342	\$342	\$22,632	\$292
SNF-ICF	\$12,937	\$3,515	\$1,030	\$24,431	\$9,202
OMP					
QMB PERSONS	261	326	32	1,721	86
	201	520	32	.,. 21	
SLMB					
PERSONS	420	525	47	2,499	125
VENDOR					
PERSONS	492	602	94	3,727	219
. =::00:10	792	302	54	5,121	213

TABLE 9 MO HEALTHNET ELIGIBILITY BY REGION AND COUNTY FOR MAY 2017

	0=1	2=1	2=1			
	STL FRANKLIN	STL JEFFERSON	STL ST CHARLES	STL ST LOUIS COUNTY	STL ST LOUIS CITY	UNKNOWN
*** FAMILY MO HEALTHNET NON-FFM	I KANKLIN	JEIT EKSON	31 CHARLES	31 20013 0001111	31 20013 C11 1	ONKNOWN
APPLICATIONS RECEIVED	101	221	188	761	307	126
APPLICATIONS APPROVED	37	73	75	280	162	3
APPLICATIONS REJECTED	13	43	31	78	27	20
APPLICATIONS WITHDRAWN	28	64	60	240	99	42
APPLICATIONS PENDING	114	266	246	863	319	142
*** FAMILY MO HEALTHNET FFM						
APPLICATIONS RECEIVED	9	19	42	81	27	774
APPLICATIONS APPROVED	2	13	15	34	11	5
APPLICATIONS REJECTED	10	20	34	94	18	492
APPLICATIONS WITHDRAWN	6	20	18	42	14	104
APPLICATIONS PENDING	20	38	53	158	51	970
MO HEALTHNET FOR KIDS						
NON-CHIP POVERTY CHILDREN	5,197	9,863	10,329	44,344	23,136	61
CHIP NO COST CHILDREN	25	45	61	183	41	0
CHIP PREMIUM CHILDREN	411	889	1,036	2,973	786	0
MO HEALTHNET FOR FAMILIES						
PARENTS/CARETAKERS	1,583	3,233	2,931	12,333	8,105	38
CHILDREN	2,694	5,340	5,252	25,274	18,011	40
TRANSITIONAL MO HEALTHNET						
PARENTS/CARETAKERS	0	0	0	0	0	0
CHILDREN	0	0	0		0	0
OTHEBREN	0	U	U		Ŭ	
TOTAL MHK/MHF/TMH						
FAMILIES	4,525	9,125	9,141	38,846	21,916	35
PARENTS/CARETAKERS	1,583	3,233	2,931	12,333	8,105	38
CHILDREN	8,327	16,137	16,678	72,774	41,974	101
NEWDORNS						
NEWBORNS CHILDREN	057	4.540	4 400	0.050	2.000	
CHILDREN	857	1,542	1,433	6,659	3,888	1
MPW						
MO HEALTHNET FOR PREG WOMEN	385	742	629	2.951	1,681	3
EXTENDED WOMEN'S HEALTH	471	884	864	3,739	1,997	8
UWHS						
PERSONS	554	1.336	1,232	7,036	4,604	9
LINGONG	554	1,330	1,232	7,030	4,004	9
SHOW ME HEALTHY BABIES						
PERSONS	9	23	97	389	218	0
*** BCCT						
PERSONS	34	32	44	317	190	0
PRESUMPTIVE ELIGIBILITY PERSONS	0	2	1	3	3	0
*** PE FOR KIDS	0	0	1	27	26	0
		0	'	21	20	
*** MHCC						
APPLICATIONS RECEIVED	1	3	3	19	5	0
APPLICATIONS APPROVED	1	3	3		4	0
APPLICATIONS REJECTED	0	0	0		0	0
APPLICATIONS PENDING	0	0	0	0	0	0
PERSONS	7	30	18	187	62	C
*** REFUGEE						
APPLICATIONS RECEIVED	0	0	0	15	5	C
APPLICATIONS APPROVED	0	0	0	15	4	O

TABLE 9 MO HEALTHNET ELIGIBILITY BY REGION AND COUNTY FOR MAY 2017

	0=1	2=1			0=1	
	STL	STL	STL	STL	STL	LINIKNIOWAL
*** REFUGEE (CONTINUED)	FRANKLIN	JEFFERSON	ST CHARLES	ST LOUIS COUNTY	ST LOUIS CITY	UNKNOWN
APPLICATIONS REJECTED	0	0	0	0	0	0
APPLICATIONS PENDING	0	0	0		1	0
CASES	0	0	0		82	0
PERSONS	0	0	0		92	0
TOTAL PAYMENTS	\$0	\$0	\$0		\$4,940	\$0
TOTALTATMENTO	ΨΟ	φυ	ΨΟ	Ψ2,002	ψ4,940	ΨΟ
*** SSI ONLY						
PERSONS	0	3	1	13	44	0
*** 001 00						
*** SSI-SP						
PERSONS	0	0	1	4	6	0
TOTAL PAYMENTS	\$0	\$0	\$110	\$153	\$146	\$0
*** SP ONLY						
PERSONS	0	0	0	0	1	0
TOTAL PAYMENTS	\$0	\$0	\$0	\$0	\$63	\$0
*** MHABD						
APPLICATIONS RECEIVED	195	301	265	1,485	1,177	0
APPLICATIONS APPROVED	85	154	114	814	762	0
APPLICATIONS REJECTED	88	164	151	715	472	0
APPLICATIONS PENDING	258	418	389	1,596	1,094	0
BLIND PENSION						
PERSONS	31	74	83	458	234	0
PAYMENTS	\$22,568	\$53,144	\$60,424	\$332,696	\$170,352	\$0
	Ψ22,000	φοσ,τττ	φου, 12 1	ψουΣ,σου	ψ170,00 <u>2</u>	Ψ
SUPPLEMENTAL AID TO THE BLIND						
PERSONS	10	22	23	152	87	0
PAYMENTS	\$5,056	\$13,429	\$12,447	\$91,544	\$51,382	\$0
SPENDDOWN						
PERSONS	258	530	561	2,390	1,527	0
NON-SPENDDOWN						
PERSONS	2,032	3,846	3,293	18,088	17,155	0
TICKET-TO-WORK						
NON-PREMIUM PERSONS	6	0	12	25	7	0
PREMIUM PERSONS	24	30	69	187	84	0
NURSING CARE						
TOTAL PERSONS	127	289	134	371	619	0
RCF-II	80	170	98	231	500	0
RCF-I	47	119	31	129	107	0
SNF-ICF	0	0	5	11	12	0
TOTAL PAYMENTS	\$36,787	\$79,838	\$40,326	\$105,668	\$190,777	\$0
RCF-II	\$27,112	\$56,734	\$32,316		\$166,042	\$0
RCF-I	\$0	\$0	\$1,906		\$4,104	\$0
SNF-ICF	\$9,675	\$23,104	\$6,104	\$23,093	\$20,631	\$0
QMB						
PERSONS	234	423	416	1,605	1,107	0
SLMB						
PERSONS	465	663	585	2,349	1,485	0
. 2.130110	400	003	363	2,349	1,400	0
VENDOR						
PERSONS	466	1,106	781	5,597	2,627	0
			-			

TABLE 10 FAMILY MO HEALTHNET APPLICATIONS - NON FFM MAY 2017

								DAYS FOR A	PPLICATION F	RESOLUTION		
		#	#	#	#	PERCENT	TOTAL	15 DAYS	16-30	OVER 30		AVERAGE
NW REGION	ATCHISON	RECEIVED 6	APPROVED 0	WITHDRAWN 2	REJECTED 1	REJECTED 33.3%	RESOLVED 3	OR LESS	DAYS 0	DAYS 2	30 DAYS 66.7%	DAYS 35
INVI KEGION	CALDWELL	11	3	3	2	25.0%	8	3	0	5		40
	CARROLL	12	3	5	1	11.1%	9	2	0	7	77.8%	71
	CASS	115	36	33	20	22.5%	89	34	13	42	47.2%	54
	CHARITON	7	3	3	3	33.3%	9	5	2	2	22.2%	22
	CLINTON	26	3	10	1	7.1%	14	9	0	5		28
	COOPER	23	7	5	2	14.3%	14	5	4	5		34
	DAVIESS	4	2	0	0	0.0%	2	0	0	2	100.0%	43
	GENTRY	4	1	4	0	0.0%	5	2	0	3	60.0%	43
	GRUNDY	13	9	5	1	6.7%	15	6	3	6	40.0%	115
	HARRISON	13	5	1	3	33.3%	9	2	3	4	44.4%	156
	HOLT	1	3	1	0	0.0%	4	1	0	3	75.0%	66
	JOHNSON	54	22	16	8	17.4%	46	21	5	20	43.5%	49
	LAFAYETTE	39	18	16	4	10.5%	38	12	6	20	52.6%	82
	LINN	14	4	5	1	10.0%	10	4	0	6	60.0%	39
	LIVINGSTON	12	8	6	1	6.7%	15	6	0	9	60.0%	91
	MERCER	0	0	0	0	0.0%	0	0	0	0	0.0,0	0
	NODAWAY	15	3	5	5	38.5%	13	5	3	5		39
	PETTIS	62	21	26	20	29.9%	67	28	13	26		32
	PUTNAM	7	0	1	2	66.7%	3	1	0	2	66.7%	33
	RAY	16	9	9	3	14.3%	21	3	4	14	66.7%	146
	SALINE	28	12	6	5	21.7%	23	8	4	11	47.8%	41
	SULLIVAN	7	2	3	2	28.6%	7	2	1	4	57.1%	58
	WORTH	5	1	2	0		3	2	0	1	33.3%	45
NE DECION	NW TOTAL	494	175	167	85	19.9%	427	162	61	204	47.8%	59
NE REGION	ADAIR	32	10	7	8	32.0%	25	7	3	15		84
	AUDRAIN	24	11	7	3		21	7	3	11	52.4%	74
	BOONE	143	48	32	16	16.7%	96	45	17	34	35.4%	52 44
	CALLAWAY CLARK	55 7	21 4	15 1	7	16.3%	43 5	19 4	11 0	13	30.2%	19
	COLE	74	29	28	6	0.0% 9.5%	63	27	5	31	20.0% 49.2%	61
	GASCONADE	15	3	3		40.0%	10	6	1	31		26
	HOWARD	14	4	3	3	30.0%	10	6	0	4	40.0%	36
	KNOX	2	2	1	0		3	1	2	0		20
	LEWIS	10	4	4	2	20.0%	10	4	2	4	40.0%	37
	LINCOLN	48	19	17	8	18.2%	44	22	5	17	38.6%	34
	MACON	12	3	4	3	30.0%	10	2	3	5		153
	MARION	35	12	9	1	4.5%	22	11	0	11	50.0%	114
	MONITEAU	19	7		0			9	1	2	16.7%	
	MONROE	5	0	2	1	33.3%	3	2	0	1	33.3%	32
	MONTGOMERY	13	5	5	1	9.1%	11	2	2	7		42
	OSAGE	12	5	2	0	0.0%	7	4	0	3	42.9%	23
	PIKE	18	13	6	3	13.6%	22	6	5	11	50.0%	35
	RALLS	8	2	2	2	33.3%	6	1	2	3	50.0%	35
	RANDOLPH	28	10	8	2	10.0%	20	11	1	8	40.0%	67
	SCHUYLER	7	5	1	0	0.0%	6	2	1	3	50.0%	45
	SCOTLAND	5	3	0	0		3	3	0	0		12
	SHELBY	10	5	1	1	14.3%	7	1	0	6		
	WARREN	27	10				23	8	4	11	47.8%	38
	NE TOTAL	623	235	168			482	210	68	204		54
SE REGION	BOLLINGER	13	9	1	2		12	6	1	5		91
	BUTLER	59	19	17	9		45	18	7	20		66
	CAPE GIRARDEAU	71	39	23			76	32	7	37		
	CARTER	7	1	3		20.0%	5	3	1	1	20.0%	98
	CRAWFORD	29	13	12	6		31	14	6	11	35.5%	31
	DENT	18	9	4			15	9	1	5		27
	DUNKLIN	59	20	12			41	17	8	16		50
	HOWELL	57	20	16			46	20	4	22		
	IRON	9	7	4		8.3%	12	4	2	6		
	MADISON	12	7	4		8.3%	12	4	1	7	58.3%	85
	MARIES	5	6	0	1	14.3%	7	1	2	4	57.1%	177

TABLE 10 FAMILY MO HEALTHNET APPLICATIONS - NON FFM MAY 2017

								DAYS FOR A	PPLICATION I	RESOLUTION		
		#	#	#	#	PERCENT	TOTAL	15 DAYS	16-30	OVER 30	% OVER	AVERAGE
OF DECION	MICCICCIDDI	RECEIVED		WITHDRAWN	REJECTED		RESOLVED	OR LESS	DAYS	DAYS	30 DAYS	DAYS
	MISSISSIPPI NEW MADRID	18 23	12 10	6 7	1	5.3% 5.6%	19 18	5 8	1	13 7	68.4% 38.9%	132 60
	OREGON	14	2	6	3		11	3	2	6		33
	PEMISCOT	34	10	9	5		24	11	5	8	.	28
	PERRY	22	9	8	4	19.0%	21	9	6			27
	PHELPS	54	24	19	7	14.0%	50	22	6		44.0%	66
	PULASKI	62	20	19	9		48	18	9	21	43.8%	37
	REYNOLDS	3	2	2	2	33.3%	6	4	0			33
	RIPLEY	18	6	4	2	16.7%	12	5	2	5	41.7%	66
	ST FRANCOIS	79	37	25	5	7.5%	67	32	7	28	41.8%	85
	STE GENEVIEVE	15	6	2	4	33.3%	12	6	2	4	33.3%	25
	SCOTT	59	20	21	5	10.9%	46	25	5	16	34.8%	42
	SHANNON	11	3	2	0	0.0%	5	3	0	2	40.0%	23
	STODDARD	38	22	14	3	7.7%	39	17	4	18	46.2%	79
	TEXAS	38	16	7	2	8.0%	25	9	5	11	44.0%	32
	WASHINGTON	36	14	5	3		22	11	2	9		61
	WAYNE	26	12	11	5	17.9%	28	10	5	13	.	49
	WRIGHT	32	8	10	2	10.0%	20	16	1	3		23
014 550:0::	SE TOTAL	921	383	273	119	15.4%	775	342	105	328		56
SW REGION		54	17	10	9		36	18	4	14		35 40
	BARTON	13	9	2	2	15.4%	13	4	2 5	/	53.8%	
	BATES BENTON	19 21	12 7	5 5	6 3	26.1% 20.0%	23 15	8 4	2	10 9		80 70
	CAMDEN	37	19	15	11	24.4%	45	12	12	21	46.7%	43
	CEDAR	19	5	7	3		15	7	12	7		30
	CHRISTIAN	99	36	24	9		69	24	13			61
	DADE	5	3	1	1	20.0%	5	1	10	3		38
	DALLAS	30	8	7	1	6.3%	16	6	0	_		46
	DOUGLAS	17	4	6	1	9.1%	11	6	2			22
	GREENE	366	132	138	50	15.6%	320	138	48	134		45
	HENRY	37	10	12	5	18.5%	27	14	5	8	29.6%	48
	HICKORY	14	7	6	1	7.1%	14	10	1	3	21.4%	66
	JASPER	204	95	47	30	17.4%	172	74	28	70	40.7%	49
	LACLEDE	63	24	17	9	18.0%	50	24	7	19	38.0%	34
	LAWRENCE	40	23	19	7	14.3%	49	19	5	25		38
	MCDONALD	60	34	12	9		55	20	12	23		83
	MILLER	23	8	7	4	21.1%	19	5	2	12		89
	MORGAN	29	12	15	4	,	31	14	2			39
	NEWTON	104	42	29				37	13			
	OZARK	14	3	3	1	14.3%		5	0			
	POLK ST CLAIR	25 11	9	9	5 1	21.7% 6.3%	23 16	5 9	5 1	13 6		88 23
	STONE	39	15	12	5		32	17	4			
	TANEY	119	38	38	21	21.6%	97	45	13			
	VERNON	21	9	9	3			6	3			
	WEBSTER	45	22	18	8		48	19	10			
	SW TOTAL	1,528	611	480	222	16.9%	1,313	551	201	561		
	ANDREW	15	11	4	2		17	9	1	7		25
	BUCHANAN	99	43	32	19		94	43	7	44		1
	CLAY	187	82	69	44	22.6%	195	71	34	90	46.2%	54
	DE KALB	12	4	4	4	33.3%	12	5	2	5	41.7%	37
	JACKSON	934	319	279	155	20.6%	753	314	132	307	40.8%	38
	PLATTE	84	26	26	11	17.5%	63	27	8	28		31
	KC TOTAL	1,331	485	414	235	20.7%	1,134	469	184	481	42.4%	
STL REGION		101	37	28	13			36	12	30		
	JEFFERSON	221	73	64	43		180	78	26			
	ST CHARLES	188	75	60	31	18.7%	166	58	23			
	ST LOUIS COUNTY		280	240	78		598	285	90			45
	ST LOUIS CITY	307	162	99	27	9.4%	288	145	28			
	STL TOTAL	1,578	627	491	192	14.7%	,	602	179			
UNKNOWN		126	3 510	42	20		65 5 506	29	12	24	.	
STATEWIDE		6,601	2,519	2,035	952	17.3%	5,506	2,365	810	2,331	42.3%	49




TABLE 10A FAMILY MO HEALTHNET APPLICATIONS RESOLVED AS OF MAY 31, 2017

		DAYS FOR				
MONTH RECEIVED	TOTAL	15 DAYS	16-30	OVER 30	% OVER	AVERAGE
BY FSD	RESOLVED	OR LESS	DAYS	DAYS	30 DAYS	DAYS
JAN-2014	13,691	280	944	12,467	91.1%	93
FEB-2014	13,258	1,838	1,410	10,010	75.5%	71
MAR-2014	20,478	2,234	3,011	15,233	74.4%	86
APR-2014	14,732	1,718	1,229	11,785	80.0%	88
MAY-2014	11,128	858	1,425	8,845	79.5%	71
JUN-2014	12,289	1,747	1,432	9,110	74.1%	68
JUL-2014	14,033	2,039	2,685	9,309	66.3%	56
AUG-2014	14,529	2,969	2,488	9,072	62.4%	52
SEP-2014	14,189	2,462	2,849	8,878	62.6%	46
OCT-2014	13,198	1,947	975	10,276	77.9%	63
NOV-2014	10,988	1,757	856	8,375	76.2%	63
DEC-2014	12,089	2,101	1,857	8,131	67.3%	49
JAN-2015	12,571	3,437	2,746	6,388	50.8%	39
FEB-2015	10,473	2,876	3,407	4,190	40.0%	38
MAR-2015	10,481	4,808	3,230	2,443	23.3%	26
APR-2015	10,461	4,579	3,576	2,306	22.0%	30
MAY-2015	8,563	5,698	1,839	1,026	12.0%	28
JUN-2015	9,399	6,132	2,151	1,116	11.9%	25
JUL-2015	10,405	6,869	2,318	1,218	11.7%	26
AUG-2015	10,271	5,310	3,276	1,685	16.4%	30
SEP-2015	10,206	5,509	2,629	2,068	20.3%	29
OCT-2015	9,911	5,160	2,896	1,855	18.7%	28
NOV-2015	9,398	6,797	1,546	1,055	11.2%	23
DEC-2015	9,905	5,225	2,689	1,991	20.1%	26
JAN-2016	10,912	3,732	4,696	2,484	22.8%	27
FEB-2016	8,733	2,989	3,475	2,269	26.0%	28
MAR-2016	8,644	3,326	3,515	1,803	20.9%	25
APR-2016	7,696	2,791	3,317	1,588	20.6%	26
MAY-2016	7,044	2,318	2,708	2,018	28.6%	30
JUN-2016	7,296	2,668	2,597	2,031	27.8%	30
JUL-2016	7,390	2,558	3,195	1,637	22.2%	26
AUG-2016	9,208	2,475	1,604	5,129	55.7%	32
SEP-2016	7,266	3,349	1,259	2,658	36.6%	24
OCT-2016	7,311	4,229	2,217	865	11.8%	17
NOV-2016	7,524	2,992	1,084	3,448	45.8%	34
DEC-2016	6,325	846	1,405	4,074	64.4%	54
JAN-2017	7,175	1,087	2,075	4,013	55.9%	46
FEB-2017	5,556	1,706	1,953	1,897	34.1%	30
MAR-2017	6,387	2,208	2,409	1,770	27.7%	22
APR-2017	4,059	2,624	959	476	11.7%	15
MAY-2017	1,872	1,655	217	0	0.0%	11

NOTE: APPLICATIONS RECEIVED IN ONE MONTH MAY BE RESOLVED IN LATER MONTHS. DAYS TO RESOLVE REPRESENT THE DIFFERENCE BETWEEN THE DATE RESOLVED AND THE DATE RECEIVED BY THE FSD OFFICE FOR THOSE APPLICATIONS THAT HAVE BEEN RESOLVED AS OF THE LAST DAY OF THE REPORT MONTH. APPLICATIONS RESOLVED INCLUDE THOSE APPLICATIONS APPROVED, REJECTED OR WITHDRAWN.

TABLE 11 FAMILY MO HEALTHNET APPLICATIONS MAY 2017

				HOW APPLI	CATIONS WERE	ATIONS WERE RECEIVED					
		EXTERNAL	FAX	FFM	IN PERSON	ONLINE	PAPER	PHONE	TOTAL		
NW REGION	ATCHISON	0	0	0	0	3	1	2	6		
	CALDWELL	0	0	0	0	9	1	1	11		
	CARROLL	0	0	0	0	8	2	2	12		
	CASS	0	0	17	0	61	6	48	132		
	CHARITON	0	0	3	0	3	0	4	10		
	CLINTON	0	0	5	0	16	3	7	31		
	COOPER	0	0	0	0	10	3	10	23		
	DAVIESS	0	0	0	0	2	0	2	4		
	GENTRY	0	0	0	0	2	1	1	4		
	GRUNDY	0	0	0	0	4	7	2	13		
	HARRISON	0	0	0	0	9	3	1	13		
	HOLT	0	0	0	0	0	1	0	13		
	JOHNSON	0	0	4	0	30	3	21	58		
	LAFAYETTE	0	0	3	0	21	11	7	42		
		0	0	1	0	5	4	5	15		
	LINN	0	0	3	0	1	6	5	15		
	LIVINGSTON	0	0		0	•			0		
	MERCER			0	_	0	0	0			
	NODAWAY	0	0	1	0	9	4	2	16		
	PETTIS	0	0	5	0	42	4	16	67		
	PUTNAM	0	0	1	0	4	0	3	8		
	RAY	0	0	3	0	12	2	2	19		
	SALINE	0	0	1	0	15	3	10	29		
	SULLIVAN	0	0	0	0	2	3	2	7		
	WORTH	0	0	1	0	2	3	0	6		
	NW TOTAL	0	0	48	0	270	71	153	542		
	ADAIR	0	0	2	0	14	16	2	34		
	AUDRAIN	0	0	2	0	17	4	3	26		
	BOONE	0	0	11	0	68	43	32	154		
	CALLAWAY	0	0	2	0	25	24	6	57		
	CLARK	0	0	0	0	2	2	3	7		
	COLE	0	0	6	0	50	7	17	80		
	GASCONADE	0	0	3	0	9	5	1	18		
	HOWARD	0	0	2	0	8	1	5	16		
	KNOX	0	0	0	0	1	1	0	2		
	LEWIS	0	0	0	0	2	7	1	10		
	LINCOLN	0	0	4	0	23	5	20	52		
	MACON	0	0	3	0	1	8	3	15		
	MARION	0	0	4	0	9	20	6	39		
	MONITEAU	0	0	1	0	12	5	2	20		
	MONROE	0	0	2	0	5	0	0	7		
	MONTGOMERY	0	0	0	0	6	4	3	13		
	OSAGE	0	0	1	0	9	1	2	13		
	PIKE	0	0	3	0	6	10	2	21		
	RALLS	0	0	1	0	4	2	2	9		
	RANDOLPH	0	0	2	0	10	2	16	30		
	SCHUYLER	0	0	2	0	2	5	0	9		
	SCOTLAND	0	0	1	0	1	3	1	6		
	SHELBY	0	0	0	0	5	4	1	10		
	WARREN	0	0	5	0	14	9	4	32		
	NE TOTAL	0	0	57	0	303	188	132	680		
	BOLLINGER	0	0	1	0	7	2	4	14		
	BUTLER	0	0	5	0	25	22	12	64		
	CAPE GIRARDEAU	0	0	5	0		30	13	76		
	CARTER	0	0	0	0	3	3	1	7		
	CRAWFORD	0	0	3	0	12	0	17	32		
	DENT	0	0	0	0	4	6	8	18		
	DUNKLIN	0	0	5	0	25	11	23	64		
	HOWELL	1	0	3	0		6	25	60		
L	IT IOVVELL		U	3	U	∠5	0	20	00		
		^	^	^	0	0	0	0	^		
	IRON MADISON	0	0	0	0	3 6	3	3 5	9 13		

TABLE 11 FAMILY MO HEALTHNET APPLICATIONS MAY 2017

				HOW APPLI	CATIONS WER	F RECEIVED			
		EXTERNAL	FAX	FFM	IN PERSON	ONLINE	PAPER	PHONE	TOTAL
SE REGION	MISSISSIPPI	0	0	1	0	5	3	10	19
	NEW MADRID	0	0	0	0	9	8	6	23
	OREGON	0	0	0	0	6	1	7	14
	PEMISCOT	0	0	0	0	18	2	14	34
	PERRY	0	0	2	0	9	4	9	24
	PHELPS	2	0	5	0	20	6	26	59
	PULASKI	0	0	6	0	39	3	20	68
	REYNOLDS	0	0	0	0	1	1	1	3
	RIPLEY	0	0	1	0	6	4	8	19
	ST FRANCOIS	0	0	6	0	38	9	32	85
	STE GENEVIEVE	0	0	1	0		0	14	16
	SCOTT	0	0	3	_		12	22	62
	SHANNON	0	0	1	_		2	4	12
	STODDARD	0	0		0	_	11	12	45
	TEXAS	0	0	0	_		6	16	38
		0	0	4	0	_	8	12	40
	WASHINGTON WAYNE	0	0	2	_	_	4	16	28
		_	_		_	_			
	WRIGHT	0	0	2			10	5	34
014/ 5=0:=:	SE TOTAL	3	0				179	348	986
SW REGION	BARRY	0	0	0			20	7	54
	BARTON	0	0	0	_	8	4	1	13
	BATES	0	0	3		11	1	7	22
	BENTON	0	0	3			1	11	24
	CAMDEN	0	0	4	0		2	14	41
	CEDAR	0	0	1	0	10	7	2	20
	CHRISTIAN	0	0	2	0	65	18	16	101
	DADE	0	0	0	0	2	2	1	5
	DALLAS	0	0	1	0	14	3	13	31
	DOUGLAS	0	0	1	0	4	7	6	18
	GREENE	0	0	46	0	232	52	82	412
	HENRY	1	0	4	0	17	4	15	41
	HICKORY	0	0	1	0	10	1	3	15
	JASPER	0	0	12	0	76	101	27	216
	LACLEDE	0	0		_	_	4	26	65
	LAWRENCE	0	0	5	_		9	12	45
	MCDONALD	0	0	6		-	19	12	66
	MILLER	0	0	3	_	-	3	7	26
	MORGAN	0	0	1	_	_	3	5	30
	NEWTON	0	0		_				
		0	0	_	_		4	7	113
	OZARK	0	0	1	0		2	9	26
	POLK								
	ST CLAIR	0	0				0	3	11
	STONE	0	0	2			3	14	41
	TANEY	0	0				32	26	127
	VERNON	0	0				1	10	23
	WEBSTER	0	0	6			10	8	51
	SW TOTAL	1	0		0		363	359	1,655
KC REGION	ANDREW	0	0	3			2	4	18
	BUCHANAN	0	0				5	36	111
	CLAY	0	0		0		18	64	224
	DE KALB	0	0	0			2	3	12
	JACKSON	0	0	70	3	525	90	316	1,004
	PLATTE	0	0	12	0	55	3	26	96
	KC TOTAL	0	0	134	3	759	120	449	1,465
STL REGION		0	0				15	22	110
	JEFFERSON	0	0	19			8	91	240
	ST CHARLES	0	0	42	0		17	54	230
	ST LOUIS COUNTY	0	0	81	0		165	220	842
	ST LOUIS CITY	0	0		1	152	46	108	334
	STL TOTAL	0	0			831	251	495	1,756
LINIKNIOWA	SIL IUIAL	0	0				13	21	900
UNKNOWN									
STATEWIDE		4	0	1,383	4	3,451	1,185	1,957	7,984

NOTE: EFFECTIVE JANUARY 1, 2014, TABLE 11 WILL PROVIDE INFORMATION ABOUT HOW APPLICATIONS ARE RECEIVED.

TABLE 12 MHK, MHF AND TMH FAMILIES MAY 2017

		NON-CHIP CHILD	NON-CHIP		CHIP/NON-CHIP	CHIP/NON-CHIP	TOTAL
		AND PARENT FAMILIES	CHILD ONLY FAMILIES	CHIP FAMILIES	CHILD AND PARENT FAMILIES	CHILD ONLY	FAMILIES RECEIVING
NW REGION	ATCHISON	56	138	11	0	3	208
	CALDWELL	121	267	21	0	1	410
	CARROLL	122	268	30	0	1	421
	CASS	1,260	2,656	286	6	12	4,220
	CHARITON	88	243	23	1	2	357
	CLINTON	238	512	45	1	1	797
	COOPER	203	528	59	2	3	795
	DAVIESS	116	296	21	1	5	439
	GENTRY	74	216	26	0	2	318
	GRUNDY	152	341	27	0	4	524
	HARRISON	127	363	39	0	4	533
	HOLT	42	127	17	1	0	187
	JOHNSON	575	1,192	80	2	4	1,853
	LAFAYETTE	467	992	93	3	7	1,562
	LINN	160	450	25	0	3	638
	LIVINGSTON	189	439	35	1	7	671
	MERCER	35	87	8	0	1	131
	NODAWAY	153	378	52	0	7	590
	PETTIS	721	1,978	123	0	6	2,828
	PUTNAM	52	150	14	0	2	218
	RAY	323	686	61	2	3	1,075
	SALINE	360	855	56	1	4	1,276
	SULLIVAN	116	239	14	0	0	369
	WORTH	28	68	6	0	0	102
	NW TOTAL	5,778	13,469	1,172	21	82	20,522
NE REGION	ADAIR	313	714	79	1	6	1,113
	AUDRAIN	388	871	64	0	6	1,329
	BOONE	1,697	4,140	384	3	18	6,242
	CALLAWAY	609	1,318	98	3	4	2,032
	CLARK	116	243	28	2	4	393
	COLE	935	2,084	163	1	12	3,195
	GASCONADE	172	456	43	1	5	677
	HOWARD	97	333	42	0	3	475
	KNOX	32	125	17	0	2	176
	LEWIS	118	287	23	0	2	430
	LINCOLN	834	1,670	142	0	4	2,650
	MACON	178	517	62	0	4	761
	MARION	423	1,115			5	1,629
	MONITEAU	183	476	45			706
	MONROE	110	283	29		4	426
	MONTGOMERY	191	373	38		3	
	OSAGE PIKE	93 234	259 634	20 52		2	374 925
	RALLS	234	263	28	3	1	
	RANDOLPH	94 421	1,025	81	1	2	386 1,530
	SCHUYLER	65	1,025	14		2	1,530
	SCHUTLER	67	180	30		3	
	SHELBY	80	233	28		1	342
	WARREN	507	1,053	89		8	1,658
	NE TOTAL	7,957	18,809	1,682	20	105	28,573
SE REGION	BOLLINGER	224	515	1,002	1	2	799
OL INLOIDIN	BUTLER	1,105	2,126			12	3,399
	CAPE GIRARDEAU	1,004	2,355			11	3,548
	CAPTER	112	338	24		0	
	CRAWFORD	559	994	66		8	
	DENT	316	647	58		3	
	DUNKLIN	969	1,834	84		4	2,892
	HOWELL	837	1,951	137		8	
	IRON	212	449	33		0	2,933
	MADISON	221	542	45		4	812
	MARIES	127	228	12		0	
	MARIEO	127	220	12	ļ <u>'</u>	U	300

TABLE 12 MHK, MHF AND TMH FAMILIES MAY 2017

NEW MADRID 373 560 54 2 3 1.30 OREGON 233 549 45 0 0 3 333 PEMISCOT 630 1.020 44 0 1 1.686 PERRY 257 572 40 2 1 677 PHELPS 656 1.101 102 2 6 2.20 PHELPS 656 1.101 102 2 6 2.20 PHELPS 720 249 18 0 0 0 338 RIPLEY 551 737 60 0 4 1.155 REYNOLDS 120 249 18 0 0 0 338 RIPLEY 551 737 60 0 0 4 1.155 STEGENEVIEV 277 244 156 2 7 3.056 SCATINON 182 1.006 100 4 8 2.077 SHANDON 182 1.006 100 4 8 2.077 SHANDON 574 1.235 130 4 6 1.944 TEXAS 457 017 56 6 1 3 1.424 WASHINGTON 571 1.121 59 2 3 1.757 WAYNE 253 610 46 1 4 41 WRIGHT 431 930 77 0 9 1.444 SE TOTAL 41,230 2.253 2.066 55 117 45,981 SW REGION BARRY 606 1.666 81 2 8 2.263 BARTON 265 1.426 147 2 13 2.151 SHETION 256 1.426 147 2 13 2.151 GLOBAR 556 1.426 147 2 13 2.151 GLOBAR 565 1.426 147 2 13 2.151 GLOBAR 566 567 147 56			NON OUR OUR D	NON OUR		OLUDAION OLUD	OLUB/MON OLUB	TOTAL
SEREGION MISSISSIPPI SAMUES PARLES PA					CHIP			
NEW MADRID 373 560 54 2 3 1.30 OREGON 233 549 45 0 0 3 3.30 PEMISCOT 630 1.020 44 0 1 1.686 PERRY 257 572 40 2 1 677 PHELPS 656 1.101 102 2 0 2.20 PLELPS 656 1.101 102 2 0 0 2.20 PLELPS 750 750 750 750 750 750 PLELPS 750 750 750 750 750 750 750 PLELPS 750 750 750 750 750 750 750 PLELPS 750 750 750 750 750 750 750 750 PLELPS 750 750 750 750 750 750 750 750 PLELPS 750 750 750 750 750 750 750 750 750 750 750 750 750 750 750 750 750 750 750 750 750 750 750 750 750 750 750 750 750 750 750 750 750 750 750 750 750 750 750 750 750 750 750 750 750 750 750 750 750 750 750 750 750 750 750 750 750 750 750 750 750 750 750 750 750 750 750 750 750 750 750 750 750 750 750 750 750 750 750 750 750 750 750 750 750 750 750 750 750 750 750 750 750 750 750 750 750 750 750 750 750 750 750 750 750 750 750 750 750 750 750 750 750 750 750 750 750 750 750 750 750 750 750 750 750 750 750 750 750 750 750 750 750 750 750 750 750 750 750 750 750 750 750 750 750 750 750 750 750 750 750 750 750 750 750 750 750 750 750 750 750 750 750 750 750 750 750 750 750 750 750 750 750 750 750 750 750 750 750 750 750 750 750 750 750 750 750 750 750 750 750 750 750 750 750 750 750 750 750 750 750 750 750 750 750 750 750 750 750 750 750 750 750 750 750 750 750 750 750 750 750 750 750 750 750 750 750 750 750 750 750 750 750 750 750 750 750 750 750 750 750 750 750 750 750 750 750 750								
OREGON	SE REGION	MISSISSIPPI	340	717	44		3	1,104
PEMISCOT 630 1,020 44 0 1 1,168 PERRY 257 572 40 2 1 1 877 PHELPS 656 1,501 102 2 6 2,266 PLASKI 630 1,121 114 3 1 1,360 REYNOLDS 120 249 18 0 0 4 1,155 REYNOLDS 120 249 18 0 0 4 4,115 ST FRANCOIS 1,249 1,251 156 2 7 3,365 STE GENEVIEVE 277 494 32 0 2 2 860 STE GENEVIEVE 277 494 32 0 0 2 860 STE GENEVIEVE 277 494 32 0 0 2 860 ST ST ST RANCOIS 1,249 1,000 100 4 6 2,267 SCOTT 961 1,000 100 4 6 2 2,369 SCOTT 961 1,000 100 4 6 2,267 STODDARD 574 1,225 130 4 6 1,262 STODDARD 574 1,225 130 4 6 1,124 WASHINGTON 571 1,121 59 2 3 1,175 WAYNE 253 610 46 1 4 4 91 WRIGHT 431 930 73 0 9 1,144 WRIGHT 431 930 73 0 9 1,144 WRIGHT 431 930 73 0 9 1,144 SWREGION BARRY 605 1,566 81 2 6 2,233 BATES 252 524 48 0 3 2,233 BATES 252 524 48 0 3 2,233 BATES 252 524 48 0 3 2,233 BATES 252 524 49 0 4 38 CAMDEN 565 1,428 147 2 1 13 2,151 CEDAR 253 661 39 0 6 6 861 CHRISTIAN 1,016 2,710 281 6 23 4,333 DALE 109 303 21 0 4 98 CAMDEN 565 1,428 147 2 1 13 2,151 CEDAR 253 661 39 0 6 6 861 CHRISTIAN 1,016 2,710 281 6 23 4,333 DALE 109 303 21 0 4 98 GEL 44 0 6 9 9 9 9 9 9 9 9 9 9 9 9 9 9 9 9 9 9		NEW MADRID	373	869	54	2	3	1,301
PERRY		OREGON	233	549	45	0	3	830
PHELPS		PEMISCOT	630	1,020	44	0	1	1,695
PULASKI		PERRY	257	572	40	2	1	872
REYNOLDS RIPLEY		PHELPS	656	1,501	102	2	6	2,267
RIPLEY 351 737 60 0 4 1.155 SIF GENEVIEVE 277 494 32 0 2 2 00 SCOTT 961 1.006 100 4 8 2.277 SHANNON 182 396 41 0 1 62 STODARD 574 1.235 130 4 6 1.52 KEASA 457 901 98 1 3 3 1.422 WASHINOTON 571 1.171 59 2 3 1.76 WAYNE 253 610 46 1 4 31 WRIGHT 431 930 73 0 9 1.44 SE TOTAL 14.230 29.593 2.065 35 117 45.88 SW REGION BARRY 605 1.666 81 2 8 2.266 BATES 252 524 48 0 3 2 2.26 BENTON 299 652 41 0 4 98 CAMDEN 565 1.428 147 2 13 2.15 CAMDEN 565 1.428 147 2 13 2.15 CAMDEN 565 1.428 147 2 13 2.15 CAMDEN 1.016 2.710 281 6 23 4.03 DADE 109 303 21 0 4 6 1.34 HERRY 342 17 629 71 0 9 1.44 ST CHRISTIAN 1.016 2.710 281 6 23 4.03 DALLAS 277 629 71 0 2 97 DOUGLAS 232 604 63 0 1 9 0 1 9 0 1 9 0 1 9 0 1 1 0 1 2.27 MICKINGH 33 2.26 GREENE 4.034 9.320 887 14 52 8 2 1 1 2 1 1 1 1 1 1 1 1 1 1 1 1 1 1				1,212				1,960
ST FRANCOIS								387
STE GENEVEYE 277				_				1,152
SCOTT 961 1,906 100 4 8 2,97				,				3,956
SHANNON								
STODDARD				,				
TEXAS						_		
WASHINGTON								
WAYNE								,
WRIGHT				,				,
SE TOTAL								
SW REGION BARRY 605 1,566 81 2 8 2,265 BARTON 215 481 39 0 2 73 BATES 252 524 48 0 3 3 822 BENTON 289 652 41 0 4 986 CAMDEN 5665 1,428 147 2 13 2,155 CEDAR 253 561 39 0 5 855 CHRISTIAN 1,016 2,710 281 6 23 4,036 DADE 109 303 21 0 4 433 DALLAS 277 626 71 0 2 2 97 DOUGLAS 232 604 63 0 1 90 GREENE 4,034 9,320 687 14 52 14,100 HENRY 342 819 60 2 5 1,228 HICKORY 149 306 30 0 1 486 JASPER 2,036 5,218 298 3 21 7,576 LACLEDE 680 1,587 130 4 13 2,415 MILLER 445 1,035 84 0 4 1,584 MORGAN 337 786 72 0 5 1 2,227 MODONALD 455 1,164 56 1 3 3,284 MORGAN 337 786 72 0 5 1 3,284 MORGAN 337 786 72 0 5 1 3,284 MORGAN 337 786 72 0 5 1 3,284 MORGAN 337 786 72 0 6 1 3 3,284 MORGAN 337 786 72 0 5 1 1,202 STOLAIR 169 297 23 2 1 1 49,100 STOLAIR 169 297 23 2 2 1 1 49,100 STOLAIR 169 297 23 2 2 1 1 49,100 STOLAIR 169 297 23 2 2 1 1 49,100 STOLAIR 169 297 23 2 2 1 1 49,100 STOLAIR 169 297 23 2 2 1 1 49,100 STOLAIR 169 297 23 2 2 1 1 49,100 STOLAIR 169 297 23 2 2 1 1 49,100 STOLAIR 169 297 23 2 2 1 1 49,100 STOLAIR 169 297 23 2 2 1 1 49,100 STOLAIR 169 297 23 2 2 1 1 49,100 STOLAIR 169 297 23 2 2 1 1 49,100 STOLAIR 169 297 23 2 2 1 1 49,100 STOLAIR 169 297 23 2 2 1 1 49,100 STOLAIR 169 297 23 2 2 1 1 49,100 STOLAIR 169 297 23 2 2 1 1 49,100 STOLAIR 169 297 23 2 2 1 1 49,100 STOLAIR 169 297 23 2 2 1 1 49,100 STOLAIR 169 297 23 2 2 1 1 49,100 STOLAIR 169 297 23 2 2 1 1 49,100 STOLAIR 169 297 23 2 2 1 1 49,100 STOLAIR 169 297 23 2 2 1 1 49,100 STOLAIR 169 297 23 2 2 1 1 49,100 STOLAIR 169 297 23 2 2 1 1 49,100 STOLAIR 169 297 23 2 2 1 1 49,100 STOLAIR 169 297 23 2 2 1 1 49,100 STOLAIR 169 297 23 2 2 1 1 49,100 STOLAIR 169 297 23 2 2 1 1 49,100 STOLAIR 169 297 23 2 2 1 1 49,100 STOLAIR 169 297 23 2 2 1 1 49,100 STOLAIR 169 297 23 2 2 1 1 49,100 STOLAIR 169 297 23 2 2 1 1 49,100 STOLAIR 16,90 297 23 2 2 1 1 49,100 STOLAIR 16,90 297 23 2 2 1 1 49,100 STOLAIR 16,90 297 23 2 2 1 1 49,100 STOLAIR 16,90 297 23 2 2 1 1 49,100 STOLAIR 16,90 297 23 2 2 2 1 1 49,100 STOLAIR 17,505 3,905 34,905 34,905 34,905 34,905 34,905 34,905 34,905 34,905 34,905 34,9						-		
BARTON 215 481 39 0 2 733 BATES 252 524 48 0 3 821 BENTON 289 652 411 0 4 984 CAMDEN 566 1,428 147 2 13 2,151 CEDAR 253 561 39 0 5 855 CHRISTIAN 1,016 2,710 281 6 23 4,036 DADE 109 303 21 0 4 433 DALLAS 277 626 71 0 2 977 DOUGLAS 232 604 63 0 1 997 DOUGLAS 232 604 63 0 1 997 DOUGLAS 232 604 63 0 1 997 DALLAS 277 626 71 4 52 14,101 HENRY 342 819 60 2 5 14,021 HICKORY 149 306 30 0 1 486 JASPER 2,036 5,218 298 3 21 7,577 LACLEDE 680 1,587 130 4 13 2,414 LAWRENGE 683 1,602 90 1 2 2,377 MCDONALD 455 1,164 56 1 3 1,677 MILLER 445 1,035 84 0 4 1,586 MORGAN 337 786 72 0 5 1,202 MEWTON 826 2,288 157 2 1 3 3,284 DZARK 199 504 4 1 0 1 738 POLK 476 1,120 95 2 8 1,707 ST CLAR 166 297 23 2 1 498 ST CLAR 166 297 23 2 1 498 ST CLAR 169 297 23 2 2 1 498 ST CLAR 169 297 23 2 2 1 498 ST CLAR 169 297 23 2 2 1 498 ST CLAR 169 297 23 2 2 1 498 ST CLAR 169 297 23 2 2 1 498 ST CLAR 169 297 23 2 2 1 498 ST CLAR 169 297 23 2 2 1 498 ST CLAR 169 297 23 2 2 1 498 ST CLAR 169 297 23 2 2 1 498 ST CLAR 169 297 23 2 2 1 498 ST CLAR 169 297 23 2 2 1 498 ST CLAR 169 297 23 2 2 1 498 ST CLAR 169 297 23 2 2 1 498 SW TOTAL 16,807 41,007 3,115 47 226 61,266 KC REGION MADREW 171 384 27 0 1 5.88 KC REGION MADREW 171 384 27 0 3 3,914 PLATTE 773 34 4 6 2,238 SW TOTAL 16,807 41,007 3,115 47 226 61,266 KC REGION FRANKLIN 1,409 2,879 277 4 1 6 4,252 ST CLAR 169 2,879 277 4 1 6 6 2,238 ST CLARLES 2,646 5,887 563 10 35 9,144 ST LOUIS CUTY 7,610 13,801 478 6 21 21,911 ST LOUIS CUTY 7,610 13,801 478 6 21 21,911 ST LOUIS CUTY 7,610 13,801 478 6 21 21,911 ST LOUIS CUTY 7,610 13,801 478 6 21 21,911 ST LOUIS CUTY 7,610 13,801 478 6 21 21,911 SUNKNOWN 144 20 0 0 1 0 33	SW DECION			,				
BATES 252 524 48 0 3 822 BENTON 289 652 41 0 4 986 CAMDEN 565 1,428 147 2 13 2,155 CEDAR 253 561 39 0 5 856 CHRISTIAN 1,016 2,710 281 6 23 4,03 DADE 109 303 21 0 4 4 433 DALLAS 277 626 71 0 2 977 DOUGLAS 232 604 63 0 1 900 GREENE 4,034 9,320 687 14 52 14,107 HENRY 342 819 60 2 5 1,222 HICKORY 149 306 30 0 1 486 JASPER 2,036 5,218 298 3 21 7,577 LACLEDE 680 1,587 130 4 13 2,414 LAWRENCE 683 1,602 90 1 2 2,377 MILLER 445 1,035 84 0 4 1,566 MORGAN 337 786 72 0 6 1 3 1,877 MILLER 445 1,035 84 0 4 1,566 MORGAN 337 786 72 0 6 1 3 3,287 POLK 476 1,120 95 2 8 1,722 POLK 476 1,120 95 2 8 1,722 POLK 476 1,120 95 2 8 1,722 STOLER 169 297 23 2 1 1 4,93 STOLER 169 297 23 2 2 1 4,93 STOLE 169 297 23 2 2 1 4,93 STOLE 169 297 23 2 2 1 1 4,93 STOLE 169 297 23 2 2 1 1 4,93 STOLE 169 297 23 2 2 1 1 4,93 STOLE 17,505 3,533 459 22 2 9,333 STOLE 17,505 3,533 459 22 2 9,333 STOLER 17,707 3,544 2,416 3,455 3,455 3,492 STURENON 12,554 25,116 1,543 27 103 3,914 STLOUIS CITY 7,510 13,801 478 6 21 21,911	SW REGION			•	_			
BENTON 289 652 41 0 4 986 CAMDEN 565 1,428 147 2 13 2,156 CEDAR 253 561 39 0 5 6 855 CHRISTIAN 1,016 2,710 281 6 23 4,033 DADE 109 303 21 0 0 4 433 DADE 109 303 21 0 0 4 433 DALLAS 277 626 71 0 2 977 DOUGLAS 232 604 63 0 1 900 GREENE 4,034 9,320 687 14 52 14,101 HENRY 342 819 60 2 5 1,228 HICKORY 149 306 30 0 1 488 JASPER 2,036 5,218 298 3 21 7,577 LACLEDE 660 1,587 130 4 13 2,414 LAWRENCE 683 1,602 90 1 2 2,37 MCDONALD 455 1,164 56 1 3 1,67 MILLER 445 1,035 84 0 4 1,584 MORGAN 337 786 72 0 5 1,200 NEWTON 826 2,288 157 2 1 3 3,284 MORGAN 337 786 72 0 5 1,200 NEWTON 326 1,200 NEWTON 326 2,288 157 2 1 3 3,284 POLK 476 1,120 95 2 8 1,707 STOLAR 169 297 23 2 1 49; STOLAR 169 297 23 2 1 49; STOLAR 169 297 2 3 2 1 49; STOLAR 169 34 77 1 1 4 1,100 STOLAR 169 297 2 3 2 1 49; STOLAR 169 34 77 1 1 4 1,114 WEBSTER 563 1,406 102 1 1 0 2,08; KC REGION MORDEN 1,691 3,405 183 5 12 5,29; KC REGION MORDEN 1,691 3,405 183 5 12 5,29; CLAY 2,405 5,323 459 22 29 8,234 DE KALB 111 256 25 1 3 3 3,94 KC REGION MORDEN 1,691 3,405 183 5 12 5,29; CLAY 2,405 5,323 459 22 29 8,234 DE KALB 111 256 25 1 3 3 3,94 STI LARIED 1,750 3,575 3,492 64 178 63,55; UNKNOWN 1 14 20 0 1 1 0 33;								
CAMDEN 565 1.428 147 2 13 2.155 CEDAR 253 561 39 0 5 851 CEDAR 253 561 39 0 5 851 CHRISTIAN 1.016 2.710 281 6 23 4.030 DADE 109 303 21 0 4 4 433 DALLAS 277 626 71 0 2 2 976 DOUGLAS 252 604 63 0 1 900 GREENE 4.034 9.320 687 14 52 11,100 HENRY 342 819 60 2 5 1.222 HICKORY 149 306 30 0 1 481 JASPER 2.036 5.218 298 3 21 7.577 LACLEDE 680 1.587 130 4 13 2.411 LAWRENCE 683 1.602 90 1 2 2 2.378 MCDONALD 455 1.164 56 1 3 3 1.677 MILLER 445 1.035 84 0 4 1.566 MORGAN 337 786 72 0 5 1.200 NEWTON 826 2.288 157 2 1 3 3.288 DOZARK 192 504 41 0 1 7 33 POLK 476 1.120 99 2 1 4 3.288 DOZARK 192 504 41 0 1 7 33 POLK 476 1.120 99 1 1 2 3.283 STONE 409 961 84 0 6 1.460 TANEY 674 2.418 204 4 12 3.511 VERNON 324 781 71 1 4 1.186 WEBSTER 563 1.406 102 1 1 1 2 2.357 WEBSTER 563 1.406 102 1 1 1 1 1 1 1 1 1 1 1 1 1 1 1 1 1 1								
CEDAR 253 561 39 0 5 855 CHRISTIAN 1,016 2,710 281 6 23 4,03 DADE 109 303 21 0 4 433 DALLAS 277 626 71 0 2 977 DOUGLAS 232 604 63 0 1 900 GREENE 4,034 9,320 687 14 52 14,101 HENRY 342 819 60 2 5 1,221 HICKORY 149 306 30 0 1 488 JASPER 2,036 5,218 298 3 21 7,577 LACLEDE 680 1,587 130 4 13 2,41* LAWRENCE 683 1,602 90 1 2 2,37* MCDONALD 455 1,164 56 1 3 1,67* MILLER </td <td></td> <td></td> <td></td> <td></td> <td></td> <td></td> <td></td> <td></td>								
CHRISTIAN				,				,
DADE 109 303 21 0 4 433 DALLAS 277 626 71 0 2 977 DOUGLAS 232 604 63 0 1 90 GREENE 4,034 9,320 687 14 52 14,101 HENRY 342 819 60 2 5 1,222 HICKORY 149 306 30 0 1 488 JASPER 2,036 5,218 298 3 21 7,576 LACLEDE 680 1,587 130 4 13 2,417 LAWRENCE 683 1,602 90 1 2 2,277 MCDONALD 455 1,164 56 1 3 1,677 MILLER 445 1,035 84 0 4 1,586 MORGAN 337 786 72 0 5 1,220 NEWTON 826 2,288 157 2 13 3,388 OZARK 192 504 41 0 1 1 738 POLK 476 1,120 95 2 8 1,707 ST CLAIR 169 297 23 2 1 493 STONE 409 961 84 0 6 1,466 TANEY 874 2,418 204 4 12 3,511 VERNON 324 781 710 1 4 1,186 WEBSTER 563 1,406 102 1 1 1 4 1,186 WEBSTER 563 1,406 102 1 1 1 4 1,186 KC REGION ANDREW 171 384 27 0 1 582 ST CLAY 2,405 5,323 459 22 29 8,233 DE KALB 111 256 257 1,33 3,914 FLATTER 773 1,672 183 4 6 2,288 ST CLAY 2,405 5,323 459 22 29 8,233 DE KALB 111 256 25 1 3 3 39,145 FLATTER 773 1,672 183 4 6 2,289 ST LAGRES NORW 171 384 27 0 1 583 ST LAGRES NORW 171 384 27 0 1 583 ST LAGRES NORW 171 384 27 0 1 583 SW TOTAL 16,807 41,067 3,115 47 226 61,266 KC REGION ANDREW 171 384 27 0 1 583 SW TOTAL 16,807 41,067 3,115 47 226 61,266 SC REGION FRANKLIN 1,691 3,405 183 5 12 5,299 STL REGION FRANKLIN 1,691 3,405 183 5 12 5,299 STL REGION FRANKLIN 1,1409 2,879 217 4 16 6 2,638 KC TOTAL 17,505 36,156 2,420 59 154 56,299 STL CRICK TOTAL 1,406 10 2 17 4 16 6 2,638 KC TOTAL 1,505 36,156 2,420 59 154 56,299 STL REGION FRANKLIN 1,409 2,879 217 4 16 6 4,525 STL REGION FRANKLIN 1,409 2,879 217 4 16 6 4,525 STL REGION FRANKLIN 1,409 2,879 217 4 16 6 4,525 STL REGION FRANKLIN 1,409 2,879 217 4 16 6 4,525 STL REGION FRANKLIN 1,409 2,879 217 4 16 6 4,525 STL REGION FRANKLIN 1,409 2,879 217 4 16 6 4,525 STL COURS CUNTY 1,415 2,5573 1,749 32 77 38,844 STL COURS CUTY 7,610 13,801 478 6 6 21 21,919 SUNKNOWN 1 14 20 0 0 1 0 0 33								
DALLAS				,				437
DOUGLAS 232 604 63 0 1 900								976
GREENE 4,034 9,320 687 14 52 14,107 HENRY 342 819 60 2 5 1,225 HICKORY 149 306 30 0 1 1 488 JASPER 2,036 5,218 298 3 21 7,576 LACLEDE 680 1,587 130 4 13 2,414 LAWRENCE 683 1,602 90 1 2 2,377 MCDONALD 455 1,164 56 1 3 1,678 MILLER 445 1,035 84 0 4 1,568 MORGAN 337 786 72 0 5 1,200 NEWTON 826 2,288 157 2 13 3,288 OZARK 192 504 41 0 1 7 73 POLK 476 1,120 95 2 8 1,707 ST CLAIR 169 297 23 2 1 499 STONE 409 961 84 0 6 1,466 TANEY 874 2,418 204 4 12 3,511 VERNON 324 781 71 1 4 1,187 WEBSTER 563 1,406 102 1 1 1 1 4 1,187 WEBSTER 563 1,406 102 1 1 1 1 2,083 BUCHANAN 1,691 3,405 183 5 12 5,296 CLAY 2,405 5,323 459 22 2 9 5,234 KC REGION ANDREW 171 384 27 0 1 5,532 ST CLAIR 1691 3,405 183 5 12 5,296 CLAY 2,405 5,323 459 22 29 8,234 JACKSON 12,354 25,116 1,543 27 103 39,143 PLATTE 773 1,672 183 4 6 2,633 KC TOTAL 17,505 36,156 2,420 59 154 56,299 ST CLAIR 17,09 2,879 217 4 16 4,525 ST CLAIR 16,807 41,067 3,115 47 226 61,266 KC REGION ANDREW 171 384 27 0 1 5,533 BUCHANAN 1,691 3,405 183 5 12 5,296 CLAY 2,405 5,323 459 22 29 8,234 DE KALB 111 256 25 1 3 3,994 JACKSON 12,354 25,116 1,543 27 103 39,143 PLATTE 773 1,672 183 4 6 2,633 KC TOTAL 17,505 36,156 2,420 59 154 56,299 STL REGION FRANKLIN 1,409 2,879 217 4 16 4,522 STL REGION FRANKLIN 1,409 2,879 217 4 16 4,522 STL REGION FRANKLIN 1,409 2,879 217 4 16 4,522 STL REGION FRANKLIN 1,409 2,879 217 4 16 4,522 STL REGION FRANKLIN 1,409 2,879 217 4 16 4,522 STL REGION FRANKLIN 1,409 2,879 217 4 16 4,522 STL REGION FRANKLIN 1,409 2,879 217 4 16 4,522 STL REGION FRANKLIN 1,409 2,879 217 4 16 4,522 STL REGION FRANKLIN 1,409 2,879 217 4 16 4,522 STL REGION FRANKLIN 1,409 2,879 217 4 16 4,522 STL REGION FRANKLIN 1,409 2,879 217 4 16 4,522 STL REGION FRANKLIN 1,409 2,879 217 4 16 4,522 STL REGION FRANKLIN 1,409 2,879 217 4 16 4,522 STL REGION FRANKLIN 1,409 2,879 217 4 16 4,522 STL REGION FRANKLIN 1,409 2,879 217 4 16 4,522 STL REGION FRANKLIN 1,409 2,879 217 4 16 4,522 STL REGION FRANKLIN 1,409 2,879 217 4 16 4,522		_						900
HENRY								14,107
HICKORY 149 306 30 0 1 486 JASPER 2,036 5,218 298 3 21 7,577 LACLEDE 680 1,587 130 4 13 2,414 LAWRENCE 683 1,602 90 1 2 2,376 MCDONALD 455 1,164 56 1 3 1,677 MILLER 445 1,035 84 0 4 1,566 MORGAN 337 786 72 0 5 1,200 NEWTON 826 2,288 157 2 13 3,286 OZARK 192 504 41 0 1 733 POLK 476 1,120 95 2 8 1,707 ST CLAIR 169 297 23 2 1 4 492 STONE 409 961 84 0 6 1,466 TANEY 874 2,418 204 4 12 3,511 VERNON 324 781 71 1 4 1,187 WEBSTER 563 1,406 102 1 1 10 2,085 SW TOTAL 16,807 41,067 3,115 47 226 61,266 KC REGION ANDREW 171 384 27 0 1 588 DUCHANAN 1,691 3,405 133 459 DE KALB 111 256 25 1 1 3 39,444 PLATTE 773 1,672 183 45 12 29 9,122 ST CLAIR 17,05 36,156 2,299 DE KALB 111 2,361 KC TOTAL 17,505 36,156 2,420 59 154 6 2,638 ST CLAIR 17,00 12,354 25,116 1,543 27 103 39,144 PLATTE 773 1,672 183 4 6 2,639 ST CLAIR 17,00 2,879 217 4 16 4,525 ST CLAIR 111 2,565 25 1 3 3 39, 39, 39, 39, 44 PLATTE 773 1,672 183 4 6 2,639 ST CLAIR 17,00 2,864 5,735 485 12 29 9,122 ST CHARLES 2,646 5,887 563 10 35 9,144 ST LOUIS COUNTY 11,415 25,573 1,749 32 77 38,844 ST LOUIS COUNTY 11,415 25,573 1,749 32 77 38,844 ST LOUIS COUNTY 11,415 25,573 1,749 32 77 38,844 ST LOUIS COUNTY 11,415 25,573 1,749 32 77 38,844 ST LOUIS COUNTY 11,415 25,573 1,749 32 77 38,844 ST LOUIS COUNTY 11,415 25,573 1,749 32 77 38,844 ST LOUIS COUNTY 11,415 25,573 1,749 32 77 38,844 ST LOUIS COUNTY 11,415 25,573 1,749 32 77 38,844 ST LOUIS COUNTY 11,415 25,573 1,749 32 77 38,844 ST LOUIS COUNTY 11,415 25,573 1,749 32 77 38,844 ST LOUIS COUNTY 11,415 25,573 1,749 32 77 38,844 ST LOUIS COUNTY 11,415 25,573 1,749 32 77 38,844 ST LOUIS COUNTY 11,415 25,573 1,749 32 77 38,844 ST LOUIS COUNTY 11,415 25,573 1,749 32 77 38,844 ST LOUIS COUNTY 11,415 25,573 1,749 32 77 38,844 ST LOUIS COUNTY 11,415 25,573 1,749 32 77 38,844 ST LOUIS COUNTY 11,416 20 0 1 1 0 33			,	· · · · · · · · · · · · · · · · · · ·		2		1,228
LACLEDE 680 1,587 130 4 13 2,414 LAWRENCE 683 1,602 90 1 2 2,376 MCDONALD 455 1,164 56 1 3 3 1,673 MILLER 445 1,035 84 0 4 1,566 MORGAN 337 786 72 0 5 1,200 NEWTON 826 2,288 157 2 13 3,286 OZARK 192 504 41 0 1 1 736 POLK 476 1,120 95 2 8 1,700 ST CLAIR 169 297 23 2 1 1 493 STONE 409 961 84 0 6 1,466 TANEY 874 2,418 204 4 12 3,512 VERNON 324 781 771 1 4 1,188 WEBSTER 563 1,406 102 1 1 10 2,083 SW TOTAL 16,807 41,067 3,115 47 226 61,263 KC REGION ANDREW 171 384 27 0 1 1 5,296 CLAY 2,405 5,323 459 22 29 8,236 DE KALB 111 256 25 1 3 3 391 JACKSON 12,354 25,116 1,543 27 103 39,143 PLATTE 773 1,672 183 4 6 2,299 ST LEEFERSON 2,864 5,735 485 12 29 9,125 ST LEGION FRANKLIN 1,409 2,879 217 4 16 4,525 ST LEGION FRANKLIN 1,409 2,879 217 4 16 4,525 ST LEGION FRANKLIN 1,409 2,879 217 4 16 4,525 ST LEGION FRANKLIN 1,409 2,879 217 4 16 4,525 ST CHARLES 2,646 5,887 563 10 35 9,144 ST LOUIS COUNTY 11,415 25,573 1,749 32 77 38,844 ST LOUIS COUNTY 11,415 25,573 1,749 32 77 38,844 ST LOUIS COUNTY 11,415 25,573 1,749 32 77 38,844 ST LOUIS COUNTY 11,415 25,573 1,749 32 77 38,844 ST LOUIS COUNTY 11,415 25,573 1,749 32 77 38,844 ST LOUIS COUNTY 11,415 25,573 1,749 32 77 38,844 ST LOUIS COUNTY 11,415 25,573 1,749 32 77 38,844 ST LOUIS COUNTY 11,415 25,573 1,749 32 77 38,844 ST LOUIS COUNTY 11,415 25,573 1,749 32 77 38,844 ST LOUIS COUNTY 11,415 25,573 1,749 32 77 38,844 ST LOUIS COUNTY 11,415 25,573 1,749 32 77 38,844 ST LOUIS COUNTY 11,415 25,573 1,749 32 77 38,844 ST LOUIS COUNTY 11,415 25,573 1,749 32 77 38,844 ST LOUIS COUNTY 11,415 25,573 1,749 32 77 38,844 ST LOUIS COUNTY 11,415 25,573 1,749 32 77 38,844 ST LOUIS COUNTY 11,415 25,573 1,749 32 77 38,844 ST LOUIS COUNTY 11,415 25,573 1,749 32 6 4 178 83,555 UNKNOWN 1 14 20 0 0 1 0 33		HICKORY	149	306	30		1	486
LAWRENCE 683 1,602 90 1 2 2,378		JASPER	2,036	5,218	298	3	21	7,576
MCDONALD		LACLEDE	680	1,587	130	4	13	2,414
MILLER 445 1,035 84 0 4 1,568 MORGAN 337 786 72 0 5 1,200 NEWTON 826 2,288 157 2 13 3,286 OZARK 192 504 41 0 1 733 POLK 476 1,120 95 2 8 1,70° ST CLAIR 169 297 23 2 1 49 STONE 409 961 84 0 6 1,460 TANEY 874 2,418 204 4 12 3,512 VERNON 324 781 71 1 4 1,18° WEBSTER 563 1,406 102 1 10 2,08° KC REGION ANDREW 171 384 27 0 1 58° BUCHANAN 1,691 3,405 183 5 12 5,29° CLAY </td <td></td> <td>LAWRENCE</td> <td>683</td> <td>1,602</td> <td>90</td> <td>1</td> <td>2</td> <td>2,378</td>		LAWRENCE	683	1,602	90	1	2	2,378
MORGAN 337 786 72 0 5 1,200 NEWTON 826 2,288 157 2 13 3,286 OZARK 192 504 41 0 1 733 POLK 476 1,120 95 2 8 1,70 ST CLAIR 169 297 23 2 1 499 STONE 409 961 84 0 6 1,460 TANEY 874 2,418 204 4 12 3,512 VERNON 324 781 71 1 4 1,18 WEBSTER 563 1,406 102 1 10 2,08 SW TOTAL 16,807 41,067 3,115 47 226 61,26 KC REGION ANDREW 171 384 27 0 1 580 BUCHANAN 1,691 3,405 183 5 12 5,290 CLAY 2,405 5,323 459 22 29 8,236 DE KALB 111 256 25 1 3 390 JACKSON 12,354 25,116 1,543 27 103 39,140 PLATTE 773 1,672 183 4 6 2,634 KC TOTAL 17,505 36,156 2,420 59 154 56,290 STL REGION FRANKLIN 1,409 2,879 217 4 16 4,525 STL REGION FRANKLIN 1,409 2,879 217 4 16 4,525 STL REGION 1,415 25,573 1,749 32 77 38,840 ST LOUIS COUNTY 11,415 25,573 1,749 32 77 38,840 STL LOUIS CITY 7,610 13,801 478 6 21 21,916 STL TOTAL 25,944 53,875 3,492 64 178 83,555 UNKNOWN 14 20 0 1 0 33		MCDONALD	455	1,164	56	1	3	1,679
NEWTON		MILLER	445	1,035	84	0	4	1,568
OZARK 192 504 41 0 1 736 POLK 476 1,120 95 2 8 1,70° ST CLAIR 169 297 23 2 1 499 STONE 409 961 84 0 6 1,46° TANEY 874 2,418 204 4 12 3,512 VERNON 324 781 71 1 4 1,18° WEBSTER 563 1,406 102 1 10 2,08° KC REGION ANDREW 171 384 27 0 1 58° KC REGION ANDREW 171 344 27 0 1 58° BUCHANAN 1,691 3,405 183 5 12 5,299 CLAY 2,405 5,323 459 22 29 8,238 DE KALB 111 256 25 1 3 399 <td< td=""><td></td><td>MORGAN</td><td>337</td><td>786</td><td>72</td><td>0</td><td>5</td><td>1,200</td></td<>		MORGAN	337	786	72	0	5	1,200
POLK		NEWTON	826	2,288	157		13	3,286
ST CLAIR 169 297 23 2 1 492 STONE 409 961 84 0 6 1,460 TANEY 874 2,418 204 4 12 3,512 VERNON 324 781 71 1 4 1,18° VERSTER 563 1,406 102 1 10 2,082 SW TOTAL 16,807 41,067 3,115 47 226 61,266 KC REGION ANDREW 171 384 27 0 1 583 BUCHANAN 1,691 3,405 183 5 12 5,296 CLAY 2,405 5,323 459 22 29 8,233 DE KALB 111 256 25 1 3 396 JACKSON 12,354 25,116 1,543 27 103 39,145 EVLATTE 773 1,672 183 4 6								738
STONE 409 961 84 0 6 1,460 TANEY 874 2,418 204 4 12 3,512 VERNON 324 781 71 1 4 1,18° WEBSTER 563 1,406 102 1 10 2,08° SW TOTAL 16,807 41,067 3,115 47 226 61,26° KC REGION ANDREW 171 384 27 0 1 58° BUCHANAN 1,691 3,405 183 5 12 5,29° CLAY 2,405 5,323 459 22 29 8,23° DE KALB 111 256 25 1 3 39° JACKSON 12,354 25,116 1,543 27 103 39,14° PLATTE 773 1,672 183 4 6 2,636 KC TOTAL 17,505 36,156 2,420 59 154				1,120				1,701
TANEY 874 2,418 204 4 12 3,512 VERNON 324 781 71 1 4 1,18° WEBSTER 563 1,406 102 1 10 2,08° SW TOTAL 16,807 41,067 3,115 47 226 61,26° KC REGION ANDREW 171 384 27 0 1 58° BUCHANAN 1,691 3,405 183 5 12 5,29° CLAY 2,405 5,323 459 22 29 8,23° DE KALB 111 256 25 1 3 39° JACKSON 12,354 25,116 1,543 27 103 39,14° PLATTE 773 1,672 183 4 6 2,636 KC TOTAL 17,505 36,156 2,420 59 154 56,296 STL REGION FRANKLIN 1,409 2,879 217 4 <td< td=""><td></td><td></td><td></td><td></td><td></td><td></td><td></td><td>492</td></td<>								492
VERNON 324 781 71 1 4 1,18° WEBSTER 563 1,406 102 1 10 2,08° SW TOTAL 16,807 41,067 3,115 47 226 61,26° KC REGION ANDREW 171 384 27 0 1 58° BUCHANAN 1,691 3,405 183 5 12 5,296 CLAY 2,405 5,323 459 22 29 8,23° DE KALB 111 256 25 1 3 39° JACKSON 12,354 25,116 1,543 27 103 39,14° PLATTE 773 1,672 183 4 6 2,636 KC TOTAL 17,505 36,156 2,420 59 154 56,294 STL REGION FRANKLIN 1,409 2,879 217 4 16 4,525 ST CHARLES 2,646 5,735 485								
WEBSTER 563 1,406 102 1 10 2,082 SW TOTAL 16,807 41,067 3,115 47 226 61,262 KC REGION ANDREW 171 384 27 0 1 583 BUCHANAN 1,691 3,405 183 5 12 5,296 CLAY 2,405 5,323 459 22 29 8,236 DE KALB 111 256 25 1 3 396 JACKSON 12,354 25,116 1,543 27 103 39,143 PLATTE 773 1,672 183 4 6 2,638 KC TOTAL 17,505 36,156 2,420 59 154 56,294 STL REGION FRANKLIN 1,409 2,879 217 4 16 4,525 ST CHARLES 2,646 5,887 563 10 35 9,14* ST LOUIS COUNTY 11,415 25,5				,				3,512
SW TOTAL 16,807 41,067 3,115 47 226 61,262 KC REGION ANDREW 171 384 27 0 1 583 BUCHANAN 1,691 3,405 183 5 12 5,296 CLAY 2,405 5,323 459 22 29 8,236 DE KALB 111 256 25 1 3 396 JACKSON 12,354 25,116 1,543 27 103 39,143 PLATTE 773 1,672 183 4 6 2,638 KC TOTAL 17,505 36,156 2,420 59 154 56,294 STL REGION FRANKLIN 1,409 2,879 217 4 16 4,525 JEFFERSON 2,864 5,735 485 12 29 9,125 ST LOUIS COUNTY 11,415 25,573 1,749 32 77 38,846 ST LOUIS CITY 7,610 13,801 47								
KC REGION ANDREW 171 384 27 0 1 583 BUCHANAN 1,691 3,405 183 5 12 5,296 CLAY 2,405 5,323 459 22 29 8,236 DE KALB 111 256 25 1 3 39,64 JACKSON 12,354 25,116 1,543 27 103 39,143 PLATTE 773 1,672 183 4 6 2,638 KC TOTAL 17,505 36,156 2,420 59 154 56,294 STL REGION FRANKLIN 1,409 2,879 217 4 16 4,525 JEFFERSON 2,864 5,735 485 12 29 9,126 ST LOUIS COUNTY 11,415 25,573 1,749 32 77 38,846 ST LOUIS CITY 7,610 13,801 478 6 21 21,916 STL TOTAL 25,944 53,875 <td></td> <td></td> <td></td> <td>,</td> <td></td> <td></td> <td></td> <td></td>				,				
BUCHANAN 1,691 3,405 183 5 12 5,296 CLAY 2,405 5,323 459 22 29 8,236 DE KALB 111 256 25 1 3 396 JACKSON 12,354 25,116 1,543 27 103 39,143 PLATTE 773 1,672 183 4 6 2,638 KC TOTAL 17,505 36,156 2,420 59 154 56,294 STL REGION FRANKLIN 1,409 2,879 217 4 16 4,525 JEFFERSON 2,864 5,735 485 12 29 9,125 ST CHARLES 2,646 5,887 563 10 35 9,147 ST LOUIS COUNTY 11,415 25,573 1,749 32 77 38,846 STL TOTAL 25,944 53,875 3,492 64 178 83,553 UNKNOWN 14 20 0								
CLAY 2,405 5,323 459 22 29 8,236 DE KALB 111 256 25 1 3 396 JACKSON 12,354 25,116 1,543 27 103 39,143 PLATTE 773 1,672 183 4 6 2,638 KC TOTAL 17,505 36,156 2,420 59 154 56,294 STL REGION FRANKLIN 1,409 2,879 217 4 16 4,525 JEFFERSON 2,864 5,735 485 12 29 9,125 ST CHARLES 2,646 5,887 563 10 35 9,14* ST LOUIS COUNTY 11,415 25,573 1,749 32 77 38,846 ST LOUIS CITY 7,610 13,801 478 6 21 21,916 STL TOTAL 25,944 53,875 3,492 64 178 83,553 UNKNOWN 14 20 0 <td>KC REGION</td> <td></td> <td></td> <td></td> <td></td> <td></td> <td></td> <td></td>	KC REGION							
DE KALB 111 256 25 1 3 396 JACKSON 12,354 25,116 1,543 27 103 39,143 PLATTE 773 1,672 183 4 6 2,638 KC TOTAL 17,505 36,156 2,420 59 154 56,294 STL REGION FRANKLIN 1,409 2,879 217 4 16 4,528 JEFFERSON 2,864 5,735 485 12 29 9,128 ST CHARLES 2,646 5,887 563 10 35 9,144 ST LOUIS COUNTY 11,415 25,573 1,749 32 77 38,846 ST LOUIS CITY 7,610 13,801 478 6 21 21,916 STL TOTAL 25,944 53,875 3,492 64 178 83,553 UNKNOWN 14 20 0 1 0 36								
JACKSON 12,354 25,116 1,543 27 103 39,143 PLATTE 773 1,672 183 4 6 2,638 KC TOTAL 17,505 36,156 2,420 59 154 56,294 STL REGION FRANKLIN 1,409 2,879 217 4 16 4,525 JEFFERSON 2,864 5,735 485 12 29 9,125 ST CHARLES 2,646 5,887 563 10 35 9,147 ST LOUIS COUNTY 11,415 25,573 1,749 32 77 38,846 ST LOUIS CITY 7,610 13,801 478 6 21 21,916 STL TOTAL 25,944 53,875 3,492 64 178 83,553 UNKNOWN 14 20 0 1 0 35								·
PLATTE 773 1,672 183 4 6 2,638 KC TOTAL 17,505 36,156 2,420 59 154 56,294 STL REGION FRANKLIN 1,409 2,879 217 4 16 4,525 JEFFERSON 2,864 5,735 485 12 29 9,125 ST CHARLES 2,646 5,887 563 10 35 9,14° ST LOUIS COUNTY 11,415 25,573 1,749 32 77 38,846 ST LOUIS CITY 7,610 13,801 478 6 21 21,916 STL TOTAL 25,944 53,875 3,492 64 178 83,553 UNKNOWN 14 20 0 1 0 35								
KC TOTAL 17,505 36,156 2,420 59 154 56,294 STL REGION FRANKLIN 1,409 2,879 217 4 16 4,526 JEFFERSON 2,864 5,735 485 12 29 9,126 ST CHARLES 2,646 5,887 563 10 35 9,147 ST LOUIS COUNTY 11,415 25,573 1,749 32 77 38,846 ST LOUIS CITY 7,610 13,801 478 6 21 21,916 STL TOTAL 25,944 53,875 3,492 64 178 83,553 UNKNOWN 14 20 0 1 0 35								
STL REGION FRANKLIN 1,409 2,879 217 4 16 4,526 JEFFERSON 2,864 5,735 485 12 29 9,126 ST CHARLES 2,646 5,887 563 10 35 9,147 ST LOUIS COUNTY 11,415 25,573 1,749 32 77 38,846 ST LOUIS CITY 7,610 13,801 478 6 21 21,916 STL TOTAL 25,944 53,875 3,492 64 178 83,553 UNKNOWN 14 20 0 1 0 38								
JEFFERSON 2,864 5,735 485 12 29 9,126 ST CHARLES 2,646 5,887 563 10 35 9,144 ST LOUIS COUNTY 11,415 25,573 1,749 32 77 38,846 ST LOUIS CITY 7,610 13,801 478 6 21 21,916 STL TOTAL 25,944 53,875 3,492 64 178 83,553 UNKNOWN 14 20 0 1 0 36	STI DECION							
ST CHARLES 2,646 5,887 563 10 35 9,14° ST LOUIS COUNTY 11,415 25,573 1,749 32 77 38,846 ST LOUIS CITY 7,610 13,801 478 6 21 21,916 STL TOTAL 25,944 53,875 3,492 64 178 83,553 UNKNOWN 14 20 0 1 0 36	OIL KEGIUN		, ,	,				
ST LOUIS COUNTY 11,415 25,573 1,749 32 77 38,846 ST LOUIS CITY 7,610 13,801 478 6 21 21,916 STL TOTAL 25,944 53,875 3,492 64 178 83,553 UNKNOWN 14 20 0 1 0 36								
ST LOUIS CITY 7,610 13,801 478 6 21 21,916 STL TOTAL 25,944 53,875 3,492 64 178 83,553 UNKNOWN 14 20 0 1 0 38								
STL TOTAL 25,944 53,875 3,492 64 178 83,553 UNKNOWN 14 20 0 1 0 35								
UNKNOWN 14 20 0 1 0 35								
	LINKNO///N	OIL IOIAL						
					•	·		296,225

TABLE 13 FAMILY MO HEALTHNET CHILDREN MAY 2017

		NON CHIP	CHIP	CHIP				TOTAL
		POVERTY	NON-PREMIUM	PREMIUM	MHF	TMH	NEWBORNS	CHILDREN
NW REGION	ATCHISON	262	0	24	98	0	38	422
	CALDWELL	517	1	42	219	0	75	854
	CARROLL	496	2	51	229	0	59	837
	CASS	4,783	38	542	2,600	0	649	8,612
	CHARITON	417	2	45	189	0	49	702
	CLINTON	941	3	81	509	0	165	1,699
	COOPER	1,046	10	109	391	0	122	1,678
	DAVIESS	546	3	51	282	0	83	965
	GENTRY	418	0	50	146	0	66	680
	GRUNDY	657	1	55	273	0	105	1,091
	HARRISON	688	5	66	264	0	97	1,120
	HOLT	244	1	29	83	0	30	387
	JOHNSON	2,144	1	176	1,130	0	281	3,732
	LAFAYETTE	1,807	4	197	974		266	3,248
	LINN LIVINGSTON	806 771	1 6	48 82	308 390	0	100 111	1,263 1,360
	MERCER	155	0	21	91	0	16	283
	NODAWAY	736	8	117	259	0	112	1,232
	PETTIS	3,632	5	236	1,802	0	472	6,147
	PUTNAM	281	0	24	113	0	42	460
	RAY	1,152	14	97	665	0	155	2,083
	SALINE	1,533	6	110	775	0	206	2,630
	SULLIVAN	378	4	18	249	0	66	715
	WORTH	107	0	14	59	0	14	194
	NW TOTAL	24,517	115	2,285	12,098	0	3,379	42,394
NE REGION	ADAIR	1,335	7	139	580	0	238	2,299
	AUDRAIN	1,557	13	113	746	0	229	2,658
	BOONE	7,245	37	703	3,606	0	1,101	12,692
	CALLAWAY	2,356	2	180	1,186	0	330	4,054
	CLARK	464	1	55	218	0	44	782
	COLE	3,625	12	304	2,140	0	540	6,621
	GASCONADE	879	6	84	333	0	107	1,409
	HOWARD	616	1	83	206	0	87	993
	KNOX	254	3	31	53	0	34	375
	LEWIS	495	5	45	218	0	75	838
	LINCOLN	2,943	23	233	1,779	0	473	5,451
	MACON	981	4	118	348	0	128	1,579
	MARION	1,940	13	164	899	0	300	3,316
	MONITEAU	927	5	84	345		110	1,471
	MONROE	481	3	54	228	0	88	854
	MONTGOMERY	688	5	72	406	0	107	1,278
	OSAGE	457	15	35	189 464	0	57	753
	PIKE	1,161	7	98		0	178	1,908
	RALLS RANDOLPH	433 1,756	0 10	56 158	215 879	0	57 269	761 3,072
	SCHUYLER	273	0	32	151	0	50	506
	SCOTLAND	313	1	64	151	0	46	578
	SHELBY	466	1	63	141	0	55	726
	WARREN	1,831	5	175	1,206	0	258	3,475
	NE TOTAL	33,476	179	3,143	16,690	0	4,961	58,449
SE REGION	BOLLINGER	948	10	95	477	0	117	1,647
0211201011	BUTLER	3,575	5	295	2,223	0	601	6,699
	CAPE GIRARDEAU	4,021	13	340	2,195	0	641	7,210
	CARTER	615	2	47	239	0	75	978
	CRAWFORD	1,770	4	145	1,127	0	273	3,319
	DENT	1,173	3	108	642	0	152	2,078
	DUNKLIN	2,991	10	160	2,406	0	463	6,030
	HOWELL	3,467	7	282	1,858	0	523	6,137
	IRON	791	1	48	426	0	97	1,363
	MADISON	994	8	79	436	0	131	1,648
	MARIES	430	2	26	238	0	57	753

TABLE 13 FAMILY MO HEALTHNET CHILDREN MAY 2017

		NON CHIP	CHIP	CHIP				TOTAL
		POVERTY	NON-PREMIUM	PREMIUM	MHF	TMH	NEWBORNS	CHILDREN
SE REGION	MISSISSIPPI	1,201	7	77	728	0	170	2,183
	NEW MADRID	1,504	4	89	851	0	222	2,670
	OREGON	984	10	80	541	0	126	1,741
	PEMISCOT	1,739	3	72	1,476	0	277	3,567
	PERRY	1,009	0	83	536	0	139	1,767
	PHELPS	2,599	9	222	1,325	0	353	4,508
	PULASKI	2,142	11	207	1,286	0	339	3,985
	REYNOLDS RIPLEY	464	0 5	29 108	235 745	0	50 199	778
	ST FRANCOIS	1,296 4,295	16	267	2,513	0	653	2,353 7,744
	STE GENEVIEVE	908	2	57	534	0	124	1,625
	SCOTT	3.134	10	187	2.141	0	459	5,931
	SHANNON	753	0	71	378	0	95	1,297
	STODDARD	2,157	13	243	1,170	0	311	3,894
	TEXAS	1.700	8	111	956	0	235	3,010
	WASHINGTON	1,919	9	111	1,152	0	315	3,506
	WAYNE	1,064	11	80	526	0	176	1,857
	WRIGHT	1,768	7	170	902	0	234	3,081
	SE TOTAL	51,411	190	3,889	30,262	0	7,607	93,359
SW REGION	BARRY	2,946	11	137	1,350	0	389	4,833
	BARTON	950	8	76	411	0	105	1,550
	BATES	971	4	90	517	0	129	1,711
	BENTON	1,147	1	95	570	0	155	1,968
	CAMDEN	2,654	13	271	1,099	0	307	4,344
	CEDAR	1,123	8	74	487	0	166	1,858
	CHRISTIAN	5,118	19	549	1,941	0	603	8,230
	DADE	583	4	46	222	0	58	913
	DALLAS	1,136	3	145	557	0	151	1,992
	DOUGLAS	1,132	7	109	522	0	148	1,918
	GREENE	16,768	67	1,283	8,006	0	2,531	28,655
	HENRY	1,454	14	120	703	0	200	2,491
	HICKORY	585	9	48	276	0	75	993
	JASPER	9,289	26	521	4,515	0	1,413	15,764
	LACLEDE	2,941	14	271	1,333	0	506	5,065
	LAWRENCE	3,051 2,239	12 5	176	1,455	0	441	5,135
	MCDONALD MILLER	1,841	13	109 163	1,076 847	0	315 256	3,744 3,120
	MORGAN	1,480	4	149	706	0	184	2.523
	NEWTON	4,257	23	289				7,050
	OZARK	918	3	80	,	0	92	1,466
	POLK	2,162	9	189	1,025	0	301	3,686
	ST CLAIR	592	4	39	298		88	1,021
	STONE	1,794	8	164		0	231	2,990
	TANEY	4,434	21	376		0	588	7,065
	VERNON	1,437	5	137	698	0	227	2,504
	WEBSTER	2,722	10	195	1,155	0	353	4,435
	SW TOTAL	75,724	325	5,901	34,467	0	10,607	127,024
KC REGION	ANDREW	640	5	52	359		106	1,162
	BUCHANAN	5,769	16	333	3,706	0	1,059	10,883
	CLAY	9,593	51	932	4,874	0	1,271	16,721
	DE KALB	455	1	45	207	0	65	773
	JACKSON	44,009	203	2,781	29,703	0	6,762	83,458
	PLATTE	2,892	15	342	1,535	0	433	5,217
071 5-5:-:	KC TOTAL	63,358	291	4,485	40,384	0	9,696	118,214
STL REGION	FRANKLIN	5,197	25	411	2,694	0	857	9,184
	JEFFERSON	9,863	45	889	5,340		1,542	17,679
	ST CHARLES	10,329	61	1,036			1,433	18,111
	ST LOUIS COUNTY	44,344	183	2,973	25,274	0	6,659	79,433
	ST LOUIS CITY	23,136	41	786	,	0	3,888	45,862
LINIKNIONANI	STL TOTAL	92,869	355	6,095	56,571	0	14,379	170,269
UNKNOWN		241 416	1 455	25.709			50,620	102
STATEWIDE		341,416	1,455	25,798	190,512	0	50,630	609,811

TABLE 14 FAMILY MO HEALTHNET PARENTS/CARETAKERS MAY 2017

CAR CAS CHA CLIN COC DAV GEN GRU HAR HOL JOH LAFA LINN LIVIN MER NOD PET PUTI RAY SALI SULI WOF NW NE REGION ADA AUD BOO	LDWELL RROLL SS JARITON INTON JOPER VIESS ENTRY RUNDY RRISON DLT HNSON FAYETTE JIN VINGSTON ERCER JOAWAY TTIS TNAM	MHF 67 134 139 1,414 104 279 225 136 83 176 146 46 657 512 184 219	TMH 0 0 0 0 0 0 0 0 0 0 0 0 0 0 0 0 0 0	MPW 14 33 29 310 24 65 56 33 16 40 32	HEALTH 27 48 36 355 31 104 77 50 37	HEALTH 25 37 61 517 42 94 140 47 45	CARETAKERS 133 252 265 2,596 201 542 498 266 181
CALI CAR CAS CHA CLIN COC DAV GEN GRU HAR HOL JOHI LAFA LINN LIVIN MER NOD PET PUT RAY SALI SULI WOF NW NE REGION ADA AUD BOO	LDWELL RROLL SS JARITON INTON JOPER VIESS ENTRY RUNDY RRISON DLT HNSON FAYETTE JIN VINGSTON ERCER JOAWAY TTIS TNAM	134 139 1,414 104 279 225 136 83 176 146 46 657 512	0 0 0 0 0 0 0 0	33 29 310 24 65 56 33 16 40	48 36 355 31 104 77 50	37 61 517 42 94 140 47	252 265 2,596 201 542 498 266
CAR CAS CHA CLIN COC DAV GEN GRU HAR HOL JOH LAFA LINN LIVIN MER NOD PET PUT RAY SALI SULI WOF NW NE REGION ADA AUD BOO	RROLL SS JARITON INTON JOPER VIESS ENTRY RUNDY RRISON DLT HNSON FAYETTE JIN VINGSTON ERCER DDAWAY TTIS TNAM	139 1,414 104 279 225 136 83 176 146 46 657 512	0 0 0 0 0 0 0 0	29 310 24 65 56 33 16 40	36 355 31 104 77 50 37	61 517 42 94 140 47 45	265 2,596 201 542 498 266
CAS CHA CLIN COC DAV GEN GRU HAR HOL JOHI LAFA LINN LIVIN MER NOD PET PUTI RAY SALI SULI WOF NW NE REGION ADA AUD BOO	SS IARITON INTON IOPER VIESS INTRY RUNDY RRISON DLT HNSON FAYETTE IN VINGSTON ERCER DDAWAY TTIS TNAM	1,414 104 279 225 136 83 176 146 46 657 512	0 0 0 0 0 0 0	310 24 65 56 33 16 40 32	355 31 104 77 50 37	517 42 94 140 47 45	2,596 201 542 498 266
CHA CLIN COC DAV GEN GRU HAR HOL JOHI LAFA LINN LIVIN MER NOD PET PUTI RAY SALI SULI WOF NW NE REGION ADA AUD BOO	ARITON INTON IOPER VIESS ENTRY RUNDY RRISON DIT HNSON FAYETTE IN VINGSTON ERCER DDAWAY TTIS TNAM	104 279 225 136 83 176 146 46 657 512	0 0 0 0 0 0 0	24 65 56 33 16 40 32	31 104 77 50 37	42 94 140 47 45	201 542 498 266
COC DAV GEN GRU HAR HOL JOHI LAF/ LINN LIVIN MER NOD PET PUTI RAY SALI SULI WOF NW NE REGION ADA AUD BOO	OOPER VIESS ENTRY EUNDY RRISON DLT HNSON FAYETTE IN VINGSTON ERCER DDAWAY TTIS TNAM	225 136 83 176 146 46 657 512	0 0 0 0 0	56 33 16 40 32	77 50 37	140 47 45	542 498 266
COC DAV GEN GRU HAR HOL JOHI LAF/ LINN LIVIN MER NOD PET PUTI RAY SALI SULI WOF NW NE REGION ADA AUD BOO	OOPER VIESS ENTRY EUNDY RRISON DLT HNSON FAYETTE IN VINGSTON ERCER DDAWAY TTIS TNAM	225 136 83 176 146 46 657 512	0 0 0 0 0	56 33 16 40 32	77 50 37	47 45	498 266
DAV GEN GRU HAR HOL JOHI LAFA LINN LIVIN MER NOD PET PUTI RAY SALI SULI WOF NW NE REGION ADA AUD BOO	VIESS ENTRY EUNDY RRISON DLT HNSON FAYETTE IN VINGSTON ERCER DDAWAY TTIS TNAM	136 83 176 146 46 657 512 184	0 0 0 0	33 16 40 32	50 37	45	266
GRU HAR HOL' JOHI LAFA LINN LIVIN MER NOD PET PUTI RAY SALI SULI WOF NW NE REGION ADA AUD BOO	RUNDY RRISON DLT HNSON FAYETTE IN VINGSTON ERCER DDAWAY TTIS TNAM	176 146 46 657 512 184	0 0	40 32			181
HAR HOL' JOHI LAFA LINN LIVIN MER NOD PET PUTI RAY SALI SULI WOF NW NE REGION ADA AUD BOO	RRISON DLT HNSON FAYETTE IN //INGSTON ERCER DDAWAY TTIS TNAM	146 46 657 512 184	0 0	32	73	1	101
HOLL JOHI LAFA LINN LIVIN MER NOD PET PUTI RAY SALI SULI WOF NW NE REGION ADA AUD BOO	HNSON FAYETTE IN VINGSTON ERCER DDAWAY TTIS TNAM	46 657 512 184	0			55	344
JOHI LAFA LINN LIVIN MER NOD PET PUTI RAY SALI SULI WOF NW NE REGION ADA AUD BOO	HNSON FAYETTE IN VINGSTON ERCER DDAWAY TTIS TNAM	657 512 184	0		48	57	283
LAFA LINN LIVIN MER NOD PET PUTI RAY SALI SULI WOF NW NE REGION ADA AUD BOO	FAYETTE IN /INGSTON ERCER DDAWAY TTIS TNAM	512 184	_	14	21	21	102
LINN LIVIN MER NOD PET PUTI RAY SALI SULI WOF NW NE REGION ADA AUD BOO	IN /INGSTON ERCER DAWAY TTIS TNAM	184		142	169	240	1,208
LIVIN MER NOD PET PUTI RAY SALI SULI WOF NW NE REGION ADA AUD BOO	VINGSTON ERCER DDAWAY TTIS TNAM		0	106	162	195	975
MER NOD PET PUTI RAY SALI SULI WOF NW NE REGION ADA AUD BOO	RCER DAWAY TTIS TNAM	219	0	46	67	77	374
NOD PET PUTI RAY SALI SULI WOF NW NE REGION ADA AUD BOO	DDAWAY TTIS TNAM		0	62	74	77	432
PET PUTI RAY SALI SULI WOF NW NE REGION ADA AUD BOO	TTIS TNAM	41	0	13	9	13	76
PUTI RAY SALI SULI WOF NW NE REGION ADA AUD BOO	TNAM	174	0	39	63	79	355
RAY SALI SULI WOF NW NE REGION ADA AUD BOO		830	0	248	267	333	1,678
SALI SULI WOF NW NE REGION ADA AUD BOO	V	61	0	23	22	20	126
SULI WOF NW NE REGION ADA AUD BOO	Υ	373	0	92	91	121	677
NE REGION ADA AUD BOO	LINE	411	0	78	114	143	746
NE REGION ADA AUD BOO	LLIVAN	129	0	27	43	34	233
NE REGION ADA AUD BOO	ORTH	35	0	8	3	9	55
AUD BOO	/ TOTAL	6,575	0	1,550	1,991	2,482	12,598
BOO	AIR	395	0	106	172	128	801
	DRAIN	418	0	95	147	147	807
	ONE	1,876	0	535	634	1,091	4,136
CALI	LLAWAY	690	0	157	201	294	1,342
CLAI	ARK	135	0	23	44	43	245
COL	DLE	1,041	0	255	337	457	2,090
GAS	SCONADE	197	0	50	65	102	414
HOW	WARD	104	0	38	47	72	261
KNO		38	0	16	22	18	94
LEW	WIS	136	0	50	41	54	281
	ICOLN	948	0	198	280	360	1,786
	CON	198	0	70	74	102	444
	RION	476	0	138	180		
	NITEAU	204	0	48	58	84	394
	NROE	123	0	33	55	54	265
	NTGOMERY	206	0	41	47	79	373
	AGE	108	0	34	37	48	227
PIKE		262	0	78	108	127	575
RALI		105	0	32	27	60	224
	NDOLPH	494	0	136	152	235	1,017
	HUYLER	74	0	29	25	32	160
	OTLAND	74	0	16	29	27	146
	ELBY	94	0	28	31	46	199
	ARREN	554	0	121	140	207	1,022
	TOTAL	8,950	0	2,327	2,953	4,140	18,370
	LLINGER	261	0	68	66	_	521
	TLER	1,268	0	253	338	403	2,262
	PE GIRARDEAU	1,115	0	286	412	529	2,342
	RTER	123	0	40	47	66	276
	AWFORD	636	0	130	132	172	1,070
DEN		376	0	83	99	133	691
		1,103	0	182	240	317	1,842
	INKLIN	^==		004	000		
IRON	WELL	977	0	304	299	325	1,905
MAR	WELL	977 258 257	0	304 49 59	299 55 84		

TABLE 14 FAMILY MO HEALTHNET PARENTS/CARETAKERS MAY 2017

					EXTENDED WOMEN'S	UNINSURED WOMEN'S	TOTAL PARENTS/
		MHF	TMH	MPW	HEALTH	HEALTH	CARETAKERS
SE REGION	MISSISSIPPI	375	0	78	92	170	715
	NEW MADRID	414	0	109	129	158	810
	OREGON	285	0	58	94	98	535
	PEMISCOT	678	0	140	155	202	1,175
	PERRY	305	0	67	79	108	559
	PHELPS	754	0	167	200	279	1,400
	PULASKI	728	0	137	185	246	1,296
	REYNOLDS	133	0	37	33	55	258
	RIPLEY	409	0	75	116	128	728
	ST FRANCOIS	1,453	0	331	338	553	2,675
	STE GENEVIEVE	294	0	66	77	106	543
	SCOTT	1,065	0	262	252	409	1,988
	SHANNON	219	0	60	48	110	437
	STODDARD	659	0	158	189	257	1,263
	TEXAS	534	0	140	145	182	1,001
	WASHINGTON	670	0	152	164	224	1,210
	WAYNE	307	0	71	96	127	601
	WRIGHT	503	0	144	139	195	981
CW/ DECION	SE TOTAL	16,315	0	3,731	4,330	5,904	30,280
SW REGION	BARRY BARTON	696 237	0	178 52	224 52	240 87	1,338 428
	BATES	284	0	60	52 84	94	522
	BENTON	333	0	74	86	116	609
	CAMDEN	654	0	149	191	264	1,258
	CEDAR	298	0	66	104	98	566
	CHRISTIAN	1,167	0	351	395	555	2,468
	DADE	130	0	33	35	46	244
	DALLAS	338	0	77	88	107	610
	DOUGLAS	291	0	82	118	115	606
	GREENE	4,592	0	1,323	1,609	2,205	9,729
	HENRY	398	0	80	108	174	760
	HICKORY	171	0	44	48	59	322
	JASPER	2,292	0	607	824	935	4,658
	LACLEDE	793	0	221	287	271	1,572
	LAWRENCE	782	0	206	263	244	1,495
	MCDONALD	515	0	118	172	135	940
	MILLER	486	0	113	140	187	926
	MORGAN	392	0	99	93	153	737
	NEWTON	916	0	288	348	411	1,963
	OZARK	203	0	42	66	105	416
	POLK	569	0	137	179	209	1,094
	ST CLAIR	202	0	37	44	52	335
	STONE	485	0	119	141	159	904
	TANEY	987	0	312	378	446	2,123
	VERNON	358	0	92	115	130	695
	WEBSTER	651	0	183	236	247	1,317
	SW TOTAL	19,220	0	5,143	6,428	7,844	38,635
KC REGION	ANDREW	189	0	60	61	63	373
	BUCHANAN	1,887	0	421	579	675	3,562
	CLAY	2,656	0	662	791	1,028	5,137
	DE KALB	129	0	18	49	35	231
	JACKSON	13,494	0	2,793	3,399	4,938	24,624
	PLATTE	857	0	186	266	312	1,621
CTL DECION	KC TOTAL	19,212	0	4,140	5,145	7,051	35,548
STL REGION	FRANKLIN	1,583	0	385	471	554	2,993
	JEFFERSON ST CHADLES	3,233	0	742 629	884 864	1,336	6,195
	ST CHARLES	2,931	0			1,232	5,656
-	ST LOUIS COUNTY ST LOUIS CITY	12,333 8,105	0	2,951 1,681	3,739 1,997	7,036 4,604	26,059 16,387
-	STL TOTAL	8,105 28,185	0	6,388	1,997 7,955	4,604 14,762	57,290
UNKNOWN	OIL IOIAL	28,185	0	6,388	7,955		57,290
STATEWIDE		98,495	0	23,282	28,810		
SIVIEMIDE		30,495	Ü	23,282	20,010	42,192	192,119

TABLE 15 MHABD NON-BLIND APPLICATIONS FOR PERSONS < 65 YEARS OF AGE MAY 2017

						DAYS	S FOR APPI	ICATION F	RESOLUTION	ON		<u> </u>
		#	#	PERCENT	TOTAL	30 DAYS	31-45	46-90	91-105	OVER	% OVER	AVERAGE
	T	APPROVED		REJECTED		OR LESS	DAYS	DAYS	DAYS	105 DAYS		DAYS
NW REGION		4	2	33.3%	6	5	1	0	0			
	CALDWELL	3	5	62.5%	8	2	2	1	0	3		
	CARROLL	5	7	58.3%	12	5	3	1	1	2		
	CASS	37	50	57.5%	87	34	27	11	4	11		51
	CHARITON	2	10	83.3%	12	6	4	1	1	0		32
	CLINTON	14	12	46.2%	26	7	10	3	2	4		
	COOPER	10	11	52.4%	21	9	4	2	3			
	DAVIESS	3	5	62.5%	8	3	2	1	1	1		55
	GENTRY	2	1	33.3%		1	0	2	0	0		
	GRUNDY	9	6	40.0%	15	8	3	3	<u>0</u>	0		45
	HARRISON	3	16	84.2%	19	8 1	1	6				36
-	HOLT JOHNSON	2 21	6 30	75.0% 58.8%	8 51	19	20	3	0 4	<u>2</u> 5		
-	LAFAYETTE	21	21	48.8%	43	18	15		0	5		46
-	LINN	7	2	22.2%	43		2	2	0	0		30
	LIVINGSTON	8	14	63.6%	22	5 6	7	3	1	5		75
	MERCER	2	3	60.0%	5	2	1	1	1	0		44
	NODAWAY	6		64.7%	17	9	3	0	1	4		
-	PETTIS	27	11 39	59.1%	66	23	25	4	7	7		
	PUTNAM	27	39 4	66.7%	6	23 5		0	0	0		11
	RAY	17	14	45.2%	31	9	13	5	1	3		56
	SALINE	8	18	69.2%	26	8	9	5	0	4		
	SULLIVAN	2	6	75.0%	8	3	4	1	0	0		34
	WORTH	2	0	0.0%	2	0	2	0	0	0	,.	
	NW TOTAL	218	293	57.3%	511	196	163	64	28	60		
NE REGION	ADAIR	18	19	51.4%	37	18	9	4	1	5		
IVE REGION	AUDRAIN	16	18	52.9%	34	13	14	0	2	5		50
	BOONE	90	120	57.1%	210	74	67	31	8	30		
	CALLAWAY	39	32	45.1%	71	30	18	8	4	11		
	CLARK	3	5	62.5%	8	5	2	1	0	0		34
	COLE	39	49	55.7%	88	31	33	7	5	12		
	GASCONADE	9	10	52.6%	19	4	5	4	2	4		
	HOWARD	2	9	81.8%	11	2	5	1	1	2		58
	KNOX	1	2	66.7%	3	0	1	1	0	1	-	
	LEWIS	7	13	65.0%	20	5	7	5	0	3		54
	LINCOLN	30	32	51.6%	62	22	25	7	2	6		45
	MACON	7	8	53.3%	15	7	6	0	0	2	13.3%	
	MARION	34	29			30		5	5			
	MONITEAU	6	13	68.4%	19	9	5	2	2			
	MONROE	5	3	37.5%	8	1	2	3	2		25.0%	
	MONTGOMERY	5	5		10	5	4	0	0	1		
	OSAGE	3	5		8	3	3	2	0			-
	PIKE	7	10		17	10	5	0	1	1		-
	RALLS	1	10	90.9%	11	3	6	2	0	0	0.0%	
	RANDOLPH	25	15	37.5%	40	16	11	6	5	2	17.5%	-
	SCHUYLER	1	4	80.0%	5	1	1	1	1	1		-
	SCOTLAND	2	0	0.0%	2	0	1	0	0	1	50.0%	-
	SHELBY	0	7	100.0%	7	0	5	1	0	1	14.3%	-
	WARREN	18	17	48.6%	35	13	11	4	2	5	20.0%	-
	NE TOTAL	368	435	54.2%	803	302	265	95	43	98	17.6%	50
SE REGION	BOLLINGER	7	17	70.8%	24	5	12	3	1	3	16.7%	
	BUTLER	52	42	44.7%	94	40	28	8	1	17	19.1%	56
	CAPE GIRARDEAU	45	59	56.7%	104	37	43	10	1	13	13.5%	49
	CARTER	7	1	12.5%	8	7	0	0	0	1	12.5%	27
	CRAWFORD	21	25	54.3%	46	17	21	3	4	1	10.9%	
	DENT	20	22	52.4%	42	17	12	3	4	6	23.8%	
	DUNKLIN	43	55	56.1%	98	44	34	5	9	6	15.3%	
	HOWELL	33	54	62.1%	87	32	26	13	4	12	18.4%	
	IRON	12	7	36.8%	19	11	2	3	3	0	15.8%	37
	MADISON	14	14	50.0%	28	13	1	4	5	5	35.7%	61
	MARIES	6	2	25.0%	8	3	2	1	1	1	25.0%	61

TABLE 15 MHABD NON-BLIND APPLICATIONS FOR PERSONS < 65 YEARS OF AGE MAY 2017

						DAYS	S FOR APPL	ICATION F	RESOLUTION	ON		
		#	#	PERCENT	TOTAL	30 DAYS	31-45	46-90	91-105	OVER	% OVER	AVERAGE
	T	APPROVED	REJECTED	REJECTED		OR LESS	DAYS	DAYS	DAYS	105 DAYS		DAYS
SE REGION	MISSISSIPPI	12	15	55.6%	27	19	4	2	1	1	7.4%	_
	NEW MADRID	15	25	62.5%	40	9	20	3	2	6		
	OREGON	11	19	63.3%	30	14	13	0	1	2		
	PENISCOT	18	31	63.3%	49	21	13	8	1	6		52
	PERRY	9	18	66.7%	27	12	9	2	2	2		43
	PHELPS	42	40	48.8%	82	30	25	14	6	7	15.9%	
	PULASKI	22	34	60.7%	56	22	17	6	2	9		
	REYNOLDS	7	10	58.8%	17	5	6 17	4	1	1	11.8%	42
	RIPLEY ST FRANCOIS	16	24	60.0%	40	14		4	0 4	5		
		43 6	68 15	61.3%	111 21	49 8	30 8	17	0	11 1	13.5% 4.8%	45 34
	STE GENEVIEVE SCOTT	36	48	71.4% 57.1%	84	38	o 17	4 17	1	•		
	SHANNON	7	12	63.2%	19	8	3	2	1	11 5	14.3% 31.6%	
	STODDARD	22	38	63.3%	60	18	25	8	2	7	15.0%	52
	TEXAS	22	28	56.0%	50	22	11	7	4	6		54
	WASHINGTON	28	35	55.6%	63	16	27	7	1	12	20.6%	63
	WAYNE	8	19	70.4%	27	7	9	6	1	4	18.5%	61
	WRIGHT	17	19	48.5%	33	12	11	2	3	5		
	SE TOTAL	601	793	56.9%	1,394	550	446	166	66	166	16.6%	
SW REGION	BARRY	36	37	50.7%	73	31	29	2	5	6		•
OW REGION	BARTON	7	12	63.2%	19	5	5	2	3	4		81
	BATES	13	13	50.0%	26	11	9	4	1	1		44
	BENTON	30	19	38.8%	49	21	16	9	0	3		39
	CAMDEN	19	23	54.8%	42	15	16	6	1	4		44
	CEDAR	12	8	40.0%	20	5	6	4	2	3		
	CHRISTIAN	33	33	50.0%	66	27	14	11	7	7	21.2%	55
	DADE	3	8	72.7%	11	1	5	1	1	3		93
	DALLAS	14	22	61.1%	36	17	12	1	0	6		
	DOUGLAS	13	15	53.6%	28	12	11	0	2	3		47
	GREENE	209	259	55.3%	468	179	144	55	23	67	19.2%	53
	HENRY	22	28	56.0%	50	20	14	8	4	4	16.0%	
	HICKORY	7	14	66.7%	21	10	7	3	0	1	4.8%	35
	JASPER	91	123	57.5%	214	73	79	21	16	25	19.2%	52
	LACLEDE	37	45	54.9%	82	36	21	12	4	9	15.9%	47
	LAWRENCE	30	46	60.5%	76	30	25	8	4	9	17.1%	51
	MCDONALD	11	27	71.1%	38	18	13	6	1	0	2.6%	31
	MILLER	24	27	52.9%	51	18	13	13	0	7	13.7%	57
	MORGAN	19	24	55.8%	43	24	18	1	0	0	0.0%	24
	NEWTON	35	58	62.4%	93	37	36	12	2	6	8.6%	42
	OZARK	8	5	38.5%	13	6	4	0	2	1	23.1%	47
	POLK	21	24	53.3%	45	20	9	6	4	6	22.2%	49
	ST CLAIR	4	6	60.0%	10	6	3	1	0	0		
	STONE	14	17	54.8%	31	13	10	1	2	5	22.6%	
	TANEY	48	62	56.4%	110	39	37	12	11	11	20.0%	
	VERNON	24	20	45.5%	44	18	13	3	0	10		
	WEBSTER	16	33	67.3%	49	14	20	6	4	5		
	SW TOTAL	800	1,008	55.8%	1,808	706	589	208	99	206	16.9%	
KC REGION	ANDREW	6	6	50.0%	12	5	4	0	2	1	25.0%	
	BUCHANAN	75	96	56.1%	171	57	64	27	7	16		
	CLAY	106	107	50.2%	213	96	65	22	8	22	14.1%	
	DE KALB	5	6	54.5%	11	7	0	1	1	2	27.3%	
	JACKSON	514	530	50.8%	1,044	466	306	120	44	108	14.6%	
	PLATTE	22	34	60.7%	56	29	20	4	2	1	5.4%	
	KC TOTAL	728	779	51.7%	1,507	660	459	174	64	150	14.2%	
STL REGION		57	72	55.8%	129	50	50	7	6	16		
	JEFFERSON	114	133	53.8%	247	104	67	39	11	26		
	ST CHARLES	79	118	59.9%	197	83	66	20	5	23	14.2%	
	ST LOUIS COUNTY	608	576	48.6%	1,184	640	336	124	24	60		
	ST LOUIS CITY	653	418	39.0%	1,071	667	245	74	35	50		
	STL TOTAL	1,511	1,317	46.6%	2,828	1,544	764	264	81	175	9.1%	
STATEWIDE		4,226	4,625	52.3%	8,851	3,958	2,686	971	381	855	14.0%	45

TABLE 16 MHABD NON-BLIND APPLICATIONS FOR PERSONS 65+ YEARS OF AGE MAY 2017

		#	#	PERCENT	TOTAL	DAY 30 DAYS	S FOR APP 31-45	LICATION 46-90	RESOLUT 91-105	OVER	% OVER	AVERAGE
			**	_	RESOLVED		DAYS	DAYS	DAYS	105 DAYS		DAYS
NW REGION	ATCHISON	4	2	33.3%	6	4	1	1	0	0	16.7%	30
	CALDWELL	3	5	62.5%	8	3	5	0	0	0	0.0%	31
	CARROLL	1	6	85.7%	7	0	7	0	0	0	0.0%	40
	CASS	22	15	40.5%	37	23	13	1	0	0	2.7%	25
	CHARITON	1	1	50.0%	2	2	0	0	0	0	0.0%	13
	CLINTON	2	2	50.0%	4	2	2	0	0	0	0.0%	25
	COOPER	5	0	0.0%	5	4	0	1	0	0	20.0%	18
	DAVIESS	1	0	0.0%	1	1	0	0	0	0	0.0%	0
	GENTRY	5	0	0.0%	5	4	0	1	0	0	20.0%	10
	GRUNDY	2	3	60.0%	5	4	0	1	0	0	20.0%	33
	HARRISON	1	0		1	1	0	0	0	0	0.0%	0
	HOLT	1	2		3	2	0	1	0	0	33.3%	29
	JOHNSON	4	5		9	4	2	3	0		33.3%	31
	LAFAYETTE	7	5		12	6	5	1	0	_	8.3%	30
	LINN	5	3		8	5	2	1	0	0	12.5%	25
	LIVINGSTON	3	2		5	3	1	1	0	_	20.0%	30
	MERCER	3	2	40.0%	5	2	2	0	0		20.0%	47
	NODAWAY	7	3	30.0%	10	7	2	1	0	0	10.0%	21
	PETTIS	19	14	42.4%	33	17	12	4	0	_	12.1%	24
	PUTNAM	0	2	100.0%	2	0	2	0	0		0.0%	38
	RAY	2	3		5	3	2	0	0	_	0.0%	30
	SALINE	10	11	52.4%	21	17	2	2	0		9.5%	17
	SULLIVAN	2	2	50.0%	4	2	2	0	0		0.0%	29
	WORTH	0	0		0	0	0	0	0	_	0.0%	0
	NW TOTAL	110	88	44.4%	198	116	62	19	0	·	10.1%	26
NE REGION	ADAIR	4	6		10	5	4	0	0		10.0%	32
	AUDRAIN	9	5		14	9	3	2	0		14.3%	24
	BOONE	29	12	29.3%	41	25	12	4	0		9.8%	26
	CALLAWAY	12	8		20	9	9	1	0	·	10.0%	34
	CLARK	3	3		6	2	2	2	0		33.3%	34
	COLE	15	12	44.4%	27	14	12	1	0		3.7%	27
	GASCONADE	2	0		2	1	1	0	0	_	0.0%	32
	HOWARD	1	2		3	2	1	0	0		0.0%	25
	KNOX	1	1	50.0%	2	0	1	1	0	_	50.0%	42 30
	LEWIS	4	3		7	3	3	1	0	_	14.3%	30
	LINCOLN	9	4		13	3	9	1	0		7.7%	
	MACON	3	2		5	2		2			40.0%	38
	MARION MONITEAU	11	3		13 5	4	6 2	3 1	0		23.1% 20.0%	40 26
	MONROE	3	1			4	0	0	0	_	0.0%	
	MONTGOMERY	5				4	3	0	0			23
	OSAGE	0				0	3	0	0			44
	PIKE	7	3		10	8	2	0	0		0.0%	16
-	RALLS	2	0		2	2	0	0	0			14
-	RANDOLPH	15	9		24	12	9	3	0			27
-	SCHUYLER	3	2		5	2	1	1	0		40.0%	42
-	SCOTLAND	5	2			4	3	0	0		0.0%	23
-	SHELBY	4				2	4	0	0			
-	WARREN	4	1		5	3	1	1	0		20.0%	26
-	NE TOTAL	153	88		241	122	92	24	0		11.2%	29
SE REGION	BOLLINGER	2	1		3	1 1	2	0	0			34
32 .KESIOIN	BUTLER	13	8		21	12	7	2	0		9.5%	29
	CAPE GIRARDEAU	17	9			17	9	0	0		0.0%	24
	CARTER	0	_			0	1	0	0			
	CRAWFORD	4			14	7	5	2	0		14.3%	33
	DENT	9	5		14	9	5	0	0		0.0%	21
	DUNKLIN	18	4		22	14	5	3	0		13.6%	26
	HOWELL	11	14		25	15	9	1	0			25
	IRON	5	5			7	2	1	0		10.0%	23
	MADISON	4				3	3	0	0		0.0%	27
	MARIES	2	2			2	2	0	0			16

TABLE 16 MHABD NON-BLIND APPLICATIONS FOR PERSONS 65+ YEARS OF AGE MAY 2017

					A1 2017							
						DAY	S FOR APF	PLICATION	RESOLUT	TON		
		#	#	PERCENT	TOTAL	30 DAYS	31-45	46-90	91-105	OVER		AVERAGE
	1			REJECTED		OR LESS	DAYS	DAYS	DAYS	105 DAYS		DAYS
SE REGION	MISSISSIPPI	3	8		11	4	3	4	0	_		38
	NEW MADRID	3	9		12	4	8	0	0	_	0.070	28
	OREGON	4	4		8	7	1	0	0		0.070	15
	PEMISCOT	8	2		10	9	1	0	0	_		21
	PERRY	2	3		5	2	1	2	0	_		31
	PHELPS	14	12	46.2%	26	12	8	4	0	_		37
	PULASKI	10	9	47.4%	19	9	6	4	0	0	21.1%	30
	REYNOLDS	1	0		1	1	0	0	0		0.070	13
	RIPLEY	6	2		8	5	3	0	0	0	0.0%	20
	ST FRANCOIS	14	15	51.7%	29	16	10	2	0	1	10.3%	36
	STE GENEVIEVE	4	3	42.9%	7	3	3	1	0	0	14.3%	26
	SCOTT	14	8	36.4%	22	10	9	2	0	1	13.6%	39
	SHANNON	3	2	40.0%	5	2	3	0	0	0	0.0%	28
	STODDARD	15	3	16.7%	18	10	4	4	0	0	22.2%	29
	TEXAS	7	3	30.0%	10	4	6	0	0	0	0.0%	29
	WASHINGTON	1	6	85.7%	7	1	4	2	0	0	28.6%	42
	WAYNE	4	1	20.0%	5	3	0	2	0	0	40.0%	33
	WRIGHT	3	3	50.0%	6	4	2	0	0	0	0.0%	28
	SE TOTAL	201	154	43.4%	355	193	122	36	0	4	11.3%	29
SW REGION	BARRY	14	2	12.5%	16	8	5	3	0	0	18.8%	27
	BARTON	4	1	20.0%	5	2	1	2	0	0	40.0%	37
	BATES	2	4	66.7%	6	3	1	1	0	1	33.3%	49
	BENTON	9	10	52.6%	19	8	9	2	0	0	10.5%	30
	CAMDEN	9	5		14	7	5	2	0	0		31
	CEDAR	5	3		8	6	2	0	0			20
	CHRISTIAN	18	18	50.0%	36	17	15	2	1	1	0.070	34
	DADE	3	2		5	4	1	0	0			25
	DALLAS	8	6		14	8	3	3	0	_	0.070	31
	DOUGLAS	3	7	70.0%	10	2	5	3	0		,	42
	GREENE	76	43		119	64	41	14	0			28
	HENRY	70	5		113	7	4	1	0			26
	HICKORY	6	0		6	4	1	1	0			28
	JASPER	34	27	44.3%	61	32	27	2	0			29
	LACLEDE	13	5		18	11	7	0	0		0.070	24
	LAURENCE	8	10		18	9	6	2	1	0	0.070	31
	MCDONALD	11	4		15	11	3	1	0			24
	MILLER	10						2	0		, .	
	MORGAN	5			8	5		0	0	·		
	NEWTON	18			30	21	8	0	0			27
	OZARK	6	6		12	3		2	0		0.0,0	32
	POLK	11	8			9		1	0			29
					19							
	ST CLAIR	6 7	2		8	5	3 7	0	0			21 31
	STONE		9		16	8						
	TANEY	21	9		30	20	7	3	0			21
	VERNON	6	0		6	0	4	1	0			60
	WEBSTER	6	5		11	6	4	1	0			27
KO DECICIO	SW TOTAL	326	212	39.4%	538	288	194	50	2			29
KC REGION	ANDREW	3	6		9	4	5	0	0			
	BUCHANAN	26	19		45	22	17	6	0			31
	CLAY	39	33		72	38	28	6	0			28
	DE KALB	4	1	20.0%	5	3	2	0	0			19
	JACKSON	174	137	44.1%	311	174	108	24	0			28
	PLATTE	16	5		21	10	7	1	2			41
	KC TOTAL	262	201	43.4%	463	251	167	37	2			29
STL REGION		28	14			23	17	2	0			26
	JEFFERSON	40	27	40.3%	67	33	28	5	0			29
	ST CHARLES	35	30		65	36	20	9	0		13.8%	27
	ST LOUIS COUNTY	205	126		331	178	119	33	0			28
	ST LOUIS CITY	109	49	31.0%	158	117	29	11	0	1	7.6%	22
	STL TOTAL	417	246	37.1%	663	387	213	60	0			26
STATEWIDE		1,469	989	40.2%	2,458	1,357	850	226	4	21	10.2%	28

TABLE 17 MHABD BLIND APPLICATIONS MAY 2017

	DAYS FOR APPLICATION RESOLUTION											
		#	#	PERCENT	TOTAL	30 DAYS	31-45	46-90	91-105	OVER	% OVER	AVERAGE
		APPROVED	REJECTED	REJECTED	RESOLVED	OR LESS	DAYS	DAYS	DAYS	105 DAYS	90 DAYS	DAYS
NW REGION		0	0		0	0	0	0	0	0		0
	CALDWELL	0	0	0.0%	0	0	0	0	0	0		0
	CARROLL	0	0	0.0%	0	0	0	0	0	0	0.070	0
	CASS	0	0		0	0	0	0	0	0		0
	CHARITON	0	0		0	0	0	0	0	0		0
	CLINTON	0	0		0	0	0	0	0	0		0
	COOPER	0	0		0	0	0	0	0	0		0
	DAVIESS	0	0		0	0	0	0	0	0		0
	GENTRY	0	0	0.0%	0	0	0	0	0	0		0
	GRUNDY	0	0		0	0	0	0	0	0		0
	HARRISON	0	2	100.0%	2	0	2	0	0	0		44
	HOLT	0	0 1		0	0	0	0	0	1		0 183
	JOHNSON LAFAYETTE	0	0	100.0% 0.0%	0	0	0	0	0	0		103
	LINN	0	0	0.0%	0	0	0	0	0	0		0
	LIVINGSTON	0	0		0	0	0	0	0	0		0
	MERCER	0	1	100.0%	1	0	0	0	0	1	100.0%	121
	NODAWAY	0	0		0	0	0	0	0	0		0
	PETTIS	0		100.0%	2	0	1	1	0	0	0.070	45
	PUTNAM	0			0	0	0	0	0	0		45
	RAY	0	0	0.0%	0	0	0	0	0	0		0
	SALINE	0	0	0.0%	0	0	0	0	0	0		0
	SULLIVAN	0	0		0	0	0	0	0	0		0
	WORTH	0	0		0	0	0	0	0	0		0
	NW TOTAL	0	6	100.0%	6	0	3	1	0	2	0.070	80
NE REGION	ADAIR	0			0	0	0	0	0	0		0
IVE REGION	AUDRAIN	0	0	0.0%	0	0	0	0	0	0		0
	BOONE	1	0	0.0%	1	0	0	1	0	0		50
	CALLAWAY	0	0		0	0	0	0	0	0	0.070	0
	CLARK	0	0		0	0	0	0	0	0		0
	COLE	0	2	100.0%	2	1	1	0	0	0		23
	GASCONADE	0		100.0%	1	1	0	0	0	0	0.0%	14
	HOWARD	0	0	0.0%	0	0	0	0	0	0	0.0%	0
	KNOX	0	0	0.0%	0	0	0	0	0	0		0
	LEWIS	0	1	100.0%	1	0	0	0	0	1	100.0%	355
	LINCOLN	0	2	100.0%	2	0	1	1	0	0	0.0%	47
	MACON	0	0	0.0%	0	0	0	0	0	0	0.0%	0
	MARION	0	0	0.0%	0	0	0	0	0	0	0.0%	0
	MONITEAU	0	0	0.0%	0	0	0	0	0	0	0.0%	0
	MONROE	0	0	0.0%	0	0	0	0	0	0	0.0%	0
	MONTGOMERY	0	0	0.0%	0	0	0	0	0	0	0.0%	0
	OSAGE	0	0	0.0%	0	0	0	0	0	0	0.0%	0
	PIKE	0	0	0.0%	0	0	0	0	0	0	0.0%	0
	RALLS	0			0	0		0	0	0		
	RANDOLPH	0			0			0	0	0		
	SCHUYLER	0			0	0		0	0	0		
	SCOTLAND	0			0	0		0	0	0		
	SHELBY	0			0			0	0	0		
	WARREN	0		100.0%	1	0		1	0	0		
	NE TOTAL	1	7	87.5%	8	2	2	3	0	1		
SE REGION	BOLLINGER	0			0			0	0	0		
	BUTLER	0		100.0%	2	0		0	0	0		
	CAPE GIRARDEAU	0			0	0	0	0	0	0		
	CARTER	0			0			0	0	0		
	CRAWFORD	0			0	0	0	0	0	0		
	DENT	1	0		1	0	0	0	0	1		
	DUNKLIN	0			3	0		1	0	1		
	HOWELL	0			0	0	0	0	0	0		
	IRON	0			0	0		0	0	0		
	MADISON	0			0			0	0	0		0
	MARIES	0	0	0.0%	0	0	0	0	0	0	0.0%	0

TABLE 17 MHABD BLIND APPLICATIONS MAY 2017

						DAY	S FOR API		I RESOLLI	TION		
		#	#	PERCENT	TOTAL	30 DAYS	31-45	46-90	91-105	OVER	% OVER	AVERAGE
		APPROVED	REJECTED	REJECTED	RESOLVED	OR LESS	DAYS	DAYS	DAYS	105 DAYS	90 DAYS	DAYS
SE REGION	MISSISSIPPI	0	0	0.0%	0	0	0	0	0	0	0.0%	0
	NEW MADRID	0	0	0.0%	0	0	0	0	0	0	0.0%	0
	OREGON	0	1	100.0%	1	0	1	0	0	0	0.0%	44
	PEMISCOT	0	3	100.0%	3	1	0	0	1	1	0070	103
	PERRY	0	0	0.0%	0	0	0	0	0	0	0.0%	0
	PHELPS	0	1	100.0%	1	0	0	0	1	0	100.0%	91
	PULASKI	0	0	0.0%	0	0	0	0	0	0	0.0%	0
	REYNOLDS	0	0	0.0%	0	0	0	0	0	0	0.0%	0
	RIPLEY	0	1	100.0%	1	0	0	1	0	0	0.0%	74
	ST FRANCOIS	0	6	100.0%	6	1	3	1	0	1	16.7%	60
	STE GENEVIEVE	0	0	0.0%	0	0	0	0	0	0	0.0%	0
	SCOTT	0	3	100.0%	3	0	1	2	0	0	0.0%	50
	SHANNON	0	1	100.0%	1	0	1	0	0	0	0.0%	44
	STODDARD	0	2	100.0%	2	0	1	1	0	0	0.0%	46
	TEXAS	1	0	0.0%	1	0	0	1	0	0	0.0%	74
	WASHINGTON	0	1	100.0%	1	0	1	0	0	0	0.0%	44
	WAYNE	0	0	0.0%	0	0	0	0	0	0	0.0%	0
	WRIGHT	0	1	100.0%	1	0	1	0	0	0	0.0%	44
	SE TOTAL	2	25	92.6%	27	2	12	7	2	4	22.2%	71
SW REGION	BARRY	0	1	100.0%	1	0	0	1	0	0	0.0%	57
	BARTON	0	1	100.0%	1	0	0	1	0	0	0.0%	50
	BATES	0	0	0.0%	0	0	0	0	0	0	0.0%	0
	BENTON	0	0	0.0%	0	0	0	0	0	0	0.0%	0
	CAMDEN	1	0	0.0%	1	0	0	0	0	1	100.0%	261
	CEDAR	0	0	0.0%	0	0	0	0	0	0	0.0%	0
	CHRISTIAN	0	0	0.0%	0	0	0	0	0	0	0.0%	0
	DADE	0	0	0.0%	0	0	0	0	0	0	0.0%	0
	DALLAS	0	0	0.0%	0	0	0	0	0	0	0.0%	0
	DOUGLAS	0	0	0.0%	0	0	0	0	0	0	0.0%	0
	GREENE	0	9	100.0%	9	1	6	1	0	1	11.1%	50
	HENRY	1	2	66.7%	3	1	1	0	0	1		112
	HICKORY	0	0	0.0%	0	0	0	0	0	0		0
	JASPER	0	2	100.0%	2	0	1	1	0	0	0.0%	44
	LACLEDE	0	1	100.0%	1	0	0	1	0			70
	LAWRENCE	0	0	0.0%	0	0	0	0	0	0		0
	MCDONALD	0	0	0.0%	0	0	0	0	0	0	0.070	0
	MILLER	0		100.0%	3	_	1	2	0	0		53
	MORGAN	0			1			0	0		0.070	
	NEWTON	0		100.0%	2		2	0	0			44
	OZARK	1	0		1	0	-	0	0		0.070	204
	POLK	0		100.0%	2	0	1	1	0			47
	ST CLAIR	0	0	0.0%	0		0	0	0			0
	STONE	0		0.0%	0			0	0			0
	TANEY	2	0	0.0%	2	0		0	0			224
	VERNON	0		0.0%	0		0	0	0			0
	WEBSTER	0		100.0%	2	0	1	1	0			47
	SW TOTAL	5		83.9%	31	2	14	9	0			79
KC REGION	ANDREW	0	0	0.0%	0		0	0	0			0
	BUCHANAN	0		100.0%	2	0		0	0			39
	CLAY	0		100.0%	4		2	2	0			51
	DE KALB	0	2	100.0%	2		2	0	0			44
	JACKSON	1	7	87.5%	8			2	0			143
	PLATTE	0		0.0%	0		0	0	0			0
	KC TOTAL	1	15	93.8%	16	_	8	4	0			94
STL REGION		0	2	100.0%	2	0	1	1	0			45
OTE REGION	JEFFERSON	0		100.0%	4	0		3	0			52
	ST CHARLES	0	3	100.0%	3	0	1	1	0			90
	ST LOUIS COUNTY	1	13	92.9%	14		6	4	0			51
	ST LOUIS COUNTY	0		100.0%	5			0	0			44
	STL TOTAL	1	27	96.4%	28		14	9	0			53
STATEWIDE	OIL IOIAL	10	106	91.4%	116			33	2			73
SIMIEWIDE		10	106	91.4%	110	9	53	აპ		19	10.1%	73

TABLE 18 MO HEALTHNET FOR THE AGED, BLIND AND DISABLED MAY 2017

		SSI-SP, SP ONLY	BP, SAB	SSI, MHABD NON- SPENDDOWN	MHABD SPENDDOWN	TWHA NON-PREMIUM	TWHA PREMIUM	NC, VENDOR CASES	TOTAL PERSONS RECEIVING
NW REGION	ATCHISON	0	2	124	20	1	2	62	211
	CALDWELL	0	5	183	21	0	1	64	274
	CARROLL	0	5	266	39	0	0	81	391
	CASS	0	43	1,335	167	6	14	549	2,114
	CHARITON	0	5	177	30	0	1	160	373
	CLINTON	0	9	297	33	0	7	141	487
	COOPER	0	6	425	71	1	4	147	654
	DAVIESS	0	5	210	22	0	2	34	273
	GENTRY	0	5	182	38	3	4	63	295
	GRUNDY	0	6	346	42	1	4	166	565
	HARRISON	1	5	295	40	0	1	89	431
	HOLT	0	3	91	13	0	4	52	163
	JOHNSON	0	18	773	88	2	10	220	1,111
	LAFAYETTE	0	15	742	147	1	7	275	1,187
	LINN	0	3	442	41	0	3	145	634
	LIVINGSTON	0	12	444	61	4	5	249	775
	MERCER	0	1	96	10	0	0	40	147
	NODAWAY	1	7	359	60	3	3	114	547
	PETTIS	0	37	1,388	161	3	13	550	2,152
	PUTNAM	0	5	154	12	0	0	45	216
	RAY	0	13	465	84	3	3	179	747
	SALINE	0	12	688	126	2	7	217	1,052
	SULLIVAN	0	5	195	20	0	5	130	355
	WORTH	0	0	53	8	0	1	22	84
NE DECION	NW TOTAL	2	227	9,730	1,354	30	101	3,794	15,238
NE REGION	ADAIR	1	21	768	112	1	16	169	1,088
	AUDRAIN	2	21	691	96	1 10	6 57	189	1,006
	BOONE	0	69	3,198	405	_	_	510	4,249
	CALLAWAY CLARK	1 0	13 5	1,007 180	92 16	2	13 3	251 44	1,379 250
	COLE	0	50	1.496	182	2	30	350	2,110
	GASCONADE	0	7	364	44	2	2	169	588
	HOWARD	0	8	291	38	1	1	103	442
	KNOX	0	1	105	11	0	0	69	186
	LEWIS	0	4	227	33	1	2	112	379
	LINCOLN	6	20	1,090	139	6	15	466	1,742
	MACON	0	12	408	67	2	11	135	635
	MARION	2					20		1,852
	MONITEAU	0	1	287	35		1	89	414
	MONROE	0	5		33		3	98	361
	MONTGOMERY	0	13		38	0	2	163	575
	OSAGE	0	13		23	3	3	73	306
	PIKE	0	12	526	76		5	140	760
	RALLS	1	3		33	0	3	83	326
	RANDOLPH	1	18				5	382	1,484
	SCHUYLER	0	0		20	0	0	36	184
	SCOTLAND	0	2	88	13	0	0	31	134
	SHELBY	0	3	161	19	2	2	60	247
	WARREN	0	18	720	86	3	14	97	938
	NE TOTAL	14	336	14,776	1,852	42	214	4,401	21,635
SE REGION	BOLLINGER	0	4	508		0	2	194	790
	BUTLER	2	45		278		15	687	3,528
	CAPE GIRARDEAU	0	40	· ·	237	5	15	679	2,844
	CARTER	0	2	378	50	0	0	78	508
	CRAWFORD	0	19	937	126	1	2	286	1,371
	DENT	0	10			3	5	158	1,068
	DUNKLIN	1	42	2,341	231	2	3	671	3,291
	HOWELL	0	27	2,032	198	2	6	518	2,783
	IRON	1	14	596	74		3	305	993
	MADISON	0	12	568	75	0	5	309	969
	MARIES	1	9	207	29	0	2	77	325
			_						

TABLE 18 MO HEALTHNET FOR THE AGED, BLIND AND DISABLED MAY 2017

		SSI-SP,	BP,	SSI, MHABD NON-	MHABD	TWHA	TWHA	NC, VENDOR	TOTAL PERSONS
		SP ONLY	SAB	_		NON-PREMIUM	PREMIUM	CASES	RECEIVING
SE REGION	MISSISSIPPI	0	12	828	101	2	4	235	1,182
	NEW MADRID	1	22	993	147	0	0	364	1,527
	OREGON	0	7	685	69	1	1	103	866
	PEMISCOT	0	24	1,453	165	0	3	296	1,941
	PERRY	0	7	448	61	6	15	187	724
	PHELPS	0	23	1,428	157	1	16	374	1,999
	PULASKI	0	19	999	90	1	3	186	1,298
	REYNOLDS	0	7	333	48	0	1	96	485
	RIPLEY	0	15	946	127	0	2	215	1,305
	ST FRANCOIS	1	79	2,922	309	5	15	1,073	4,404
	STE GENEVIEVE	0	6	386	63	3	5	172	635
	SCOTT	0	42	2,015	235	1	21	547	2,861
	SHANNON	0	7	483	46	0	1	89	626
	STODDARD	0	24	1,396	195	3	3	440	2,061
	TEXAS	0	14	987	106	2	3	189	1,301
	WASHINGTON	1	29	1,533	139	1	3	255	1,961
	WAYNE	1	22	868	123	1	2	168	1,185
	WRIGHT	1	17	986	101	1	2	187	1,295
	SE TOTAL	10	600	32,420	3,756	44	158	9,138	46,126
SW REGION	BARRY	0	26	1,239	129	0	3	254	1,651
	BARTON	0	8	391	46	0	1	120	566
	BATES	1	15	494	57	0	3	138	708
	BENTON	0	23	745	83	0	2	213	1,066
	CAMDEN	0	15	941	116	2	9	164	1,247
	CEDAR	0	9	574	58	0	4	162	807
	CHRISTIAN	0	33	1,285	148	0	7	406	1,879
	DADE	0	2	226	20	0	1	54	303
	DALLAS	0	10	703	60	0	2	168	943
	DOUGLAS	1	5	599	71	1	1	102	780
	GREENE	5	177	8,089	808	12	68	1,779	10,938
	HENRY	0	17	913	82	0	8	225	1,245
	HICKORY	0	4	368	53	0	0	64	489
	JASPER	0	75	3,738	455	5	28	665	4,966
	LACLEDE	0	31	1,415	125	2	3	278	1,854
	LAWRENCE	0	15	1,146	148	0	3	243	1,555
	MCDONALD	0	13	683	67	0	3	107	873
	MILLER	0	15	810	80	1	6	236	1,148
	MORGAN	0					7	186	1,141
	NEWTON	0	36	,			12	400	2,033
	OZARK	0	11		25	0	0	117	538
	POLK	2	13	1,033	128	0	5	389	1,570
	ST CLAIR	0	13	406	24		0	63	506
	STONE	0	12		76		2	204	991
	TANEY	0	36		133		13	305	2,022
	VERNON	0	11	822	97	0	9	233	1,172
	WEBSTER	0	17	906	120	0	1	195	1,239
KO DEGIGNI	SW TOTAL	9	661	32,410	3,452	27	201	7,470	44,230
KC REGION	ANDREW	0	5		27	0	0	121	408
	BUCHANAN	0	55	2,850	317	6	26	644	3,898
	CLAY	0	120	,	478		35	766	4,324
	DE KALB	0	7	231	35		3	129	405
	JACKSON	3	667	17,596	1,936	23	154	4,266	24,644
	PLATTE	0	22	733	108	1	22	312	1,198
CTL DECION	KC TOTAL	3	876	24,587	2,901	33	240	6,238	34,877
STL REGION	FRANKLIN	0	41	2,032	258	6	24	593	2,954
	JEFFERSON ST. CHARLES	0	96	,	530		30	1,395	5,900
	ST CHARLES	1	106	,	561	12	69	915	4,958
	ST LOUIS COUNTY	7	610	· · · · · · · · · · · · · · · · · · ·	2,390	25 7	187	5,968	27,285
	ST LOUIS CITY STL TOTAL	12	321	17,199			84 394	3,246	22,391 63,488
STATEWIDE	SILIUIAL	50	1,174 3,874	44,475 158 308		226		12,117	
STATEWIDE		50	3,874	158,398	18,581	226	1,308	43,158	225,595

TABLE 19 QUALIFIED MEDICARE BENEFICIARY MAY 2017

		QMB ONLY PERSONS	QMB ONLY % OF TOTAL	QMB & MHABD PERSONS	QMB & MHABD % OF TOTAL	TOTAL QMB PERSONS
NW REGION	ATCHISON	19	16.5%	96	83.5%	115
	CALDWELL	29	20.0%	116	80.0%	145
	CARROLL	30	15.9%	159	84.1%	189
	CASS	161	17.1%	782	82.9%	943
	CHARITON	15	8.3%	165	91.7%	180
	CLINTON	30	14.3%	180	85.7%	210
	COOPER	46	14.3%	276	85.7%	322
	DAVIESS	20	14.4%	119	85.6%	139
	GENTRY	20	12.4%	141	87.6%	161
	GRUNDY	32	12.4%	226	87.6%	258
	HARRISON	32	14.9%	183	85.1%	215
	HOLT	11	16.2%	57	83.8%	68
	JOHNSON	93	18.1%	421	81.9%	514
	LAFAYETTE	70	12.7%	481	87.3%	551
	LINN	52	16.7%	259	83.3%	311
	LIVINGSTON	46	13.0%	308	87.0%	354
	MERCER	11	12.8%	75	87.2%	86
	NODAWAY	84	28.8%	208	71.2%	292
	PETTIS	159	14.9%	905	85.1%	1,064
	PUTNAM	21	18.8%	91	81.3%	112
	RAY	55	17.7%	256	82.3%	311
	SALINE	67	12.2%	481	87.8%	548
	SULLIVAN	29	15.5%	158	84.5%	187
	WORTH	14	33.3%	28	66.7%	42
	NW TOTAL	1,146	15.7%	6,171	84.3%	7,317
NE REGION	ADAIR	75	13.3%	491	86.7%	566
NE REGION	AUDRAIN	83	17.6%	388	82.4%	471
	BOONE	292	15.8%	1,551	84.2%	1,843
	CALLAWAY	128	18.9%	551	81.1%	679
	CLARK	27	18.9%	116	81.1%	143
	COLE	139	14.9%	795	85.1%	934
	GASCONADE	46	16.4%	235	83.6%	281
	HOWARD	21	9.5%	201	90.5%	222
	KNOX	16	15.1%	90	84.9%	106
	LEWIS	23	11.8%	172	88.2%	195
	LINCOLN	140	18.1%	634	81.9%	774
	MACON	41	14.1%	249	85.9%	290
	MARION	82	9.6%	771	90.4%	853
		28	15.2%			184
	MONITEAU			156	84.8% 84.2%	
	MONROE MONTGOMERY	32	15.8%	171		203
		48	16.8%	237	83.2%	285
	OSAGE	19	13.2%	125	86.8%	144
	PIKE	43	11.7%	323	88.3%	366
	RALLS	20	11.2%	159	88.8%	179
	RANDOLPH	105	14.7%	609	85.3%	714
	SCHUYLER	14	13.3%	91	86.7%	105
	SCOTLAND	16	20.3%	63	79.7%	79
	SHELBY	18	14.8%	104	85.2%	122
	WARREN	90	20.1%	358	79.9%	448
	NE TOTAL	1,546	15.2%	8,640	84.8%	10,186
SE REGION	BOLLINGER	42	10.6%	354	89.4%	396
	BUTLER	183	10.6%	1,547	89.4%	1,730
	CAPE GIRARDEAU	153	11.2%	1,209	88.8%	1,362
	CARTER	20	8.0%	229	92.0%	249
	CRAWFORD	91	13.9%	562	86.1%	653
	DENT	57	11.7%	432	88.3%	489
	DUNKLIN	176	10.7%	1,471	89.3%	1,647
	HOWELL	233	15.7%	1,252	84.3%	1,485
	IRON	38	8.4%	412	91.6%	450
	MADISON	45	10.5%	383	89.5%	428
1	MARIES	38	20.8%	145	79.2%	183

TABLE 19 QUALIFIED MEDICARE BENEFICIARY MAY 2017

		QMB ONLY PERSONS	QMB ONLY % OF TOTAL	QMB & MHABD PERSONS	QMB & MHABD % OF TOTAL	TOTAL QMB PERSONS
SE REGION	MISSISSIPPI	60	9.8%	551	90.2%	611
	NEW MADRID	72	9.4%	693	90.6%	765
	OREGON	67	14.0%	412	86.0%	479
	PEMISCOT	84	8.6%	896	91.4%	980
	PERRY	34	10.2%	299	89.8%	333
	PHELPS	142	14.8%	816	85.2%	958
	PULASKI	94	15.9%	498	84.1%	592
	REYNOLDS	28	11.3%	220	88.7%	248
	RIPLEY	71	11.6%	542	88.4%	613
	ST FRANCOIS	229	11.9%	1,700	88.1%	1,929
	STE GENEVIEVE	35	12.8%	239	87.2%	274
	SCOTT	162	11.5%	1,243	88.5%	1,405
	SHANNON	38	10.5%	325	89.5%	363
	STODDARD	135	12.4%	955	87.6%	1,090
	TEXAS	141	19.9%	568	80.1%	709
	WASHINGTON	111	12.8%	755	87.2%	866
	WAYNE	69	11.5%	532	88.5%	601
	WRIGHT	126	18.0%	575	82.0%	701
	SE TOTAL	2,774	12.3%	19,815	87.7%	22,589
SW REGION	BARRY	140	16.6%	704	83.4%	844
	BARTON	40	13.8%	250	86.2%	290
	BATES	66	20.1%	263	79.9%	329
	BENTON	117	21.0%	439	79.0%	556
	CAMDEN	125	19.3%	521	80.7%	646
	CEDAR	72	17.9%	331	82.1%	403
	CHRISTIAN	157	17.2%	758	82.8%	915
	DADE	35	20.1%	139	79.9%	174
	DALLAS	90	18.2%	404	81.8%	494
	DOUGLAS	74	17.3%	353	82.7%	427
	GREENE	845	16.3%	4,327	83.7%	5,172
	HENRY	78	13.4%	505	86.6%	583
	HICKORY	49	18.0%	223	82.0%	272
	JASPER	363	14.7%	2,100	85.3%	2,463
	LACLEDE	172	18.3%	766	81.7%	938
	LAWRENCE	146	17.4%	695	82.6%	841
	MCDONALD	80	18.5%	353	81.5%	433
	MILLER	107	17.8%	494	82.2%	601
	MORGAN	114	20.5%	442	79.5%	556
	NEWTON	160	16.2%	830	83.8%	990
	OZARK	57	20.3%	224	79.7%	281
	POLK	123	16.4%	628	83.6%	751
	ST CLAIR	49	17.9%	224	82.1%	273
	STONE	102	19.6%	418	80.4%	520
	TANEY	210	19.4%	870	80.6%	1,080
	VERNON	79	14.3%	475	85.7%	554
	WEBSTER	139	21.5%	507	78.5%	646
	SW TOTAL	3,789	17.2%	18,243	82.8%	22,032
KC REGION	ANDREW	28	15.4%	154	84.6%	182
	BUCHANAN	261	14.9%	1,490	85.1%	1,751
	CLAY	326	17.3%	1,559	82.7%	1,885
	DE KALB	32	15.1%	180	84.9%	212
	JACKSON	1,721	16.1%	8,954	83.9%	10,675
	PLATTE	86	18.9%	369	81.1%	455
OTL DECISE:	KC TOTAL	2,454	16.2%	12,706	83.8%	15,160
STL REGION	FRANKLIN	234	16.9%	1,147	83.1%	1,381
	JEFFERSON	423	15.9%	2,242	84.1%	2,665
	ST CHARLES	416	19.8%	1,683	80.2%	2,099
	ST LOUIS COUNTY	1,605	13.8%	10,060	86.2%	11,665
	ST LOUIS CITY	1,107	11.4%	8,627	88.6%	9,734
OT 4 T = 14 // = =	STL TOTAL	3,785	13.7%	23,759	86.3%	27,544
STATEWIDE		15,494	14.8%	89,334	85.2%	104,828

TABLE 20 SPECIFIED LOW-INCOME MEDICARE BENEFICIARY MAY 2017

		SLMB ONLY PERSONS	SLMB ONLY % OF TOTAL	SLMB & MHABD PERSONS	SLMB & MHABD % OF TOTAL	TOTAL SLMB PERSONS
NW REGION	ATCHISON	29	58.0%	21	42.0%	50
	CALDWELL	45	77.6%	13	22.4%	58
	CARROLL	38	63.3%	22	36.7%	60
	CASS	281	68.5%	129	31.5%	410
	CHARITON	29	48.3%	31	51.7%	60
	CLINTON	77	80.2%	19	19.8%	96
	COOPER	69	62.7%	41	37.3%	110
	DAVIESS	57	85.1%	10	14.9%	67
	GENTRY	33	66.0%	17	34.0%	50
	GRUNDY	56	67.5%	27	32.5%	83
	HARRISON	52	65.0%	28	35.0%	80
	HOLT	12	46.2%	14	53.8%	26
	JOHNSON	133	75.6%	43	24.4%	176
	LAFAYETTE	142	67.9%	67	32.1%	209
	LINN	65	63.7%	37	36.3%	102
	LIVINGSTON	57	52.3%	52	47.7%	109
	MERCER	17	68.0%	8	32.0%	25
	NODAWAY	60	63.8%	34	36.2%	94
	PETTIS	195	63.7%	111	36.3%	306
	PUTNAM	40	70.2%	17	29.8%	57
	RAY	83	60.1%	55	39.9%	138
	SALINE	109	66.9%	54	33.1%	163
	SULLIVAN	28	60.9%	18	39.1%	46
	WORTH	12	63.2%	7	36.8%	19
	NW TOTAL	1,719	66.3%	875	33.7%	2,594
NE REGION	ADAIR	108	69.7%	47	30.3%	155
	AUDRAIN	97	65.5%	51	34.5%	148
	BOONE	419	69.3%	186	30.7%	605
	CALLAWAY	178	77.4%	52	22.6%	230
	CLARK	36	70.6%	15	29.4%	51
	COLE	203	69.8%	88	30.2%	291
	GASCONADE	78	68.4%	36	31.6%	114
	HOWARD	43	67.2%	21	32.8%	64
	KNOX	26	70.3%	11	29.7%	37
	LEWIS	31	54.4%	26	45.6%	57
	LINCOLN	221	71.1%	90	28.9%	311
	MACON	71	69.6%	31	30.4%	102
	MARION	145	57.8%	106	42.2%	251
	MONITEAU	48	60.8%	31	39.2%	79
	MONROE	31	59.6%	21	40.4%	52
	MONTGOMERY	69	74.2%	24	25.8%	93
	OSAGE	38	76.0%	12	24.0%	50
	PIKE	95	74.8%	32	25.2%	127
	RALLS	41	68.3%	19	31.7%	60
	RANDOLPH	145	66.5%	73	33.5%	218
	SCHUYLER	23	74.2%	8	25.8%	31
	SCOTLAND	15	71.4%	6	28.6%	21
	SHELBY	25	71.4%	10	28.6%	35
	WARREN	117	74.1%	41	25.9%	158
	NE TOTAL	2,303	69.0%	1,037	31.0%	3,340
SE REGION	BOLLINGER	56	56.0%	44	44.0%	100
	BUTLER	288	63.0%	169	37.0%	457
	CAPE GIRARDEAU	259	58.6%	183	41.4%	442
	CARTER	49	66.2%	25	33.8%	74
	CRAWFORD	185	74.6%	63	25.4%	248
	DENT	104	69.8%	45	30.2%	149
	DUNKLIN	257	58.5%	182	41.5%	439
	HOWELL	399	74.6%	136	25.4%	535
	IRON	82	62.6%	49	37.4%	131
	MADISON	85	52.5%	77	47.5%	162
	MARIES	32	69.6%	14	30.4%	46

TABLE 20 SPECIFIED LOW-INCOME MEDICARE BENEFICIARY MAY 2017

		SLMB ONLY PERSONS	SLMB ONLY % OF TOTAL	SLMB & MHABD PERSONS	SLMB & MHABD % OF TOTAL	TOTAL SLMB PERSONS
SE REGION	MISSISSIPPI	89	56.0%	70	44.0%	159
	NEW MADRID	107	51.7%	100	48.3%	207
	OREGON	106	75.7%	34	24.3%	140
	PEMISCOT	124	51.0%	119	49.0%	243
	PERRY	58	51.3%	55	48.7%	113
	PHELPS	223	69.0%	100	31.0%	323
	PULASKI	122	71.3%	49	28.7%	171
	REYNOLDS	44	61.1%	28	38.9%	72
	RIPLEY	125	58.4%	89	41.6%	214
	ST FRANCOIS	417	66.8%	207	33.2%	624
	STE GENEVIEVE	63	68.5%	29	31.5%	92
	SCOTT	294	64.5%	162	35.5%	456
	SHANNON	73	80.2%	18	19.8%	91
	STODDARD	215	64.2%	120	35.8%	335
	TEXAS	192	74.4%	66	25.6%	258
	WASHINGTON	166	66.1%	85	33.9%	251
	WAYNE	104	59.4%	71	40.6%	175
	WRIGHT	183	77.9%	52	22.1%	235
	SE TOTAL	4,501	64.8%	2,441	35.2%	6,942
SW REGION	BARRY	238	82.1%	52	17.9%	290
	BARTON	78	80.4%	19	19.6%	97
	BATES	90	73.8%	32	26.2%	122
	BENTON	174	81.7%	39	18.3%	213
	CAMDEN	197	81.1%	46	18.9%	243
	CEDAR	127	73.4%	46	26.6%	173
	CHRISTIAN	316	76.5%	97	23.5%	413
	DADE	51	72.9%	19	27.1%	70
	DALLAS	136	84.0%	26	16.0%	162
	DOUGLAS	120	83.9%	23	16.1%	143
	GREENE	1,177	71.7%	465	28.3%	1,642
	HENRY	162	75.7%	52	24.3%	214
	HICKORY	83	81.4%	19	18.6%	102
	JASPER	590	72.9%	219	27.1%	809
	LACLEDE	247	77.9%	70	22.1%	317
	LAWRENCE	249	80.1%	62	19.9%	311
	MCDONALD	127	79.9%	32	20.1%	159
	MILLER	182	78.8%	49	21.2%	231
	MORGAN	142	71.0%	58	29.0%	200
	NEWTON	304	71.6%	98	24.4%	402
	OZARK	83	79.8%	21	20.2%	104
	POLK	171	69.0%	77	31.0%	248
	ST CLAIR	83	84.7%	15	15.3%	98
	STONE	162	77.5%	47	22.5%	209
	TANEY	309	78.2%	86	21.8%	395
	VERNON	114	66.7%	57	33.3%	171
	WEBSTER	208	82.2%	45	17.8%	253
	SW TOTAL	5,920	76.0%	1,871	24.0%	7,791
KC REGION	ANDREW		68.3%	1,871	24.0% 31.7%	7,791
NO NEGION	BUCHANAN	43 420	68.3% 72.9%	156	27.1%	576
	CLAY	525	73.2%	192	26.8%	717
	DE KALB	525 47	65.3%	25	34.7%	717
	JACKSON	2,499	72.1%	969	27.9%	3,468
	PLATTE KC TOTAL	125	66.1% 72.0%	1 426	33.9% 28.0%	189
CTL DECION		3,659		1,426		5,085
STL REGION	FRANKLIN	465	76.2%	145	23.8%	610
	JEFFERSON	663	70.0%	284	30.0%	947
	ST CHARLES	585	70.4%	246	29.6%	831
	ST LOUIS COUNTY	2,349	65.2%	1,252	34.8%	3,601
	ST LOUIS CITY	1,485	62.8%	880	37.2%	2,365
OT 4 TEV 4 11 TE	STL TOTAL	5,547	66.4%	2,807	33.6%	8,354
STATEWIDE		23,649	69.3%	10,457	30.7%	34,106

Figure 4
Missouri MO HealthNet Recipients
60-Month Trend through May 2017

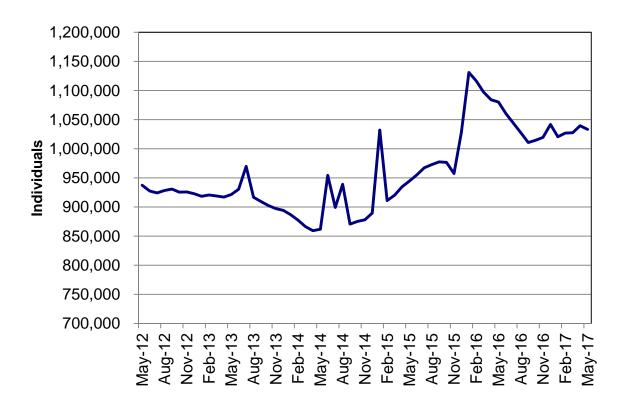
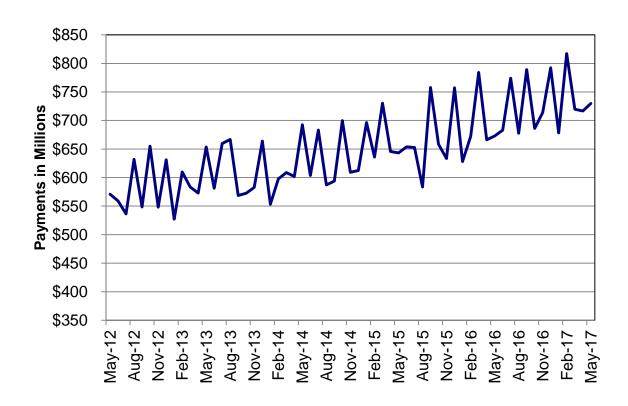


Figure 5
Missouri MO HealthNet Payments
60-Month Trend through May 2017



TOTAL				ADULT DAY	ADULT DAY	AIDS	AIDS	ACED/DISABLED	ACED/DISABLED	AMBI II ANCE	AMBULANCE
STATE TOTAL		TOTAL	TOTAL		_	_	_				
ADAIR 4.977 5.3790.375 0 50 0 50 0 50 6 580.505 ATCHISON 737 5.462.098 0 50 0 50 0 50 5 5 30.505 ATCHISON 737 5.462.098 0 50 0 50 0 50 5 38.3856 4 8.907 ALDIRAIN 4.911 5.229.8976 D. 50 0 50 0 50 5 38.3856 4 8.907 ALDIRAIN 4.911 5.229.8977 D. 50 0 50 0 50 5 38.3856 4 8.907 ALDIRAIN 7.793 5.44.13172 0 50 0 50 0 50 6 53.5052 111 \$72.088 BARTYN 7.793 5.44.13171 0 50 0 50 0 50 6 5 31.6826 ENTON 3.088 5.25.05.1647 0 50 0 50 0 50 6 5 31.6826 ENTON 3.088 5.25.05.1647 0 50 0 50 0 50 6 5 31.6826 ENTON 5.088 5.08.1647 5.088 5.08.1647 5.088 5.088 5.088 5.088 5.088 5.088 5.088 5.088 5.088 5.088 5.088 5.088 5.088 5.088 5.088 5.088 5.088 5.088 5.088 5.088 5.088 5.088 5.088 5.088 5.088 5.088 5.088 5.088 5.088 5.088 5.088 5.088 5.088 5.088 5.088 5.088 5.088 5.088 5.088 5.088 5.088 5.088 5.088 5.088 5.088 5.088 5.088 5.088 5.088 5.088 5.088 5.088 5.088 5.088 5.088 5.088 5.088 5.088 5.088 5.088 5.088 5.088 5.088 5.088 5.088 5.088 5.088 5.088 5.088 5.088 5.088 5.088 5.088 5.088 5.088 5.088 5.088 5.088 5.088 5.088 5.088 5.088 5.088 5.088 5.088 5.088 5.088 5.088 5.088 5.088 5.088 5.088 5.088 5.088 5.088 5.088 5.088 5.088 5.088 5.088 5.088 5.088 5.088 5.088 5.088 5.088 5.088 5.088 5.088 5.088 5.088 5.088 5.088 5.088 5.088 5.088 5.088 5.088 5.088 5.088 5.088 5.088 5.088 5.088 5.088 5.088 5.088 5.088 5.088 5.088 5.088 5.088 5.088 5.088 5.088 5.088 5.088 5.088 5.088 5.088 5.088 5.088 5.088 5.088 5.088 5.088 5.088 5.088 5.088 5.088 5.088 5.088 5.088 5.088 5.088 5.088 5.088 5.088 5.088 5.088 5.088 5.088 5.088 5.088 5.088 5.088 5.088 5.088 5.088 5.088 5.088 5.088 5.088 5.088 5.088 5.088 5.088 5.088 5.088 5.088 5.088 5.088 5.088 5.088 5.088 5.088 5.088 5.088 5.088 5.088 5.088 5.088 5.088 5.088 5.088 5.088 5.088 5.088 5.088 5.088 5.088 5.088 5.088 5.088 5.088 5.088 5.088 5.088 5.088 5.088 5.		RECIPIENTS	PAYMENTS	RECIPIENTS	PAYMENTS	RECIPIENTS	PAYMENTS	RECIPIENTS	PAYMENTS	RECIPIENTS	PAYMENTS
ANDREWY 1,927 \$1,392,355 0 0 0 0 0 0 0 3 3,000 4 50,000 ALDRAIN 1,937 \$1,392,355 0 0 50 0 0 50 3 3,000 4 50,000 ALDRAIN 1,937 \$2,928,975 0 50 0 0 50 50 51,842 22 38,875 22 38,875 0 0 50 0 50 50 51,842 22 38,875 22 38,875 0 0 50 0 50 50 51,842 22 38,875 22 38,875 23 24,875 24 1,937 24 1,937 24 1,937 24 1,937 24 1,937 24 1,937 24 1,937 24 1,937 24 1,937 24 1,937 24 1,937 24 1,937 24 1,937 24 1,937 24 1,937 24 1,937 24 1,937 24 1,937 24 1,937 24 1,937 24 1,937 24 1,937 24 1,937 24 1,937 24 1,937 24 1,937 24 1,937 24 1,937 24 1,937 24 1,937 24 1,937 24 1,937 24 1,937 24 1,937 24 1,937 24 1,937 24 1,937 24 1,937 24 1,937 24 1,937 24 1,937 24 1,937 24 1,937 24 1,937 24 1,937 24 1,937 24 1,937 24 1,937 24 1,937 24 1,937 24 1,937 24 1,937 24 1,937 24 1,937 24 1,937 24 1,937 24 1,937 24 1,937 24 1,937 24 1,937 24 1,937 24 1,937 24 1,937 24 1,937 24 1,937 24 1,937 24 1,937 24 1,937 24 1,937 24 1,937 24 1,937 24 1,937 24 1,937 24 1,937 24 1,937 24 1,937 24 1,937 24 1,937 24 1,937 24 1,937 24 1,937 24 1,937 24 1,937 24 1,937 24 1,937 24 1,937 24 1,937 24 1,937 24 1,937 24 1,937 24 1,937 24 1,937 24 1,937 24 1,937 24 1,937 24 1,937 24 1,937 24 1,937 24 1,937 24 1,937 24 1,937 24 1,937 24 1,937 24 1,937 24 1,937 24 1,937 24 1,937 24 1,937 24 1,937 24 1,937 24 1,937 24 1,937 24 1,937 24 1,937 24 1,937 24 1,937 24 1,937 24 1,937 24 1,937 24 1,937 24 1,937 24 1,937 24 1,937 24 1,937 24 1,937 24 1,937 24 1,937 24 1,937 24 1,937 24 1,937 24 1,937 24 1,937 24 1,937 24 1,937 24 1,937 24 1,937 24 1,937 24 1,937 24 1,937 24 1,937 24 1,937 24 1,937 24 1,937 24 1,937 24 1,937 24 1,937 24 1,937 24 1,937 24 1,937 24 1,937 24 1,937 24 1,937 24 1,937 24 1,937 24 1,937 24 1,937 24 1,937 24 1,937 24 1,937 24 1,937 24 1,937 24 1,937 24 1,937 24 1,937 24 1,937 24 1,937 24 1,937 24 1,937 24 1,937 24 1,937 24 1,937 24 1,937 24 1,937 24 1,937 24 1,937 24 1,937 24 1,937 24 1,937 24 1,937 24 1,937 24 1,937 24 1,937 24 1,937 24 1,937 24 1,937 24 1,937 24 1,937 24 1,937 24 1,937 24 1,937 24 1,937 24 1,937 24 1,937 24 1,937 24 1,937 24 1,937 24 1,937	STATE TOTAL	1,026,989	\$709,418,590	1,217	\$1,276,331	49	\$188,625	11,201	\$5,012,376	11,280	\$5,221,834
ATCHESON 737 \$462,936 0 50 0 50 3, \$3.00 4 \$807 ALDRAIN 4,511 \$2,269,975 0 50 0 50 50 \$18,042 22 \$53,552 BARRY 7,738 \$4,413,770 0 50 0 50 50 66 \$21,562 111 \$72,282 BARTON 2,538 \$1,281,270 0 50 0 50 50 66 \$21,562 111 \$72,282 BARTON 2,538 \$1,281,270 0 50 0 50 20 26 56,250 29 \$20,000 BARTON 3,689 \$2,253,187 0 50 0 50 0 50 27 \$5,787 16 \$72,223 BOLLINGER 3,015 \$2,253,187 0 50 0 50 50 65 \$14,000 39 9 \$2,000 BOLLINGER 2,016 \$1,863,470 0 50 0 50 66 \$14,000 39 \$30 50 50 50 50 50 50 50 50 50 50 50 50 50	ADAIR	4,287	\$3,790,375	0	\$0	0	\$0	59	\$28,560	24	\$20,572
ALDRAIN	ANDREW	1,927	\$1,392,355	0	\$0	0	\$0	6	\$888	25	\$15,969
BARRY 7,783 \$4.413.770 0 \$0 0 \$0 66 \$21.562 111 \$72.082 51.082 51.082 51.082 51.082 51.082 51.082 51.082 51.082 51.082 51.082 51.082 51.082 51.082 51.082 51.082 51.082 51.082 51.082 51.082 51.082 51.082 51.082 51.082 51.082 51.082 51.082 51.082 51.082 51.082 51.082 51.082 51.082 51.082 51.082 51.082 51.082 51.082 51.082 51.082 51.082 51.082 51.082 51.082 51.082 51.082 51.082 51.082 51.082 51.082 51.082 51.082 51.082 51.082 51.082 51.082 51.082 51.082 51.082 51.082 51.082 51.082 51.082 51.082 51.082 51.082 51.082 51.082 51.082 51.082 51.082 51.082 51.082 51.082 51.082 51.082 51.082 51.082 51.082 51.082 51.082 51.082 51.082 51.082 51.082 51.082 51.082 51.082 51.082 51.082 51.082 51.082 51.082 51.082 51.082 51.082 51.082 51.082 51.082 51.082 51.082 51.082 51.082 51.082 51.082 51.082 51.082 51.082 51.082 51.082 51.082 51.082 51.082 51.082 51.082 51.082 51.082 51.082 51.082 51.082 51.082 51.082 51.082 51.082 51.082 51.082 51.082 51.082 51.082 51.082 51.082 51.082 51.082 51.082 51.082 51.082 51.082 51.082 51.082 51.082 51.082 51.082 51.082 51.082 51.082 51.082 51.082 51.082 51.082 51.082 51.082 51.082 51.082 51.082 51.082 51.082 51.082 51.082 51.082 51.082 51.082 51.082 51.082 51.082 51.082 51.082 51.082 51.082 51.082 51.082 51.082 51.082 51.082 51.082 51.082 51.082 51.082 51.082 51.082 51.082 51.082 51.082 51.082 51.082 51.082 51.082 51.082 51.082 51.082 51.082 51.082 51.082 51.082 51.082 51.082 51.082 51.082 51.082 51.082 51.082 51.082 51.082 51.082 51.082 51.082 51.082 51.082 51.082 51.082 51.082 51.082 51.082 51.082 51.082 51.082 51.082 51.082 51.082 51.082 51.082 51.082 51.082 51.082 51.082 51.082 51.082 51.082 51.082 51.082 51.082 51.082 51.082 51.082 51.082 51.082 51.082 51.082 51.082 51.082 51.082 51.082 51.082 51.082 51.082 51.082 51.082 51.082 51.082 51.082 51.082 51.082 51.082 51.082 51.082 51.082 51.082 51.082 51.082 51.082 51.082 51.082 51.082 51.082 51.082 51.082 51.082 51.082 51.082 51.082 51.082 51.082 51.082 51.082 51.082 51.082 51.082 51.082 51.082 51.082 51.082 51.082 51.082 51.082 51.082 51.082 51	ATCHISON	737	\$462,936	0	\$0	0	\$0	3	\$305	4	\$907
BARTON 2,881 \$1,281,213 0 \$0 0 \$0 28 \$6,299 29 \$20,808 29 \$20,808 29 \$20,808 29 \$20,808 29 \$20,808 20 \$20,808 20 \$20,808 20 \$20,808 20 \$20,808 20 \$20,808 20 \$20,808 20 \$20,808 20 \$20,808 20 \$20,808 20 \$20,808 20 \$20,808 20 \$20,808 20 \$20,808 20 \$20,808 20 \$20,808 20 \$20,808 20 \$20,808 20 \$20,808 20 \$20,808 20 \$20,808 20 \$20,808 20 \$20,808 20 \$20,808 20 \$20,808 20 \$20,808 20 \$20,808 20 \$20,808 20 \$20,808 20 \$20,808 20 \$20,808 20 \$20,808 20 \$20,808 20 \$20,808 20 \$20,808 20 \$20,808 20 \$20,808 20 \$20,808 20 \$20,808 20 \$20,808 20 \$20,808 20 \$20,808 20 \$20,808 20 \$20,808 20 \$20,808 20 \$20,808 20 \$20,808 20 \$20,808 20 \$20,808 20 \$20,808 20 \$20,808 20 \$20,808 20 \$20,808 20 \$20,808 20 \$20,808 20 \$20,808 20 \$20,808 20 \$20,808 20 \$20,808 20 \$20,808 20 \$20,808 20 \$20,808 20 \$20,808 20 \$20,808 20 \$20,808 20 \$20,808 20 \$20,808 20 \$20,808 20 \$20,808 20 \$20,808 20 \$20,808 20 \$20,808 20 \$20,808 20 \$20,808 20 \$20,808 20 \$20,808 20 \$20,808 20 \$20,808 20 \$20,808 20 \$20,808 20 \$20,808 20 \$20,808 20 \$20,808 20 \$20,808 20 \$20,808 20 \$20,808 20 \$20,808 20 \$20,808 20 \$20,808 20 \$20,808 20 \$20,808 20 \$20,808 20 \$20,808 20 \$20,808 20 \$20,808 20 \$20,808 20 \$20,808 20 \$20,808 20 \$20,808 20 \$20,808 20 \$20,808 20 \$20,808 20 \$20,808 20 \$20,808 20 \$20,808 20 \$20,808 20 \$20,808 20 \$20,808 20 \$20,808 20 \$20,808 20 \$20,808 20 \$20,808 20 \$20,808 20 \$20,808 20 \$20,808 20 \$20,808 20 \$20,808 20 \$20,808 20 \$20,808 20 \$20,808 20 \$20,808 20 \$20,808 20 \$20,808 20 \$20,808 20 \$20,808 20 \$20,808 20 \$20,808 20 \$20,808 20 \$20,808 20 \$20,808 20 \$20,808 20 \$20,808 20 \$20,808 20 \$20,808 20 \$20,808 20 \$20,808 20 \$20,808 20 \$20,808 20 \$20,808 20 \$20,808 20 \$20,808 20 \$20,808 20 \$20,808 20 \$20,808 20 \$20,808 20 \$20,808 20 \$20,808 20 \$20,808 20 \$20,808 20	AUDRAIN	4,511	\$2,926,975	0	\$0	0	\$0	50	\$18,842	22	\$6,875
BATES 3,016 \$2,553,187 0 50 0 50 27 \$5,707 16 \$7,225 50 50 50 50 27 \$5,707 16 \$7,225 50 50 50 50 50 50 50 50 50 50 50 50 50	BARRY	7,793	\$4,413,770	0	\$0	0	\$0	66	\$21,562	111	\$72,882
BENTON	BARTON	2,583	\$1,281,213	0	\$0	0	\$0	28	\$6,259	29	\$20,480
BOLLINGER 2.916 \$1,863,479 0 50 0 50 47 \$19,821 22 \$11,566 BOONE 2.1233 \$17,028.916 17 \$22,335 0 50 50 96 \$51,026 87 \$37,693 BUCHANAN 18,165 \$12,848,638 0 50 50 50 47 \$24,245 225 \$121,875 BUCHANAN 18,165 \$12,848,638 0 50 50 50 47 \$24,245 225 \$121,875 BUCHANAN 18,165 \$12,848,638 0 50 50 50 47 \$24,245 225 \$121,875 CALDWELL 1,454 \$72,765 0 550 0 50 4 \$1,877 13 \$51,985 CALDWELL 1,454 \$77,246 0 50 50 0 50 4 \$1,877 13 \$51,985 CALDWELL 1,248 \$77,246 0 50 50 0 50 4 \$1,877 13 \$51,985 CAMDEN 6,860 \$4,177,246 0 50 50 0 50 130 35 \$16,440 144 \$25,505 CARPGIRAPEAU 1,248 \$8,534,562,56 17 \$8,185 0 50 102 \$88,020 130 \$21,640 CARPGIRAPEAU 1,248 \$8,534,562,50 17 \$8,185 0 50 102 \$88,020 130 \$21,640 CARROLL 1,456 \$1,805,152,50 0 \$30 0 50 122 \$88,020 130 \$21,640 CARROLL 1,456 \$1,805,152,50 0 \$30 0 50 0 50 53 \$22,971 33 \$16,757 CARROLL 1,456 \$1,805,152,50 0 \$30 0 50 0 50 53 \$22,971 33 \$16,757 CEDAR 1,776 \$1,905,177 0 \$30 0 50 0 50 53 \$27,971 33 \$16,757 CEDAR 3,226 \$2,865,815 1 \$868 0 50 50 53 \$27,971 33 \$16,757 CEDAR 3,226 \$2,865,815 1 \$868 0 50 50 53 \$13,853 23 \$16,758 CHARITON 1,283 \$1,805,157 0 2 \$1,144 0 50 76 \$15,809 128 \$89,640 CHARITON 1,283 \$1,861,069 0 \$30 0 50 0 50 53 \$13,853 23 \$16,758 CLAY 2,6118 \$16,806,299 4 \$3,942 0 50 65 \$25,191 191 \$49,612 CLAY 2,6118 \$16,806,299 4 \$3,942 0 50 65 \$25,191 191 \$49,612 COLE 10,880 \$7,744,1599 114 \$13,109 0 50 53 \$22,429 B4 \$86,404 COLE 10,880 \$7,744,1599 114 \$13,109 0 50 53 \$22,429 B4 \$86,404 COLE 10,880 \$7,744,599 114 \$13,109 0 50 50 53 \$22,439 B4 \$86,404 COLE 10,880 \$7,744,599 114 \$13,109 0 50 50 54 \$25,191 191 \$49,612 COLE 10,880 \$7,744,599 114 \$13,109 0 50 50 54 \$25,191 191 \$49,612 COLE 10,880 \$7,744,599 114 \$13,109 0 50 50 54 \$25,191 191 \$49,612 COLE 10,880 \$7,744,599 114 \$13,109 0 50 50 54 \$22,409 194 \$89,400 COLE 10,880 \$7,744,599 114 \$13,109 0 50 50 54 \$22,409 194 \$89,400 COLE 10,880 \$7,744,599 114 \$13,109 0 50 50 54 \$22,409 194 \$89,400 COLE 10,880 \$7,744,599 114 \$13,109 0 50 50 54 \$29,500 194 \$89,400 COLE 10,880 \$7,744,599 114 \$13,109 0 50 50 54	BATES	3,015	\$2,553,187	0	\$0	0	\$0	27	\$5,787	16	\$7,223
BOONE 21,233 \$17,028,916 17 \$22,335 0 \$ 50 \$6 \$1,026 87 \$37,693 \$10,244 \$18,166 \$12,486,388 0 \$ 50 \$ 0 \$ 50 \$ 47 \$24,245 235 \$121,486,388 0 \$ 50 \$ 0 \$ 50 \$ 47 \$24,245 235 \$121,486,388 0 \$ 50 \$ 0 \$ 50 \$ 278 \$105,866 212 \$34,338 \$11,247 \$1,249 \$10,229,955 5 \$5,716 0 \$ 50 \$278 \$105,866 212 \$34,338 \$11,247 \$1,249 \$10,249 \$12,249 \$10,249 \$12,249 \$10,249 \$12,249 \$10,249 \$12,249 \$10,249 \$12,249 \$10,249 \$12,249 \$10,249 \$12,249 \$10,249 \$12,249 \$10,249 \$12,249 \$10,249 \$12,249 \$10,249 \$12,249 \$10,249 \$12,249 \$10,249 \$10,249 \$10,249 \$10,249 \$10,249 \$10,249 \$10,249 \$10,249 \$10,249 \$10,249 \$10,249 \$10,249 \$10,249 \$10,249 \$10,249 \$10,249 \$10,249 \$10,249 \$10,249 \$10,249 \$10,249 \$10,249 \$10,249 \$10,249 \$10,249 \$10,249 \$10,249 \$10,249 \$10,249 \$10,249 \$10,249 \$10,249 \$10,249 \$10,249 \$10,249 \$10,249 \$10,249 \$10,249 \$10,249 \$10,249 \$10,249 \$10,249 \$10,249 \$10,249 \$10,249 \$10,249 \$10,249 \$10,249 \$10,249 \$10,249 \$10,249 \$10,249 \$10,249 \$10,249 \$10,249 \$10,249 \$10,249 \$10,249 \$10,249 \$10,249 \$10,249 \$10,249 \$10,249 \$10,249 \$10,249 \$10,249 \$10,249 \$10,249 \$10,249 \$10,249 \$10,249 \$10,249 \$10,249 \$10,249 \$10,249 \$10,249 \$10,249 \$10,249 \$10,249 \$10,249 \$10,249 \$10,249 \$10,249 \$10,249 \$10,249 \$10,249 \$10,249 \$10,249 \$10,249 \$10,249 \$10,249 \$10,249 \$10,249 \$10,249 \$10,249 \$10,249 \$10,249 \$10,249 \$10,249 \$10,249 \$10,249 \$10,249 \$10,249 \$10,249 \$10,249 \$10,249 \$10,249 \$10,249 \$10,249 \$10,249 \$10,249 \$10,249 \$10,249 \$10,249 \$10,249 \$10,249 \$10,249 \$10,249 \$10,249 \$10,249 \$10,249 \$10,249 \$10,249 \$10,249 \$10,249 \$10,249 \$10,249 \$10,249 \$10,249 \$10,249 \$10,249 \$10,249 \$10,249 \$10,249 \$10,249 \$10,249 \$10,249 \$10,249 \$10,249 \$10,249 \$10,249 \$10,249 \$10,249 \$10,249 \$10,249 \$10,249 \$10,249 \$10,249 \$10,249 \$10,249 \$10,249 \$10,249 \$10,249 \$10,249 \$10,249 \$10,249 \$10,249 \$10,249 \$10,249 \$10,249 \$10,249 \$10,249 \$10,249 \$10,249 \$10,249 \$10,249 \$10,249 \$10,249 \$10,249 \$10,249 \$10,249 \$10,249 \$10,249 \$10,249 \$10,249 \$10,249 \$10,249 \$10,249 \$10,249 \$10,249 \$10,249 \$10,249 \$10,249 \$10,249 \$10,249 \$10,249 \$10,249 \$10,249 \$10,249 \$10,249 \$10,249 \$10,249 \$10,249	BENTON	3,689	\$2,601,564	0	\$0	0	\$0	66	\$14,989	39	\$33,209
BUCHANAN 18,165 \$12,948,388 0 \$0 \$0 \$0 47 \$24,246 226 \$121,974 BUTLER 12,491 \$9,229,955 5 \$5,716 0 \$0 278 \$108,866 212 \$344,306 CALNWELL 1,454 \$737,665 0 \$0 0 \$0 4 \$18,877 13 \$6,198 CALLAWAY 6,786 \$4,770,248 0 \$0 0 \$0 30 37,453 37 \$30,405 CALLAWAY 6,786 \$4,770,249 0 \$0 0 \$0 30 38 \$16,498 44 \$25,505 CAPE GIRARDEAU 12,218 \$8,534,260 17 \$8,185 0 \$0 192 \$86,260 130 \$51,510 CAPEGIRARDEAU 12,218 \$8,534,260 17 \$8,185 0 \$0 192 \$86,260 130 \$51,510 CARROLL 1,459 \$1,386,232 0 \$0 \$0 \$0 \$2 \$32,254 (16 \$9,090 CARROLL 1,459 \$8,954,260 77 \$8,185 0 \$0 \$0 \$3 \$27,771 33 \$16,775 CASS 13,400 \$8,950,027 7 \$10,154 0 \$0 \$0 \$83 \$27,971 33 \$16,775 CEDAR 3,225 \$2,363,165 1 \$868 0 \$0 \$0 \$53 \$13,635 22 \$18,161 CHARITON 1,283 \$3,423,163 0 \$0 \$0 \$0 \$28 \$86,299 15 \$10,956 CHARITON 1,283 \$5,487,170 2 \$1,144 0 \$0 76 \$15,899 120 \$99,944 CLAY 26,118 \$16,606,288 4 \$3,942 0 \$50 85 \$25,191 181 \$49,128 CLAY 26,118 \$16,606,288 4 \$3,942 0 \$50 85 \$25,191 181 \$49,128 CLOPER 2,101 \$2,247,177 0 \$0 \$0 \$0 \$0 \$0 \$2 \$3,445 15 \$99,232 CLOPER 2,101 \$2,247,177 0 \$0 \$0 \$0 \$0 \$0 \$0 \$	BOLLINGER	2,916	\$1,863,479	0	\$0	0	\$0	47	\$19,621	22	\$11,568
BUTLER 12.491 \$9.22.995 5 \$ \$5.716 0 \$ \$0 278 \$105.896 212 \$94.936 CALDWELL 1.454 \$737.695 0 \$ \$0 \$ \$0 \$ \$0 \$ \$0 \$ \$0 \$ \$0 \$ \$0	BOONE	21,233	\$17,028,916	17	\$22,335	0	\$0	96	\$51,026	87	\$37,693
CALDWELL 1.454 577,605 0 0 S0 0 S0 0 S0 4 S1.657 13 S6.199 CALLAWAY 6.778 6.789 S4.750.489 2 2.8295 0 S0 0 S0 38 S16.439 37 S30.05 CAMDEN 6.689 S4.177,249 0 S0 0 S0 0 S0 102 S86.209 1130 S86.209 130 S86.209 130 S87.453 S86.209 130 S87.453 S86.209 130 S86.209 130 S87.453 S86.209 S87.454 S86.209 S87.454 S86.209 S87.454 S86.209 S87.454 S86.209 S87.454 S86.209 S87.454	BUCHANAN	18,165	\$12,848,838	0	\$0	0	\$0	47	\$24,245	235	\$121,874
CALLAWAY 6,788 84,750,489 2 \$2,895 0 \$0 \$0 \$7,455 37 \$30,405 CAMDEN 6,869 \$4,177,240 0 \$0 \$0 \$0 \$3 \$15,6393 34 \$25,630 44 \$25,630 60 \$0 \$0 \$3 \$102 \$86,269 130 \$51,510 CAMPON 1,459 \$1,136,232 0 \$0 \$0 \$0 \$0 \$2 \$3,254 16 \$36,530 12 \$35,551 10 \$36,600 1,459 \$1,136,232 0 \$0 \$0 \$0 \$0 \$2 \$3,254 16 \$36,600 1,450 \$31,136,232 0 \$0 \$0 \$0 \$0 \$2 \$3,254 16 \$36,600 1,450 \$36,555,023 7 \$10,154 0 \$0 \$0 \$48 \$16,161 \$9 \$36,600 \$36,600 1,450 \$36,555,023 7 \$10,154 0 \$0 \$0 \$48 \$16,161 \$9 \$36,600 \$36,600 1,450 \$36,555,023 7 \$10,154 0 \$0 \$0 \$48 \$16,161 \$9 \$36,600 \$46 \$314,161 \$9 \$36,600 \$46 \$314,161 \$9 \$36,600 \$46 \$314,161 \$9 \$36,600 \$46 \$314,161 \$9 \$36,600 \$46 \$314,161 \$9 \$36,600 \$46 \$314,161 \$9 \$36,600 \$46 \$314,161 \$9 \$36,600 \$46 \$314,161 \$9 \$36,600 \$46 \$314,161 \$9 \$36,600 \$46 \$46 \$314,161 \$9 \$36,600 \$46 \$46 \$46 \$46 \$46 \$46 \$46 \$46 \$46 \$46	BUTLER	12,491	\$9,226,955	5	\$5,716	0		278	\$105,856	212	\$94,938
CAMDEN 6 869 S4.177.249 0 S0 0 S0 38 S16.493 44 S25.305 CARF GIRANDEAU 12.218 S8.534.266 17 S8.185 0 S0 192 S86.269 130 S51.510 CARROLL 1.459 S1.136.232 0 S0 0 S0 22 S3.254 16 S9.095 CARTER 1.778 S1.090.177 0 S0 0 S0 22 S3.254 16 S9.095 CARTER 1.778 S1.090.177 0 S0 0 S0 83 S2.7971 33 S16.767 CASS 13.405 S8.955.032 7 S10.154 0 S0 48 S18.161 39 S26.767 CEDAR 3.225 S2.363.115 1 S668 0 S0 53 S13.635 20 S16.765 CEDAR 3.225 S2.363.115 1 S668 0 S0 53 S13.635 20 S16.715 CHARITTON 1.228 S1.230.355 0 S0 0 S0 28 S6.229 S16.715 CHRISTIAN 12.361 S5.471,70 2 S1.144 0 S0 76 S15.499 126 S69.942 CLAY 26.118 S16.606.268 4 S3.942 0 S0 20 S6 S25.191 181 S9.942 CLAY 26.118 S16.606.268 4 S3.942 0 S0 20 S6 S22.429 S16.715 COLE 10.880 S7.341.589 14 S13.169 0 S0 5 S0 5 S2.429 S16.705 COLE 10.880 S7.341.589 14 S13.169 0 S0 5 S0 5 S2.429 S16.220 COLE 10.880 S7.341.589 14 S13.169 0 S0 5 S0 5 S2.429 S10.220 COLE 2.810 S2.5471.77 0 S0 0 S0 5 S0 5 S2.429 S10.220 COLE 10.880 S2.5471.77 0 S0 0 S0 5 S0 5 S6.229 S10.220 CANDED 5.774 S1.680.691 0 S0 5 S0 6 S2.399 C10 S7.541 COLLAR S 3.543.264 0 S0 S0 5 S6.390 S10 S7.341 COLLAR S 3.543.350 6 S5.950.00 S0 6 S2.3950 S10 S7.541 COLLAR S 3.543.350 6 S5.950.00 S0 6 S2.4950 S10 S7.541 COLLAR S 3.543.350 6 S5.950.00 S0 5 S6.3950 S10 S7.541 COLLAR S 3.543.350 6 S7.900 S0 S0 5 S6.3950 S10 S7.541 COLLAR S 3.543.350 S2.018.350 6 S5.950 COLLAR S 3.543.350 6 S5.950.00 S0 6 S6.250.900 S10 S7.551 COLLAR S 3.543.350 6 S6.950 S10 S10 S7.551 COLLAR S 3.543.350 S2.018.350 6 S5.950	CALDWELL	1,454	\$737,605	0	\$0	0		4	\$1,857	13	\$6,199
CAPE GIRARDEAU 12.218 98.634.266 17 \$8.185 0 \$0 \$0 192 \$86.269 130 \$51.510 \$50.400 \$1.450 \$1.365 221 0 \$0 \$0 \$0 \$0 \$192 \$86.269 130 \$51.510 \$1.450 \$1.365 221 0 \$0 \$0 \$0 \$0 \$2 \$3.254 16 \$9.000 \$2.450 \$1.365 221 \$1.265 \$1.265 221 \$1.265 \$1.265 221 \$1.265 \$1.265 221 \$1.265 \$1.265 \$1.265 \$1.265 \$1.265 \$1.265 \$1.265 \$1.265 \$1.265 \$1.265 \$1.265 \$1.265 \$1.265 \$1.265 \$1.265 \$1.265 \$1.265 \$1.265 \$1.265 \$1.265 \$1.265 \$1.265 \$1.265 \$1.265 \$1.265 \$1.265 \$1.265 \$1.265 \$1.265 \$1.265 \$1.265 \$1.265 \$1.265 \$1.265 \$1.265 \$1.265 \$1.265 \$1.265 \$1.265 \$1.265 \$1.265 \$1.265 \$1.265 \$1.265 \$1.265 \$1.265 \$1.265 \$1.265 \$1.265 \$1.265 \$1.265 \$1.265 \$1.265 \$1.265 \$1.265 \$1.265 \$1.265 \$1.265 \$1.265 \$1.265 \$1.265 \$1.265 \$1.265 \$1.265 \$1.265 \$1.265 \$1.265 \$1.265 \$1.265 \$1.265 \$1.265 \$1.265 \$1.265 \$1.265 \$1.265 \$1.265 \$1.265 \$1.265 \$1.265 \$1.265 \$1.265 \$1.265 \$1.265 \$1.265 \$1.265 \$1.265 \$1.265 \$1.265 \$1.265 \$1.265 \$1.265 \$1.265 \$1.265 \$1.265 \$1.265 \$1.265 \$1.265 \$1.265 \$1.265 \$1.265 \$1.265 \$1.265 \$1.265 \$1.265 \$1.265 \$1.265 \$1.265 \$1.265 \$1.265 \$1.265 \$1.265 \$1.265 \$1.265 \$1.265 \$1.265 \$1.265 \$1.265 \$1.265 \$1.265 \$1.265 \$1.265 \$1.265 \$1.265 \$1.265 \$1.265 \$1.265 \$1.265 \$1.265 \$1.265 \$1.265 \$1.265 \$1.265 \$1.265 \$1.265 \$1.265 \$1.265 \$1.265 \$1.265 \$1.265 \$1.265 \$1.265 \$1.265 \$1.265 \$1.265 \$1.265 \$1.265 \$1.265 \$1.265 \$1.265 \$1.265 \$1.265 \$1.265 \$1.265 \$1.265 \$1.265 \$1.265 \$1.265 \$1.265 \$1.265 \$1.265 \$1.265 \$1.265 \$1.265 \$1.265 \$1.265 \$1.265 \$1.265 \$1.265 \$1.265 \$1.265 \$1.265 \$1.265 \$1.265 \$1.265 \$1.265 \$1.265 \$1.265 \$1.265 \$1.265 \$1.265 \$1.265 \$1.265 \$1.265 \$1.265 \$1.265 \$1.265 \$1.265 \$1.265 \$1.265 \$1.265 \$1.265 \$1.265 \$1.265 \$1.265 \$1.265 \$1.265 \$1.265 \$1.265 \$1.265 \$1.265 \$1.265 \$1.265 \$1.265 \$1.265 \$1.265 \$1.265 \$1.265 \$1.265 \$1.265 \$1.265 \$1.265 \$1.265 \$1.265 \$1.265 \$1.265 \$1.265 \$1.265 \$1.265 \$1.265 \$1.265 \$1.265 \$1.265 \$1.265 \$1.265 \$1.265 \$1.265 \$1.265 \$1.265 \$1.265 \$1.265 \$1.265 \$1.265 \$1.265 \$1.265 \$1.265 \$1.265 \$1.265 \$1.265 \$1.265 \$1.265 \$1.265 \$1.265 \$1.265 \$1.265 \$1.265 \$1.265 \$1.265 \$1.265 \$1.265 \$1.265 \$1.265 \$1.265 \$1.265 \$1.265 \$1.2	CALLAWAY	6,798	\$4,750,498	2	\$2,895			30	\$7,453	37	\$30,405
CARROLL 1,450 \$1,136,232 0 \$0 0 \$0 22 \$3,254 16 \$9.000 CARTER 1,776 \$1,090,177 0 \$0 0 \$0 83 \$27,971 33 \$16,775 CARS 13,400 \$5,590,023 7 \$10,154 0 \$0 \$0 48 \$15,161 93 \$25,607 CEDAR 3,225 \$2,363,815 1 \$688 0 \$0 \$0 50 53 \$13,635 23 \$16,775 CARS 13,405 \$1,203,88 0 \$0 \$0 \$0 50 53 \$13,635 23 \$16,775 CEDAR 3,225 \$2,363,815 1 \$688 0 \$0 \$0 50 53 \$13,635 23 \$16,775 CEDAR 12,361 \$5,497,170 2 \$1,144 0 \$0 \$0 76 \$15,899 126 \$69,994 CHARITON 1,283 \$1,230,388 0 \$0 \$0 \$0 20 \$4,145 15 \$69,923 CLAY 26,119 \$16,060,298 4 \$33,942 0 \$0 \$0 20 \$4,145 15 \$69,923 CLAY 26,119 \$16,060,298 4 \$33,942 0 \$0 \$0 85 \$22,191 181 \$49,125 CLINTON 2,734 \$1,881,009 0 \$0 0 \$0 0 \$0 \$0 \$2 \$4,145 15 \$69,923 CLAY 26,119 \$16,060,298 4 \$33,942 0 \$0 \$0 85 \$22,191 181 \$49,125 CLINTON 2,734 \$1,881,009 0 \$0 0 \$0 0 \$0 \$0 \$2 \$4,145 15 \$69,923 CLAY 26,119 \$16,060,298 4 \$33,942 0 \$0 \$0 85 \$22,191 181 \$49,125 CLINTON 2,734 \$1,881,009 0 \$0 0 \$0 0 \$0 \$0 \$2,24 \$83,301 27 \$8,244 9 \$0 \$0 \$0 \$0 \$0 \$2,24 \$2,249 \$2,249 \$2,249 \$2,249 \$2,249 \$2,249 \$2,249 \$2,249 \$2,249 \$2,249 \$2,249 \$2,249 \$2,249 \$2,249 \$2,249 \$2,249 \$2,249 \$2,249 \$2,249 \$2,249 \$2,249 \$2,249 \$2,249 \$2,249 \$2,249 \$2,249 \$2,249 \$2,249 \$2,249 \$2,249 \$2,249 \$2,249 \$2,249 \$2,249 \$2,249 \$2,249 \$2,249 \$2,249 \$2,249 \$2,249 \$2,249 \$2,249 \$2,249 \$2,249 \$2,249 \$2,249 \$2,249 \$2,249 \$2,249 \$2,249 \$2,249 \$2,249 \$2,249 \$2,249 \$2,249 \$2,249 \$2,249 \$2,249 \$2,249 \$2,249 \$2,249 \$2,249 \$2,249 \$2,249 \$2,249 \$2,249 \$2,249 \$2,249 \$2,249 \$2,249 \$2,249 \$2,249 \$2,249 \$2,249 \$2,249 \$2,249 \$2,249 \$2,249 \$2,249 \$2,249 \$2,249 \$2,249 \$2,249 \$2,249 \$2,249 \$2,249 \$2,249 \$2,249 \$2,249 \$2,249 \$2,249 \$2,249 \$2,249 \$2,249 \$2,249 \$2,249 \$2,249 \$2,249 \$2,249 \$2,249 \$2,249 \$2,249 \$2,249 \$2,249 \$2,249 \$2,249 \$2,249 \$2,249 \$2,249 \$2,249 \$2,249 \$2,249 \$2,249 \$2,249 \$2,249 \$2,249 \$2,249 \$2,249 \$2,249 \$2,249 \$2,249 \$2,249 \$2,249 \$2,249 \$2,249 \$2,249 \$2,249 \$2,249 \$2,249 \$2,249 \$2,249 \$2,249 \$2,249 \$2,249 \$2,249 \$2,249 \$2,249 \$2,249 \$2,249 \$2,249 \$2,249 \$2,249 \$2,249 \$2,249 \$2,249 \$2,249 \$2,249 \$2,249 \$2,249 \$2,249 \$2,249 \$2,249 \$2,249 \$2,249 \$2,249 \$2,24	CAMDEN	6,869	\$4,177,249	0	\$0	0		38	\$16,493	44	\$25,305
CARTER 1,778 51,090,177 0 S0 0 \$0 83 \$22,971 33 \$15,6775 CASS 13,405 \$8,585,023 7 \$10,154 0 \$0 \$0 46 \$18,161 93 \$26,807 CASS 13,405 \$8,585,023 7 \$10,154 0 \$0 \$0 46 \$18,161 93 \$26,807 CASS 13,405 \$8,585,023 7 \$10,154 0 \$0 \$0 50 53 \$13,635 23 \$16,715 CHARITON 1,283 \$12,203,388 0 \$0 0 \$0 \$0 28 \$6,929 15 \$10,855 CHARITON 1,283 \$12,203,388 0 \$0 0 \$0 \$0 28 \$6,929 15 \$10,856 CHARITON 1,283 \$12,203,388 0 \$0 0 \$0 \$0 28 \$6,929 15 \$10,856 CHARITON 1,284 \$5,487,170 2 \$1,144 0 \$0 \$0 76 \$15,899 126 \$89,944 CLARK 1,264 \$814,993 0 \$0 \$0 \$0 \$0 20 \$4,145 15 \$9,622 CLAY 26,118 \$16,060,209 4 \$33,942 0 \$0 \$0 \$0 \$20 \$4,145 15 \$9,622 CLINTON 2,734 \$1,681,069 0 \$0 \$0 \$0 \$0 \$0 \$0 \$0 \$8 \$22,11 181 \$49,128 CLINTON 2,734 \$1,681,069 0 \$0 \$0 \$0 \$0 \$9 \$844 39 \$27,751 COLE 10,880 \$7,341,569 1 \$18,914 \$10,000 \$0 \$0 \$0 \$0 \$0 \$0 \$0 \$0 \$0 \$0 \$0 \$0	CAPE GIRARDEAU	12,218	\$8,534,266	17	\$8,185	0	\$0	192	\$86,269	130	\$51,510
CASS 13,405 \$8,595,023 7 \$10,154 0 \$0 46 \$16,161 93 \$26,807 CEDAR 3,225 \$2,503,816 1 \$868 0 \$0 \$0 53 \$13,635 23 \$13,635 23 \$15,715 CHARITON 1,283 \$1,230,558 0 \$0 0 \$0 50 28 \$6,929 15 \$10,856 CHRISTIAN 12,361 \$5,487,170 2 \$1,144 0 \$0 76 \$15,899 126 \$69,944 CLARK 1,264 \$614,993 0 \$0 0 \$0 0 \$0 20 \$4,145 15 \$9,923 CLAY 26,116 \$16,062,298 4 \$3,942 0 \$0 86 \$22,5191 181 \$49,128 CLINTON 2,734 \$1,661,669 0 \$0 0 \$0 0 \$0 20 \$4,145 15 \$9,923 CLAY 26,116 \$16,062,298 4 \$3,942 0 \$0 86 \$22,5191 181 \$49,128 CLINTON 2,734 \$1,661,669 0 \$0 0 \$0 0 \$0 9 \$9,944 30 \$27,751 COLE 10,860 \$7,341,599 14 \$13,169 0 \$0 \$0 50 53 \$22,429 84 \$26,449 CODER 2,340 \$2,547,177 0 \$0 0 \$0 50 24 \$8,301 27 \$8,514 COOPER 2,810 \$2,547,177 0 \$0 0 \$0 50 64 \$20,998 100 \$74,460 CODER 2,810 \$2,547,177 0 \$0 0 \$0 0 \$0 64 \$20,998 100 \$74,460 DADE 1,440 \$628,061 0 \$0 0 \$0 50 64 \$20,998 100 \$74,460 DADE 1,440 \$628,061 0 \$0 0 \$0 0 \$0 68 \$24,450 84 \$60,825 DADE 1,440 \$628,061 0 \$0 0 \$0 0 \$0 68 \$24,450 84 \$60,825 DADE 1,440 \$528,061 0 \$0 0 \$0 0 \$0 68 \$24,450 84 \$60,825 DAVIESS 1,554 \$559,239 0 \$0 0 \$0 0 \$0 68 \$24,450 84 \$60,825 DAVIESS 1,554 \$559,239 0 \$0 0 \$0 0 \$0 10 \$1,990 23 \$8,273 DAVIESS 1,554 \$559,239 0 \$0 0 \$0 0 \$0 0 \$0 \$3,190 24 \$8,301 13 \$5,504 DENT 3,825 \$2,501,850 0 \$6,6834 0 \$0 0 \$0 0 \$0 \$3,190 24 \$8,301 13 \$5,504 DENT 3,825 \$2,690,000 6 \$6,6834 0 \$0 0 \$0 0 \$0 \$3,190 23 \$8,273 DAVIESS 1,554 \$599,239 0 \$0 0 \$0 0 \$0 0 \$0 \$3,190 23 \$8,273 DAVIESS 1,554 \$599,239 0 \$0 0 \$0 0 \$0 0 \$0 \$3,190 23 \$8,273 DAVIESS 1,554 \$490 0 \$0 0 \$0 0 \$0 0 \$0 \$3,190 23 \$8,273 DAVIESS 1,554 \$490 0 \$0 0 \$0 0 \$0 0 \$0 \$0 \$1,190 23 \$8,273 DAVIESS 1,554 \$490 0 \$0 0 \$0 0 \$0 0 \$0 0 \$0 \$0 \$1,190 23 \$8,273 DAVIESS 1,554 \$490 0 \$0 0 \$0 0 \$0 0 \$0 0 \$0 \$0 \$1,190 23 \$8,273 DAVIESS 1,554 \$490 0 \$0 0 \$0 0 \$0 0 \$0 0 \$0 0 \$0 \$0 \$0 \$0	CARROLL	1,459	\$1,136,232	0		0	\$0	22	\$3,254	16	\$9,090
CEDAR 3.225 \$2,383.816	CARTER	1,778	\$1,090,177	0	\$0				\$27,971		\$16,775
CHARITION 1,283 \$1,230,558 0 \$0 0 \$0 28 \$6,829 15 \$10,854 CHRISTIAN 12,361 \$5,467,170 2 \$1,144 0 \$0 \$0 76 \$15,899 126 \$66,934 CLARK 1,264 \$614,993 0 \$0 0 \$0 0 \$0 20 \$4,145 15 \$6,632 CLAY 26,118 \$16,606,298 4 \$3,942 0 \$0 85 \$25,191 181 \$49,128 CLAY 26,118 \$16,606,298 4 \$3,942 0 \$0 85 \$25,191 181 \$49,128 CLAY 26,118 \$16,606,298 4 \$3,942 0 \$0 85 \$25,191 181 \$49,128 CLAY 27,100 \$0 0 \$0 9 \$944 39 \$27,751 \$0 \$0 0 \$0 9 \$944 39 \$27,751 \$0 \$0 0 \$0 9 \$944 39 \$27,751 \$0 \$0 0 \$0 9 \$944 39 \$27,751 \$0 \$0 0 \$0 9 \$944 39 \$27,751 \$0 \$0 0 \$0 9 \$944 39 \$27,751 \$0 \$0 0 \$0 9 \$944 39 \$27,751 \$0 \$0 0 \$0 9 \$944 39 \$27,751 \$0 \$0 0 \$0 9 \$944 39 \$27,751 \$0 \$0 0 \$0 9 \$944 39 \$27,751 \$0 \$0 0 \$0 9 \$944 39 \$27,751 \$0 \$0 0 \$0 9 \$944 39 \$27,751 \$0 \$0 0 \$0 9 \$944 39 \$27,751 \$0 \$0 0 \$0 9 \$944 39 \$27,751 \$0 \$0 0 \$0 9 \$944 39 \$27,751 \$0 \$0 0 \$0 9 \$944 39 \$27,751 \$0 \$0 0 \$0 9 \$944 39 \$27,751 \$0 \$0 0 \$0 9 \$944 39 \$27,751 \$0 \$0 0 \$0 9 \$944 39 \$27,751 \$0 \$0 0 \$0 9 \$0 \$0 \$0 \$0 \$0 \$0 \$0 \$0 \$0 \$0 \$0 \$0 \$0		13,405	\$8,595,023	7	\$10,154				' '		
CHRISTIAN 12,361 \$5,487,170 2 \$1,144 0 \$0 \$0 76 \$15,899 126 \$89,944 CLARK 1,264 \$614,993 0 \$0 \$0 \$0 \$0 20 \$4,145 15 \$3,623 CLAY 26,118 \$16,606,298 4 \$3,942 0 \$0 \$0 \$5 \$22,191 181 \$49,128 CLINTON 2,734 \$1,681,069 0 \$0 \$0 \$0 \$0 \$0 \$9 \$944 39 \$27,751 COLE 10,880 \$7,341,589 14 \$13,169 0 \$0 \$0 \$5 \$22,191 181 \$49,128 CLINTON 2,734 \$1,681,069 0 \$0 \$0 \$0 \$0 \$0 \$0 \$0 \$0 \$0 \$0 \$0 \$0 \$	CEDAR	3,225	\$2,363,815	1				53	\$13,635	23	\$16,715
CLAY		1,283	\$1,230,358	_	\$0				\$6,929	15	+ -,
CLAY 26,118 \$16,606,298 4 \$3,942 0 \$0 85 \$25,191 181 \$49,126 CLINTON 2,734 \$16,806,609 0 \$0 0 \$0 0 \$0 9 \$944 39 \$27,751 COLE 10,880 \$7,341,589 14 \$13,169 0 \$0 50 53 \$22,429 84 \$26,449 COOPER 2,810 \$2,547,177 0 \$0 0 0 \$0 24 \$8,301 27 \$8,514 COOPER 5,774 \$3,193,264 0 \$0 0 \$0 24 \$8,301 27 \$8,514 COOPER 1,440 \$628,061 0 \$0 0 \$0 0 \$0 24 \$8,301 27 \$8,514 COOPER 1,440 \$628,061 0 \$0 0 \$0 0 \$0 25 \$6,130 13 \$5,504 DALLAS 3,363 \$2,018,350 6 \$7,990 0 \$0 68 \$24,950 84 \$68,925 DAVIESS 1,554 \$599,239 0 \$0 0 \$0 0 \$0 68 \$24,950 84 \$68,925 DAVIESS 1,554 \$599,239 0 \$0 0 \$0 0 \$0 68 \$24,950 84 \$68,925 DENT 3,362 \$2,559,009 6 \$8,834 0 \$0 80 \$31,391 35 \$49,921 DUGLAS 3,247 \$1,462,547 0 \$0 0 \$0 0 \$0 68 \$31,391 35 \$49,921 DUGLAS 3,247 \$1,462,547 0 \$0 0 \$0 \$0 41 \$8,539 39 \$31,876 DUNKLIN 11,205 \$7,922,124 1 \$172 0 \$0 \$0 77 \$112,817 204 \$113,319 DUNKLIN 11,205 \$7,922,124 1 \$172 0 \$0 \$0 97 \$39,612 130 \$66,062 GASCONADE 2,352 \$1,564,497 0 \$0 0 \$0 0 \$0 1 \$44 \$8,539 39 \$13,876 GENTRY 1,131 \$1,402,126 0 \$0 0 \$0 1 \$41 \$444 16 \$10,826 GENTRY 1,131 \$1,402,126 0 \$0 0 \$0 1 \$41 \$444 16 \$10,826 GENTRY 1,131 \$1,402,126 0 \$0 0 \$0 1 \$0 \$41 \$444 16 \$10,826 GENTRY 1,131 \$1,402,126 0 \$0 0 \$0 1 \$0 \$41 \$444 16 \$10,826 GENTRY 1,131 \$3,60,677 0 \$0 0 \$0 0 \$0 \$41 \$444 16 \$10,826 GENTRY 1,131 \$3,60,677 0 \$0 0 \$0 0 \$0 4 \$1544 14 \$13,977 HARRISON 1,240 \$36,236,247 56 \$71,911 0 \$0 0 \$0 39 \$99,204 894 \$412,895 GRUNDY 2,019 \$1,356,057 0 \$0 0 \$0 0 \$0 4 \$154 14 \$13,977 HOWELL 10,741 \$5,894,893 0 \$0 0 \$0 0 \$0 4 \$154 14 \$16,377 HOWELL 10,741 \$5,894,893 0 \$0 0 \$0 0 \$0 0 \$0 \$0 \$1 \$34,907 HOWARD 1,674 \$1,887,428 0 \$0 \$0 0 \$0 0 \$0 \$0 \$1 \$440 16 \$10,928 JACKSON 133,894 \$39,306 0 \$0 \$0 0 \$0 0 \$0 \$0 \$1 \$44,079 SHOWARD 1,674 \$1,887,428 0 \$0 \$0 0 \$0 0 \$0 \$0 \$1 \$44,079 SHOWARD 1,674 \$1,887,428 0 \$0 \$0 0 \$0 0 \$0 \$0 \$1 \$44,079 SHOWARD 1,674 \$1,887,428 0 \$0 \$0 0 \$0 0 \$0 \$0 \$1 \$1 \$2,808 \$8 \$1,179 HOWELL 10,741 \$5,894,893 0 \$22,869 7 \$2,987 646 \$297,115 1,268 \$390,924 JASPER 25,695 \$15,293,965 0 \$0 0 \$0 0 \$0 0 \$0 19 \$34,400 \$1 \$16,944 16 \$11,987	CHRISTIAN	12,361	\$5,487,170		\$1,144			_	\$15,899	126	\$69,944
CLINTON 2,734 \$1,681,069 0 \$0 0 \$0 9 \$944 38 \$27,751 COLE 10,880 \$7,341,589 14 \$13,169 0 \$0 53 \$22,429 84 \$26,449 COOPER 2,2810 \$2,547,177 0 \$0 0 \$0 \$0 \$24 \$8,301 27 \$8,514 CRAWFORD 5,774 \$3,193,264 0 \$0 \$0 0 \$0 \$64 \$20,998 100 \$74,660 DADE 1,440 \$628,061 0 \$0 0 \$0 0 \$0 25 \$6,130 13 \$5,504 DALLAS 3,538 \$2,018,350 6 \$7,990 0 \$0 68 \$24,900 84 \$66,925 DAVIESS 1,554 \$589,239 0 \$0 0 \$0 \$0 3 \$168 12 \$6,497 DEKALB 1,395 \$1,082,872 0 \$0 0 \$0 10 \$1,890 23 \$6,273 DENT 3,822 \$2,509,009 6 \$6,834 0 \$0 \$0 \$10 \$1,890 23 \$6,273 DOUGLAS 3,247 \$1,462,547 0 \$0 0 \$0 \$0 41 \$8,539 39 \$31,875 PRAINKLIN 11,265 \$7,922,124 1 \$172 0 \$0 \$0 77 \$112,817 204 \$118,319 FRAINKLIN 15,562 \$9,207,741 0 \$0 0 \$0 \$0 \$0 77 \$12,817 204 \$118,319 FRAINKLIN 15,562 \$9,207,741 0 \$0 0 \$0 0 \$0 23 \$10,782 19 \$8,168 GRENTRY 1,131 \$1,402,126 0 \$0 0 \$0 \$0 38 \$99,204 894 \$16 \$10,828 GRENTRY 1,131 \$1,402,126 0 \$0 0 \$0 \$0 \$0 \$3 \$10,825 50 HORNOY 2,019 \$13,560,057 0 \$0 0 \$0 \$0 \$4 \$1 \$484 16 \$10,828 GRENTRY 4,632 \$3,260,006 0 \$0 \$0 \$0 \$0 \$4 \$1 \$484 16 \$10,828 GRENTRY 1,131 \$1,402,126 0 \$0 0 \$0 \$0 \$0 \$4 \$1 \$484 16 \$10,828 GRENTRY 1,131 \$1,402,126 0 \$0 0 \$0 \$0 \$0 \$4 \$15,44 16 \$10,828 GRENTRY 1,131 \$1,402,126 0 \$0 0 \$0 \$0 \$0 \$1 \$1,890 14 \$16,377 HENRY 4,632 \$3,260,006 0 \$0 \$0 \$0 \$0 \$0 \$1 \$1,894 16 \$10,828 GREINE 49,175 \$32,928,847 56 \$71,911 0 \$0 \$0 \$3 \$3 \$6,476 19 \$26,620 HOWARD 1,674 \$1,887,428 0 \$0 \$0 \$0 \$0 \$0 \$1 \$2,897 14 \$1,907 \$2,909 \$10,800 \$10,800 \$11 \$2,808 8 \$1,177 HENRY 4,632 \$3,260,006 0 \$0 \$0 \$0 \$0 \$0 \$0 \$0 \$1 \$2,800 \$10 \$1,800 \$1,800 \$1,800 \$1,800 \$1,800 \$1,800 \$1,800 \$1,800 \$1,800 \$1,800 \$1,800 \$1,800 \$1,800 \$1,800 \$1,800 \$1,800 \$1,800 \$1,800 \$1,800 \$1,800 \$1,800 \$1,800 \$1,800 \$1,800 \$1,800 \$1,800 \$1,800 \$1,800 \$1,800 \$1,800 \$1,800 \$1,800 \$1,800 \$1,800 \$1,800 \$1,800 \$1,800 \$1,800 \$1,800 \$1,800 \$1,800 \$1,800 \$1,800 \$1,800 \$1,800 \$1,800 \$1,800 \$1,800 \$1,800 \$1,800 \$1,800 \$1,800 \$1,800 \$1,800 \$1,800 \$1,800 \$1,800 \$1,800 \$1,800 \$1,800 \$1,800 \$1,800 \$1,800 \$1,800 \$1,800 \$1,800 \$1,800 \$1,800 \$1,800 \$1,800 \$1,800 \$1,800 \$1,800 \$1,800 \$1,800 \$1,800 \$1,800 \$1,800 \$		1,264		0							\$9,623
COLE 10,880 \$7,341,589 14 \$13,169 0 \$0 53 \$22,429 84 \$26,449 COOPER 2,810 \$2,547,177 0 \$0 0 \$0 0 \$0 24 \$8,301 27 \$8,514 CRAWFORD 5,774 \$3,139,264 0 \$0 0 \$0 0 \$0 24 \$8,301 27 \$8,514 CRAWFORD 5,774 \$3,139,264 0 \$0 0 \$0 0 \$0 24 \$8,301 27 \$8,514 CRAWFORD 5,774 \$3,139,264 0 \$0 0 \$0 0 \$0 25 \$6,130 13 \$5,504 DADE 1,440 \$628,061 0 \$0 \$0 0 \$0 25 \$6,130 13 \$5,504 DALLAS 3,538 \$2,018,350 6 \$7,990 0 \$0 \$0 88 \$24,950 84 \$68,925 DAVIESS 1,534 \$589,239 0 \$0 0 \$0 0 \$0 3 \$168 12 \$6,494 DEKALB 1,395 \$1,062,872 0 \$0 0 \$0 10 \$1,890 23 \$8,273 DENT 3,822 \$2,639,009 6 \$6,834 0 \$0 0 \$0 10 \$1,890 23 \$8,273 DOUGLAS 3,247 \$1,462,547 0 \$0 0 \$0 0 \$0 41 \$8,539 39 \$31,876 DUNKLIN 11,205 \$7,922,124 1 \$172 0 \$0 377 \$112,817 204 \$118,319 FRANKLIN 15,362 \$9,207,741 0 \$0 0 \$0 \$0 97 \$39,612 130 \$66,062 GASCONADE 2,352 \$1,564,497 0 \$0 0 \$0 \$0 1 \$440 \$484 6 \$10,828 GREENE 49,175 \$32,926,647 56 \$71,911 0 \$0 0 \$3 39 \$99,204 894 \$142,895 GREENE 49,175 \$32,926,647 56 \$71,911 0 \$0 389 \$99,204 894 \$142,895 GREENE 49,175 \$32,926,647 56 \$71,911 0 \$0 389 \$99,204 894 \$142,895 GREENE 49,175 \$32,926,647 56 \$71,911 0 \$0 389 \$99,204 894 \$142,895 GREENE 49,175 \$32,926,647 56 \$71,911 0 \$0 389 \$99,204 894 \$142,895 GREENE 49,175 \$32,926,647 56 \$71,911 0 \$0 389 \$99,204 894 \$142,895 GREENE 49,175 \$32,926,647 56 \$71,911 0 \$0 389 \$99,204 894 \$142,895 GREENE 49,175 \$32,926,647 56 \$71,911 0 \$0 389 \$99,204 894 \$142,895 GREENE 49,175 \$32,926,647 56 \$71,911 0 \$0 389 \$99,204 894 \$142,895 GREENE 49,175 \$32,926,647 56 \$71,911 0 \$0 389 \$99,204 894 \$142,895 GREENE 49,175 \$32,926,647 56 \$71,911 0 \$0 389 \$99,204 894 \$142,895 GREENE 49,175 \$32,926,647 56 \$71,911 0 \$0 389 \$99,204 894 \$142,895 GREENE 49,175 \$32,926,647 56 \$71,911 0 \$0 389 \$99,204 894 \$142,895 GREENE 49,175 \$32,926,647 56 \$71,911 0 \$0 389 \$99,204 894 \$142,895 GREENE 49,175 \$32,926,647 56 \$71,911 0 \$0 389 \$99,204 894 \$142,895 GREENE 49,175 \$32,926,647 56 \$71,911 0 \$0 380 \$38,6476 19 \$32,525,639 \$36,6476 19 \$32,525,639 \$36,6476 19 \$32,525,639 \$36,6476 19 \$32,525,639 \$36,6476 19 \$32,525,639 \$36,6476 19 \$32,525,639 \$36,6476											
COOPER 2,810 \$2,547,177 0 \$0 0 \$0 24 \$8,301 27 \$8,514 CRAWFORD 5,774 \$3,193,264 0 \$0 0 \$0 64 \$20,998 100 \$74,660 DADE 1,440 \$626,061 0 \$0 0 \$0 64 \$20,998 100 \$74,660 DADE 1,440 \$626,061 0 \$0 0 \$0 0 \$0 68 \$24,950 13 \$5,564 DALLAS 3,538 \$2,018,350 6 \$7,990 0 \$0 \$0 68 \$24,950 84 \$68,925 DAVIESS 1,534 \$589,239 0 \$0 0 \$0 \$0 3 3 \$168 12 \$6,649 DEKALB 1,395 \$1,082,872 0 \$0 0 \$0 10 \$1,890 23 \$8,273 DENT 3,822 \$2,639,009 6 \$6,6834 0 \$0 \$0 80 \$31,391 33 \$49,921 DOUGLAS 3,247 \$1,462,547 0 \$0 0 \$0 0 \$0 41 \$8,539 39 \$31,676 DUNKLIN 11,205 \$7,92,124 1 \$172 0 \$0 377 \$112,817 204 \$118,319 FRANKLIN 11,565 \$9,907,741 0 \$0 0 \$0 90 97 \$39,612 130 \$66,062 GASCONADE 2,352 \$9,207,741 0 \$0 0 \$0 90 97 \$39,612 130 \$66,062 GASCONADE 2,352 \$1,564,497 0 \$0 0 \$0 0 \$0 1 \$1 \$484 16 \$10,828 GREENE 49,175 \$32,928,647 56 \$71,911 0 \$0 \$0 39 \$399 \$99,204 894 \$412,895 GRUNDY 2,019 \$1,356,057 0 \$0 0 \$0 \$0 4 \$15,54 4 \$16,379 HENRY 4,632 \$3,250,006 0 \$0 \$0 \$0 4 \$15,54 4 \$16,379 HENRY 4,632 \$3,250,006 0 \$0 \$0 \$0 \$0 \$0 \$0 \$0 \$0 \$0 \$0 \$0 \$0 \$									* -		
CRAWFORD 5,774 \$3,193,264 0 \$0 \$0 64 \$20,998 100 \$74,660 DADE 1,440 \$628,061 0 \$0 0 \$0 25 \$6,130 13 \$5,504 DALLAS 3,538 \$2,018,350 6 \$7,990 0 \$0 68 \$24,950 84 \$68,925 DAVIESS 1,534 \$589,239 0 \$0 \$0 3 \$168 12 \$6,494 DEKALB 1,395 \$1,082,872 0 \$0 \$0 10 \$1,890 23 \$82,273 DENT 3,822 \$2,639,009 6 \$6,834 0 \$0 80 \$31,391 35 \$49,227 DUGLAS 3,247 \$1,462,547 0 \$0 0 \$0 41 \$8,539 39 \$31,876 DUNKLIN \$11,205 \$7,922,124 1 \$172 0 \$0 377 \$312,817 204 \$118,319									. ,		
DADE 1,440 \$628,061 0 \$0 0 \$0 25 \$6,130 13 \$5,504 DALLAS 3,538 \$2,018,350 6 \$7,990 0 \$0 68 \$24,950 84 \$68,925 DEKALB 1,534 \$589,239 0 \$0 0 \$0 10 \$1,890 23 \$5,6494 DEKALB 1,395 \$1,082,872 0 \$0 0 \$0 10 \$1,890 23 \$8,273 DENT 3,822 \$2,639,009 6 \$6,834 0 \$0 80 \$31,391 35 \$49,921 DOUGLAS 3,247 \$1,462,547 0 \$0 0 \$0 41 \$8,539 39 \$31,618 DUJNKLIN 11,205 \$7,922,124 1 \$172 0 \$0 37 \$112,817 20 \$16,1839 PRANKLIN 15,362 \$9,207,741 0 \$0 \$0 \$0 \$7 \$39,612 <td></td> <td>· · · · ·</td> <td></td> <td>·</td> <td></td> <td></td> <td></td> <td></td> <td></td> <td></td> <td></td>		· · · · ·		·							
DALLAS 3,538 \$2,018,350 6 \$7,990 0 \$0 68 \$24,950 84 \$68,925 DAVIESS 1,534 \$569,239 0 \$0 0 \$0 3 \$168 12 \$6,494 DEKALB 1,395 \$1,082,872 0 \$0 0 \$0 10 \$1,890 23 \$8,273 DENT 3,822 \$2,639,009 6 \$6,834 0 \$0 80 \$31,391 35 \$49,921 DOUGLAS 3,247 \$1,462,547 0 \$0 \$0 \$0 41 \$8,539 39 \$31,876 DUNKLIN \$11,205 \$7,922,124 1 \$172 0 \$0 377 \$\$112,817 20 \$\$11,8319 FRANKLIN \$15,362 \$9,207,741 0 \$0 \$0 \$0 97 \$39,612 \$30 \$6,602 GASCONADE 2,352 \$1,564,497 0 \$0 \$0 \$0 \$1 <t< td=""><td></td><td>· · · · ·</td><td></td><td>_</td><td></td><td></td><td></td><td></td><td></td><td></td><td></td></t<>		· · · · ·		_							
DAVIESS 1,534 \$589,239 0 \$0 \$0 3 \$168 12 \$6,494 DEKALB 1,395 \$1,082,872 0 \$0 0 \$0 10 \$1,890 23 \$8,273 DENT 3,822 \$2,639,009 6 \$6,834 0 \$0 80 \$31,391 35 \$49,921 DOUGLAS 3,247 \$1,462,547 0 \$0 0 \$0 41 \$8,539 39 \$31,876 DUNKLIN \$11,205 \$7,922,124 1 \$172 0 \$0 377 \$112,817 204 \$118,319 FRANKLIN \$15,362 \$9,207,741 0 \$0 0 \$0 97 \$39,612 130 \$66,062 GASCONADE 2,352 \$15,64,497 0 \$0 0 \$0 1 \$448 16 \$10,828 GREENE 49,175 \$32,928,647 56 \$71,911 0 \$0 389 \$99,204		· · · · ·		_	, -			_		_	
DEKALB 1,395 \$1,082,872 0 \$0 0 \$0 10 \$1,890 23 \$8,273 DENT 3,822 \$2,639,009 6 \$6,834 0 \$0 80 \$31,391 35 \$49,921 DOUGLAS 3,247 \$1,462,547 0 \$0 0 \$0 41 \$8,539 39 \$31,871 DUNKLIN 11,205 \$7,922,124 1 \$172 0 \$0 377 \$112,817 204 \$118,319 FRANKLIN 15,362 \$9,207,741 0 \$0 0 \$0 97 \$39,612 130 \$66,062 GASCONADE 2,352 \$1,564,497 0 \$0 0 \$0 23 \$10,782 19 \$8,168 GRENTRY 1,131 \$1,402,126 0 \$0 0 \$0 1 \$444 16 \$10,828 GREENE 49,175 \$32,928,647 56 \$71,911 0 \$0 389				_	. ,						
DENT 3,822 \$2,639,009 6 \$6,834 0 \$0 80 \$31,391 35 \$49,921 DOUGLAS 3,247 \$1,462,547 0 \$0 0 \$0 41 \$8,539 39 \$31,876 DUNKLIN \$11,205 \$7,922,124 1 \$172 0 \$0 377 \$112,817 204 \$118,319 FRANKLIN \$15,362 \$9,207,741 0 \$0 0 \$0 97 \$39,612 \$130 \$66,062 GASCONADE 2,352 \$1,564,497 0 \$0 0 \$0 23 \$10,782 \$19 \$8,168 GENTRY \$1,313 \$1,402,126 0 \$0 0 \$0 \$1 \$444 \$16 \$10,828 GENDDY 2,019 \$1,356,057 0 \$0 \$0 \$0 \$6 \$299 \$17 \$15,067 HARRISON \$1,840 \$1,213,733 0 \$0 \$0 \$0 \$6			· · · · · · · · ·								
DOUGLAS 3,247 \$1,462,547 0 \$0 0 \$0 41 \$8,539 39 \$31,876 DUNKLIN 11,205 \$7,922,124 1 \$172 0 \$0 377 \$112,817 204 \$118,319 FRANKLIN 15,362 \$9,207,741 0 \$0 0 \$0 97 \$39,612 130 \$66,062 GASCONADE 2,352 \$1,564,497 0 \$0 0 \$0 23 \$10,782 19 \$8,168 GENTRY 1,131 \$1,402,126 0 \$0 0 \$0 389 \$99,204 894 \$412,895 GRUNDY 2,019 \$1,356,057 0 \$0 0 \$0 6 \$299 17 \$15,082 GRUNDY 2,019 \$1,356,057 0 \$0 0 \$0 6 \$299 17 \$15,037 HERRY 4,632 \$3,250,006 0 \$0 \$0 \$0 68 \$15,625						_			, ,		
DUNKLIN 11,205 \$7,922,124 1 \$172 0 \$0 377 \$112,817 204 \$118,319 FRANKLIN 15,362 \$9,207,741 0 \$0 0 \$0 97 \$39,612 130 \$66,062 GASCONADE 2,352 \$1,564,497 0 \$0 0 \$0 23 \$10,782 19 \$81,68 GENTRY 1,131 \$1,402,126 0 \$0 0 \$0 1 \$484 16 \$10,882 GRENE 49,175 \$32,928,647 56 \$71,911 0 \$0 389 \$99,204 894 \$412,895 GRUNDY 2,019 \$1,356,057 0 \$0 0 \$0 6 \$299 17 \$15,067 HARRISON 1,840 \$1,213,733 0 \$0 0 \$0 6 \$299 17 \$15,067 HECKORY 1,807 \$936,215 1 \$1,342 0 \$0 68 <t></t>									+ - ,		
FRANKLIN 15,362 \$9,207,741 0 \$0 0 \$0 97 \$39,612 130 \$66,062 GASCONADE 2,352 \$1,564,497 0 \$0 0 \$0 23 \$10,782 19 \$8,168 GENTRY 1,131 \$1,402,126 0 \$0 0 \$0 1 \$484 16 \$10,828 GREENE 49,175 \$32,928,647 56 \$71,911 0 \$0 389 \$99,204 894 \$412,895 GRUNDY 2,019 \$1,356,057 0 \$0 0 \$0 6 \$299 17 \$15,067 HARRISON 1,840 \$1,213,733 0 \$0 0 \$0 4 \$154 14 \$16,037 HENRY 4,632 \$3,250,006 0 \$0 0 \$0 68 \$15,825 54 \$41,278 HOLT 658 \$369,384 0 \$0 \$0 \$0 33 \$6,476				0					. ,		+- ,
GASCONADE 2,352 \$1,564,497 0 \$0 0 \$0 23 \$10,782 19 \$8,168 GENTRY 1,131 \$1,402,126 0 \$0 0 \$0 1 \$484 16 \$10,828 GREENE 49,175 \$32,928,647 56 \$71,911 0 \$0 389 \$99,204 894 \$412,895 GRUNDY 2,019 \$1,356,057 0 \$0 0 \$0 6 \$299 17 \$15,067 HARRISON 1,840 \$1,213,733 0 \$0 0 \$0 4 \$154 14 \$16,377 HENRY 4,632 \$3,250,006 0 \$0 \$0 \$0 68 \$15,825 54 \$41,278 HICKORY 1,807 \$936,215 1 \$1,342 0 \$0 33 \$6,476 19 \$25,623 HOUT 658 \$369,384 0 \$0 0 \$0 11 \$2,808		· · · · ·		1						_	
GENTRY 1,131 \$1,402,126 0 \$0 0 \$0 1 \$484 16 \$10,828 GREENE 49,175 \$32,928,647 56 \$71,911 0 \$0 389 \$99,204 894 \$412,895 GRUNDY 2,019 \$1,356,057 0 \$0 0 \$0 6 \$299 17 \$15,067 HARRISON 1,840 \$1,213,733 0 \$0 0 \$0 4 \$154 14 \$16,377 HENRY 4,632 \$3,250,006 0 \$0 \$0 68 \$15,825 54 \$41,278 HICKORY 1,807 \$936,215 1 \$1,342 0 \$0 33 \$6,476 19 \$25,623 HOLT 658 \$369,384 0 \$0 \$0 \$0 2 \$273 2 \$2,225 HOWARD 1,674 \$1,887,428 0 \$0 \$0 \$1 \$4,623 171 \$41,309				-		_		_	+ / -		
GREENE 49,175 \$32,928,647 56 \$71,911 0 \$0 389 \$99,204 894 \$412,895 GRUNDY 2,019 \$1,356,057 0 \$0 0 \$0 6 \$299 17 \$15,067 HARRISON 1,840 \$1,213,733 0 \$0 0 \$0 4 \$154 14 \$16,377 HENRY 4,632 \$3,250,006 0 \$0 0 \$0 68 \$15,825 54 \$41,278 HICKORY 1,807 \$936,215 1 \$1,342 0 \$0 33 \$6,476 19 \$25,623 HICKORY 1,807 \$936,215 1 \$1,342 0 \$0 33 \$6,476 19 \$25,623 HICKORY 1,807 \$936,215 1 \$1,342 0 \$0 2 \$2273 2 \$22,225 HOWELL 10,741 \$1,848,7428 0 \$0 0 \$0 11 \$4,623<		1						23			
GRUNDY 2,019 \$1,356,057 0 \$0 0 \$0 6 \$299 17 \$15,067 HARRISON 1,840 \$1,213,733 0 \$0 0 \$0 4 \$154 14 \$16,377 HENRY 4,632 \$3,250,006 0 \$0 0 \$0 68 \$15,825 54 \$41,278 HICKORY 1,807 \$936,215 1 \$1,342 0 \$0 33 \$6,476 19 \$25,623 HOLT 658 \$369,384 0 \$0 0 \$0 2 \$273 2 \$2,225 HOWARD 1,674 \$1,887,428 0 \$0 0 \$0 11 \$2,808 8 \$1,177 HOWELL 10,741 \$6,394,693 0 \$0 1 \$4,623 171 \$41,309 187 \$123,916 IRON 2,819 \$2,647,967 2 \$2,109 0 \$0 74 \$16,944 6				_				200	·		
HARRISON											
HENRY											
HICKORY 1,807 \$936,215 1 \$1,342 0 \$0 \$0 33 \$6,476 19 \$25,623 HOLT 658 \$369,384 0 \$0 \$0 0 \$0 2 \$273 2 \$2,225 HOWARD 1,674 \$1,887,428 0 \$0 \$0 0 \$0 11 \$2,808 8 \$1,177 HOWELL 10,741 \$6,394,693 0 \$0 1 \$4,623 171 \$41,309 187 \$123,916 IRON 2,819 \$2,647,967 2 \$2,109 0 \$0 74 \$16,944 60 \$31,503 JACKSON 133,684 \$93,188,824 209 \$222,689 7 \$2,987 646 \$297,115 1,268 \$390,924 JASPER 25,695 \$15,229,305 0 \$0 0 \$0 265 \$75,525 290 \$163,098 JEFFERSON 29,785 \$18,469,851 22 \$22,432 0 \$0 \$0 199 \$84,282 289 \$89,397 JOHNSON 6,097 \$4,323,037 0 \$0 \$0 0 \$0 38 \$11,792 78 \$38,048 KNOX 662 \$462,717 0 \$0 \$0 0 \$0 30 38 \$11,792 78 \$38,048 KNOX 662 \$462,717 0 \$0 \$0 0 \$0 82 \$31,173 132 \$83,975 LAFAYETTE 5,458 \$6,190,830 1 \$416,145 0 \$0 \$0 0 \$0 77 \$23,196 141 \$81,189 LEWIS 1,491 \$1,175,478 0 \$0 0 0 \$0 19 \$4,400 20 \$8,620											
HOLT 658 \$369,384 0 \$0 \$0 0 \$0 2 \$273 2 \$2,225 HOWARD 1,674 \$1,887,428 0 \$0 \$0 0 \$0 11 \$2,808 8 \$1,177 HOWELL 10,741 \$6,394,693 0 \$0 1 \$4,623 171 \$41,309 187 \$123,916 IRON 2,819 \$2,647,967 2 \$2,109 0 \$0 \$0 74 \$16,944 60 \$31,503 JACKSON 133,684 \$93,188,824 209 \$222,689 7 \$2,987 646 \$297,115 1,268 \$390,924 JASPER 25,695 \$15,229,305 0 \$0 0 \$0 265 \$75,525 290 \$163,098 JEFFERSON 29,785 \$18,469,851 22 \$22,432 0 \$0 \$0 199 \$84,282 289 \$89,397 JOHNSON 6,097 \$4,323,037 0 \$0 \$0 \$0 \$0 \$0 \$38 \$11,792 78 \$38,048 KNOX 662 \$462,717 0 \$0 \$0 \$0 \$0 \$0 \$2 \$23,100 \$10 \$3,110 16 \$11,691 LACLEDE 8,488 \$4,712,221 4 \$3,382 0 \$0 \$0 \$19 \$4,400 20 \$83,4073 LAWRENCE 8,303 \$4,116,145 0 \$0 \$0 \$0 \$0 \$0 \$19 \$4,400 20 \$8,620											
HOWARD 1,674 \$1,887,428 0 \$0 0 \$0 11 \$2,808 8 \$1,177 HOWELL 10,741 \$6,394,693 0 \$0 1 \$4,623 171 \$41,309 187 \$123,916 IRON 2,819 \$2,647,967 2 \$2,109 0 \$0 74 \$16,944 60 \$31,503 JACKSON 133,684 \$93,188,824 209 \$222,689 7 \$2,987 646 \$297,115 1,268 \$390,924 JASPER 25,695 \$15,229,305 0 \$0 0 \$0 265 \$75,525 290 \$163,098 JEFFERSON 29,785 \$18,469,851 22 \$22,432 0 \$0 199 \$84,282 289 \$89,397 JOHNSON 6,097 \$4,323,037 0 \$0 0 \$0 38 \$11,792 78 \$38,048 KNOX 662 \$462,717 0 \$0 0 \$0											
HOWELL 10,741 \$6,394,693 0 \$0 1 \$4,623 171 \$41,309 187 \$123,916 IRON 2,819 \$2,647,967 2 \$2,109 0 \$0 74 \$16,944 60 \$31,503 JACKSON 133,684 \$93,188,824 209 \$222,689 7 \$2,987 646 \$297,115 1,268 \$390,924 JASPER 25,695 \$15,229,305 0 \$0 0 \$0 265 \$75,525 290 \$163,098 JEFFERSON 29,785 \$18,469,851 22 \$22,432 0 \$0 199 \$84,282 289 \$89,397 JOHNSON 6,097 \$4,323,037 0 \$0 \$0 38 \$11,792 78 \$38,048 KNOX 662 \$462,717 0 \$0 0 \$0 10 \$3,110 16 \$11,691 LACLEDE 8,488 \$4,712,221 4 \$3,382 0 \$0 31 <td></td> <td></td> <td></td> <td>_</td> <td></td> <td></td> <td></td> <td></td> <td>·</td> <td></td> <td></td>				_					·		
IRON 2,819 \$2,647,967 2 \$2,109 0 \$0 74 \$16,944 60 \$31,503 JACKSON 133,684 \$93,188,824 209 \$222,689 7 \$2,987 646 \$297,115 1,268 \$390,924 JASPER 25,695 \$15,229,305 0 \$0 0 \$0 265 \$75,525 290 \$163,098 JEFFERSON 29,785 \$18,469,851 22 \$22,432 0 \$0 199 \$84,282 289 \$89,397 JOHNSON 6,097 \$4,323,037 0 \$0 0 \$0 38 \$11,792 78 \$38,048 KNOX 662 \$462,717 0 \$0 0 \$0 10 \$3,110 16 \$11,691 LACLEDE 8,488 \$4,712,221 4 \$3,382 0 \$0 82 \$31,173 132 \$83,975 LAFAYETTE 5,458 \$6,190,830 1 \$415 0 \$0											
JACKSON 133,684 \$93,188,824 209 \$222,689 7 \$2,987 646 \$297,115 1,268 \$390,924 JASPER 25,695 \$15,229,305 0 \$0 0 \$0 265 \$75,525 290 \$163,098 JEFFERSON 29,785 \$18,469,851 22 \$22,432 0 \$0 199 \$84,282 289 \$89,397 JOHNSON 6,097 \$4,323,037 0 \$0 0 \$0 38 \$11,792 78 \$38,048 KNOX 662 \$462,717 0 \$0 0 \$0 10 \$3,110 16 \$11,691 LACLEDE 8,488 \$4,712,221 4 \$3,382 0 \$0 82 \$31,173 132 \$83,975 LAFAYETTE 5,458 \$6,190,830 1 \$415 0 \$0 31 \$8,486 50 \$34,073 LAWRENCE 8,303 \$4,116,145 0 \$0 0 77											
JASPER 25,695 \$15,229,305 0 \$0 0 \$0 265 \$75,525 290 \$163,098 JEFFERSON 29,785 \$18,469,851 22 \$22,432 0 \$0 199 \$84,282 289 \$89,397 JOHNSON 6,097 \$4,323,037 0 \$0 0 \$0 38 \$11,792 78 \$38,048 KNOX 662 \$462,717 0 \$0 0 \$0 10 \$3,110 16 \$11,691 LACLEDE 8,488 \$4,712,221 4 \$3,382 0 \$0 82 \$31,173 132 \$83,975 LAFAYETTE 5,458 \$6,190,830 1 \$415 0 \$0 31 \$8,486 50 \$34,073 LAWRENCE 8,303 \$4,116,145 0 \$0 0 \$0 77 \$23,196 141 \$81,189 LEWIS 1,491 \$1,175,478 0 \$0 0 \$0 19									' '		
JEFFERSON 29,785 \$18,469,851 22 \$22,432 0 \$0 199 \$84,282 289 \$89,397 JOHNSON 6,097 \$4,323,037 0 \$0 0 \$0 38 \$11,792 78 \$38,048 KNOX 662 \$462,717 0 \$0 0 \$0 10 \$3,110 16 \$11,691 LACLEDE 8,488 \$4,712,221 4 \$3,382 0 \$0 82 \$31,173 132 \$83,975 LAFAYETTE 5,458 \$6,190,830 1 \$415 0 \$0 31 \$8,486 50 \$34,073 LAWRENCE 8,303 \$4,116,145 0 \$0 0 \$0 77 \$23,196 141 \$81,189 LEWIS 1,491 \$1,175,478 0 \$0 0 \$0 19 \$4,400 20 \$8,620										-	
JOHNSON 6,097 \$4,323,037 0 \$0 0 \$0 38 \$11,792 78 \$38,048 KNOX 662 \$462,717 0 \$0 0 \$0 10 \$3,110 16 \$11,691 LACLEDE 8,488 \$4,712,221 4 \$3,382 0 \$0 82 \$31,173 132 \$83,975 LAFAYETTE 5,458 \$6,190,830 1 \$415 0 \$0 31 \$8,486 50 \$34,073 LAWRENCE 8,303 \$4,116,145 0 \$0 0 \$0 77 \$23,196 141 \$81,189 LEWIS 1,491 \$1,175,478 0 \$0 0 \$0 19 \$4,400 20 \$8,620				_							
KNOX 662 \$462,717 0 \$0 0 \$0 10 \$3,110 16 \$11,691 LACLEDE 8,488 \$4,712,221 4 \$3,382 0 \$0 82 \$31,173 132 \$83,975 LAFAYETTE 5,458 \$6,190,830 1 \$415 0 \$0 31 \$8,486 50 \$34,073 LAWRENCE 8,303 \$4,116,145 0 \$0 0 \$0 77 \$23,196 141 \$81,189 LEWIS 1,491 \$1,175,478 0 \$0 0 \$0 19 \$4,400 20 \$8,620											
LACLEDE 8,488 \$4,712,221 4 \$3,382 0 \$0 82 \$31,173 132 \$83,975 LAFAYETTE 5,458 \$6,190,830 1 \$415 0 \$0 31 \$8,486 50 \$34,073 LAWRENCE 8,303 \$4,116,145 0 \$0 0 \$0 77 \$23,196 141 \$81,189 LEWIS 1,491 \$1,175,478 0 \$0 0 \$0 19 \$4,400 20 \$8,620											
LAFAYETTE 5,458 \$6,190,830 1 \$415 0 \$0 31 \$8,486 50 \$34,073 LAWRENCE 8,303 \$4,116,145 0 \$0 0 \$0 77 \$23,196 141 \$81,189 LEWIS 1,491 \$1,175,478 0 \$0 0 \$0 19 \$4,400 20 \$8,620											
LAWRENCE 8,303 \$4,116,145 0 \$0 0 \$0 77 \$23,196 141 \$81,189 LEWIS 1,491 \$1,175,478 0 \$0 0 \$0 19 \$4,400 20 \$8,620				,							
LEWIS 1,491 \$1,175,478 0 \$0 0 \$0 19 \$4,400 20 \$8,620											
					-						
	LINCOLN	9,028	\$5,961,293		\$2,420		\$0		. ,	103	

			ADJUTDAY	ADJUEDAN	AIDO	AIDO	4 OFD/DIO 4 DI FD	4 OF D / D O A D F D	ANADUH ANIOE	AAADIII AAIOE
	TOTAL	TOTAL	ADULT DAY HEALTH	ADULT DAY HEALTH	AIDS WAIVER	AIDS WAIVER	AGED/DISABLED WAIVER	AGED/DISABLED WAIVER	SERVICES	AMBULANCE SERVICES
	RECIPIENTS	PAYMENTS	RECIPIENTS				RECIPIENTS	PAYMENTS	RECIPIENTS	PAYMENTS
LINN	2,277	\$1,598,737	1	\$77	0	\$0	8	\$2,321	17	\$12,399
LIVINGSTON	2,476	\$2,087,338	15	\$14,180	0	\$0	6	\$1,936	22	\$8,859
MCDONALD	5,643	\$2,258,493	0	\$0	0	\$0	68	\$21,314	38	\$32,795
MACON	2,675	\$1,961,860	0	\$0	0	\$0	40	\$12,045	13	\$3,504
MADISON	3,266	\$3,334,542	0	\$0	0	\$0	84	\$22,541	34	\$7,712
MARIES	1,333	\$904,570	4	\$5,406	0	\$0	16	\$7,852	16	\$24,629
MARION	6,254	\$5,649,591	0	\$0	0	\$0	101	\$37,495	65	\$25,294
MERCER	515	\$301,486	0	\$0	0	\$0	1	\$12	5	\$6,241
MILLER	5,212	\$3,282,829	0	\$0	0	\$0	47	\$15,567	41	\$23,622
MISSISSIPPI	4,018	\$2,491,765	1	\$1,083	0	\$0	190	\$78,399	29	\$10,330
MONITEAU	2,320	\$1,263,797	0	\$0	0	\$0	14	\$7,883	15	\$7,202
MONROE	1,489	\$1,038,630	0	\$0	0	\$0	16	\$7,184	9	\$1,330
MONTGOMERY	2,248	\$1,527,418	0	\$0	0	\$0	20	\$4,755	13	\$11,194
MORGAN	4,404	\$2,460,656	0	\$0	0	\$0	47	\$16,645	30	\$11,954
NEW MADRID	5,070	\$3,465,166	3	\$1,706	0	\$0	187	\$92,441	77	\$51,849
NEWTON	11,060	\$5,826,020	0	\$0	0	\$0	107	\$29,388	119	\$58,012
NODAWAY	2,121	\$1,320,581	0	\$0	0	\$0	4	\$642	18	\$7,214
OREGON	3,128	\$2,167,009	0	\$0	0	\$0	72	\$20,003	31	\$24,496
OSAGE	1,317	\$959,382	1	\$1,309	0	\$0	12	\$3,742	16	\$10,174
OZARK	2,295	\$1,057,348	0	**	0	\$0	21	\$3,325	21	\$11,618
PEMISCOT	6,594	\$4,003,283	0	\$0	0	\$0	320	\$115,379	112	\$52,422
PERRY	3,055	\$2,370,301	0	\$0	0	\$0	61	\$27,129	30	\$8,235
PETTIS	10,067	\$7,587,250	0	\$0	0	\$0	85	\$23,305	91	\$53,167
PHELPS	8,251	\$6,957,041	12	\$15,392	0	\$0	88	\$31,431	56	\$51,391
PIKE	3,244	\$2,370,797	0	\$0	0	\$0	39	\$21,952	16	\$18,609
PLATTE	7,939	\$4,586,401	1	\$1,424	0	\$0	12	\$6,376	38	\$11,980
POLK	6,580	\$5,662,754	7	\$10,201	1	\$17	63	\$15,320	44	\$28,283
PULASKI	6,693	\$4,599,090	8	\$8,910	0	\$0	55	\$20,536	66	\$61,880
PUTMAN	840	\$560,346	0	\$0	0	\$0	7	\$3,008	13	\$3,780
RALLS	1,298	\$1,064,717	1	\$720	0	\$0	17	\$8,048	11	\$3,238
RANDOLPH	5,560	\$4,325,406	0	* -	0	\$0	100	\$30,030	77	\$31,363
RAY	3,477	\$2,400,227	0	\$0	0	\$0	22	\$6,372	33	\$14,399
REYNOLDS	1,601	\$1,365,085	0	\$0	0	\$0	75	\$35,266	19	\$21,088
RIPLEY	4,446	\$2,933,251	0	\$0	0	\$0	181	\$70,540	64	\$51,480
ST. CHARLES	28,553	\$21,191,617	20	\$14,750	0	\$0	119	\$70,885	196	\$62,827
ST. CLAIR	1,902	\$1,141,690	0	\$0	1	\$67	39	\$6,254	11	\$9,795
ST. FRANCOIS	14,996	\$11,298,579	25	\$27,912	0	\$0 \$0	258	\$103,496	210	
STE.GENEVIEVE	2,665	\$1,992,492	3	\$3,527		\$0	26	\$5,787		
ST. LOUIS COUNTY	131,126	\$99,139,020		\$452,608		\$11,269	· · · · · · · · · · · · · · · · · · ·	\$1,056,981	1,286	\$338,497
SALINE SCHUYLER	4,513	\$4,528,387 \$810,881	0	* -		\$0 \$0		\$11,875 \$2,965		
	830					\$0 \$0			36	
SCOTT	784	\$447,055		\$0 \$9,312	0	\$0 \$0		\$2,289 \$160,455		
SCOTT SHANNON	10,734 2,302	\$8,053,985 \$1,194,735		\$9,312		\$0 \$0		\$10,293	139 30	\$71,775 \$25,480
SHELBY	1,184	\$807,227	0		_	\$0		\$5,701	5	
STODDARD	7,226	\$4,776,868	_		0	\$0	205	\$101,435	130	\$57,816
STODDARD	4,928	\$2,690,696				\$0 \$0		\$14,919	63	\$50,031
SULLIVAN	1,323	\$1,084,442		* -		\$0		\$3,306	10	
TANEY	11,054	\$4,786,120		\$9,244	0	\$0		\$3,500	129	\$53,736
TEXAS	5,328	\$2,511,762		\$1,233	0	\$0		\$18,974	49	\$83,189
VERNON	4,385	\$4,399,206		\$3,192	_	\$0 \$0	44	\$10,641	35	
WARREN	5,429	\$3,301,910		\$3,192		\$0 \$0		\$7,361	58	
WASHINGTON	6,689	\$4,506,504	2	\$1,215		\$0		\$45,176		\$41,976
WAYNE	3,644	\$2,261,397	1	\$426		\$0		\$50,622	41	\$35,245
WEBSTER	6,882	\$3,179,693	6	\$4,879	0	\$0		\$30,308	76	
WORTH	334	\$203,637	0			\$0		\$0,308		
WRIGHT	5,275	\$2,489,441	2	\$2,356	0	\$0		\$18,620	78	
ST. LOUIS CITY	82,427	\$61,595,028	287	\$271,862		-		\$850,730		\$386,422
INVALID COUNTY	851	\$1,475,307	0			\$109,002		\$955	1,207	\$10,356
IIIAAVEID COOMI I	001	ψ1,410,307	U	φ0	<u> </u>	ΦΟ	'	φυσο	22	φ10,33b

	ALIDIOLOGY	ALIDIOL OCV	CACE	CACE	CLINIC	CLINIC	COMMUNITY	COMMUNITY	COMPREHENCIVE	COMPDELIENCIA/E
	AUDIOLOGY SERVICES	AUDIOLOGY SERVICES	CASE MGMT	CASE MGMT	CLINIC SERVICES	CLINIC SERVICES	COMMUNITY	SUPPORT	COMPREHENSIVE DAY REHAB	DAY REHAB
	RECIPIENTS		_	-	RECIPIENTS		RECIPIENTS	PAYMENTS	RECIPIENTS	PAYMENTS
STATE TOTAL	385	\$16,801	591	\$21,214	143,448	\$27,082,877	2,280	\$5,252,146	0	\$0
ADAIR	6	\$103	1	\$23	951	\$218,750	14	\$39,856	0	\$0
ANDREW	0	\$0	2	\$17	371	\$55,199	7	\$29,053	0	\$0
ATCHISON	0	\$0	0	\$0	125	\$14,035	2	\$1,448	0	\$0
AUDRAIN	0	\$0	0	\$0	501	\$168,593	6	\$9,780	0	\$0
BARRY	4	\$169	27	\$437	1,298	\$243,178	17	\$19,884	0	
BARTON	3	\$170	0	\$0	533	\$60,367	4	\$6,459	0	
BATES	0	\$0	0	\$0	332	\$86,814	5	\$8,328	0	\$0
BENTON	0	\$0	0	\$0	571	\$79,787	12	\$29,096	0	\$0
BOLLINGER	1	\$26	1	\$9	695	\$90,941	13	\$19,513	0	\$0
BOONE	1	\$21	22	\$188	2,491	\$791,733	62	\$143,745	0	\$0
BUCHANAN	8	\$165	34	\$605	3,929	\$637,185	61	\$167,051	0	\$0
BUTLER	10	\$286	2	\$55	2,437	\$329,917	29	\$50,709	0	\$0
CALDWELL	0	\$0	8	\$203	226	\$41,996	1	\$1,152	0	\$0
CALLAWAY	0	\$0	1	\$9	780	\$229,764	18	\$59,407	0	\$0
CAMDEN	2	\$66	0	\$0	695	\$180,056	15	\$26,301	0	\$0
CAPE GIRARDEAU	5	\$77	12	\$103	2,755	\$375,341	58	\$198,492	0	\$0
CARROLL	0	\$0	0	\$0	293	\$70,008	0	\$0	0	
CARTER	0	\$0	3	\$120	325	\$48,952	4	\$5,047	0	* -
CASS	0	\$0	0	\$0	1,155	\$209,461	13	\$37,570	0	\$0
CEDAR	1	\$5	0	\$0	366	\$52,239	2	\$3,575	0	\$0
CHARITON	1	\$10	0	\$0	227	\$40,727	3	\$4,158	0	
CHRISTIAN	13	\$317	22	\$217	1,965	\$336,108	49	\$104,367	0	* -
CLARK	1	\$10	0	\$0	177	\$39,341	2	\$2,592	0	* -
CLAY	3	\$43	0	\$0	2,555	\$530,175	69	\$168,753	0	\$0
CLINTON	1	\$5	1	\$9	470	\$62,730	9	\$18,528	0	\$0
COLE	4	\$72	0	\$0	1,342	\$263,938	24	\$49,123	0	
COOPER	0	\$0	0	\$0	345	\$123,768	13	\$17,493	0	\$0
CRAWFORD	8	\$129	2	\$60	1,101	\$176,356	3	\$4,590	0	
DADE	0	\$0	0	\$0	266	\$34,440	2	\$2,695	0	* -
DALLAS	4	\$1,042	0	\$0	574	\$84,946	4	\$5,642	0	
DAVIESS	1	\$36	1	\$32	256	\$43,779	1	\$2,189	0	\$0
DEKALB	0	\$0	2		303	\$36,410	3	\$4,899	0	
DENT	2	\$103	12	\$336	835	\$156,757	8	\$23,879	0	
DOUGLAS	2	\$52	17	\$422	516	\$93,132	6	\$5,114	0	· ·
DUNKLIN	6	\$157	2	\$49	2,397	\$352,005	19	\$40,503	0	
FRANKLIN	1	\$10	12	\$103	1,495	\$261,879	38	\$77,280		* -
GASCONADE	2	\$41	2					+-, -		
GENTRY	2	\$26				\$30,655	4	\$5,065		* -
GREENE	45	\$1,964	10		10,339	\$1,557,489	152	\$343,216		
GRUNDY	3	\$31	0			\$77,583	1	\$630		
HARRISON	9	\$166		\$9		\$40,633	6	\$7,361	0	
HENRY	0	\$0				\$91,992	4	\$7,422	0	\$0
HICKORY	3	\$10				\$67,273	2	\$2,335		
HOLT	0	\$0				\$9,925	1	\$7,429	0	· ·
HOWARD	0	\$0				\$48,098	4	\$9,374		
HOWELL	8	\$158			·	\$299,103	14	\$22,019		
IRON	0	\$0				\$98,460	8	\$20,735		· ·
JACKSON	13	\$317	0	* -		\$3,911,177	179	\$399,794		
JASPER	26	\$1,198			5,222	\$843,910	72	\$221,991	0	
JEFFERSON	3	\$85		\$152	3,472	\$587,971	71	\$202,374		
JOHNSON	1	\$10				\$102,504	24	\$44,909		· ·
KNOX	1	\$36	0			\$18,896	6	\$10,629		
LACLEDE	5	\$850	1	\$8		\$138,309	8	\$20,808		\$0
LAFAYETTE	1	\$36				\$104,965	13	\$19,514		
LAWRENCE	17	\$576				\$229,129	29	\$36,716		
LEWIS	3	\$100				\$45,813	5	\$14,391	0	
LINCOLN	1	\$10	0	\$0	1,121	\$200,465	26	\$29,558	0	\$0

	ALIDIOL COV	ALIDIOL COV	0405	0405	OLINIO.	OUALIO		COMMUNITY	OOMBREHENON/E	OOMBREI IENON /E
	AUDIOLOGY SERVICES	AUDIOLOGY SERVICES	CASE MGMT	CASE MGMT	CLINIC SERVICES	CLINIC SERVICES	COMMUNITY	SUPPORT	COMPREHENSIVE DAY REHAB	DAY REHAB
	RECIPIENTS		_	_	RECIPIENTS		RECIPIENTS	PAYMENTS	RECIPIENTS	PAYMENTS
LINN	2	\$25	0	\$0	287	\$40,767	6	\$6,239	0	\$0
LIVINGSTON	0	\$0	0	\$0	539	\$76,981	10	\$21,371	0	\$0
MCDONALD	3	\$49	6	\$71	838	\$156,482	7	\$10,140	0	\$0
MACON	2	\$26	0	\$0	314	\$97,652	5	\$3,417	0	\$0
MADISON	1	\$12	0	\$0	499	\$89,669	23	\$75,932	0	\$0
MARIES	0	\$0	0	\$0	179	\$21,711	1	\$1,022	0	\$0
MARION	1	\$21	0	\$0	1,053	\$193,021	29	\$62,860	0	\$0
MERCER	0	\$0	0	\$0	74	\$28,821	0	\$0	0	\$0
MILLER	0	\$0	0	\$0	607	\$157,485	6	\$10,250	0	\$0
MISSISSIPPI	3	\$85	6	\$137	804	\$113,384	19	\$51,354	0	\$0
MONITEAU	0	\$0	0	\$0	233	\$37,708	4	\$8,280	0	\$0
MONROE	0	\$0	0	\$0	197	\$53,956	6	\$15,807	0	\$0
MONTGOMERY	0	\$0	0		254	\$38,478	6	\$13,811	0	\$0
MORGAN	2	\$43	0	\$0	604	\$133,726	5	\$8,178	0	\$0
NEW MADRID	3	\$61	27	\$1,474	1,103	\$147,442	17	\$46,477	0	\$0
NEWTON	3	\$530	6		2,060	\$300,903	24	\$44,683	0	\$0
NODAWAY	6	\$154	0	* -	397	\$71,678	5	\$7,846	0	\$0
OREGON	4	\$85	4	\$98	591	\$74,872	5	\$8,832	0	\$0
OSAGE	0	\$0	0		174	\$36,105	6	\$17,279	0	\$0
OZARK	4	\$87	14	\$444	368	\$61,764	1	\$1,795	0	\$0
PEMISCOT	3	\$54	5		1,178	\$160,839	25	\$70,661	0	\$0
PERRY	0	\$0	0	T -	331	\$54,062	19	\$71,386	0	\$0
PETTIS	0	\$0	0	T -	1,327	\$309,315	23	\$60,422	0	\$0
PHELPS	3	\$58	1	¥ -	1,040	\$215,332	11	\$16,129	0	\$0
PIKE	0	\$0	0		366	\$69,317	11	\$15,614	0	\$0
PLATTE	1	\$5	1	\$9	724	\$138,024	29	\$58,006	0	\$0
POLK	0	\$0	0	* -	693	\$117,832	10	\$15,623	0	\$0
PULASKI	3	\$49	0	T -	623	\$157,332	22	\$19,833 \$45,690	0	\$0 \$0
PUTMAN RALLS	0	\$0 \$0	0	T -	139 222	\$34,932 \$38,527	7	\$15,689 \$3,541	0	\$0
RANDOLPH	0	\$0	1	\$8	920	\$227,567	21	\$59,294	0	\$0
RAY	0	\$0	0		356	\$72,406	16	\$29,321	0	\$0
REYNOLDS	0	\$0	2		318	\$45,520	3	\$1,702	0	\$0
RIPLEY	0	\$0	15		739	\$93,512	11	\$12,236	0	\$0
ST. CHARLES	5	\$173	2		2,543	\$421,186	163	\$442,931	0	\$0
ST. CLAIR	0	\$0	0		201	\$41,182	1	\$3,940	0	\$0
ST. FRANCOIS	10	\$1,154	6		2,472	\$440,127	12	\$17,845	0	\$0
STE.GENEVIEVE	0		_	\$9	,			. ,		
ST. LOUIS COUNTY	14	\$1,211	54			\$2,828,184	222	\$535,165		\$0
SALINE	0	\$0			,	\$100,696	11	\$37,796		\$0
SCHUYLER	0					\$43,198	1	\$1,829		\$0
SCOTLAND	0	\$0				\$26,909	0	\$0	0	\$0
SCOTT	3	\$65	11	\$212	2,332	\$319,641	29	\$60,880	0	\$0
SHANNON	3	\$485	1	\$8	437	\$52,513	1	\$661	0	\$0
SHELBY	0	\$0	0	\$0	116	\$45,573	3	\$5,535	0	\$0
STODDARD	5	\$150	2	\$95	1,355	\$202,190	28	\$47,913	0	\$0
STONE	5	\$135	3	\$25	820	\$134,776	3	\$7,716	0	\$0
SULLIVAN	1	\$13	0	\$0	242	\$36,051	3	\$7,199	0	\$0
TANEY	5	\$121	3	\$25	1,931	\$265,020	18	\$55,859	0	\$0
TEXAS	12	\$294	20	\$456	960	\$165,390	6	\$5,585	0	\$0
VERNON	1	\$10	0	, ,		\$71,464	10	\$30,296	0	\$0
WARREN	1	\$10				\$106,723	14	\$18,836	0	\$0
WASHINGTON	0	\$0	1	\$8		\$155,315	26	\$57,080		\$0
WAYNE	2	\$1,101	1	\$8		\$101,253	10	\$11,747		\$0
WEBSTER	7	\$228			1,111	\$193,818	23	\$31,480		\$0
WORTH	0	\$0	1	\$32	53	\$10,731	0	\$0	0	\$0
WRIGHT	10	\$233	44	\$1,188	849	\$126,276	6	\$4,397	0	\$0
ST. LOUIS CITY	26	\$1,386			10,599	\$2,272,652	51	\$125,257	0	\$0
INVALID COUNTY	0	\$0	2	\$16	240	\$42,261	1	\$2,229	0	\$0

			CCTAD	CCTAD	CCTAD	CCTAD	DENTAL	DENTAL	FCD	ECD
	CRNA	CRNA	CSTAR PRIVATE	CSTAR PRIVATE	CSTAR PUBLIC	CSTAR PUBLIC	DENTAL SERVICES	DENTAL SERVICES	FSD CASE MGMT	FSD CASE MGMT
		PAYMENTS							RECIPIENTS	
STATE TOTAL	0	\$0	4,951	\$4,162,112	0	\$0	9,691	\$1,288,613		\$8,729,410
ADAIR	0	\$0	68	\$124,845	0	\$0	12	\$1,677	15	\$53,242
ANDREW	0	\$0	8	\$12,651	0	\$0	23	\$4,163	0	\$0
ATCHISON	0	\$0	1	\$5,148	0	\$0	26	\$3,611	0	
AUDRAIN	0	\$0	19	\$10,908	0	\$0	8	\$3,102	0	\$2,599
BARRY	0	\$0	21	\$7,361	0	\$0	116	\$14,060	2	\$85,506
BARTON	0	\$0	9	\$11.951	0	\$0	46	\$7,471	0	\$0
BATES	0	\$0	45	\$28,035	0	\$0	13	\$1,348	1	\$7,739
BENTON	0		25	\$11,681	0	\$0	24	\$2,425	2	\$18.623
BOLLINGER	0	\$0	21	\$22,004	0	\$0	57	\$7,796	0	+ -,
BOONE	0		102	\$108,872	0	\$0	25	\$6,421	65	
BUCHANAN	0		106	\$64,976	0	\$0	169	\$36,902	0	
BUTLER	0	\$0	61	\$59,117	0	\$0	298	\$34,709	1	\$5,143
CALDWELL	0		4	\$1,104	0	\$0	29	\$5,425	0	. ,
CALLAWAY	0	\$0	30	\$21,294	0	\$0	9	\$1,163	22	\$56,015
CAMDEN	0	\$0	27	\$17,253	0	\$0	34	\$3,760	2	\$11,062
CAMBEN CAPE GIRARDEAU	0		53	\$70,637	0	\$0	214	\$20,982	3	\$3,347
CARROLL	0	\$0	7	\$10,637 \$19.546	0	\$0	30	\$4,587	0	
CARROLL	0	\$0 \$0	6	\$19,546	0	\$0 \$0	30	\$4,587	0	\$0 \$0
CARTER	0				0				_	
	_	· ·	78	\$41,393		\$0	72	\$9,893	16	\$58,567
CEDAR	0	\$0	20	\$11,213	0	\$0	15	\$1,073	2	\$1,204
CHARITON	0		5	\$9,566	0	\$0	5	\$375	1	\$7,310
CHRISTIAN	0	· ·	32	\$34,104	0	\$0	482	\$54,342	21	\$79,096
CLARK	0	\$0	8	\$3,749	0	\$0	19	\$2,064	1	\$2,599
CLAY	0	* -	102	\$109,782	0	\$0	96	\$25,457	6	
CLINTON	0	\$0	12	\$13,352	0	\$0	76	\$10,740	1	\$2,456
COLE	0	\$0	94	\$128,493	0	\$0	5	\$682	8	
COOPER	0	**	3	\$3,814	0	\$0	9	\$763	2	\$5,302
CRAWFORD	0	\$0	36	\$19,050	0	\$0	227	\$34,376	1	\$734
DADE	0	\$0	7	\$5,797	0	\$0	37	\$4,315	0	\$0
DALLAS	0	· ·	8	\$2,580	0	\$0	33	\$3,097	1	\$6,401
DAVIESS	0	\$0	4	\$1,907	0	\$0	40	\$7,463	0	\$0
DEKALB	0	\$0	5	\$12,966	0	\$0	44	\$9,838	0	\$0
DENT	0		37	\$27,968	0	\$0	226	\$28,482	8	\$21,578
DOUGLAS	0	\$0	5	\$6,281	0	\$0	53	\$4,397	1	\$10,222
DUNKLIN	0	\$0	42	\$27,419	0	\$0	228	\$39,933	1	\$2,613
FRANKLIN	0		61	\$62,484	0	\$0	54	\$8,411	4	\$13,509
GASCONADE	0	\$0	17	\$10,373	0	\$0	4	\$10-	0	\$0
GENTRY	0	\$0	5	\$12,561	0	\$0	60	\$6,853	0	\$0
GREENE	0	\$0	193	\$128,395	0	\$0	729	\$100,845	135	\$528,906
GRUNDY	0	\$0	16	\$13,083	0	\$0	53	\$5,693	0	\$0
HARRISON	0	\$0	2	\$990	0	\$0	87	\$12,134	1	\$105
HENRY	0	\$0	48	\$54,337	0	\$0	25	\$1,636	3	\$8,474
HICKORY	0	\$0	4	\$4,677	0	\$0	19	\$4,218	0	\$0
HOLT	0	\$0	2	\$199	0	\$0	12	\$1,841	1	\$393
HOWARD	0		7	\$4,281	0	\$0	9	\$1,134	2	\$6,766
HOWELL	0		34	\$57,819	0	\$0	81	\$11,929	9	\$115,027
IRON	0		13	\$4,687	0	\$0	98	\$11,290		
JACKSON	0		491	\$404,386	0	\$0	839	\$148,605		
JASPER	0		138	\$127,856	0	\$0	727	\$82,658		\$329,920
JEFFERSON	0		197	\$137,021	0	\$0	91	\$8,795		
JOHNSON	0		20	\$19,775	0	\$0	34	\$6,924	6	
KNOX	0		1	\$377	0	\$0	1	\$639		· '
LACLEDE	0	\$0	26	\$17,751	0	\$0	28	\$2,421	2	\$11,976
LAFAYETTE	0		29	\$7,643	0	\$0	22	\$3,023		
LAWRENCE	0		29	\$8,468	0	\$0	250	\$41,109		\$66,019
LEWIS	0		5		0	\$0	10		0	
-				\$4,267 \$55,249				\$1,382 \$6,549		
LINCOLN	0	\$0	51	\$55,348	0	\$0	38	\$6,548	0	\$90

	ODNIA	ODMA	CSTAR	CSTAR	CSTAR	CSTAR	DENTAL	DENTAL	FSD	FSD
	CRNA RECIPIENTS	CRNA PAYMENTS	PRIVATE RECIPIENTS	PRIVATE PAYMENTS	PUBLIC RECIPIENTS	PUBLIC PAYMENTS	SERVICES RECIPIENTS		CASE MGMT RECIPIENTS	PAYMENTS
LINN	0	\$0	20	\$11,292	0	\$0	9	\$1,130	2	\$10,663
LIVINGSTON	0	\$0	9	\$5,926	0	\$0	29	\$5,705	0	\$0
MCDONALD	0		28	\$43,992	0	\$0	53	-\$2,781	1	\$165
MACON	0		22	\$29,166	0	\$0	6	\$2,649	1	\$34,680
MADISON	0	\$0	11	\$10,411	0	\$0	22	\$2,108	96	\$234,493
MARIES	0	\$0	10	\$4,757	0	\$0	9	\$1,184	5	\$15,150
MARION	0	\$0	47	\$44,466	0	\$0	19	\$7,292	0	\$0
MERCER	0	\$0	5	\$9,717	0	\$0	19	\$1,451	0	\$0
MILLER	0	\$0	27	\$24,053	0	\$0	18	\$3,015	1	\$1,401
MISSISSIPPI	0	\$0	15	\$5,542	0	\$0	120	\$11,250	0	\$0
MONITEAU	0	\$0	6	\$2,791	0	\$0	1	\$75	0	\$0
MONROE	0	\$0	4	\$4,100	0	\$0	3	\$211	0	\$0
MONTGOMERY	0	\$0	7	\$10,578	0	\$0	4	\$274	0	\$0
MORGAN	0	\$0	11	\$11,205	0	\$0	8	\$1,431	1	\$210
NEW MADRID	0	\$0	19	\$21,079	0	\$0	117	\$13,252	0	\$0
NEWTON	0	\$0	29	\$11,915	0	\$0	247	\$3,141	1	\$2,142
NODAWAY	0	\$0	7	\$1,791	0	\$0	38	\$4,790	0	\$0
OREGON	0	\$0	2	\$711	0	\$0	16	\$1,085	6	\$45,727
OSAGE	0	\$0	6	\$1,389	0	\$0	0	\$0	0	\$0
OZARK	0	\$0	3	\$5,266	0	\$0	23	\$2,719	0	\$0
PEMISCOT	0	\$0	28	\$30,921	0	\$0	114	\$18,100	1	\$5,733
PERRY	0	\$0	14	\$19,586	0	\$0	22	\$2,317	1	\$2,554
PETTIS	0	\$0	59	\$47,829	0	\$0	39	\$4,400	16	\$63,645
PHELPS	0	\$0	54	\$48,564	0	\$0	70	\$8,881	127	\$677,586
PIKE	0	\$0	11	\$2,612	0	\$0	5	\$2,680	0	\$0
PLATTE	0	\$0	30	\$22,884	0	\$0	28	\$5,434	4	\$5,003
POLK	0	\$0	27	\$21,948	0	\$0	32	\$2,328	135	\$626,339
PULASKI	0	\$0	28	\$33,009	0	\$0	32	\$3,317	92	\$751,184
PUTMAN	0	\$0	8	\$4,012	0	\$0	16	\$1,897	0	\$0
RALLS	0	\$0	6	\$4,740	0	\$0	1	\$87	0	\$0
RANDOLPH	0	\$0	36	\$31,308	0	\$0	9	\$957	1	\$4,349
RAY	0	\$0	19	\$9,653	0	\$0	6	\$2,606	0	\$0
REYNOLDS	0	\$0	4	\$1,777	0	\$0	48	\$6,278	46	\$142,475
RIPLEY	0	\$0	10	\$17,358	0	\$0	91	\$10,777	2	\$9,018
ST. CHARLES	0	\$0	156	\$198,003	0	\$0	63	\$9,091	18	\$70,939
ST. CLAIR	0	\$0	10	\$8,062	0	\$0	5	\$358	0	\$0
ST. FRANCOIS	0		103	\$72,157	0	\$0	114	\$12,659	77	\$288,063
STE.GENEVIEVE	0	\$0	14	\$7,508	0	\$0	7	\$971	2	\$2,477
ST. LOUIS COUNTY	0	7.5	482	\$403,549	0	\$0	576	\$83,622	256	\$1,599,824
SALINE	0	· ·	17	\$5,800	0	\$0	27	\$3,613	65	\$239,120
SCHUYLER	0		4	\$4,578	0	\$0	3	\$225	0	\$0
SCOTLAND	0		1	\$60	0	\$0	12	\$1,602	0	
SCOTT	0	* -	62	\$86,241	0	\$0	114	\$12,954	6	\$44,161
SHANNON	0	\$0	1	\$387	0	\$0	25	\$1,806	0	\$0
SHELBY	0	· ·	5	\$5,804	0	\$0	1	\$55		\$0
STODDARD	0	\$0	27	\$18,006	0	\$0	105	\$9,775	4	\$26,252
STONE	0		12	\$7,891	0	\$0	142	\$18,242	21	\$77,968
SULLIVAN	0	* -	8	\$6,745	0	\$0	11	\$1,510	0	\$0
TANEY	0	* -	40	\$13,799	0	\$0	93	\$10,919		\$27,990
TEXAS	0	\$0	42	\$13,876		\$0	122	\$21,467	6	\$19,542
VERNON	0	* -	53	\$50,980		\$0	18	\$2,444	19	\$147,649
WARREN	0	· ·	34	\$31,073		\$0	6	\$2,227	0	\$314
WASHINGTON	0			\$34,222	0	\$0	26	\$6,063	0	\$105
WAYNE	0		11	\$4,802	0	\$0	159	\$18,934	1	\$248
WEBSTER	0	\$0	12	\$5,777	0	\$0	55	\$7,138		\$18,243
WORTH	0	* -	0	\$1,707	0	\$0	12	\$3,020		\$0
WRIGHT	0		17	\$10,161	0	\$0	50	\$6,208		\$0
ST. LOUIS CITY	0			\$404,384		\$0		\$54,396		\$40,333
INVALID COUNTY	0	\$0	9	\$11,272	0	\$0	7	\$1,257	6	\$130,536

	DISEASE MGMT TRAINING RECIPIENTS	DISEASE MGMT TRAINING PAYMENTS	SERVICES	DME SERVICES PAYMENTS	EPSDT SERV SCREENINGS RECIPIENTS	EPSDT SERV SCREENINGS PAYMENTS		EPSDT REF. SERVICES PAYMENTS	EPSDT TCM RECIPIENTS	EPSDT TCM PAYMENTS
STATE TOTAL	128	\$3,729	27,448		7,541	\$786,683	59,969	\$14,057,143	1,013	\$111,430
ADAIR	0	\$0	217	\$34.327	139	\$21,057	798	\$139,645	0	\$0
ANDREW	0	\$0	62	\$13,348	51	\$3,701	293	\$32,185	0	\$0
ATCHISON	0	\$0	30		8	\$651	60	\$5,139	0	\$0
AUDRAIN	0	\$0	172	. ,	8	\$1,422	137	\$49,800	1	\$110
BARRY	2	\$40	229		125	\$16,143	781	\$113,697	0	\$0
BARTON	0	\$0	91	\$17,160	36	\$3,473	380	\$51,186	2	\$220
BATES	0	\$0	104	\$24,428	2	\$231	68	\$22,908	0	\$0
BENTON	0	\$0	169	\$18,537	8	\$1,109	74	\$31,895	2	\$220
BOLLINGER	0	\$0	148	\$19,969	8	\$513	343	\$63,715	0	\$0
BOONE	0	\$0	488		59	\$7,990	598	\$370,580	4	\$440
BUCHANAN	1	\$21	618	\$110,706	578	\$41,498	2,933	\$438,724	6	\$660
BUTLER	0	\$0	554	\$87,091	4	\$3,715	1,200	\$215,782	0	\$0
CALDWELL	0	\$0	46	\$6,174	27	\$2,711	196	\$30,103	1	\$110
CALLAWAY	0	\$0	177	\$24,173	16	\$1,954	287	\$63,657	0	\$0
CAMDEN	0	\$0	200	\$50,556	13	\$1,541	147	\$96,339	0	\$0
CAPE GIRARDEAU	0	\$0	485	\$87,383	41	\$2,723	1,368	\$256,442	0	\$0
CARROLL	0	\$0	67	\$10,453	23	\$1,038	117	\$27,108	0	\$0
CARTER	0	\$0	100	\$9,966	1	\$64	171	\$21,967	0	\$0
CASS	0	\$0	205	\$36,393	36	\$3,375	396	\$124,698	71	\$7,810
CEDAR	0	\$0	114	\$12,208	2	\$507	53	\$14,034	0	\$0
CHARITON	0	\$0	44	\$6,721	4	\$450	31	\$5,023	0	\$0
CHRISTIAN	3	\$90	266	\$53,734	433	\$28,759	2,295	\$406,125	0	\$0
CLARK	0	\$0	38	\$2,527	4	\$280	144	\$21,983	0	\$0
CLAY	0	\$0	407	\$72,788	88	\$17,004	599	\$325,211	50	\$5,500
CLINTON	0	\$0	65	\$11,690	80	\$6,009	426	\$114,903	0	\$0
COLE	0	\$0	252	\$29,132	29	\$2,939	232	\$106,793	0	\$0
COOPER	0	\$0	70	\$13,474	4	\$398	95	\$37,441	0	\$0
CRAWFORD	0	\$0	219	\$39,151	54	\$8,387	478	\$63,348	0	\$0
DADE	0	\$0	54	\$12,139	19	\$1,411	185	\$33,984	0	\$0
DALLAS	3	\$105	132	\$14,903	76	\$6,186	369	\$65,059	0	\$0
DAVIESS	0	\$0	46	\$9,877	23	\$2,015	179	\$21,016	2	\$220
DEKALB	0	\$0	70	\$7,996	25	\$1,595	206	\$61,132	1	\$110
DENT	0	\$0	204	\$23,162	16	\$492	373	\$56,160	0	\$0
DOUGLAS	0	\$0	142	\$20,439	51	\$4,296	404	\$47,043	0	\$0
DUNKLIN	0	\$0	561	\$83,029	11	\$543	1,253	\$147,697	0	\$0
FRANKLIN	2	\$41	345	\$64,454	40	\$7,281	295	\$169,840	0	\$0
GASCONADE	0	\$0	89	\$70,872	3	\$192	48	\$38,947	0	\$0
GENTRY	0	\$0	42	\$7,628	28	\$4,191	154	\$30,650	0	\$0
GREENE	70	\$2,036	1,281	\$259,453	1,685	\$128,927	8,362	\$1,541,022	1	\$110
GRUNDY	0	\$0	73	\$9,093	34	\$4,679	280	\$37,613	0	\$0
HARRISON	0	\$0	63	\$10,247	19	\$2,903	180	\$21,604	0	\$0
HENRY	2	\$64	149	\$22,907	9	\$2,106	95	\$24,375	2	\$220
HICKORY	1	\$20	82	\$10,428	20	\$2,648	192	\$31,684	1	\$110
HOLT	0	\$0	31	\$2,854	12	\$1,210	101	\$9,276	0	\$0
HOWARD	15	\$365	65	\$3,492	3	\$432	50	\$8,111	0	\$0
HOWELL	1	\$20	457	\$70,298	60	\$8,193	1,064	\$228,370	0	\$0
IRON	0	\$0	208	\$29,109	16	\$1,548	259	\$44,317	0	\$0
JACKSON	1	\$21	2,040	\$436,417	392	\$87,564	3,488	\$1,313,214	784	\$86,240
JASPER	6	\$138	811	\$143,998	786	\$78,947	3,645	\$544,793	1	\$110
JEFFERSON	0	\$0	620	\$146,592	51	\$4,134	600	\$269,930	1	\$110
JOHNSON	0	\$0		\$26,150	23	\$2,425	208	\$46,276	8	\$880
KNOX	0	\$0		\$4,798	13	\$1,993	98	\$11,620	0	\$0
LACLEDE	1	\$20		\$36,255	8	\$944	164	\$108,850	0	\$0
LAFAYETTE	0			\$29,810	7	\$975	153	\$44,056	9	\$990
LAWRENCE	4	\$125	208	\$38,356	231	\$21,581	1,222	\$228,584	0	\$0
LEWIS	0	\$0	65	\$6,636	18	\$1,663	188	\$21,693	0	\$0
LINCOLN	0	\$0	239	\$42,446	4	\$729	320	\$130,686	0	\$0

	DISEASE MGMT	DISEASE MGMT	DME	DME	EPSDT SERV	EPSDT SERV	EPSDT REF.	EPSDT REF.	EPSDT	EPSDT
	TRAINING	TRAINING	SERVICES		SCREENINGS			SERVICES	TCM	TCM
1 15 15 1	RECIPIENTS	PAYMENTS		PAYMENTS	RECIPIENTS	PAYMENTS	RECIPIENTS		RECIPIENTS	
LINN	0	\$0	69		5	\$616	57	\$14,779	0	\$0
LIVINGSTON	0	\$0	95	+ -,	32	\$4,795	194	\$19,841	0	\$0 \$0
MCDONALD MACON	0	\$0 \$0	123 82	\$16,772	133	\$18,747	552 97	\$93,681	0	\$0 \$0
MADISON	0	\$0 \$0	170	\$8,231 \$18,815	<u>6</u>	\$897 \$195	161	\$23,437 \$74,664	0	
MARIES	0	\$0	52	\$6,317	2	\$195 \$128	26	\$21,716		
MARION	0	\$0	294	\$31,169	0	\$0	127	\$76,566	0	
MERCER	0	\$0	294	\$2,828	2	\$227	50	\$5,972	0	
MILLER	0	\$0	186		9	\$852	118	\$5,972 \$24,184	0	
MISSISSIPPI	0	\$0	227	\$25,093	1	\$64	218	\$30.539	0	
MONITEAU	0	\$0			6	\$839	62	\$19,541	1	\$110
MONROE	0	\$0		\$3,785	1	\$64	38	\$14,327	0	
MONTGOMERY	0	\$0	77	\$12,796	1	-\$15	69	\$11,680	0	
MORGAN	0	\$0	179		4	\$352	89	\$26,553	0	
NEW MADRID	0	\$0	294	\$35,193	10	\$878	609	\$96.788	0	\$0
NEWTON	0	\$0	286		354	\$44,683	1,700	\$261.503	0	\$0
NODAWAY	0	\$0		+ - ,	47	\$6,705	234	\$43,667	0	
OREGON	0	\$0	151	\$21,360	30	\$4,678	252	\$37,139		
OSAGE	0	\$0	45		1	-\$14	32	\$17,947	0	
OZARK	0	\$0	72	\$8,405	29	\$3,230	317	\$53,141	0	
PEMISCOT	0	\$0	329	\$55,126	4	\$342	473	\$96,588	0	\$0
PERRY	0	\$0	80		1	\$64	103	\$39,499		\$0
PETTIS	0	\$0	252	\$60,983	23	\$2,389	302	\$60,360	13	
PHELPS	0	\$0	288	\$51,981	2	\$128	328	\$148,681	1	\$110
PIKE	0	\$0	148		3	\$355	60	\$30,374	0	
PLATTE	0	\$0	103		24	\$1,668	131	\$133,891	22	\$2,420
POLK	3	\$75	210	\$42,066	18	\$3,267	295	\$127,892	4	\$440
PULASKI	0	\$0	141	\$50,707	2	\$335	300	\$92,795	2	\$220
PUTMAN	0		42	\$13,791	10	\$1,520	92	\$10,952	0	\$0
RALLS	0	\$0	40	\$8,540	0	\$0	29	\$5,750	0	\$0
RANDOLPH	0	\$0	294	\$33,706	5	\$752	183	\$29,474	1	\$110
RAY	0	\$0	81	\$8,673	2	\$257	47	\$23,645	4	\$440
REYNOLDS	0	\$0	102	\$9,235	55	\$1,217	250	\$87,714	0	\$0
RIPLEY	0	\$0	280	\$30,602	2	\$233	423	\$75,991	0	\$0
ST. CHARLES	0	\$0	442	\$84,536	39	\$5,304	863	\$475,472	0	\$0
ST. CLAIR	1	\$232	57	\$7,825	0	\$0	22	\$3,462	0	\$0
ST. FRANCOIS	0	\$0	617	\$86,179	10	\$592	405	\$122,562	0	\$0
STE.GENEVIEVE	0	\$0	63	\$5,284	7	\$1,042	112	\$14,270	0	\$0
ST. LOUIS COUNTY	0	\$0	2,211	\$606,868	218	\$20,988	3,107	\$1,228,335	3	\$330
SALINE	0	\$0	141	\$18,915	5	\$467	195	\$77,334	12	\$1,320
SCHUYLER	0	\$0	30	\$4,807	15	\$2,311	106	\$13,389	0	\$0
SCOTLAND	0	\$0	28	\$1,847	3	\$465	107	\$15,819	0	
SCOTT	0	\$0	506	\$66,840	16	\$1,026	1,100	\$156,358	0	\$0
SHANNON	1	\$20	131	\$24,664	13	\$1,654	198	\$43,597	0	
SHELBY	0	\$0		\$3,248	0	\$0	44	\$10,815	0	¥ -
STODDARD	0	\$0	354	\$39,991	5	\$449	525	\$94,128	0	
STONE	4	\$110	152			\$9,683	542	\$112,742		
SULLIVAN	0	\$0	54	\$4,070	22	\$4,252	150	\$25,138	0	
TANEY	1	\$20	316	\$63,455	320	\$38,256	1,319	\$196,870	0	
TEXAS	0	\$0				\$4,558	496	\$83,510		* -
VERNON	0	\$0		\$15,765		\$0		\$22,071	2	
WARREN	0	\$0		\$36,540		\$192	131	\$28,831	0	
WASHINGTON	0	\$0		. ,	1	\$257	102	\$19,130		
WAYNE	0	\$0				\$266	372	\$60,790		¥ -
WEBSTER	3	\$90				\$10,305	1,088	\$149,896		
WORTH	0	\$0		·		\$945	22	\$2,960		
WRIGHT	3	\$75		. ,		\$7,040	654	\$125,523		* -
ST. LOUIS CITY	0	\$0		\$358,039		\$14,610	1,319	\$447,970		
INVALID COUNTY	0	\$0	6	\$565	2	\$128	50	\$6,868	1	\$110

	FAMILY	EARAH V	FED OLIAL	EED OUAL	HOME	HOME				
	PLANNING	FAMILY PLANNING	FED QUAL	FED QUAL HEALTH CLINIC		HEALTH	HOSPICE	HOSPICE	ICF/MR	ICF/MR
	RECIPIENTS	PAYMENTS	RECIPIENTS	PAYMENTS	RECIPIENTS	PAYMENTS	RECIPIENTS		RECIPIENTS	- '
STATE TOTAL	19,037	\$1,849,622	28,478	\$8,150,780	833	\$469,509	2,116	\$7,742,423	324	\$7,050,929
ADAIR	88	\$21,160	423	\$117,605	12	\$785	6	\$9,368	0	\$0
ANDREW	50	\$3,459	124	\$25,185	3	\$1,342	16	\$96,037	0	\$0
ATCHISON	12	\$660	25	\$13,387	0	\$0	2	\$21,136	0	\$0
AUDRAIN	86	\$9,718	122	\$35,615	1	\$817	14	\$8,462	0	\$0
BARRY	140	\$15,631	238	\$61,511	7	\$4,752	12	\$40,420	0	\$0
BARTON	66	\$3,647	79	\$17,106	1	\$1,603	1	\$3,178	0	\$0
BATES	75	\$15,616	28	\$5,282	1	\$636	15	\$57,063	0	\$0
BENTON	65	\$3,815	64	\$17,229	1	\$978	9	\$39,918	0	\$0
BOLLINGER	73	\$9,670	221	\$52,592	2	\$250	0	\$0	0	\$0
BOONE	402	\$38,131	401	\$110,049	13	\$4,080	26	\$79,971	0	\$0
BUCHANAN	361	\$59,686	1,098	\$210,273	41	\$18,798	69	\$308,027	0	\$0
BUTLER	253	\$29,201	598	\$158,763	14	\$6,683	39	\$83,076	27	\$467,099
CALDWELL	33	\$1,766	164	\$57,366	1	\$159	5	\$14,546	0	\$0
CALLAWAY	166	\$14,548	94	\$34,547	4	\$822	5	\$15,457	0	\$0
CAMDEN	132	\$12,366	104	\$23,682	3	\$958	10	\$39,490	0	\$0
CAPE GIRARDEAU	266	\$20,694	427	\$152,656	3	\$1,388	24	\$67,422	0	\$0
CARROLL	43	\$4,071	33	\$11,593	6	\$5,953	6	\$18,795	0	\$0
CARTER	36	\$13,415	136	\$38,828	1	\$496	4	\$5,345	0	\$0
CASS	261	\$19,602	88	\$16,601	3	\$548	50	\$191,553	0	\$0
CEDAR	69	\$5,139	66	\$18,206	1	\$1,186	7	\$18,579	0	\$0
CHARITON	37	\$1,532	23	\$5,902	0	\$0	1	\$407	0	\$0
CHRISTIAN	273	\$32,028	306	\$92,048	7	\$4,402	12	\$53,754	0	\$0
CLARK	33	\$6,406	63	\$22,859	4	\$4,295	0	\$0	0	\$0
CLAY	393	\$25,792	276	\$52,740	14	\$8,965	50	\$178,662	0	\$0
CLINTON	60	\$3,808	52	\$12,529	5	\$5,065	10	\$27,293	0	\$0
COLE	181	\$17,978	238	\$84,524	4	\$1,014	18	\$76,671	0	\$0
COOPER	66	\$4,455	23	\$4,718	1	\$1,080	11	\$41,209	0	\$0
CRAWFORD	140	\$11,702	69	\$19,762	6	\$2,067	3	\$3,080	0	\$0
DADE	27	\$3,315	34	\$8,147	2	\$1,092	2	\$7,822	0	\$0
DALLAS	70	\$5,779	194	\$57,908	3	\$1,553	7	\$19,133	0	\$0
DAVIESS	26	\$2,285	67	\$21,126	4	\$2,211	2	\$7,107	0	\$0
DEKALB	23	\$6,722	36	\$9,992	4	\$5,996	4	\$16,445		\$0
DENT	101	\$18,717	31	\$8,256	9	\$4,801	5	\$19,401	0	\$0
DOUGLAS	78	\$4,740	266	\$80,384	5	\$3,207	11	\$30,380		\$0
DUNKLIN	213	\$32,058	306	\$106,506	21	\$14,145	40	\$94,503	.	\$0
FRANKLIN	339	\$21,036	163	\$41,982	15	\$4,698	37	\$151,585		\$0
GASCONADE	50	\$3,537	26			\$2,066		\$27,059		Ψ
GENTRY	41	\$1,903	24	+ - ,	2	\$3,024		\$16,524		\$0
GREENE	964	\$102,080	2,840	\$793,169		\$37,895		\$379,806	1	\$0
GRUNDY	49	\$3,854	54			\$0		\$5,232		\$0
HARRISON	55	\$3,728	8			\$3,791	4	\$13,344		\$0
HENRY	94	\$7,042	109	. ,		\$0		\$59,473		\$0
HICKORY	59	\$7,427	189	\$44,163		\$877	1	\$5,861	1	\$0
HOLT	13	\$616	36			\$267	1	\$3,819	1	\$0
HOWARD	50	\$5,666	12			\$159		\$8,544		\$0
HOWELL	233	\$17,798	470		5	\$2,257	17	\$45,559	1	\$0
IRON	53	\$4,411	164	\$35,710		\$2,389		\$44,170		\$0
JACKSON	2,015	\$209,835	3,390	\$1,173,094		\$63,792	223	\$1,019,527		\$0
JASPER	557	\$47,514	971	\$259,868		\$8,278		\$93,212		\$0
JEFFERSON	564	\$38,097	460	\$140,599		\$16,560		\$213,069		\$0
JOHNSON	144	\$10,298	29	\$5,743		\$1,199				\$0
KNOX	14	\$1,388	69		1	\$1	1	\$3,488	1	\$0
LACLEDE	164	\$17,115	147	\$42,476		\$1,886 \$4,430	21	\$72,140		\$0
LAFAYETTE	89	\$6,915	82		5	\$1,130		\$82,916	1	\$1,462,468
LAWRENCE	184	\$22,701	166			\$1,033	17	\$53,397		\$0
LEWIS	38	\$3,141	66	. ,		\$2,146		\$457		\$0
LINCOLN	159	\$11,138	115	\$35,326	8	\$5,980	14	\$54,908	0	\$0

	EALAW Y	5414W.\/	555 OUAL	555 OUAL	HOME	110115				
	FAMILY PLANNING	FAMILY PLANNING	FED QUAL	FED QUAL HEALTH CLINIC	HOME HEALTH	HOME HEALTH	HOSPICE	HOSPICE	ICF/MR	ICF/MR
	RECIPIENTS	PAYMENTS	RECIPIENTS	PAYMENTS	RECIPIENTS	PAYMENTS	RECIPIENTS		RECIPIENTS	
LINN	38	\$2,905	36	\$10,669	2	\$1,415	0	\$0	0	\$0
LIVINGSTON	54	\$3,549	108	\$20,911	0	\$0	7	\$25,762	0	\$0
MCDONALD	100	\$7,178	400	\$126,200	6	\$2,654	4	\$7,582	0	\$0
MACON	63	\$6,313	52	\$12,320	0	\$0	8	\$36,356	0	\$0
MADISON	70	\$3,746	41	\$16,573	4	\$1,634	22	\$84,433	0	\$0
MARIES	29	\$2,278	14	\$3,650	2	\$880	4	\$10,445	0	\$0
MARION	111	\$7,945	173	\$76,845	4	\$1,766	39	\$25,299	0	\$0
MERCER	15	\$967	8	\$1,942	2	\$2,226	2	\$6,349	0	\$0
MILLER	106	\$12,079	52	\$13,830	4	\$1,033	5	\$16,415	0	\$0
MISSISSIPPI	94	\$7,234	113	\$43,021	1	\$169	4	\$9,119	0	\$0
MONITEAU	45	\$2,272	36	\$16,831	1	\$397	12	\$32,525	0	\$0 \$0
MONROE	29	\$1,904	21	\$5,673	0	\$0	6	\$20,536	0	\$0
MONTGOMERY MORGAN	40	\$2,410	19	\$5,248	2	\$604	11	\$22,847	0	\$0 \$0
NEW MADRID	78 137	\$5,013	75 154	\$18,195 \$57,163	2 8	\$477	9	\$33,620	0	\$0 \$0
NEWTON	211	\$16,463 \$24,360	651	\$57,163 \$217.205	7	\$3,107 \$1.697	34	\$57,267 \$123.561	0	\$0
NODAWAY	53	\$24,360	53	\$217,205	1	\$1,697	8	\$123,561	0	\$0 \$0
OREGON	88	\$6,291	101	\$12,286	3	\$2,635	10	\$31,880	0	\$0 \$0
OSAGE	19	\$2,449	28	\$9.954	0	\$2,033	6	\$19.391	0	\$0
OZARK	41	\$7,674	153	\$43,896	3	\$636	10	\$38,487	0	\$0
PEMISCOT	134	\$27,579	182	\$54,437	11	\$8,963	2	\$4,379	0	\$0
PERRY	54	\$4,069	47	\$12,703	1	\$24	8	\$21,629	0	\$0
PETTIS	181	\$11,272	165	\$31,200	2	\$955	16	\$65.317	0	\$0
PHELPS	176	\$14,206	90	\$24,064	7	\$1,966	15	\$47,949	0	\$0
PIKE	78	\$4,704	41	\$11,610	7	\$3,356	6	\$12,766	0	\$0
PLATTE	141	\$11,082	50	\$12,426	1	\$79	17	\$77,089	0	\$0
POLK	117	\$9,652	148	\$43,843	5	\$1,826	18	\$55,018	0	\$0
PULASKI	137	\$12,566	87	\$16,168	6	\$6,084	9	\$31,758	0	\$0
PUTMAN	13	\$968	27	\$7,437	0	\$0	4	\$8,268	0	\$0
RALLS	36	\$3,705	36	\$11,465	1	\$2,538	6	-\$445	0	\$0
RANDOLPH	102	\$8,747	78	\$20,620	4	\$2,050	9	\$41,839	0	\$0
RAY	71	\$4,169	33	\$11,009	2	\$1,205	11	\$40,439	0	\$0
REYNOLDS	43	\$2,382	126	\$40,405	1	\$79	1	\$4,534	0	\$0
RIPLEY	104	\$20,247	220	\$59,515	3	\$1,312	3	\$5,236	0	\$0
ST. CHARLES	516	\$39,301	362	\$96,828	17	\$6,631	40	\$180,919	51	\$1,155,131
ST. CLAIR	36	\$2,834	42	\$11,864	2	\$715	7	\$28,529	0	\$0
ST. FRANCOIS	312	\$25,559	127	\$30,581	29	\$13,890	41	\$146,253	0	\$0
STE.GENEVIEVE	58			\$6,701	1	\$899				
ST. LOUIS COUNTY SALINE	2,019		1,675	\$427,481	113	\$62,658	284	\$1,121,780		
SCHUYLER	76 30	. ,	53 70	\$10,876 \$18,901	0	\$0 \$0	11	\$38,953 \$143	0	\$0 \$0
SCOTLAND	19	\$2,690	33	\$9,720	0	\$0	0	·		\$0
SCOTLAND	292	\$25.500	433	\$125,582	1	\$397	29	·		\$444,315
SHANNON	75	+ -,	101	\$29,826		\$1,463	29	\$5,563	0	\$444,313
SHELBY	25	\$1,078	16	\$3,814	0	\$0	0			\$0
STODDARD	186	\$16,827	281	\$84,584	8	\$3,884	20	* -	0	\$0
STONE	115	\$13,026	170	\$45,909	4	\$1,361	16		0	\$0
SULLIVAN	29	\$8,429	80	\$30,363	2	\$1,561	0		0	\$0
TANEY	213	\$26,603	535	\$163,157	6	\$2,671	25			\$0
TEXAS	142	\$16,086	153	\$42,258	5	\$2,147	9	\$29,638	0	\$0
VERNON	95	\$4,769	76	\$24,336	2	\$1,669	10	\$55,401	0	\$0
WARREN	102	\$7,226	122	\$29,268	1	\$733	12	\$25,908	0	\$0
WASHINGTON	141	\$11,961	107	\$19,655	9	\$3,478	14	\$53,840	0	\$0
WAYNE	92	\$18,555	155	\$43,416	1	\$318	3	\$16,739	0	\$0
WEBSTER	144	\$22,859	520	\$138,614		\$2,289	14	\$77,090	0	\$0
WORTH	8		2	\$339	0	\$0	0		0	\$0
WRIGHT	122	\$17,031	328	\$88,523	2	\$859	14	\$56,339	0	\$0
ST. LOUIS CITY	1,020	\$114,838	3,251	\$889,089		\$38,481	87	\$413,390		\$64,249
INVALID COUNTY	36	\$3,934	34	\$11,144	0	\$0	0	\$0	0	\$0

NOTE: COUNTY REPRESENTS WHERE THE RECIPIENT LIVES, NOT NECESSARILY WHERE THE SERVICE WAS PROVIDED.

	INDEPENDENT LIVING WAIVER RECIPIENTS	INDEPENDENT LIVING WAIVER PAYMENTS	INPATIENT HOSPITAL RECIPIENTS	INPATIENT HOSPITAL PAYMENTS	LAB & X-RAY SERVICES RECIPIENTS	LAB & X-RAY SERVICES PAYMENTS	MANAGED CARE RECIPIENTS	MANAGED CARE PAYMENTS	MENTAL HOSPITAL RECIPIENTS	MENTAL HOSPITAL PAYMENTS
STATE TOTAL	158	\$159,114	8,186	\$51,435,267	33,353	\$3,029,353		\$112,393,978		
ADAIR	0	\$0	56	\$418,953	393	\$20,336	23	\$2,093	0	
ANDREW	0		31	\$167,270	47	\$3,539		\$49-	0	
ATCHISON	0		6		13	\$359	3	\$542	0	
AUDRAIN	0	\$0	18	\$112,182	116	\$6,000	3,256	\$720,860	0	
BARRY	0		94	\$700.814	277	\$22,795	2	. ,		
BARTON	0	\$0	19	\$146.876	72	\$7,170	3	\$206	0	
BATES	1	\$393	22	\$228.933	63	\$5,330	2,083	\$485.895	0	
BENTON	0		14	\$64,156	61	\$6,731	2,390	\$520,424		
BOLLINGER	0		21	\$118,033	264	\$15,882	6		0	
BOONE	5	\$6,774	127	\$912,642	357	\$23,686	15,699	\$3,506,522	0	
BUCHANAN	2	\$983	332	\$1,850,677	480	\$43,578	56		-	
BUTLER	0	\$983	144	\$700,670	1,422	\$79,188	39	\$2,854	0	
CALDWELL	1	\$1,170	19	\$102,838	40	\$2,532	11	\$1,115		
CALLAWAY	0		47	\$415,320	154	\$9,569	5,052		0	
CALLAWAY	0	\$0 \$0	30	\$305,480	116	\$9,569 \$11,013	5,052	\$1,121,667 \$1,131,940		
		·		. ,	_		,			
CAPE GIRARDEAU	2	\$1,141	135	\$738,945	1,084	\$63,981	23	\$4,660		7.
CARROLL	0	+-	11	\$42,354	33	\$3,020	16	\$958 \$766	0	7.
CARTER	0	\$0	21	\$107,988	173	\$11,432	4 10 500	\$766		7.
CASS	5		52	\$297,156	222	\$15,924	10,586	\$2,498,653		7.
CEDAR	0	* -	11	\$41,528	59	\$6,878	2,212	\$534,939		7 -
CHARITON	0	7.0	8	\$70,745	69	\$4,055	843	\$179,674		+ -
CHRISTIAN	0	**	135	\$509,504	548	\$60,177	4	\$409		7 -
CLARK	0	\$0	10	\$128,944	23	\$1,509	15	\$1,799		7.
CLAY	3	\$2,167	125	\$868,597	337	\$33,236	20,317	\$4,822,461	0	7.
CLINTON	0	* -	27	\$128,170	77	\$4,307	28	\$4,698		
COLE	0	\$0	59	\$530,116	284	\$24,689	8,099	\$1,800,865	0	7.
COOPER	1	\$340	18	\$198,043	49	\$3,795	1,985	\$430,778	0	7.
CRAWFORD	2	\$4,265	62	\$249,586	235	\$27,305	36	\$6,524	0	¥ -
DADE	0	\$0	14	\$70,414	50	\$3,449	1	\$232	0	+ -
DALLAS	0	7.0	40	\$148,223	142	\$12,149	4	\$281	0	7.
DAVIESS	0	\$0	13	\$56,004	29	\$2,665	8	\$1,479	0	T -
DEKALB	0	\$0	18	\$107,942	28	\$2,129	12	\$1,119	0	7.
DENT	1	\$283	38	\$111,963	95	\$11,312	18	\$1,347	0	7.
DOUGLAS	1	\$839	31	\$130,619	159	\$15,105	1	\$63	0	7.
DUNKLIN	3	\$1,097	134	\$759,456	1,225	\$88,785	14	\$579	0	+ -
FRANKLIN	3	\$2,512	80	\$610,770	481	\$39,070	11,505	. , ,	_	¥ -
GASCONADE	0	\$0	8	\$36,168	70	\$3,551	1,632	\$346,214	0	\$0
GENTRY	0	\$0	16	\$33,567	16	\$1,038	3	\$53	0	\$0
GREENE	5	\$7,455	723	\$2,808,327	2,478	\$315,581	53	\$10,951	0	\$0
GRUNDY	0	\$0	25	\$129,379	15	\$1,017	6	\$1,067	0	\$0
HARRISON	0	\$0	27	\$84,701	19	\$1,814	3	\$87	0	\$0
HENRY	2		38	\$258,786	84	\$11,712	3,104	\$732,588	0	
HICKORY	0	\$0	15		68	\$6,980	2	\$984	0	
HOLT	0		7		17	\$519		-\$197	0	
HOWARD	0		10		17	\$880	1,151	\$246,179		
HOWELL	1	\$382	129			\$44,866	6			
IRON	1	\$747	26			\$21,372	32			
JACKSON	27	\$34,869	895	\$6,535,730		\$158,418				
JASPER	0		309	\$1,783,185	598	\$69,464	16			
JEFFERSON	2	* -	177	\$954,559	927	\$96,550	22,330			
JOHNSON	3	\$4,763	27	\$108,132	106	\$7,553	4,616			
KNOX	0		14		58	\$2,781	4,010			
LACLEDE	1	\$382	47	\$265,742	118	\$10,950	·	\$1,385,764		
LAFAYETTE	0		32	\$260,671	143	\$10,950	3,984	\$931,138		
LAWRENCE	0		98		291	\$9,081				
							6			
LEWIS	0		16		65	\$3,431	3	\$509		
LINCOLN	0	\$0	54	\$479,253	303	\$25,161	6,712	\$1,438,157	0	\$0

	INDEPENDENT	INDEPENDENT	INPATIENT	INPATIENT	LAB & X-RAY	LAB & X-RAY	MANAGED	MANAGED	MENTAL	MENTAL
		LIVING WAIVER	HOSPITAL	HOSPITAL	SERVICES	SERVICES	CARE	CARE	HOSPITAL	HOSPITAL
	RECIPIENTS	PAYMENTS	RECIPIENTS	PAYMENTS	RECIPIENTS	PAYMENTS	RECIPIENTS	PAYMENTS	RECIPIENTS	
LINN	0	* -	16	\$61,138	78	\$3,569	1,498	\$328,581	0	\$0
LIVINGSTON	1	\$1,137	25	\$144,895	30	\$1,936	3	\$1,658		Ŧ-
MCDONALD	0	* -	63	\$454,375	147	\$12,313	5	\$1,580	0	Ŧ-
MACON	0	* -	11	\$141,946	84	\$4,446	1,878	\$417,766		7.
MADISON	0	* -	21	\$133,270	184	\$13,428	2,051	\$419,354		~ ~
MARIES	0	\$0	7	\$36,232	35	\$2,714	911	\$193,353	0	~ ~
MARION	1	\$37	18	\$72,575	121	\$11,803	4,039	\$891,817	0	~ ~
MERCER	0	* -	8	\$24,426	4	\$348	0	7.		
MILLER	1	\$3,798	23	\$195,548	138	\$9,933	3,759	\$827,582		+-
MISSISSIPPI	0	* -	37	\$150,877	201	\$15,321	4 700	\$257	0	7.
MONITEAU	0		9	\$60,920	42	\$2,566	1,790	\$389,691	0	Ŧ-
MONROE	0	\$0	6	\$45,821	35	\$1,717	1,026	\$230,405	0	~ ~
MONTGOMERY	0	+-	11	\$89,857	54	\$3,499	1,540	\$338,876		~ ~
MORGAN	0	\$0	22	\$147,930	113	\$8,048	3,058	\$676,353	0	+ -
NEW MADRID	0	* -	52	\$210,380	360	\$32,711 \$10,615	11	\$2,457	0	**
NEWTON	1	-\$633	126	\$680,081	236	\$19,615	3	\$783	<u> </u>	
NODAWAY	0		21	\$81,361	37	\$2,926	8	\$1,099	0	Ŧ-
OREGON OSAGE	0	\$1,406	30	\$179,383	115	\$15,228	3	\$352 \$201,420	0	Ŧ-
OSAGE OZARK	0	\$0 \$0	8 27	\$75,692 \$124,376	34 85	\$4,262 \$14,323	912	\$201,429	0	, ,
PEMISCOT	<u> </u>	·		\$124,376			2	\$3,484 \$176	_	
	0	\$0 \$18	72 10	\$311,376	424	\$49,703	2 144	, .	0	
PERRY PETTIS	1	\$1,034	10 40	\$225,390 \$247,111	61 219	\$4,024 \$15,362	2,144	\$447,422 \$1.595.655	0	
PHELPS	1	\$1,034	57	\$557,146	118	\$12,935	7,345 5,736	\$1,393,633	0	
PIKE	1	\$100	15	\$119,530	57	\$4,892	2,284	\$467,055	0	
PLATTE	0	\$93	28	\$103,595	109	\$7,265	6,270	\$1,484,977	0	
POLK	0		37	\$257,534	183	\$15,739	4,573	\$1,464,977		
PULASKI	0	·	32	\$251,109	94	\$8,821	4,976	\$1,032,374	0	
PUTMAN	1	\$456	9	\$53,616	34	\$1,975	4,370	\$1,130,924	0	
RALLS	0		9	\$68,154	23	\$1,792	901	\$191,651	0	
RANDOLPH	0	\$0	22	\$174,994	266	\$13,402	3,744	\$845,339	0	
RAY	0		15	\$76,840	59	\$5,869	2,547	\$606,958		
REYNOLDS	0	· ·	14	\$87,446	157	\$9,966	19	\$1,920		·
RIPLEY	0	\$0	41	\$261,415	456	\$30,223	14	\$389	0	
ST. CHARLES	16	\$15.166	142	\$1,064,033	576	\$57,163	22,043	\$4,650,512	0	
ST. CLAIR	0	+ -,	12	\$122,052	42	\$3,996	1,262	\$293,798		
ST. FRANCOIS	3	\$2,589	91	\$691.080	728	\$92,939	9,742	\$2,036,926	0	
STE.GENEVIEVE	1	\$292	14	*		*	- '	<u> </u>	0	
ST. LOUIS COUNTY	26	\$24,005	751	\$6,161,655	3,650	\$348,323	97,020			
SALINE	0		20	\$140,856	136	\$9,549	3,240	\$705,591		
SCHUYLER	0		13	\$410,968	37	\$2,046				
SCOTLAND	0		7	\$68,048	20	\$1,020	11	\$1,654		
SCOTT	1	\$1,606	128	\$576,934	728	\$70,337	16			
SHANNON	0		21	\$76,005	109	\$9,085		\$507		· ·
SHELBY	0	\$0	3	\$71,239	14		877	\$191,997	0	
STODDARD	2	\$832	84	\$382,656	717	\$43,276	16	\$1,090	0	
STONE	0	\$0	64	\$379,466	172	\$18,603	1	\$188		
SULLIVAN	0	\$0	17	\$102,140	104	\$5,202	3	\$1,162	0	
TANEY	0	\$0	129	\$478,917	292	\$28,025	3	\$1,348	0	\$0
TEXAS	1	\$791	42	\$136,532	158	\$15,041	15	\$2,279	0	
VERNON	1	\$100	34	\$158,111	93	\$10,019	2,977	\$696,362	0	
WARREN	0	\$0	43	\$247,815	142	\$12,271	4,165	\$887,023	0	
WASHINGTON	8	\$10,143	44	\$250,756	250	\$41,560	4,382	\$942,814	0	
WAYNE	0	\$0	39	\$204,127	361	\$19,998	14	\$1,280	0	\$0
WEBSTER	0	\$0	85	\$402,809	313	\$39,215	3	\$1,722	0	
WORTH	0	\$0	4	\$20,230	4	\$246	1	\$188	0	
WRIGHT	0	\$0	62	\$161,909	236	\$20,012	6	\$2,184	0	\$0
ST. LOUIS CITY	16	\$20,342	663	\$5,148,491	2,574	\$288,891	56,224	\$11,932,307	0	\$0
INVALID COUNTY	0		17	\$62,061	65	\$5,603	13	\$1,813	0	

	MENTAL HOSPITAL	MENTAL HOSPITAL	MR/DD	MR/DD	NON-EMERG.	NON-EMERG.	NON-PART.	NON-PART.
	TCM	TCM	WAIVER	WAIVER	TRANSPORT.	TRANSPORT.	PROVIDERS	PROVIDERS
	RECIPIENTS	PAYMENTS	RECIPIENTS	PAYMENTS	RECIPIENTS	PAYMENTS	RECIPIENTS	PAYMENTS
STATE TOTAL	15,818	\$6,124,602	9,850	\$69,723,475	978,082	\$3,294,762	57	\$5,985
ADAIR	227	\$75,228	129	\$771,945	4,059	\$18,758	0	\$0
ANDREW	28	\$8,675	5	\$15,742	1,840	\$7,650	0	\$0
ATCHISON	12	\$4,838	9	\$50,427	711	\$3,805	0	\$0
AUDRAIN	128	\$97,532	62	\$274,614	4,231	\$15,923	0	\$0
BARRY	78	\$19,414	43	\$201,124	7,538	\$30,496	0	\$0
BARTON	29	\$9,184	12	\$45,943	2,474	\$10,167	1	\$9
BATES	27	\$7,192	25	\$231,927	2,791	\$11,039	0	\$0
BENTON	55	\$23,535	25	\$218,767	3,459	\$16,781	0	\$0
BOLLINGER	1	\$354	13	\$60,294	2,798	\$13,791	0	\$0
BOONE	1,002	\$497,526	496	\$3,961,833	19,902	\$67,016	0	\$0
BUCHANAN	409	\$251,744	232	\$1,864,294	17,320	\$72,067	0	\$0
BUTLER	8	\$3,439	113	\$850,031	11,890	\$59,936	1	\$34
CALDWELL	16	\$2,618	1	\$3,745	1,390	\$5,103	0	\$0
CALLAWAY	143	\$75,159	87	\$628,173	6,445	\$22,097	0	\$0
CAMDEN	253	\$102,545	93	\$350,431	6,429	\$19,950	0	\$0
CAPE GIRARDEAU	305	\$87,610	152	\$1,177,827	11,674	\$50,212	0	\$0
CARROLL	1	\$406	17	\$87,012	1,380	\$6,765	0	\$0
CARTER	0	\$0	3	\$13,481	1,703	\$8,684	1	\$35
CASS	179	\$61,506	119	\$697,139	12,613	\$22,282	1	\$8
CEDAR	42	\$8,865	34	\$196,804	3,032	\$12,617	0	\$0
CHARITON	28	\$8,415	13	\$21,204	1,209	\$5,864	0	\$0
CHRISTIAN	237	\$102,104	65	\$237,076	11,842	\$36,476	0	\$0
CLARK	17	\$3,283	2	\$8,136	1,200	\$4,670	0	\$0
CLAY	643	\$254,567	378	\$2,239,499	24,626	\$46,053	0	\$0
CLINTON	60	\$15,077	39	\$165,891	2,599	\$8,690	1	\$24
COLE	186	\$72,280	99	\$563,138	10,247	\$32,578	0	\$0
COOPER	124	\$48,531	95	\$670,404	2,614	\$10,542	0	\$0
CRAWFORD	56	\$10,811	3	\$20,504	5,537	\$24,345	0	\$0
DADE	13	\$1,944	4	\$12,153	1,389	\$5,557	0	\$0
DALLAS	36	\$14,455	12	\$43,492	3,368	\$16,630	0	\$0
DAVIESS	9	\$1,823	3	\$2,251	1,469	\$5,400	0	\$0
DEKALB	37	\$8,623	13	\$78,625	1,326	\$6,914	3	\$65
DENT	8	\$7,344	60	\$376,671	3,646	\$18,738	0	\$0
DOUGLAS	4	\$641	16	\$122,557	3,107	\$13,873	0	\$0
DUNKLIN	7	\$2,583	40	\$172,084	10,776	\$55,335	0	\$0
FRANKLIN	343	\$138,974	161	\$775,032	14,554	\$36,522	1	\$7
GASCONADE	50	\$18,023	19	\$37,714	2,204	\$8,871	0	\$0
GENTRY	102	\$31,044	96	\$682,651	1,067	\$5,213	0	\$0
GREENE	1,188	\$480,800	625	\$5,216,258	47,186	\$196,847	0	\$0
GRUNDY	37	\$11,776	9	\$44,368	1,931	\$9,425	1	\$14
HARRISON	56	\$19,639	39	\$270,000		\$7,778	2	\$21
HENRY	51	\$12,348	26	\$122,958	4,356	\$19,737	0	\$0
HICKORY	16	\$5,400	7	\$35,998	1,725	\$8,364	0	\$0
HOLT	4	\$2,238	1	\$6,330	632	\$2,822	0	\$0
HOWARD	3	\$1,884	90	\$926,925	1,553	\$6,930	0	\$0
HOWELL	225	\$74,868	97	\$706,214	10,322	\$48,812	0	\$0
IRON	57	\$18,913	24	\$91,570		\$16,527	0	\$0
JACKSON	1,644	\$520,585	1,103	\$8,108,924	127,709	\$261,861	1	\$5
JASPER	613	\$282,083	276	\$2,098,288	24,774	\$93,654	6	\$214
JEFFERSON	502	\$210,395	306	\$1,619,250		\$72,194		\$105
JOHNSON	151	\$40,020	87	\$657,120		\$11,735		\$0
KNOX	20	\$6,238	6	\$10,625	622	\$3,230		\$0
LACLEDE	69	\$21,208	30	\$192,712	8,002	\$28,783		\$0
LAFAYETTE	201	\$73,068	153	\$1,236,495	5,143	\$12,331	0	\$0
LAWRENCE	119	\$33,385	32	\$135,343	-			\$0
LEWIS	25	\$8,225	7	\$9,621	1,423	\$6,836	0	\$0
LINCOLN	105	\$48,275		\$453,462	8,562	\$29,664	0	\$0
	105	Ψ-10,270	50	ψ 100, 702	0,002	Ψ20,007	U	ΨΟ

Ŋ		MENTAL HOSPITAL	MR/DD	MR/DD	NON-EMERG.	NON-EMERG.		NON-PART.
	TCM RECIPIENTS	TCM PAYMENTS	WAIVER RECIPIENTS	WAIVER PAYMENTS	TRANSPORT. RECIPIENTS	TRANSPORT. PAYMENTS	PROVIDERS RECIPIENTS	PROVIDERS PAYMENTS
LINN	56	\$11,906	10	\$42,636		\$9,910		\$0
LIVINGSTON	70	\$15,146	21	\$103,208		\$12,717	0	\$0
MCDONALD	45	\$21,846	22	\$110,480	· · · · · ·	\$17,572	0	\$0
MACON	74	\$24,062	34	\$70,077	2,473	\$10,373		\$0
MADISON	76	\$33,126	42	\$350,414	3,062	\$15,393	0	\$0
MARIES	18	\$4,674	4	\$2,472	1,259	\$5,263	0	\$0
MARION	199	\$85,812	115	\$620,248	5,841	\$28,117	0	\$0
MERCER	5	\$1.054	1	\$726		\$2,386	2	\$42
MILLER	108	\$36,772	33	\$60.102	4,904	\$18,114	0	\$0
MISSISSIPPI	39	\$17,574	11	\$104,143	3,837	\$19.782	0	\$0
MONITEAU	35	\$8,787	13	\$66,135	,	\$6,694	0	\$0
MONROE	47	\$21,177	25	\$112,384	1,383	\$5,671	0	\$0
MONTGOMERY	29	\$6,294	20	\$56,059		\$8,991	0	\$0
MORGAN	88	\$31,553	45	\$234,796	-	\$17,476	0	\$0
NEW MADRID	56	\$15,147	3	\$33,276		\$25,519	0	\$0
NEWTON	162	\$56,118	52	\$280,731	10,612	\$38,415	1	\$15
NODAWAY	62	\$20,062	41	\$244,516		\$9,811	0	\$0
OREGON	87	\$19,672	62	\$699,958	· ·	\$15,120	1	\$7
OSAGE	44	\$15.733	16	\$34,411	1,234	\$4,935	0	\$0
OZARK	34	\$11,452	5	\$4,619	· ·	\$9,811	0	\$0
PEMISCOT	43	\$17,444	1	\$1,581	6,397	\$32,769	0	\$0
PERRY	107	\$35,709	56	\$339,496	2,887	\$11,450	0	\$0
PETTIS	225	\$82,587	129	\$1,005,073		\$34.115	0	\$0
PHELPS	287	\$103,991	195	\$1,197,268		\$31,101	0	\$0
PIKE	135	\$49,438	74	\$460,880	-	\$11,678	0	\$0
PLATTE	208	\$60,454	114	\$529,971	7,471	\$12,654	0	\$0
POLK	150	\$55,745	86	\$710,980	,	\$24,836	1	\$54
PULASKI	96	\$39,043	18	\$76,775	,	\$20,564	0	\$0
PUTMAN	15	\$4,078	1	\$6,290		\$3,838	0	\$0
RALLS	36	\$10,806	23	\$146,861	1,206	\$5,227	0	\$0
RANDOLPH	153	\$69,077	60	\$243,301	5,195	\$23,063	0	\$0
RAY	93	\$28,045	54	\$279,055		\$7,734	0	\$0
REYNOLDS	12	\$7,258	8	\$39,866	1,557	\$8,376	0	\$0
RIPLEY	2	\$329	13	\$68,518	· ·	\$21,978	3	\$38
ST. CHARLES	739	\$348,785	550	\$4,429,647	26,905	\$61,684	2	\$278
ST. CLAIR	9	\$1,719	3	\$2,255	· · · · · ·	\$7,870		\$0
ST. FRANCOIS	148	\$62,862	82	\$262,840		\$67,865	1	\$77
STE.GENEVIEVE	61	\$15,017	33	\$187,444	2,528	\$9,944	0	\$0
ST. LOUIS COUNTY	79	\$39,304		\$9,067,173		\$328,702		\$306
SALINE	237	\$95,740	162	\$1,690,847	4,302	\$16,537	0	\$0
SCHUYLER	29	\$7,050	5	\$19,591	788	\$3,475	0	\$0
SCOTLAND	13	\$4,562	3	\$6,219	727	\$2,412	1	\$5
SCOTT	165	\$66,122	95	\$1,117,005		\$49,166		\$0
SHANNON	13	\$8,528	8	\$66,190		\$10,957		\$0
SHELBY	44	\$11,180	12	\$8,250	· ·	\$3,895		\$0
STODDARD	144	\$43,883	81	\$561,269	· ·	\$35,483		\$0
STONE	35	\$17,444	12	\$40,310		\$18,361	0	\$0
SULLIVAN	27	\$9,357	10	\$15,805	1,263	\$6,325	0	\$0
TANEY	123	\$46,813	42	\$169,484		\$37,367	0	\$0
TEXAS	66	\$23,586	30	\$165,394		\$22,881	0	\$0
VERNON	122	\$27,703	103	\$1,257,907	4,114	\$17,997	3	\$47
WARREN	114	\$46,250	83	\$552,020		\$14,997	0	\$0
WASHINGTON	111	\$31,182	51	\$160,179		\$30,685	3	\$3,832
WAYNE	42	\$12,986	17	\$41,086		\$19,954		\$65
WEBSTER	112	\$62,997	22	\$90,773	· ·	\$23,525		\$0
WORTH	2	\$933	1	\$187	· ·	\$1,490		\$0
WRIGHT	24	\$4,039	17	\$88,539		\$22,726		\$0
ST. LOUIS CITY	412	\$131,481	153	\$712,788		\$264,997		\$678
INVALID COUNTY	62	\$33,869	77	\$799,874	416	\$415		\$0

PRACTITIONER PRACTITIONER PRACTITING		NURSE	NURSE	NURSING	NURSING	OPTOMETRIC	OPTOMETRIC	OLITBATIENT	OLITDATIENT	DEDSONAL	PERSONAL
RECIPENTS PAYMENTS RECIPENTS PAYMENTS RECIPENTS PAYMENTS RECIPENTS PAYMENTS ADARS 15 (2) 42.37 S02.67 (6) 12.77 (2) 19.11,04.00 ADARS (1) 50 (2) 42.37 S02.67 (6) 88 550.24 (6.53 S036,667 (6.15) S113,14 ADARS (1) 50 (2) 50 (2) 537.74 (5) 5.80 (4) 653 S036,667 (6.15) S113,14 ADARS (1) 50 (2) 50 (2) 50 (2) 50 (2) 50 (2) 50 (2) 50 (2) 50 (2) 50 (2) 50 (2) 50 (2) 50 (2) 50 (2) 50 (2) 50 (2) 50 (2) 50 (2) 50 (2) 50 (2) 50 (2) 50 (2) 50 (2) 50 (2) 50 (2) 50 (2) 50 (2) 50 (2) 50 (2) 50 (2) 50 (2) 50 (2) 50 (2) 50 (2) 50 (2) 50 (2) 50 (2) 50 (2) 50 (2) 50 (2) 50 (2) 50 (2) 50 (2) 50 (2) 50 (2) 50 (2) 50 (2) 50 (2) 50 (2) 50 (2) 50 (2) 50 (2) 50 (2) 50 (2) 50 (2) 50 (2) 50 (2) 50 (2) 50 (2) 50 (2) 50 (2) 50 (2) 50 (2) 50 (2) 50 (2) 50 (2) 50 (2) 50 (2) 50 (2) 50 (2) 50 (2) 50 (2) 50 (2) 50 (2) 50 (2) 50 (2) 50 (2) 50 (2) 50 (2) 50 (2) 50 (2) 50 (2) 50 (2) 50 (2) 50 (2) 50 (2) 50 (2) 50 (2) 50 (2) 50 (2) 50 (2) 50 (2) 50 (2) 50 (2) 50 (2) 50 (2) 50 (2) 50 (2) 50 (2) 50 (2) 50 (2) 50 (2) 50 (2) 50 (2) 50 (2) 50 (2) 50 (2) 50 (2) 50 (2) 50 (2) 50 (2) 50 (2) 50 (2) 50 (2) 50 (2) 50 (2) 50 (2) 50 (2) 50 (2) 50 (2) 50 (2) 50 (2) 50 (2) 50 (2) 50 (2) 50 (2) 50 (2) 50 (2) 50 (2) 50 (2) 50 (2) 50 (2) 50 (2) 50 (2) 50 (2) 50 (2) 50 (2) 50 (2) 50 (2) 50 (2) 50 (2) 50 (2) 50 (2) 50 (2) 50 (2) 50 (2) 50 (2) 50 (2) 50 (2) 50 (2) 50 (2) 50 (2) 50 (2) 50 (2) 50 (2) 50 (2) 50 (2) 50 (2) 50 (2) 50 (2) 50 (2) 50 (2) 50 (2) 50 (2) 50 (2) 50 (2) 50 (2) 50 (2) 50 (2) 50 (2) 50 (2) 50 (2) 50 (2) 50 (2) 50 (2) 50 (2) 50 (2) 50 (2) 50 (2) 50 (2) 50 (2) 50 (2) 50 (2) 50 (2) 50 (2) 50 (2) 50 (2) 50 (2) 50 (2) 50 (2) 50 (2) 50 (2) 50 (2) 50 (2) 50 (2) 50 (2) 50 (2) 50 (2) 50 (2) 50 (2) 50 (2) 50 (2) 50 (2) 50 (2) 50 (2) 50 (2) 50 (2) 50 (2) 50 (2) 50 (2) 50 (2) 50 (2) 50 (2) 50 (2) 50 (2) 50 (2) 50 (2) 50 (2) 50 (2) 50 (2) 50 (2) 50 (2) 50 (2) 50 (2) 50 (2) 50 (2) 50 (2) 50 (2) 50 (2) 50 (2) 50 (2) 50 (2) 50 (2) 50 (2) 50 (2) 50 (2) 50 (2) 50 (2) 50 (2) 50 (2) 50 (2) 50 (2) 50 (2) 50 (2) 50 (2) 50 (2) 50 (2) 50 (2) 50 (2) 50 (2) 50 (2) 50 (2) 50 (2											
ADAIR O \$0 \$91 S1318.126 S132.64 S132.64 S132.65 S132.64 S132.65 S1						RECIPIENTS	PAYMENTS	RECIPIENTS	PAYMENTS	RECIPIENTS	PAYMENTS
ANDREW 0 \$90 \$93 \$337,576 54 \$3.6,644 580 \$929,789 55 \$50,78 TATCHISON 0 \$90 \$93 \$344,677 11 \$749 12 \$282,543 30 \$241,73 30 \$241,73 30 \$241,73 30 \$241,73 30 \$241,73 30 \$241,73 30 \$241,73 30 \$241,73 30 \$241,73 30 \$241,73 30 \$241,73 30 \$241,73 30 \$241,73 30 \$241,73 30 \$241,73 30 \$241,73 30 \$241,73 30 \$241,73 30 \$241,73 30 \$241,73 30 \$241,73 30 \$241,73 30 \$241,73 30 \$241,73 30 \$241,73 30 \$241,73 30 \$241,73 30 \$241,73 30 \$241,73 30 \$241,73 30 \$241,73 30 \$241,73 30 \$241,73 30 \$241,73 30 \$241,73 30 \$241,73 30 \$241,73 30 \$241,73 30 \$241,73 30 \$241,73 30 \$241,73 30 \$241,73 30 \$241,73 30 \$241,73 30 \$241,73 30 \$241,73 30 \$241,73 30 \$241,73 30 \$241,73 30 \$241,73 30 \$241,73 30 \$241,73 30 \$241,73 30 \$241,73 30 \$241,73 30 \$241,73 30 \$241,73 30 \$241,73 30 \$241,73 30 \$241,73 30 \$241,73 30 \$241,73 30 \$241,73 30 \$241,73 30 \$241,73 30 \$241,73 30 \$241,73 30 \$241,73 30 \$241,73 30 \$241,73 30 \$241,73 30 \$241,73 30 \$241,73 30 \$241,73 30 \$241,73 30 \$241,73 30 \$241,73 30 \$241,73 30 \$241,73 30 \$241,73 30 \$241,73 30 \$241,73 30 \$241,73 30 \$241,73 30 \$241,73 30 \$241,73 30 \$241,73 30 \$241,73 30 \$241,73 30 \$241,73 30 \$241,73 30 \$241,73 30 \$241,73 30 \$241,73 30 \$241,73 30 \$241,73 30 \$241,73 30 \$241,73 30 \$241,73 30 \$241,73 30 \$241,73 30 \$241,73 30 \$241,73 30 \$241,73 30 \$241,73 30 \$241,73 30 \$241,73 30 \$241,73 30 \$241,73 30 \$241,73 30 \$241,73 30 \$241,73 30 \$241,73 30 \$241,73 30 \$241,73 30 \$241,73 30 \$241,73 30 \$241,73 30 \$241,73 30 \$241,73 30 \$241,73 30 \$241,73 30 \$241,73 30 \$241,73 30 \$241,73 30 \$241,73 30 \$241,73 30 \$241,73 30 \$241,73 30 \$241,73 30 \$241,73 30 \$241,73 30 \$241,73 30 \$241,73 30 \$241,73 30 \$241,73 30 \$241,73 30 \$241,73 30 \$241,73 30 \$241,73 30 \$241,73 30 \$241,73 30 \$241,73 30 \$241,73 30 \$241,73 30 \$241,73 30 \$241,73 30 \$241,73 30 \$241,73 30 \$241,73 30 \$241,73 30 \$241,73 30 \$241,73 30 \$241,73 30 \$241,73 30 \$241,73 30 \$241,73 30 \$241,73 30 \$241,73 30 \$241,73 30 \$241	STATE TOTAL	145	\$6,023	24,337	\$92,870,195	12,710	\$857,764	114,409	\$61,476,519	52,717	\$61,150,480
ATCHISON 0 SO 39 \$144.687 11 \$743 126 \$29.63 39 \$24.10 ALDRAIN 0 SO 79 \$250.03 50 \$1.31 12 \$1.09 \$1.00 \$2.00 \$2.00 \$1.00 \$1.00 \$1.00 \$1.00 \$1.00 \$1.00 \$1.00 \$1.00 \$1.00 \$1.00 \$1.00 \$1.00 \$1.00 \$1.00 \$1.00 \$1.00 \$1.00 \$1.00 \$1.00 \$1.00 \$1.00 \$1.00 \$1.00 \$1.00 \$1.00 \$1.00 \$1.00 \$1.00 \$1.00 \$1.00 \$1.00 \$1.00 \$1.00 \$1.00 \$1.00 \$1.00 \$1.00 \$1.00 \$1.00 \$1.00 \$1.00 \$1.00 \$1.00 \$1.00 \$1.00 \$1.00 \$1.00 \$1.00 \$1.00 \$1.00 \$1.00 \$1.00 \$1.00 \$1.00 \$1.00 \$1.00 \$1.00 \$1.00 \$1.00 \$1.00 \$1.00 \$1.00 \$1.00 \$1.00 \$1.00 \$1.00 \$1.00 \$1.00 \$1.00 \$1.00 \$1.00 \$1.00 \$1.00 \$1.00 \$1.00 \$1.00 \$1.00 \$1.00 \$1.00 \$1.00 \$1.00 \$1.00 \$1.00 \$1.00 \$1.00 \$1.00 \$1.00 \$1.00 \$1.00 \$1.00 \$1.00 \$1.00 \$1.00 \$1.00 \$1.00 \$1.00 \$1.00 \$1.00 \$1.00 \$1.00 \$1.00 \$1.00 \$1.00 \$1.00 \$1.00 \$1.00 \$1.00 \$1.00 \$1.00 \$1.00 \$1.00 \$1.00 \$1.00 \$1.00 \$1.00 \$1.00 \$1.00 \$1.00 \$1.00 \$1.00 \$1.00 \$1.00 \$1.00 \$1.00 \$1.00 \$1.00 \$1.00 \$1.00 \$1.00 \$1.00 \$1.00 \$1.00 \$1.00 \$1.00 \$1.00 \$1.00 \$1.00 \$1.00 \$1.00 \$1.00 \$1.00 \$1.00 \$1.00 \$1.00 \$1.00 \$1.00 \$1.00 \$1.00 \$1.00 \$1.00 \$1.00 \$1.00 \$1.00 \$1.00 \$1.00 \$1.00 \$1.00 \$1.00 \$1.00 \$1.00 \$1.00 \$1.00 \$1.00 \$1.00 \$1.00 \$1.00 \$1.00 \$1.00 \$1.00 \$1.00 \$1.00 \$1.00 \$1.00 \$1.00 \$1.00 \$1.00 \$1.00 \$1.00 \$1.00 \$1.00 \$1.00 \$1.00 \$1.00 \$1.00 \$1.00 \$1.00 \$1.00 \$1.00 \$1.00 \$1.00 \$1.00 \$1.00 \$1.00 \$1.00 \$1.00 \$1.00 \$1.00 \$1.00 \$1.00 \$1.00 \$1.00 \$1.00 \$1.00 \$1.00 \$1.00 \$1.00 \$1.00 \$1.00 \$1.00 \$1.00 \$1.00 \$1.00 \$1.00 \$1.00 \$1.00 \$1.00 \$1.00 \$1.00 \$1.00 \$1.00 \$1.00 \$1.00 \$1.00 \$1.00 \$1.00 \$1.00 \$1.00 \$1.00 \$1.00 \$1.00 \$1.00 \$1.00 \$1.00 \$1.00 \$1.00 \$1.00 \$1.00 \$1.00 \$1.00 \$1.00 \$1.00 \$1.00 \$1.00 \$1.00 \$1.00 \$1.00 \$1.00 \$1.00 \$1.00 \$1.00 \$1.00 \$1.00 \$1.00 \$1.00 \$1.00 \$1.00 \$1.00 \$1.00 \$1.00 \$1.00 \$1.00 \$1.00 \$1.00 \$1.00 \$1.00 \$1.00 \$1.00 \$1.00 \$1.00 \$1.00 \$1.00 \$1.00 \$1.00 \$1.00 \$1.00 \$1.00 \$1.00 \$1.00 \$1.00 \$1.00 \$1.00 \$1.00 \$1.00 \$1.00 \$1.00 \$1.00 \$1.00 \$1.00 \$1.00 \$1.00 \$1.00 \$1.00 \$1.00 \$1.00 \$1.00 \$1.00 \$1.00 \$1.00 \$1.00 \$1.00 \$1.00 \$1.00 \$1.00 \$1.00 \$1.00 \$1.00 \$1.00 \$1.00 \$1.00 \$1.00 \$1.00 \$1.00 \$1.00 \$1.00 \$1.00 \$1.00 \$1.00 \$1.00 \$1.00 \$1.00 \$1.00 \$1.0	ADAIR	0	\$0	94	\$318,126	89	\$6,294	653	\$336,667	163	\$113,147
ALDRAIN 0 SO 7P \$228.038 52 \$3.314 493 \$249.288 137 \$397.29 \$28.02 \$4 \$35.140 478 \$12.069 \$1.067 \$373.007 269 \$247.45 \$257.00 \$1.067 \$373.007 269 \$247.45 \$257.00 \$257.00 \$257.00 \$257.00 \$257.00 \$257.00 \$257.00 \$257.00 \$257.00 \$257.00 \$257.00 \$257.00 \$257.00 \$257.00 \$257.00 \$257.00 \$257.00 \$257.00 \$257.00 \$257.00 \$257.00 \$257.00 \$257.00 \$257.00 \$257.00 \$257.00 \$257.00 \$257.00 \$257.00 \$257.00 \$257.00 \$257.00 \$257.00 \$257.00 \$257.00 \$257.00 \$257.00 \$257.00 \$257.00 \$257.00 \$257.00 \$257.00 \$257.00 \$257.00 \$257.00 \$257.00 \$257.00 \$257.00 \$257.00 \$257.00 \$257.00 \$257.00 \$257.00 \$257.00 \$257.00 \$257.00 \$257.00 \$257.00 \$257.00 \$257.00 \$257.00 \$257.00 \$257.00 \$257.00 \$257.00 \$257.00 \$257.00 \$257.00 \$257.00 \$257.00 \$257.00 \$257.00 \$257.00 \$257.00 \$257.00 \$257.00 \$257.00 \$257.00 \$257.00 \$257.00 \$257.00 \$257.00 \$257.00 \$257.00 \$257.00 \$257.00 \$257.00 \$257.00 \$257.00 \$257.00 \$257.00 \$257.00 \$257.00 \$257.00 \$257.00 \$257.00 \$257.00 \$257.00 \$257.00 \$257.00 \$257.00 \$257.00 \$257.00 \$257.00 \$257.00 \$257.00 \$257.00 \$257.00 \$257.00 \$257.00 \$257.00 \$257.00 \$257.00 \$257.00 \$257.00 \$257.00 \$257.00 \$257.00 \$257.00 \$257.00 \$257.00 \$257.00 \$257.00 \$257.00 \$257.00 \$257.00 \$257.00 \$257.00 \$257.00 \$257.00 \$257.00 \$257.00 \$257.00 \$257.00 \$257.00 \$257.00 \$257.00 \$257.00 \$257.00 \$257.00 \$257.00 \$257.00 \$257.00 \$257.00 \$257.00 \$257.00 \$257.00 \$257.00 \$257.00 \$257.00 \$257.00 \$257.00 \$257.00 \$257.00 \$257.00 \$257.00 \$257.00 \$257.00 \$257.00 \$257.00 \$257.00 \$257.00 \$257.00 \$257.00 \$257.00 \$257.00 \$257.00 \$257.00 \$257.00 \$257.00 \$257.00 \$257.00 \$257.00 \$257.00 \$257.00 \$257.00 \$257.00 \$257.00 \$257.00 \$257.00 \$257.00 \$257.00 \$257.00 \$257.00 \$257.00 \$257.00 \$257.00 \$257.00 \$257.00 \$257.00 \$257.00 \$257.00 \$257.00 \$257.00 \$257.00 \$257.00 \$257.00 \$257.00 \$257.00 \$257.00 \$257.00 \$257.00 \$257.00 \$257.00 \$257.00 \$257.00 \$257.00 \$257.00 \$257.00 \$257.00 \$257.00 \$257.00 \$257.00 \$257.00 \$257.00 \$257.00 \$257.00 \$257.00 \$257.00 \$257.00 \$257.00 \$257.00 \$257.00 \$257.00 \$257.00 \$257.00 \$257.00 \$257.00 \$257.00 \$257.00 \$257.00 \$257.00 \$257.00 \$257.00 \$257.00 \$257.00 \$257	ANDREW	0	\$0	93	\$337,374	54	\$3,694	368	\$259,789	56	\$50,765
BARRY 0 S0 131 S521,804 176 S12,089 1,097 S873,007 289 S247,45 BARTES 0 S0 S0 94 S326,389 93 S6,446 500 S320,39 93 S7,486 S0 S250,390 95 S0	ATCHISON	0	\$0	39	\$144,687	11	\$743	126	\$82,543	39	\$24,109
BARTON 0 S0 74 \$200,388 93 \$57.49 500 \$220,392 93 \$77.47 \$80.875 94 \$35.549 25 \$1.044 525.00 \$9 \$35.74 74 \$200,388 93 \$77.47 \$80.875 94 \$35.540 25 \$1.044 \$327.391 118 \$10.00 \$9 \$112 \$390,309 57 \$3.140 444 \$254,097 245 \$251,38 68.00 \$9 \$10.00 \$9 \$10.00 \$9 \$10.00 \$9 \$10.00 \$9 \$10.00 \$9 \$10.00 \$9 \$10.00 \$9 \$10.00 \$9 \$10.00 \$9 \$10.00 \$9 \$10.00 \$9 \$10.00 \$9 \$10.00 \$9 \$10.00 \$9 \$10.00 \$9 \$10.00 \$9 \$10.00 \$9 \$10.00 \$9 \$10.00 \$9 \$10.00 \$9 \$10.00 \$9 \$10.00 \$9 \$10.00 \$9 \$10.00 \$9 \$10.00 \$9 \$10.00 \$9 \$10.00 \$9 \$10.00 \$9 \$10.00 \$9 \$10.00 \$9 \$10.00 \$9 \$10.00 \$9 \$10.00 \$9 \$10.00 \$9 \$10.00 \$9 \$10.00 \$9 \$10.00 \$9 \$10.00 \$9 \$10.00 \$9 \$10.00 \$9 \$10.00 \$9 \$10.00 \$9 \$10.00 \$9 \$10.00 \$9 \$10.00 \$9 \$10.00 \$9 \$10.00 \$9 \$10.00 \$9 \$10.00 \$9 \$10.00 \$9 \$10.00 \$9 \$10.00 \$9 \$10.00 \$9 \$10.00 \$9 \$10.00 \$9 \$10.00 \$9 \$10.00 \$9 \$10.00 \$9 \$10.00 \$9 \$10.00 \$9 \$10.00 \$9 \$10.00 \$9 \$10.00 \$9 \$10.00 \$9 \$10.00 \$9 \$10.00 \$9 \$10.00 \$9 \$10.00 \$9 \$10.00 \$9 \$10.00 \$9 \$10.00 \$9 \$10.00 \$9 \$10.00 \$9 \$10.00 \$9 \$10.00 \$9 \$10.00 \$9 \$10.00 \$9 \$10.00 \$9 \$10.00 \$9 \$10.00 \$9 \$10.00 \$9 \$10.00 \$9 \$10.00 \$9 \$10.00 \$9 \$10.00 \$9 \$10.00 \$9 \$10.00 \$9 \$10.00 \$9 \$10.00 \$9 \$10.00 \$9 \$10.00 \$9 \$10.00 \$9 \$10.00 \$9 \$10.00 \$9 \$10.00 \$9 \$10.00 \$9 \$10.00 \$9 \$10.00 \$9 \$10.00 \$9 \$10.00 \$9 \$10.00 \$9 \$10.00 \$9 \$10.00 \$9 \$10.00 \$9 \$10.00 \$9 \$10.00 \$9 \$10.00 \$9 \$10.00 \$9 \$10.00 \$9 \$10.00 \$9 \$10.00 \$9 \$10.00 \$9 \$10.00 \$9 \$10.00 \$9 \$10.00 \$9 \$10.00 \$9 \$10.00 \$9 \$10.00 \$9 \$10.00 \$9 \$10.00 \$9 \$10.00 \$9 \$10.00 \$9 \$10.00 \$9 \$10.00 \$9 \$10.00 \$9 \$10.00 \$9 \$10.00 \$9 \$10.00 \$9 \$10.00 \$9 \$10.00 \$9 \$10.00 \$9 \$10.00 \$9 \$10.00 \$9 \$10.00 \$9 \$10.00 \$9 \$10.00 \$9 \$10.00 \$9 \$10.00 \$9 \$10.00 \$9 \$10.00 \$9 \$10.00 \$9 \$10.00 \$9 \$10.00 \$9 \$10.00 \$9 \$10.00 \$9 \$10.00 \$9 \$10.00 \$9 \$10.00 \$9 \$10.00 \$9 \$10.00 \$9 \$10.00 \$9 \$10.00 \$9 \$10.00 \$9 \$10.00 \$9 \$10.00 \$9 \$10.00 \$9 \$10.00 \$9 \$10.00 \$9 \$10.00 \$9 \$10.00 \$9 \$10.00 \$9 \$10.00 \$9 \$10.00 \$9 \$10.00 \$9 \$10.00 \$9 \$10.00 \$9 \$10.00 \$9 \$10.00 \$9 \$10.00 \$9 \$10.00 \$9 \$10.00 \$9 \$10.00 \$9 \$10.00 \$9 \$10.00 \$9 \$10.00 \$9 \$10.00 \$9 \$10.00 \$9 \$10.00 \$9 \$10.00 \$9 \$10.00 \$9 \$10.00 \$9 \$	AUDRAIN	0	\$0	76	\$286,038	52	\$3,314	493	\$248,283	137	\$91,735
BATES 0 50 59 4 \$339.240 25 \$1.844 397 \$197.391 118 \$104.82 \$195.007 245 \$25.007 245 \$25.007 245 \$25.007 245 \$25.007 245 \$25.007 245 \$25.007 245 \$25.007 245 \$25.007 245 \$25.007 245 \$25.007 245 \$25.007 245 \$25.007 245 \$25.007 245 \$25.007 245 \$25.007 245 \$25.007 245 \$25.007 245 \$25.007 245 \$25.007 245 \$25.007 245 \$25.007 245 \$25.007 245 \$25.007 245 \$25.007 245 \$25.007 245 \$25.007 245 \$25.007 245 \$25.007 245 \$25.007 245 \$25.007 245 \$25.007 245 \$25.007 245 \$25.007 245 \$25.007 245 \$25.007 245 \$25.007 245 \$25.007 245 \$25.007 245 \$25.007 245 \$25.007 245 \$25.007 245 \$25.007 245 \$25.007 245 \$25.007 245 \$25.007 245 \$25.007 245 \$25.007 245 \$25.007 245 \$25.007 245 \$25.007 245 \$25.007 245 \$25.007 245 \$25.007 245 \$25.007 245 \$25.007 245 \$25.007 245 \$25.007 245 \$25.007 245 \$25.007 245 \$25.007 245 \$25.007 245 \$25.007 245 \$25.007 245 \$25.007 245 \$25.007 245 \$25.007 245 \$25.007 245 \$25.007 245 \$25.007 245 \$25.007 245 \$25.007 245 \$25.007 245 \$25.007 245 \$25.007 245 \$25.007 245 \$25.007 245 \$25.007 245 \$25.007 245 \$25.007 245 \$25.007 245 \$25.007 245 \$25.007 245 \$25.007 245 \$25.007 245 \$25.007 245 \$25.007 245 \$25.007 245 \$25.007 245 \$25.007 245 \$25.007 245 \$25.007 245 \$25.007 245 \$25.007 245 \$25.007 245 \$25.007 245 \$25.007 245 \$25.007 245 \$25.007 245 \$25.007 245 \$25.007 245 \$25.007 245 \$25.007 245 \$25.007 245 \$25.007 245 \$25.007 245 \$25.007 245 \$25.007 245 \$25.007 245 \$25.007 245 \$25.007 245 \$25.007 245 \$25.007 245 \$25.007 245 \$25.007 245 \$25.007 245 \$25.007 245 \$25.007 245 \$25.007 245 \$25.007 245 \$25.007 245 \$25.007 245 \$25.007 245 \$25.007 245 \$25.007 245 \$25.007 245 \$25.007 245 \$25.007 245 \$25.007 245 \$25.007 245 \$25.007 245 \$25.007 245 \$25.007 245 \$25.007 245 \$25.007 245 \$25.007 245 \$25.007 245 \$25.007 245 \$25.007 245 \$25.007 245 \$25.007 245 \$25.007 245 \$25.007 245 \$25.007 245 \$25.007 245 \$25.007 245 \$25.007 245 \$25.007 245 \$25.007 245 \$25.007 245 \$25.007 245 \$25.007 245 \$25.007 245 \$25.007 245 \$25.007 245 \$25.007 245 \$25.007 245 \$25.007 245 \$25.007 245 \$25.007 245 \$25.007 245 \$25.007 245 \$25.007 245 \$25.007 245 \$25.007 245 \$25.0	BARRY	0		131	\$521,804	176	\$12,069	1,067	\$673,007	269	\$247,495
BENTON 0 9 90 113 S380.309 57 S3.140 44 S254.067 245 S25.136 261 S215.06 BOONE 0 90 66 S252.508 62 S4.122 409 S21.061 261 S215.06 BOONE 0 90 99 \$100 294 \$1.085 125 145 S7.315 2.470 \$1.338.408 531 S45.00 S10 S40 S40 S40 S40 S40 S40 S40 S40 S40 S4	BARTON	0	·	74	\$260,368	93	\$5,448	500	\$230,392	93	\$71,472
BOLLINGER 0 \$0 65 \$225.086 62 \$44.122 \$409 \$221.054 261 \$315.056 BOCOME 0 \$0 94 \$1.056.125 145 \$73.15 2.770 \$38.040 \$31.55 \$45.070 BUCHANAN 1 \$138 332 \$11.73.800 375 \$28.042 \$400 \$21.17.337 \$32.565 BUCHANAN 1 \$138 332 \$11.73.800 375 \$28.042 \$400 \$21.17.337 \$32.565 BUCHANAN 1 \$138 332 \$11.73.800 375 \$28.042 \$400 \$21.17.337 \$32.565 CALLWELL 0 \$0 41 \$140.852 27 \$2.001 223 \$110.596 \$32.855,801 CALLWAY 0 \$0 127 \$519.841 54 \$33.670 788 \$307.828 160 \$890.871 CALLWAY 0 \$0 107 \$519.841 54 \$33.670 788 \$307.828 160 \$890.871 CALLWAY 0 \$0 107 \$519.841 54 \$33.670 788 \$307.828 160 \$890.871 CALLERIAN 0 \$0 314 \$11.375.767 228 \$15.528 1892 \$890.600 775 \$812.600 CAPE GIRARDEAU 0 \$0 344 \$11.375.767 228 \$15.528 1892 \$890.600 775 \$814.100 CARROLL 0 \$0 16 \$590.352 53 \$4.015 218 \$140.594 246 \$222.000 CASS 0 \$0 309 \$31.462.464 55 \$22.500 949 \$57.944 248 \$22.000 CEDAR 0 \$0 0 \$0 330 \$304.619 38 \$24.944 355 \$228.869 179 \$124.216 CEDAR 0 \$0 18 \$300.485 30 \$31.415.000 CHRISTIAN 0 \$0 18 \$42.9063 341 \$25.414 15.62 \$793.149 364 \$328.21 CLARK 0 \$0 0 \$0 30 \$300.836 30 \$31.740 127 \$55.579 \$77.471 44 \$2.300 CHRISTIAN 0 \$0 19 \$42.9063 341 \$25.414 15.62 \$793.149 364 \$335.140 CLARK 0 \$0 \$0 \$0 \$30 \$12.712 27 \$22.410 150 \$793.747 144 \$2.300 CLARK 0 \$0 \$0 \$118 \$850.048 57 \$3.441 356 \$22.8698 179 \$124.216 CLAY 0 \$0 \$0 \$0 \$0 \$30 \$116 \$48.8461 57 \$34.188 \$1.988 \$1.448.851 677 \$35.90 CLARK 0 \$0 \$0 \$0 \$30 \$116 \$48.8461 57 \$34.188 \$1.988 \$1.448.851 677 \$73.747 144 \$2.500 CLARK 0 \$0 \$0 \$0 \$44 \$17.73.340 177 \$38.684 1.988 \$1.448.851 677 \$35.340 CLAY 0 \$0 \$0 \$11 \$48.24.865 15 \$31.2 \$312 \$312.850 79.2 \$31.350 CARDEROR 0 \$0 \$0 \$11 \$38.848.401 57 \$34.188 \$39.900 \$39.900 \$11.000 S0 \$11 \$34.500.000 \$30.850 \$30.900 \$30.900 \$30.900 \$30.900 \$30.900 \$30.900 \$30.900 \$30.900 \$30.900 \$30.900 \$30.900 \$30.900 \$30.900 \$30.900 \$30.900 \$30.900 \$30.900 \$30.900 \$30.900 \$30.900 \$30.900 \$30.900 \$30.900 \$30.900 \$30.900 \$30.900 \$30.900 \$30.900 \$30.900 \$30.900 \$30.900 \$30.900 \$30.900 \$30.900 \$30.900 \$30.900 \$30.900 \$30.900 \$30.900 \$30.90	BATES			94	\$335,240	25	\$1,844	387		118	\$104,830
BOONE 0 90 294 \$1,085,125 145 \$7,315 \$2,407 \$1,338,408 531 \$450,000 \$20 \$100,000 \$1,000 \$1,000 \$1,000 \$1,000 \$1,000 \$1,000 \$1,000 \$1,000 \$1,000 \$1,000 \$1,000 \$1,000 \$1,000 \$1,000 \$1,000 \$1,000 \$1,000 \$1,000 \$1,000 \$1,000 \$1,000 \$1,000 \$1,000 \$1,000 \$1,000 \$1,000 \$1,000 \$1,000 \$1,000 \$1,000 \$1,000 \$1,000 \$1,000 \$1,000 \$1,000 \$1,000 \$1,000 \$1,000 \$1,000 \$1,000 \$1,000 \$1,000 \$1,000 \$1,000 \$1,000 \$1,000 \$1,000 \$1,000 \$1,000 \$1,000 \$1,000 \$1,000 \$1,000 \$1,000 \$1,000 \$1,000 \$1,000 \$1,000 \$1,000 \$1,000 \$1,000 \$1,000 \$1,000 \$1,000 \$1,000 \$1,000 \$1,000 \$1,000 \$1,000 \$1,000 \$1,000 \$1,000 \$1,000 \$1,000 \$1,000 \$1,000 \$1,000 \$1,000 \$1,000 \$1,000 \$1,000 \$1,000 \$1,000 \$1,000 \$1,000 \$1,000 \$1,000 \$1,000 \$1,000 \$1,000 \$1,000 \$1,000 \$1,000 \$1,000 \$1,000 \$1,000 \$1,000 \$1,000 \$1,000 \$1,000 \$1,000 \$1,000 \$1,000 \$1,000 \$1,000 \$1,000 \$1,000 \$1,000 \$1,000 \$1,000 \$1,000 \$1,000 \$1,000 \$1,000 \$1,000 \$1,000 \$1,000 \$1,000 \$1,000 \$1,000 \$1,000 \$1,000 \$1,000 \$1,000 \$1,000 \$1,000 \$1,000 \$1,000 \$1,000 \$1,000 \$1,000 \$1,000 \$1,000 \$1,000 \$1,000 \$1,000 \$1,000 \$1,000 \$1,000 \$1,000 \$1,000 \$1,000 \$1,000 \$1,000 \$1,000 \$1,000 \$1,000 \$1,000 \$1,000 \$1,000 \$1,000 \$1,000 \$1,000 \$1,000 \$1,000 \$1,000 \$1,000 \$1,000 \$1,000 \$1,000 \$1,000 \$1,000 \$1,000 \$1,000 \$1,000 \$1,000 \$1,000 \$1,000 \$1,000 \$1,000 \$1,000 \$1,000 \$1,000 \$1,000 \$1,000 \$1,000 \$1,000 \$1,000 \$1,000 \$1,000 \$1,000 \$1,000 \$1,000 \$1,000 \$1,000 \$1,000 \$1,000 \$1,000 \$1,000 \$1,000 \$1,000 \$1,000 \$1,000 \$1,000 \$1,000 \$1,000 \$1,000 \$1,000 \$1,000 \$1,000 \$1,000 \$1,000 \$1,000 \$1,000 \$1,000 \$1,000 \$1,000 \$1,000 \$1,000 \$1,000 \$1,000 \$1,000 \$1,000 \$1,000 \$1,000 \$1,000 \$1,000 \$1,000 \$1,000 \$1,000 \$1,000 \$1,000 \$1,000 \$1,000 \$1,000 \$1,000 \$1,000 \$1,000 \$1,000 \$1,000 \$1,000 \$1,000 \$1,000 \$1,000 \$1,000 \$1,000 \$1,000 \$1,000 \$1,000 \$1,000 \$1,000 \$1,000 \$1,000 \$1,000 \$1,000 \$1,000 \$1,000 \$1,000 \$1,000 \$1,000 \$1,000 \$1,000 \$1,000 \$1,000 \$1,000 \$1,000 \$1,000 \$1,000 \$1,000 \$1,000 \$1,000 \$1,000 \$1,000 \$1,000 \$1,000 \$1,000 \$1,000 \$1,000 \$1,000 \$1,000 \$1,000 \$1,000 \$1,000 \$1,000 \$1,000 \$1,000 \$1,000 \$1,000 \$1,000 \$1,000 \$1,00	BENTON	0		113	\$390,309	57	\$3,140	444	\$254,067	245	\$251,304
BUCHANAN 1 1 \$138 332 \$1.173.800 375 \$22.042 4.060 \$2.173.37 632 \$565.64 BUTTER 2 2 \$274 277 \$9696.226 \$251 \$16.702 \$1.721 \$1.027 \$500.77 \$000.77 \$000.77 \$000.77 \$000.77 \$000.77 \$000.77 \$000.77 \$000.77 \$000.77 \$000.77 \$000.77 \$000.77 \$000.77 \$000.77 \$000.77 \$000.77 \$000.77 \$000.77 \$000.77 \$000.77 \$000.77 \$000.77 \$000.77 \$000.77 \$000.77 \$000.77 \$000.77 \$000.77 \$000.77 \$000.77 \$000.77 \$000.77 \$000.77 \$000.77 \$000.77 \$000.77 \$000.77 \$000.77 \$000.77 \$000.77 \$000.77 \$000.77 \$000.77 \$000.77 \$000.77 \$000.77 \$000.77 \$000.77 \$000.77 \$000.77 \$000.77 \$000.77 \$000.77 \$000.77 \$000.77 \$000.77 \$000.77 \$000.77 \$000.77 \$000.77 \$000.77 \$000.77 \$000.77 \$000.77 \$000.77 \$000.77 \$000.77 \$000.77 \$000.77 \$000.77 \$000.77 \$000.77 \$000.77 \$000.77 \$000.77 \$000.77 \$000.77 \$000.77 \$000.77 \$000.77 \$000.77 \$000.77 \$000.77 \$000.77 \$000.77 \$000.77 \$000.77 \$000.77 \$000.77 \$000.77 \$000.77 \$000.77 \$000.77 \$000.77 \$000.77 \$000.77 \$000.77 \$000.77 \$000.77 \$000.77 \$000.77 \$000.77 \$000.77 \$000.77 \$000.77 \$000.77 \$000.77 \$000.77 \$000.77 \$000.77 \$000.77 \$000.77 \$000.77 \$000.77 \$000.77 \$000.77 \$000.77 \$000.77 \$000.77 \$000.77 \$000.77 \$000.77 \$000.77 \$000.77 \$000.77 \$000.77 \$000.77 \$000.77 \$000.77 \$000.77 \$000.77 \$000.77 \$000.77 \$000.77 \$000.77 \$000.77 \$000.77 \$000.77 \$000.77 \$000.77 \$000.77 \$000.77 \$000.77 \$000.77 \$000.77 \$000.77 \$000.77 \$000.77 \$000.77 \$000.77 \$000.77 \$000.77 \$000.77 \$000.77 \$000.77 \$000.77 \$000.77 \$000.77 \$000.77 \$000.77 \$000.77 \$000.77 \$000.77 \$000.77 \$000.77 \$000.77 \$000.77 \$000.77 \$000.77 \$000.77 \$000.77 \$000.77 \$000.77 \$000.77 \$000.77 \$000.77 \$000.77 \$000.77 \$000.77 \$000.77 \$000.77 \$000.77 \$000.77 \$000.77 \$000.77 \$000.77 \$000.77 \$000.77 \$000.77 \$000.77 \$000.77 \$000.77 \$000.77 \$000.77 \$000.77 \$000.77 \$000.77 \$000.77 \$000.77 \$000.77 \$000.77 \$000.77 \$000.77 \$000.77 \$000.77 \$000.77 \$000.77 \$000.77 \$000.77 \$000.77 \$000.77 \$000.77 \$000.77 \$000.77 \$000.77 \$000.77 \$000.77 \$000.77 \$000.77 \$000.77 \$000.77 \$000.77 \$000.77 \$000.77 \$000.77 \$000.77 \$000.77 \$000.77 \$000.77 \$000.77 \$000.77 \$000.77 \$000.77 \$000.77 \$000.77 \$000.77 \$000.77 \$000.77 \$000	BOLLINGER			65	\$225,208	62	\$4,122	409	\$221,054	261	\$215,968
BUTLER 2 \$274 277 \$898.262 251 \$167.02 1.721 \$13.25.981 1.037 \$906.77 CALDWELL 0 \$90 41 \$140.882 27 \$2.061 1.721 \$13.25.981 1.037 \$906.77 CALDWELL 0 \$90 41 \$140.882 27 \$2.061 1.723 \$10.506 32 \$275.286 CALDWELL 0 \$90 41 \$140.882 27 \$2.061 1.723 \$10.506 32 \$275.286 CALDWELL 0 \$90 50 110 \$415.277 44 \$2.362 1.570 7.98 \$307.828 160 \$998.86 CAMDER GIRANDA O \$90 314 \$115.277 44 \$2.362 1.570 \$275.261 129 \$72.66 CADREGIRANDA O \$90 314 \$115.277 44 \$2.3652 1.582 \$275.286 129 \$998.86 CAMDER GIRANDA O \$90 314 \$115.277 44 \$2.3652 1.582 \$275.286 129 \$998.86 CADREGIRANDA O \$90 314 \$137.678 29 \$145.286 20 \$411 \$339.149 58 \$945.11 CARTER O \$90 16 \$989.86 43 \$2.662 341 \$339.149 58 \$945.11 CARTER O \$90 16 \$99.364 43 \$2.662 341 \$339.149 58 \$945.11 CARTER O \$90 399 \$11.452.464 55 \$2.530 \$949 \$8673.994 264 \$2230.60 CASS O \$90 399 \$11.452.464 55 \$2.530 \$949 \$8673.994 264 \$2320.60 CASS O \$90 399 \$11.452.464 55 \$2.530 \$949 \$8673.994 264 \$2320.60 CARTER O \$90 139 \$590.4619 38 \$22.494 535 \$22.8869 179 \$1742.11 \$10.27 \$20.288.89 179 \$1742.11 \$10.27 \$2.288.89 179 \$1742.11 \$10.288.89 179 \$1742.11 \$10.288 179 \$1742.11 \$10.288 179 \$1742.11 \$10.288 179 \$1742.11 \$10.288 179 \$1742.11 \$10.288 179 \$1742.11 \$10.288 179 \$1742.11 \$10.288 179 \$1742.11 \$10.288 179 \$1742.11 \$10.288 179 \$1742.11 \$10.288 179 \$1742.11 \$10.288 179 \$1742.11 \$10.288 179 \$1742.11 \$10.288 179 \$1742.11 \$10.288 179 \$1742.11 \$10.288 179 \$1742.11 \$10.288 179 \$1742.11 \$10.288 179 \$1742.11 \$10.288 179 \$1742.11 \$10.288 179 \$10.288 179 \$10.288 179 \$10.288 179 \$10.288 179 \$10.288 179 \$10.288 179 \$10.288 179 \$10.288 179 \$10.288 179 \$10.288 179 \$10.288 179 \$10.288 179 \$10.288 179 \$10.288 179 \$10.288 179 \$10.288 179 \$10.288 179 \$10.288 179 \$10.288 179 \$10.288 179 \$10.288 179 \$10.288 179 \$10.288 179 \$10.288 179 \$10.288 179 \$10.288 179 \$10.288 179 \$10.288 179 \$10.288 179 \$10.288 179 \$10.288 179 \$10.288 179 \$10.288 179 \$10.288 179 \$10.288 179 \$10.288 179 \$10.288 179 \$10.288 179 \$10.288 179 \$10.288 179 \$10.288 179 \$10.288 179 \$10.288 179 \$10.288 179 \$10.288 179 \$10.288 179 \$10.288 179 \$10.288 1	BOONE	0		294	\$1,085,125	145	\$7,315	2,470	\$1,338,408	531	\$459,077
CALDWELL O SO 41 S140,882 27 \$2,061 23 \$110,596 32 \$27,85 CAMLAWAY O SO 127 \$519,841 54 \$3,670 798 \$307,828 100 \$590,886 CAMEDAN O SO 100 \$416,327 44 \$2,392 577 582,5924 129 \$522,860 CAPE GIRARDEAU O SO 50 140 \$411,317,678 238 \$15,528 1,882 \$893,600 715 \$893,600 715 \$891,47 CARROLL O SO 54 \$141,178,678 O SO 50 \$390 \$141,178,678 SO \$390 \$150,486 \$341,178,678 SO \$390 \$314,178,178 SO \$390 \$390 \$390 \$390,189 \$390 \$390,189 \$390 \$390,189 \$390 \$390 \$390,189 \$390 \$390 \$390,189 \$390 \$390,189 \$390 \$390 \$390 \$390 \$390 \$390 \$390 \$390 \$390 \$390 \$390 \$390 \$390 \$390 \$390 \$390 \$390 \$390 \$390 \$390 \$390 \$390 \$390 \$390 \$390 \$390 \$390 \$390 \$390 \$390 \$390 \$390 \$390 \$390 \$390 \$390 \$390 \$390 \$390 \$390 \$390 \$390 \$390 \$390 \$390 \$390 \$390 \$390 \$390 \$390 \$390 \$390 \$390 \$390 \$390 \$390 \$390 \$390 \$390 \$390 \$390 \$390 \$390 \$390 \$390 \$390 \$390 \$390 \$390 \$390 \$390 \$390 \$390 \$390 \$390 \$390 \$390 \$390 \$390 \$390 \$390 \$390 \$390 \$390 \$390 \$390 \$390 \$390 \$390 \$390 \$390 \$390 \$390 \$390 \$390 \$390 \$390 \$390 \$390 \$390 \$390 \$390 \$390 \$390 \$390 \$390 \$390 \$390 \$390 \$390 \$390 \$390 \$390 \$390 \$390 \$390 \$390 \$390 \$390 \$390 \$390 \$390 \$390 \$390 \$390 \$390 \$390 \$390 \$390 \$390 \$390 \$390 \$390 \$390 \$390 \$390 \$390 \$390 \$390 \$390 \$390 \$390 \$390 \$390 \$390 \$390 \$390 \$390 \$390 \$390 \$390 \$390 \$390 \$390 \$390 \$390 \$390 \$390 \$390 \$390 \$390 \$390 \$390 \$390 \$390 \$390 \$390 \$390 \$390 \$390 \$390 \$390 \$390 \$390 \$390 \$390 \$390 \$390 \$390 \$390 \$390 \$390 \$390 \$390 \$390 \$390 \$390 \$390 \$390 \$390 \$390 \$390 \$390 \$390 \$390 \$390 \$390 \$390 \$390 \$390 \$390 \$390 \$390 \$390 \$390 \$390 \$390 \$390 \$390 \$390 \$390 \$390 \$390 \$390 \$390 \$390 \$390 \$390 \$390 \$390 \$390 \$390 \$390 \$390 \$390 \$390 \$390 \$390 \$390 \$390 \$		·			\$1,173,880			4,060	\$2,117,337	632	\$565,849
CALLAWAY O S0 127 S51841 54 S3,670 789 S307,628 160 S98,86 CAMDEN O S0 108 S418,327 44 S2,362 578 S275,248 129 S726,868 CAPE GIRARDEAU O S0 314 S1,137,678 238 S15,528 1,882 S893,600 715 S681,47 CARROLL O S0 56 S18,036 S3 S2,662 341 S340,169 S46 S342,107 CASS O S0 S0 S0 S0 S1,462,844 S5 S2,530 S40 S2,530 S40 S2,602 S41 S340,169 S48,862 CAPE CEDAR O S0 S0 S0 S0 S0 S39 S1,452,844 S5 S2,300 S94 S673,994 S674 S788,244 CHARITON O S0 S0 S118 S408,685 S30 S1,740 S127 S41,810 S	BUTLER			277	\$986,226		\$16,762	1,721	\$1,325,981	1,037	\$906,712
CAMDEN O \$0 108 \$418.327 44 \$2.962 579 \$275.45 129 \$72.65 CARF GIRARDEAU O \$0 314 \$1,137.676 238 \$15.528 1.882 \$893.600 715 \$581.47 CARROLL O \$0 56 \$184.936 43 \$2.662 3.41 \$336,149 58 \$45.11 CARTER O \$0 50 16 \$50.352 53 \$4.015 218 \$140.844 246 \$223.01 CARTER O \$0 30 91 \$1,452.484 55 \$2.630 949 \$673.984 246 \$2223.01 CARTER O \$0 80 80 \$304.619 33 \$2.494 355 \$228.868 179 \$124,15 CHARITON O \$0 138 \$508.485 30 \$1,740 127 \$55.579 57 \$535.76 CHRISTIAN O \$0 \$0 138 \$508.485 30 \$1,740 127 \$55.579 57 \$535.76 CHRISTIAN O \$0 \$0 \$0 \$119 \$429.063 341 \$25.415 1.562 \$793.49 364 \$335.33 CLAY O \$0 \$0 \$179 \$429.063 341 \$25.415 1.562 \$793.49 364 \$335.33 CLAY O \$0 \$0 \$444 \$1,713.420 173 \$9.694 1.985 \$1,444.851 677 \$737.42 CLAY O \$0 \$0 \$444 \$1,713.420 173 \$9.694 1.985 \$1,444.851 677 \$737.42 CLINTON O \$0 \$116 \$455.461 677 \$4.158 466 \$224.393 67 \$363.24 COLE O \$0 \$226 \$827.346 71 \$84.428 1.022 \$351.976 62 \$491.186 COOPER O \$0 \$11 \$429.701 170 \$13,161 912 \$11,295 62 \$26 \$341,955 CARWFORD O \$0 \$11 \$429.486 17 \$84.286 1.022 \$351.976 62 \$491,186 COOPER O \$0 \$0 \$11 \$429.701 170 \$13,161 912 \$11,295 62 \$26 \$491,186 COOPER O \$0 \$0 \$11 \$842.486 15 \$81,21 312 \$11,295 62 \$27 \$41,186 COOPER O \$0 \$0 \$18 \$57.551 30 \$1,362 307 \$160,712 31 \$14,22 CERAMFORD O \$0 \$0 \$18 \$57.551 30 \$1,382 307 \$160,712 31 \$14,22 CERAMFORD O \$0 \$0 \$18 \$57.551 30 \$1,382 307 \$160,712 31 \$14,22 CERAMFORD O \$0 \$0 \$18 \$57.551 30 \$1,382 307 \$160,712 31 \$14,22 CERAMFORD O \$0 \$0 \$18 \$57.551 30 \$1,382 307 \$160,712 31 \$14,22 CERAMFORD O \$0 \$0 \$18 \$57.551 30 \$1,382 307 \$160,712 31 \$14,22 CERAMFORD O \$0 \$0 \$18 \$57.551 30 \$1,382 307 \$160,712 31 \$14,22 CERAMFORD O \$0 \$0 \$18 \$57.551 30 \$1,382 307 \$160,712 31 \$14,22 CERAMFORD O \$0 \$0 \$18 \$57.551 30 \$1,382 307 \$160,712 31 \$14,22 CERAMFORD O \$0 \$0 \$18 \$57.551 30 \$1,380 239 \$1,480 34 \$14 \$20,514 \$14 \$14 \$14 \$14 \$14 \$14 \$14 \$14 \$14 \$				41	\$140,882	27	\$2,061	223	\$110,596	32	\$27,837
CAPE GIRARDEAU 0 S0 314 \$1.137.676 238 \$15.522 11.882 \$893.00 715 \$581.47 CARROLL 0 S0 54 \$184.936 43 \$2.622 341 \$336.149 58 \$45.11 CARTER 0 \$50 16 \$50.352 53 \$4.015 218 \$140.584 246 \$223.01 CASS 0 \$50 399 \$1.452.844 55 \$2.530 949 \$673.994 264 \$288.21 CARTER 0 \$50 80 \$80 \$394.619 38 \$2.230 949 \$673.994 264 \$288.21 CHARITON 0 \$50 138 \$508.485 30 \$17.40 127 \$55.579 57 \$53.994 CHARITON 0 \$50 119 \$422.063 341 \$25.415 1.562 \$793.149 364 \$335.21 CHARITON 0 \$50 119 \$422.063 341 \$25.415 1.562 \$793.149 364 \$335.21 CHARITON 0 \$50 119 \$422.063 341 \$25.415 1.562 \$793.149 364 \$335.21 CHARITON 0 \$50 119 \$422.063 341 \$25.415 1.562 \$793.149 364 \$335.37 CHARITON 0 \$50 1416 \$51.712 27 \$2.410 150 \$77.471 44 \$25.145 CLAY 0 \$50 444 \$1.713.420 173 \$5.694 1.985 \$1.444.851 677 \$373.42 CLINTON 0 \$50 1416 \$455.461 173 \$5.694 1.985 \$1.444.851 677 \$373.42 CLINTON 0 \$50 1416 \$455.461 173 \$5.694 1.985 \$1.444.851 677 \$373.42 CLINTON 0 \$50 1416 \$455.461 173 \$5.694 1.985 \$1.448.851 677 \$373.42 CLINTON 0 \$50 1416 \$455.461 173 \$5.694 1.985 \$1.448.851 677 \$373.42 CLINTON 0 \$50 1416 \$455.461 173 \$4.286 1.022 \$35112.950 62 \$491.00 \$60 \$60 \$112 \$422.945 115 \$812 \$112.950 62 \$491.00 \$60 \$60 \$112 \$422.945 115 \$812 \$112.950 62 \$491.00 \$60 \$60 \$60 \$60 \$60 \$60 \$60 \$60 \$60 \$		_	·	127				798			\$99,880
CARROLL O \$0 \$6 \$4 \$184.936	CAMDEN								. ,		\$72,654
CARTER 0 \$0 \$0 \$16 \$50.352 53 \$4.015 218 \$140.584 2246 \$223.015 CASS 0 \$0 \$0 \$399 \$1.452.464 55 \$2.530 949 \$673.994 264 \$223.015 CASS 0 \$0 \$0 \$399 \$1.452.464 55 \$2.530 949 \$673.994 264 \$289.21 CASS 0 \$0 \$0 \$304.619 38 \$2.494 355 \$228.898 179 \$124.15 CASS \$1.00 \$138 \$2.094.805 30 \$1.740 127 \$555.79 \$7 \$53.97 \$124.15 CASS \$1.00 \$138 \$2.094.805 30 \$1.740 127 \$555.79 \$7 \$53.97 \$124.15 CASS \$1.00 \$1.00 \$1.00 \$1.00 \$1.00 \$1.00 \$1.00 \$1.00 \$1.00 \$1.00 \$1.00 \$1.00 \$1.00 \$1.00 \$1.00 \$1.00 \$1.00 \$1.00 \$1.00 \$1.00 \$1.00 \$1.00 \$1.00 \$1.00 \$1.00 \$1.00 \$1.00 \$1.00 \$1.00 \$1.00 \$1.00 \$1.00 \$1.00 \$1.00 \$1.00 \$1.00 \$1.00 \$1.00 \$1.00 \$1.00 \$1.00 \$1.00 \$1.00 \$1.00 \$1.00 \$1.00 \$1.00 \$1.00 \$1.00 \$1.00 \$1.00 \$1.00 \$1.00 \$1.00 \$1.00 \$1.00 \$1.00 \$1.00 \$1.00 \$1.00 \$1.00 \$1.00 \$1.00 \$1.00 \$1.00 \$1.00 \$1.00 \$1.00 \$1.00 \$1.00 \$1.00 \$1.00 \$1.00 \$1.00 \$1.00 \$1.00 \$1.00 \$1.00 \$1.00 \$1.00 \$1.00 \$1.00 \$1.00 \$1.00 \$1.00 \$1.00 \$1.00 \$1.00 \$1.00 \$1.00 \$1.00 \$1.00 \$1.00 \$1.00 \$1.00 \$1.00 \$1.00 \$1.00 \$1.00 \$1.00 \$1.00 \$1.00 \$1.00 \$1.00 \$1.00 \$1.00 \$1.00 \$1.00 \$1.00 \$1.00 \$1.00 \$1.00 \$1.00 \$1.00 \$1.00 \$1.00 \$1.00 \$1.00 \$1.00 \$1.00 \$1.00 \$1.00 \$1.00 \$1.00 \$1.00 \$1.00 \$1.00 \$1.00 \$1.00 \$1.00 \$1.00 \$1.00 \$1.00 \$1.00 \$1.00 \$1.00 \$1.00 \$1.00 \$1.00 \$1.00 \$1.00 \$1.00 \$1.00 \$1.00 \$1.00 \$1.00 \$1.00 \$1.00 \$1.00 \$1.00 \$1.00 \$1.00 \$1.00 \$1.00 \$1.00 \$1.00 \$1.00 \$1.00 \$1.00 \$1.00 \$1.00 \$1.00 \$1.00 \$1.00 \$1.00 \$1.00 \$1.00 \$1.00 \$1.00 \$1.00 \$1.00 \$1.00 \$1.00 \$1.00 \$1.00 \$1.00 \$1.00 \$1.00 \$1.00 \$1.00 \$1.00 \$1.00 \$1.00 \$1.00 \$1.00 \$1.00 \$1.00 \$1.00 \$1.00 \$1.00 \$1.00 \$1.00 \$1.00 \$1.00 \$1.00 \$1.00 \$1.00 \$1.00 \$1.00 \$1.00 \$1.00 \$1.00 \$1.00 \$1.00 \$1.00 \$1.00 \$1.00 \$1.00 \$1.00 \$1.00 \$1.00 \$1.00 \$1.00 \$1.00 \$1.00 \$1.00 \$1.00 \$1.00 \$1.00 \$1.00 \$1.00 \$1.00 \$1.00 \$1.00 \$1.00 \$1.00 \$1.00 \$1.00 \$1.00 \$1.00 \$1.00 \$1.00 \$1.00 \$1.00 \$1.00 \$1.00 \$1.00 \$1.00 \$1.00 \$1.00 \$1.00 \$1.00 \$1.00 \$1.00 \$1.00 \$1.00 \$1.00 \$1.00 \$1.00 \$1.00 \$1.00 \$1.00 \$1.00 \$1.00 \$1.00 \$1.00 \$1.00 \$1.00 \$1.00 \$1.00 \$1.00 \$1.00 \$1.00 \$1.00 \$1.00 \$1.00 \$1.00 \$1.00 \$1.00 \$1.00 \$1.00 \$1.00 \$1.00 \$1.00 \$1.00 \$1.							+ -,				\$581,470
CASS 0 9 90 399 \$1,452,464 55 \$2,530 949 \$873,994 264 \$289,215 CEDAR 0 \$0 \$0 80 \$304,619 38 \$2,494 355 \$228,869 179 \$124,115 CEDAR 0 \$0 \$0 138 \$508,485 30 \$1,740 127 \$55,579 57 \$324,115 \$35,000 CHRISTIAN 0 \$0 \$0 119 \$429,063 341 \$25,415 1,562 \$793,149 364 \$335,37			·				. ,				\$45,119
CEDAR O SO BO S304.619 38 \$2.494 355 \$228.869 179 \$179 \$174.15 CHARITON O SO 138 \$508.485 30 \$1,740 127 \$55,579 57 \$53,97 CLARK O SO 30 \$119 \$429.063 341 \$25,415 1,562 \$793,149 364 \$393,373 CLARK O SO 30 \$121,712 27 \$2,410 150 \$77,471 44 \$25,14 CLIY CLIY O SO 44 \$17,13,420 173 \$58,694 71 \$44,428 1,022 \$531,976 267 \$63,24 COLE O SO SO 116 \$4458,461 57 \$44,158 486 \$224,293 67 \$63,24 COLE O SO SO 111 \$432,805 111 \$432,805 111 \$442,805 115 \$44,428 1,022 \$531,976 267 \$181,726 CRAWFORD O SO 112 \$429,701 170 \$13,161 900 \$466,367 362 \$341,525 DALLAS O SO SO 18 \$341,979 105 \$80,112 \$341,979 105 \$80,112 \$342,605 DEKIT O SO 48 \$156,674 126 \$11,044 \$329 \$190,782 \$110,022 \$100,022 \$100,023 \$100,772 \$110,023 \$100,772 \$110,023 \$100,772 \$110,023 \$100,772 \$110,023 \$100,772 \$110,023 \$100,772 \$110,023 \$100,772 \$110,023 \$100,772 \$110,023 \$100,772 \$110,023 \$100,772 \$110,023 \$100,772 \$110,023 \$100,772 \$110,023 \$100,772 \$110,023 \$100,772 \$110,023 \$100,073 \$100,073 \$100,073 \$100,073 \$100,073 \$100,073 \$100,073 \$100,073 \$100,073 \$100,073 \$100,073 \$100,073 \$100,073 \$100,073 \$100,073 \$100,073 \$100,073 \$100,073 \$100,073 \$100,073 \$100,073 \$100,073 \$100,073 \$100,073 \$100,073 \$100,073 \$100,073 \$100,073 \$100,073 \$100,073 \$100,073 \$100,073 \$100,073 \$100,073 \$100,073 \$100,073 \$100,073 \$100,073 \$100,073 \$100,073 \$100,073 \$100,073 \$100,073 \$100,073 \$100,073 \$100,073 \$100,073 \$100,073 \$100,073 \$100,073 \$100,073 \$100,073 \$100,073 \$100,073 \$100,073 \$100,073 \$100,073 \$100,073 \$100,073 \$100,073 \$100,073 \$100,073 \$100,073 \$100,073 \$100,073 \$100,073 \$100,073 \$100,073 \$100,073 \$100,073 \$100,073 \$100,073 \$100,073 \$100,073 \$100,073 \$100,073 \$100,073 \$100,073 \$100,073 \$100,073 \$100,073 \$100,073 \$100,073 \$100,073 \$100,073 \$100,073 \$100,073 \$100,073 \$100,073 \$100,073 \$100,073 \$100,073 \$100,073 \$100,073 \$100,073 \$100,07							. ,			_	\$223,016
CHARTON O \$0 138 \$508.485 30 \$17.40 127 \$55.579 57 \$33.97 CHRISTIAN O \$0 30 119 \$429.063 341 \$25.415 1.562 \$793.149 364 \$335.37 CLARK O \$0 50 30 \$121.712 27 \$2.410 150 \$77.471 44 \$25.14 CLAY O \$0 444 \$1,713.420 173 \$96.944 1.985 \$1,444.851 677 \$737.42 CLAY O \$0 444 \$1,713.420 173 \$96.944 1.985 \$1,444.851 677 \$737.42 CLAY O \$0 \$0 444 \$1,713.420 173 \$96.944 1.985 \$1,444.851 677 \$737.42 CLAY O \$0 \$0 226 \$827.346 71 \$4.428 1.022 \$5331.976 267 \$181.75 COOPER O \$0 111 \$432.485 15 \$812 312 \$112.990 62 \$49.16 CRAWFORD O \$0 111 \$432.495 170 \$131.619 900 \$466.397 362 \$331.35.51 DADE O \$0 \$0 25 \$91.046 31 \$2.192 179 \$86.015 53 \$32.73 DALIAS O \$0 \$0 \$25 \$91.046 31 \$2.192 179 \$86.015 53 \$32.73 DALIAS O \$0 \$0 \$8 \$341.979 105 \$63.12 \$179 \$86.015 53 \$32.73 DALIAS O \$0 \$0 \$18 \$57.551 30 \$1.982 307 \$160.712 31 \$14.25 DEKALB O \$0 \$0 \$4 \$217.338 47 \$3.115 375 \$201.902 90 \$66.15 DENT O \$0 \$0 \$48 \$158.674 126 \$111.044 329 \$190.782 116 \$92.96 DOUGLAS O \$0 \$0 48 \$158.674 126 \$111.044 329 \$190.782 116 \$92.96 DOUGLAS O \$0 \$0 \$14 \$434.860 16 \$1.381 211 \$85.723 93 \$27.70 DOUGLAS O \$0 \$0 \$0 \$14 \$434.860 16 \$1.381 211 \$85.723 93 \$57.90 GRENDY O \$0 \$0 \$0 \$14 \$434.860 16 \$1.381 211 \$85.723 93 \$57.90 GRENDY O \$0 \$0 \$0 \$14 \$434.860 16 \$1.381 211 \$85.723 93 \$77.90 GRENDY O \$0 \$0 \$0 \$14 \$434.860 16 \$1.381 211 \$85.723 93 \$67.90 GRENDY O \$0 \$0 \$0 \$14 \$434.860 16 \$1.381 211 \$85.723 93 \$67.90 GRENDY O \$0 \$0 \$0 \$14,94.84,968 36 \$2.297 446 \$27.2644 96 \$84.54.54 HENRY O \$0 \$0 \$0 \$10.66 \$3.942.571 1.190 \$88.741 1.801 \$80.792 1.1304 \$71.94 HENRY O \$0 \$0 \$0 \$10.8380.760 39 \$12.5681 88 \$497 108 \$42.662 27 \$18.94 HOWARD O \$0 \$0 \$1.95 \$1.800.10 487 \$38.811 4.821 \$2.734.982 901 \$72.822 HOWELL O \$0 \$0 \$1.95 \$1.96.901 \$3.800 \$1.96 \$3.90.902 \$3.93.903 \$1.579.30 JOHNELL O \$0 \$0 \$1.95 \$1.96.901 \$1.90 \$83.901 \$1.90 \$84.900 \$3.90.902 \$3.90.902 \$3.900 \$3.9000 \$3.9000 \$3.9000 \$3.9000 \$3.9000 \$3.9000 \$3.9000 \$3.9000 \$3.9000 \$3.9000 \$3.9000 \$3.9000 \$3.9000 \$3.9000 \$3.9000 \$3.9000 \$3.9000 \$3.9000 \$3.9000 \$3.9000 \$3.9000 \$3.9000 \$3.9000 \$3.9000				399	\$1,452,464	55	\$2,530	949	\$673,994	264	\$289,210
CHRISTIAN O \$0 119 \$429,063 341 \$25,415 1,562 \$793,149 364 \$335,37 CLARK O \$0 30 30 \$121,712 27 \$2,410 150 \$77,471 44 \$25,14 \$25,14 \$25,14 \$25,14 \$25,14 \$25,14 \$25,14 \$25,14 \$25,14 \$25,14 \$25,14 \$25,14 \$25,14 \$25,14 \$25,14 \$25,14 \$25,14 \$25,14 \$25,14 \$25,14 \$25,14 \$25,14 \$25,14 \$25,14 \$25,14 \$25,14 \$25,14 \$25,14 \$25,14 \$25,14 \$25,14 \$25,14 \$25,14 \$25,14 \$25,14 \$25,14 \$25,14 \$25,14 \$25,14 \$25,14 \$25,14 \$25,14 \$25,14 \$25,14 \$25,14 \$25,14 \$25,14 \$25,14 \$25,14 \$25,14 \$25,14 \$25,14 \$25,14 \$25,14 \$25,14 \$25,14 \$25,14 \$25,14 \$25,14 \$25,14 \$25,14 \$25,14 \$25,14 \$25,14 \$25,14 \$25,14 \$25,14 \$25,14 \$25,14 \$25,14 \$25,14 \$25,14 \$25,14 \$25,14 \$25,14 \$25,14 \$25,14 \$25,14 \$25,14 \$25,14 \$25,14 \$25,14 \$25,14 \$25,14 \$25,14 \$25,14 \$25,14 \$25,14 \$25,14 \$25,14 \$25,14 \$25,14 \$25,14 \$25,14 \$25,14 \$25,14 \$25,14 \$25,14 \$25,14 \$25,14 \$25,14 \$25,14 \$25,14 \$25,14 \$25,14 \$25,14 \$25,14 \$25,14 \$25,14 \$25,14 \$25,14 \$25,14 \$25,14 \$25,14 \$25,14 \$25,14 \$25,14 \$25,14 \$25,14 \$25,14 \$25,14 \$25,14 \$25,14 \$25,14 \$25,14 \$25,14 \$25,14 \$25,14 \$25,14 \$25,14 \$25,14 \$25,14 \$25,14 \$25,14 \$25,14 \$25,14 \$25,14 \$25,14 \$25,14 \$25,14 \$25,14 \$25,14 \$25,14 \$25,14 \$25,14 \$25,14 \$25,14 \$25,14 \$25,14 \$25,14 \$25,14 \$25,14 \$25,14 \$25,14 \$25,14 \$25,14 \$25,14 \$25,14 \$25,14 \$25,14 \$25,14 \$25,14 \$25,14 \$25,14 \$25,14 \$25,14 \$25,14 \$25,14 \$25,14 \$25,14 \$25,14 \$25,14 \$25,14 \$25,14 \$25,14 \$25,14 \$25,14 \$25,14 \$25,14 \$25,14 \$25,14 \$25,14 \$25,14 \$25,14 \$25,14 \$25,14 \$25,14 \$25,14 \$25,14 \$25,14 \$25,14 \$25,14 \$25,14 \$25,14 \$25,14 \$25,14 \$25,14 \$25,14 \$25,14 \$25,14 \$25,14 \$25,14 \$25,14 \$25,14 \$25,14 \$25,14 \$25,14 \$25,14 \$25,14 \$25,14 \$25,14 \$25,14 \$25,14 \$25,14 \$25,14 \$25,14 \$25,14 \$25,14 \$25,14 \$25,14 \$25,14 \$25,14 \$25,14 \$25,14 \$25,14 \$25,14 \$25,14 \$25,14 \$25,14 \$25,14 \$25,14 \$25,14 \$25,14 \$25,14 \$25,14 \$25,14 \$25,14 \$25,14 \$25,14 \$25,14 \$25,14 \$25,14 \$25,14 \$25,14 \$25,14 \$25,14 \$25,14 \$25,14 \$25,14 \$25,14 \$25,14 \$25,14 \$25,14 \$25,14 \$25,14 \$25,14 \$25,14 \$25,14 \$25,14 \$25,14 \$25,14 \$25,14 \$25,14 \$25,14 \$25,14 \$25,14 \$25,14 \$25,14 \$25,14 \$25,14 \$25,14 \$25,14 \$25,14 \$25,14 \$25,14 \$		_									\$124,190
CLARK O SO SO SO S121,712 Z7 S2,410 S50 S77,471 44 S25,14 CLAY O SO 444 S1,713,420 173 S8,694 1,986 S1,444,851 677 S737,472 COLE O SO SO SO SO SO SO SO SO SO	CHARITON	_									\$53,975
CLAY 0 \$0 \$44 \$1,713,420 173 \$9,894 1,985 \$1,444,851 677 \$737,42 CLINTON 0 \$0 \$0 116 \$458,461 57 \$4,158 486 \$224,293 67 \$332,4 CODE 0 \$0 \$0 226 \$827,346 71 \$4,428 1,022 \$531,976 267 \$181,76 CODER 0 \$0 \$0 111 \$432,485 15 \$812 312 \$112,950 62 \$491,1 COOPER 0 \$0 \$111 \$432,485 15 \$812 312 \$112,950 62 \$491,1 COOPER 0 \$0 \$0 111 \$432,485 15 \$812 312 \$112,950 62 \$491,1 COOPER 0 \$0 \$0 112 \$429,701 170 \$13,161 900 \$466,367 362 \$331,55 DADE 0 \$0 \$0 \$25 \$91,046 31 \$2,192 179 \$86,015 53 \$32,73 DALLAS 0 \$0 \$0 98 \$341,979 105 \$6,312 530 \$275,046 171 \$149,0 DALLAS 0 \$0 \$0 98 \$341,979 105 \$6,312 530 \$275,046 171 \$149,0 DAVIESS 0 \$0 \$0 18 \$57,551 30 \$1,982 307 \$160,712 31 \$14,25 DEKALB 0 \$0 \$0 64 \$217,338 47 \$3,115 375 \$201,902 90 \$66.15 DENT 0 \$0 \$0 70 \$267,952 100 \$7,421 667 \$366,427 340 \$342,65 DENT 0 \$0 \$0 \$48 \$156,674 126 \$11,044 329 \$190,762 116 \$82,95 DUNKLIN 0 \$0 \$21 \$1,080,194 336 \$22,970 1,929 \$1,120,232 1,304 \$13,04,88 GASCONADE 0 \$434,2375 \$12,56,890 107 \$5,406 1,363 \$62,9759 116 \$82,95 GENTRY 0 \$0 \$0 \$14 \$434,860 107 \$5,406 1,363 \$62,9759 1425 \$315,075 GENTRY 0 \$0 \$0 \$182,352 31 \$1,849 235 \$134,385 14 \$10,44 GREENE 0 \$0 \$0 \$10 \$14 \$434,860 16 \$1,381 211 \$85,723 33 \$67,97 GENTRY 0 \$0 \$0 \$182,352 31 \$1,849 235 \$134,385 14 \$10,44 GREENE 0 \$0 \$0 \$10,065 \$3,942,571 1,190 \$88,794 7,493 \$3,891,727 1,659 \$1,579,33 GRINDY 0 \$0 \$0 \$33 \$12,5681 8 \$49,746 \$36,979 460 \$272,644 96 \$64,54 HARRISON 0 \$0 \$0 \$33 \$12,5681 8 \$49,746 \$38,997 7,749 \$3,989,777 1,659 \$3,793,50 GRINDY 0 \$0 \$0 \$33 \$12,5681 8 \$49,77 \$3,891,777 1,659 \$3,793,50 GRINDY 0 \$0 \$0 \$33 \$12,5681 8 \$49,77 \$3,891,77 1,659 \$3,793,50 GRINDY 0 \$0 \$0 \$33 \$12,5681 8 \$49,77 \$3,891,77 1,659 \$3,793,50 GRINDY 0 \$0 \$0 \$33 \$12,5681 8 \$49,70 \$3,891,777 \$1,659 \$3,793,50 GRINDY 0 \$0 \$0 \$33 \$12,5681 8 \$49,70 \$3,891,777 \$1,659 \$3,793,50 GRINDY 0 \$0 \$0 \$33 \$12,5681 8 \$49,70 \$3,891,777 \$1,659 \$3,793,50 GRINDY 0 \$0 \$0 \$33 \$12,5681 8 \$49,70 \$3,891,777 \$1,659 \$3,793,50 \$3,993,777 \$1,659 \$3,793,50 \$3,993,777 \$1,659 \$3,993,993,993 \$1,0									+, -		\$335,376
CLINTON 0 \$0 \$116 \$458,461 57 \$4,158 486 \$224,293 67 \$63,24 COLE 0 \$0 \$0 226 \$827,346 71 \$4,428 1,022 \$531,976 267 \$181,756 COOPER 0 \$0 \$0 111 \$432,485 15 \$812 312 312,950 62 \$49,16 CRAWFORD 0 \$0 \$111 \$429,701 170 \$13,161 900 \$466,367 362 \$313,55 DADE 0 \$0 \$0 \$112 \$429,701 170 \$13,161 900 \$466,367 362 \$313,55 DADE 0 \$0 \$0 \$0 \$12 \$429,701 170 \$13,161 900 \$466,367 362 \$313,55 DADE 0 \$0 \$0 \$0 \$96 \$341,979 105 \$63,312 530 \$275,046 171 \$149,04 DAVIESS 0 \$0 \$0 \$18 \$57,551 30 \$1,982 307 \$160,712 31 \$142,25 DEKALB 0 \$0 \$0 \$0 \$18 \$57,551 30 \$1,982 307 \$160,712 31 \$142,25 DEKALB 0 \$0 \$0 \$0 \$48 \$57,551 30 \$1,982 307 \$160,712 31 \$142,25 DEKALB 0 \$0 \$0 \$0 \$48 \$158,674 126 \$11,044 329 \$190,782 116 \$82,940 DUNKLIN 0 \$0 \$0 \$0 \$48 \$158,674 126 \$11,044 329 \$190,782 116 \$82,94 DUNKLIN 0 \$0 \$0 \$21 \$1,080,194 336 \$22,700 1,929 \$1,120,232 1,304 \$1,304,85 PRANKLIN 6 \$342 375 \$1,256,890 107 \$5,5406 1,363 \$62,759 425 \$334,86 \$64,800,800 \$0 \$14 \$434,850 16 \$1,381 211 \$86,723 93 \$67,99 \$67,910 \$14 \$434,850 16 \$1,381 211 \$86,723 93 \$67,99 \$1,000,800,800 \$0 \$0 \$14 \$434,850 16 \$1,381 211 \$86,723 93 \$67,99 \$1,000,800,800 \$0 \$0 \$0 \$0 \$0 \$0 \$0 \$0 \$0 \$0 \$0 \$0 \$											\$25,140
COLE O SO SO 226 S827,346 71 S44,428 1,022 S531,976 267 S181,76 COOPER O SO 111 S432,485 15 S812 312 S112,950 62 S49,16 CRAWFORD O SO 112 S429,701 170 S13,161 900 S466,367 362 S332,53 DALLAS O SO SO SS S341,979 105 S6,312 S275,046 171 S44,828 DALLAS O SO SS SS SS DALLAS O SO SS SS SS SS DALLAS O SO SS SS SS SS DALLAS O SO SS SS SS SS DALLAS O SS SS SS SS DALLAS O SS SS SS SS DENT O SS SS SS SS DUNKLIN O SS SS SS SS SS SS SS SS SS								,			\$737,420
COOPER 0 \$0 111 \$432,485 15 \$812 312 \$112,950 62 \$49,16 CRAWFORD 0 \$0 112 \$429,701 170 \$13,161 90 \$466,367 362 \$313,55 DADE 0 \$0 \$25 \$91,046 31 \$2,192 179 \$86,015 \$33 \$3237 DALIAS 0 \$0 \$0 98 \$341,979 105 \$6,312 530 \$275,046 171 \$149,04 DAVIESS 0 \$0 18 \$57,551 30 \$1,982 307 \$160,712 31 \$14,22 DEKALB 0 \$0 64 \$2217,338 47 \$3,115 375 \$201,902 90 \$56,11 DENT 0 \$0 70 \$267,952 100 \$7,421 687 \$366,427 340 \$342,67 DUJNKLIN 0 \$0 \$0 48 \$158,674 126 \$11											\$63,241
CRAWFORD 0 \$0 \$112 \$429,701 \$170 \$13,161 900 \$466,367 362 \$313,53 DADE 0 \$0 25 \$91,046 31 \$2,192 179 \$86,015 53 \$32,75 DALLAS 0 \$0 \$98 \$341,979 105 \$6,312 \$30 \$275,046 171 \$149,00 DAVIESS 0 \$0 \$18 \$57,551 30 \$1,982 307 \$160,712 31 \$14,23 DEKALB 0 \$0 64 \$217,338 47 \$3,115 375 \$201,902 90 \$66,15 DENT 0 \$0 70 \$286,792 100 \$7,421 687 \$366,427 340 \$342,61 DUNKLIN 0 \$0 291 \$1,080,194 336 \$22,970 \$1,929 \$1,120,232 1,104 \$32,82 \$30 \$362,759 425 \$351,82 \$366,50 \$30 \$36,82,759 \$425											\$181,785
DADE 0 \$0 25 \$91,046 31 \$2,192 179 \$86,015 53 \$32,73 DALLAS 0 \$0 98 \$341,979 105 \$6,312 530 \$275,046 171 \$149,04 DAVIESS 0 \$0 18 \$57,551 30 \$1,982 307 \$160,712 31 \$142,22 DEKALB 0 \$0 64 \$217,338 47 \$3,115 375 \$201,902 90 \$66,15 DENT 0 \$0 70 \$267,952 100 \$7,421 687 \$366,427 340 \$342,67 DOUGLAS 0 \$0 48 \$158,674 126 \$11,044 329 \$190,782 116 \$92,96 DUNKLIN 0 \$0 291 \$1,080,194 336 \$22,970 1,929 \$1,120,232 1,304 \$1,304,88 FRANKLIN 6 \$342 375 \$1,266,890 107 \$5,406		_					·				\$49,162
DALLAS 0 \$0 98 \$341,979 105 \$6,312 530 \$275,046 171 \$149,04 DAVIESS 0 \$0 18 \$57,551 30 \$1,982 307 \$160,712 31 \$14,225 DEKALB 0 \$0 64 \$217,338 47 \$3,115 375 \$201,902 90 \$66,11 DENT 0 \$0 70 \$267,952 100 \$7,421 687 \$366,427 340 \$342,67 DOUGLAS 0 \$0 48 \$158,674 126 \$11,044 329 \$190,782 116 \$22,970 DUNKLIN 0 \$0 291 \$1,080,194 336 \$22,970 1,929 \$11,20,232 1,304,881 \$31,804,882 \$36,829,759 425 \$351,886 \$362,9359 425 \$351,886 \$362,9359 425 \$351,886 \$362,9359 425 \$351,886 \$362,9359 425 \$351,886 \$362,9359 425 \$351,886 <td></td> <td>_</td> <td>·</td> <td></td> <td></td> <td></td> <td></td> <td></td> <td></td> <td></td> <td>\$313,536</td>		_	·								\$313,536
DAVIESS 0 \$0 \$18 \$57,551 30 \$1,982 307 \$160,712 31 \$14,23 DEKALB 0 \$0 64 \$217,338 47 \$3,115 375 \$201,902 90 \$56,15 DENT 0 \$0 70 \$267,952 100 \$7,421 687 \$366,427 340 \$342,67 DOUGLAS 0 \$0 48 \$158,674 126 \$11,044 329 \$190,782 116 \$92,290 DUNKLIN 0 \$0 291 \$1,080,194 336 \$22,970 1,929 \$1,120,232 1,304 \$1,304,88 FRANKLIN 6 \$342 375 \$1,266,890 107 \$5,406 1,363 \$629,759 425 \$361,88 GASCONADE 0 \$0 114 \$434,860 16 \$1,381 211 \$85,723 93 \$67,97 GERINTY 0 \$0 50 \$182,352 31 \$1,849											
DEKALB 0 \$0 64 \$217,338 47 \$3,115 375 \$201,902 90 \$56,15 DENT 0 \$0 70 \$267,952 100 \$7,421 687 \$366,427 340 \$342,67 DOUGLAS 0 \$0 48 \$158,674 126 \$11,044 329 \$190,782 116 \$92,96 DUNKLIN 0 \$0 291 \$1,080,194 336 \$22,970 1,929 \$1,120,232 1,304 \$13,04 \$1,304 \$1,304 \$1,304 \$1,304 \$1,304 \$1,304 \$1,304 \$1,304 \$1,304 \$1,304 \$1,304 \$1,304 \$1,304 \$1,304 \$1,304 \$1,304 \$1,304 \$1,304 \$1,304 \$1,304 \$1,304 \$1,304 \$1,304 \$1,304 \$1,304 \$1,304 \$1,304 \$1,304 \$1,304 \$1,304 \$1,304 \$1,304 \$1,304 \$1,304 \$1,304 \$1,304 \$1,304 \$1,304 \$1,304 \$1,304 \$1,304											
DENT 0 \$0 70 \$267,952 100 \$7,421 687 \$366,427 340 \$342,67 DOUGLAS 0 \$0 48 \$158,674 126 \$11,044 329 \$190,782 116 \$92,95 DUNKLIN 0 \$0 291 \$1,080,194 336 \$22,970 1,929 \$1,120,232 1,304 \$1,304,85 FRANKLIN 6 \$342 375 \$1,256,890 107 \$5,406 1,363 \$629,759 425 \$351,85 GASCONADE 0 \$0 114 \$434,850 16 \$1,381 211 \$85,723 93 \$67,97 GENTRY 0 \$0 50 \$182,352 31 \$1,849 235 \$134,385 14 \$10,45 GENDAY 0 \$0 \$0 \$10,66 \$3,942,571 \$1,190 \$88,794 7,493 \$3,891,727 \$1,659,30 GRUNDY 0 \$0 \$0 \$22,99,559 49 <											. ,
DOUGLAS 0 \$0 48 \$158,674 126 \$11,044 329 \$190,782 116 \$92,96 DUNKLIN 0 \$0 291 \$1,080,194 336 \$22,970 1,929 \$1,120,232 1,304 \$1,304,88 FRANKLIN 6 \$342 375 \$1,256,890 107 \$5,406 1,363 \$629,759 425 \$351,88 GASCONADE 0 \$0 \$114 \$434,880 \$16 \$1,381 211 \$85,723 33 \$67,97 GENTRY 0 \$0 \$10,665 \$3,942,571 \$1,190 \$88,794 7,493 \$3,891,727 \$1,659 \$1,579,30 GRUNDY 0 \$0 \$0 \$2299,559 \$49 \$3,397 \$460 \$272,644 \$6 \$64,579,30 GRUNDY 0 \$0 \$0 \$29,559 \$49 \$3,397 \$460 \$272,644 \$6 \$64,584,56 HENRY 0 \$0 \$0 \$23,866 \$34									+ - ,		
DUNKLIN 0 \$0 291 \$1,080,194 336 \$22,970 1,929 \$1,120,232 1,304 \$1,304,886 FRANKLIN 6 \$342 375 \$1,256,890 107 \$5,406 1,363 \$629,759 425 \$351,856 GASCONADE 0 \$0 \$14 \$434,850 16 \$1,381 211 \$85,723 93 \$67,97 GENTRY 0 \$0 50 \$182,352 31 \$1,849 235 \$134,385 14 \$10,458 GREENE 0 \$0 \$10,665 \$3,942,571 \$1,190 \$88,794 7,493 \$3,891,727 \$1,669 \$16,579,30 GRUNDY 0 \$0 82 \$299,559 49 \$3,397 460 \$272,644 96 \$64,54 HARRISON 0 \$0 60 \$210,466 39 \$2,974 416 \$18,8634 61 \$39,86 HENRY 0 \$0 38 \$344,9468 36			·							1	
FRANKLIN 6 \$342 375 \$1,256,890 107 \$5,406 1,363 \$629,759 425 \$351,855 GASCONADE 0 \$0 114 \$434,850 16 \$1,381 211 \$85,723 93 \$67,97 GENTRY 0 \$0 50 \$182,352 31 \$1,849 235 \$134,385 14 \$10,45 GREENE 0 \$0 \$1,065 \$3,942,571 1,190 \$88,794 7,493 \$3,891,727 1,659 \$1,579,30 GRUNDY 0 \$0 82 \$299,559 49 \$3,397 460 \$272,644 96 \$64,54 HARRISON 0 \$0 60 \$210,466 39 \$2,974 416 \$188,634 61 \$39,866 HENRY 0 \$0 38 \$149,468 36 \$2,548 294 \$122,480 82 \$70,95 HOWARD 0 \$0 \$3 \$145,648 36 \$2,548											
GASCONADE 0 \$0 114 \$434,850 16 \$1,381 211 \$85,723 93 \$67,97 GENTRY 0 \$0 50 \$182,352 31 \$1,849 235 \$134,385 14 \$10,45 GREENE 0 \$0 1,066 \$3,342,571 1,190 \$88,794 7,493 \$3,891,727 1,659 \$1,579,30 GRUNDY 0 \$0 82 \$299,559 49 \$3,397 460 \$272,644 96 \$64,54 HARRISON 0 \$0 60 \$210,466 39 \$2,974 416 \$188,634 61 \$39,86 HENRY 0 \$0 108 \$380,766 34 \$2,203 627 \$343,195 264 \$208,56 HICKORY 0 \$0 38 \$149,468 36 \$2,548 294 \$122,480 82 \$70,95 HOUT 0 \$0 39 \$125,681 8 \$497 108 <td></td> <td>_</td> <td></td> <td></td> <td></td> <td></td> <td>* /</td> <td></td> <td></td> <td></td> <td></td>		_					* /				
GENTRY 0 \$0 \$0 \$50 \$182,352 31 \$1,849 235 \$134,385 14 \$10,49 GREENE 0 \$0 \$0 \$1,065 \$3,942,571 1,190 \$88,794 7,493 \$3,891,727 1,659 \$1,579,30 GRUNDY 0 \$0 \$0 \$2 \$299,559 49 \$3,397 460 \$272,644 96 \$64,54 HARRISON 0 \$0 \$0 \$0 \$210,466 39 \$2,274 416 \$188,634 61 \$39,860 HENRY 0 \$0 \$0 \$108 \$380,766 34 \$2,203 627 \$343,195 264 \$208,550 HICKORY 0 \$0 \$0 \$38 \$149,468 36 \$2,548 294 \$122,480 82 \$70,95 HICKORY 0 \$0 \$0 \$39 \$125,681 8 \$497 108 \$42,662 27 \$18,95 HOUT 0 \$0 \$0 \$31 \$1,212,427 217 \$16,114 1,801 \$607,922 453 \$322,20 HOWELL 0 \$0 \$0 \$13 \$1,212,427 217 \$16,114 1,801 \$607,922 453 \$322,20 JACKSON 2 \$53 \$2,679 \$10,886,201 538 \$31,400 12,320 \$9,329,579 5,364 \$7,337,35 JASPER 5 \$53 323 \$1,197,402 487 \$36,811 4,821 \$2,734,962 901 \$728,23 JEFFERSON 2 \$8 \$1,271 832 \$3,128,932 161 \$8,484 2,303 \$939,934 1,068 \$905,07 JOHNSON 0 \$0 \$13 \$39,646 13 \$792 93 \$36,543 62 \$29,50 LACLEDE 0 \$0 \$0 \$177 \$644,716 40 \$3,060 446 \$310,823 161 \$164,82 LAWRENCE 0 \$0 \$0 \$136 \$554,491 198 \$14,800 1,164 \$632,123 271 \$257,18 LEWIS 0 \$0 \$0 \$92 \$354,616 42 \$2,337 161 \$10,6519 38 \$26,15						-					. ,
GREENE 0 \$0 1,065 \$3,942,571 1,190 \$88,794 7,493 \$3,891,727 1,659 \$1,579,30 GRUNDY 0 \$0 82 \$299,559 49 \$3,397 460 \$272,644 96 \$64,54 HARRISON 0 \$0 60 \$210,466 39 \$2,974 416 \$188,634 61 \$39,86 HENRY 0 \$0 108 \$380,766 34 \$2,203 627 \$343,195 264 \$208,56 HICKORY 0 \$0 38 \$149,468 36 \$2,548 294 \$122,480 82 \$70,92 HOLT 0 \$0 39 \$125,681 8 \$497 108 \$42,662 27 \$18,95 HOWARD 0 \$0 52 \$187,997 26 \$1,420 212 \$93,926 57 \$36,88 HOWELL 0 \$0 313 \$1,21,427 217 \$16,114 1,801 <td></td> <td>ŭ</td> <td></td> <td></td> <td></td> <td></td> <td></td> <td></td> <td></td> <td></td> <td></td>		ŭ									
GRUNDY 0 \$0 \$2 \$299,559 49 \$3,397 460 \$272,644 96 \$64,54 HARRISON 0 \$0 60 \$210,466 39 \$2,974 416 \$188,634 61 \$39,86 HENRY 0 \$0 108 \$380,766 34 \$2,203 627 \$343,195 264 \$208,56 HICKORY 0 \$0 38 \$149,468 36 \$2,548 294 \$122,480 82 \$70,95 HOUT 0 \$0 39 \$125,681 8 \$497 108 \$42,662 27 \$18,95 HOWARD 0 \$0 \$0 \$2 \$187,997 26 \$1,420 212 \$93,926 57 \$36,88 HOWELL 0 \$0 \$13 \$1,212,427 217 \$16,114 1,801 \$607,922 453 \$322,20 IRON 0 \$0 \$151 \$578,136 \$113 \$8,290		_									
HARRISON 0 \$0 60 \$210,466 39 \$2,974 416 \$188,634 61 \$39,866 HENRY 0 \$0 108 \$380,766 34 \$2,203 627 \$343,195 264 \$208,566 HICKORY 0 \$0 38 \$149,468 36 \$2,548 294 \$122,480 82 \$70,956 HOLT 0 \$0 39 \$125,681 8 \$497 108 \$42,662 27 \$18,956 HOWARD 0 \$0 52 \$187,997 26 \$1,420 212 \$93,926 57 \$36,88 HOWELL 0 \$0 313 \$1,212,427 217 \$16,114 1,801 \$607,922 453 \$322,20 IRON 0 \$0 \$151 \$578,136 \$113 \$8,290 \$516 \$366,032 329 \$334,70 JACKSON 2 \$53 \$2,679 \$10,886,201 538 \$31,400 \$2											
HENRY 0 \$ 0 \$ 108 \$380,766 34 \$2,203 627 \$343,195 264 \$208,566											
HICKORY 0 \$0 38 \$149,468 36 \$2,548 294 \$122,480 82 \$70,956 HOLT 0 \$0 39 \$125,681 8 \$497 108 \$42,662 27 \$18,956 HOWARD 0 \$0 52 \$187,997 26 \$1,420 212 \$93,926 57 \$36,856 HOWELL 0 \$0 313 \$1,212,427 217 \$16,114 1,801 \$607,922 453 \$322,20 IRON 0 \$0 151 \$578,136 113 \$8,290 516 \$366,032 329 \$334,70 JACKSON 2 \$53 2,679 \$10,886,201 538 \$31,400 \$12,320 \$9,329,579 5,364 \$7,337,93 JASPER 5 \$53 323 \$1,197,402 487 \$36,811 4,821 \$2,734,962 901 \$728,23 JEFFERSON 28 \$1,271 832 \$3,128,932 161 <td< td=""><td></td><td></td><td></td><td></td><td></td><td></td><td></td><td></td><td></td><td></td><td></td></td<>											
HOLT 0 \$0 39 \$125,681 8 \$497 108 \$42,662 27 \$18,985 HOWARD 0 \$0 52 \$187,997 26 \$1,420 212 \$93,926 57 \$36,895 HOWELL 0 \$0 313 \$1,212,427 217 \$16,114 1,801 \$607,922 453 \$322,20 IRON 0 \$0 151 \$578,136 113 \$8,290 516 \$366,032 329 \$334,70 JACKSON 2 \$53 2,679 \$10,886,201 538 \$31,400 12,320 \$9,329,579 5,364 \$7,337,93 JASPER 5 \$53 323 \$1,197,402 487 \$36,811 4,821 \$2,734,962 901 \$728,23 JEFFERSON 28 \$1,271 832 \$3,128,932 161 \$8,484 2,303 \$939,934 1,068 \$905,07 JOHNSON 0 \$0 146 \$550,335 42											
HOWARD 0 \$0 \$2 \$187,997 26 \$1,420 212 \$93,926 57 \$36,88 HOWELL 0 \$0 313 \$1,212,427 217 \$16,114 1,801 \$607,922 453 \$322,20 IRON 0 \$0 151 \$578,136 113 \$8,290 516 \$366,032 329 \$334,70 JACKSON 2 \$53 2,679 \$10,886,201 538 \$31,400 12,320 \$9,329,579 5,364 \$7,337,93 JASPER 5 \$53 323 \$1,197,402 487 \$36,811 4,821 \$2,734,962 901 \$728,23 JEFFERSON 28 \$1,271 832 \$3,128,932 161 \$8,484 2,303 \$939,934 1,068 \$905,07 JOHNSON 0 \$0 146 \$550,335 42 \$3,081 624 \$355,732 167 \$176,63 KNOX 0 \$0 13 \$39,646 13											
HOWELL 0 \$0 313 \$1,212,427 217 \$16,114 1,801 \$607,922 453 \$322,20 IRON 0 \$0 151 \$578,136 113 \$8,290 516 \$366,032 329 \$334,70 JACKSON 2 \$53 2,679 \$10,886,201 538 \$31,400 12,320 \$9,329,579 5,364 \$7,337,93 JASPER 5 \$53 323 \$1,197,402 487 \$36,811 4,821 \$2,734,962 901 \$728,23 JEFFERSON 28 \$1,271 832 \$3,128,932 161 \$8,484 2,303 \$939,934 1,068 \$905,07 JOHNSON 0 \$0 146 \$550,335 42 \$3,081 624 \$355,732 167 \$176,63 KNOX 0 \$0 13 \$39,646 13 \$792 93 \$36,543 62 \$29,50 LACLEDE 0 \$0 129 \$472,498 94											
IRON 0 \$0 151 \$578,136 113 \$8,290 516 \$366,032 329 \$334,70 JACKSON 2 \$53 2,679 \$10,886,201 538 \$31,400 12,320 \$9,329,579 5,364 \$7,337,93 JASPER 5 \$53 323 \$1,197,402 487 \$36,811 4,821 \$2,734,962 901 \$728,23 JEFFERSON 28 \$1,271 832 \$3,128,932 161 \$8,484 2,303 \$939,934 1,068 \$905,07 JOHNSON 0 \$0 146 \$550,335 42 \$3,081 624 \$355,732 167 \$176,63 KNOX 0 \$0 13 \$39,646 13 \$792 93 \$36,543 62 \$29,50 LACLEDE 0 \$0 129 \$472,498 94 \$6,076 750 \$379,783 292 \$176,04 LAFAYETTE 0 \$0 177 \$644,716 40											
JACKSON 2 \$53 2,679 \$10,886,201 538 \$31,400 12,320 \$9,329,579 5,364 \$7,337,93 JASPER 5 \$53 323 \$1,197,402 487 \$36,811 4,821 \$2,734,962 901 \$728,23 JEFFERSON 28 \$1,271 832 \$3,128,932 161 \$8,484 2,303 \$939,934 1,068 \$905,07 JOHNSON 0 \$0 146 \$550,335 42 \$3,081 624 \$355,732 167 \$176,63 KNOX 0 \$0 13 \$39,646 13 \$792 93 \$36,543 62 \$29,50 LACLEDE 0 \$0 129 \$472,498 94 \$6,076 750 \$379,783 292 \$176,04 LAFAYETTE 0 \$0 177 \$644,716 40 \$3,060 446 \$310,823 161 \$164,82 LAWRENCE 0 \$0 136 \$554,491 198								·			
JASPER 5 \$53 323 \$1,197,402 487 \$36,811 4,821 \$2,734,962 901 \$728,23 JEFFERSON 28 \$1,271 832 \$3,128,932 161 \$8,484 2,303 \$939,934 1,068 \$905,07 JOHNSON 0 \$0 146 \$550,335 42 \$3,081 624 \$355,732 167 \$176,63 KNOX 0 \$0 13 \$39,646 13 \$792 93 \$36,543 62 \$29,50 LACLEDE 0 \$0 129 \$472,498 94 \$6,076 750 \$379,783 292 \$176,04 LAFAYETTE 0 \$0 177 \$644,716 40 \$3,060 446 \$310,823 161 \$164,82 LAWRENCE 0 \$0 136 \$554,491 198 \$14,800 1,164 \$632,123 271 \$257,18 LEWIS 0 \$0 92 \$354,616 42 \$2,337 </td <td></td>											
JEFFERSON 28 \$1,271 832 \$3,128,932 161 \$8,484 2,303 \$939,934 1,068 \$905,07 JOHNSON 0 \$0 146 \$550,335 42 \$3,081 624 \$355,732 167 \$176,63 KNOX 0 \$0 13 \$39,646 13 \$792 93 \$36,543 62 \$29,50 LACLEDE 0 \$0 129 \$472,498 94 \$6,076 750 \$379,783 292 \$176,04 LAFAYETTE 0 \$0 177 \$644,716 40 \$3,060 446 \$310,823 161 \$164,82 LAWRENCE 0 \$0 136 \$554,491 198 \$14,800 1,164 \$632,123 271 \$257,18 LEWIS 0 \$0 92 \$354,616 42 \$2,337 161 \$106,519 38 \$26,15				1				·			
JOHNSON 0 \$0 146 \$550,335 42 \$3,081 624 \$355,732 167 \$176,63 KNOX 0 \$0 13 \$39,646 13 \$792 93 \$36,543 62 \$29,50 LACLEDE 0 \$0 129 \$472,498 94 \$6,076 750 \$379,783 292 \$176,04 LAFAYETTE 0 \$0 177 \$644,716 40 \$3,060 446 \$310,823 161 \$164,82 LAWRENCE 0 \$0 136 \$554,491 198 \$14,800 1,164 \$632,123 271 \$257,18 LEWIS 0 \$0 92 \$354,616 42 \$2,337 161 \$106,519 38 \$26,15											\$905,074
KNOX 0 \$0 13 \$39,646 13 \$792 93 \$36,543 62 \$29,50 LACLEDE 0 \$0 129 \$472,498 94 \$6,076 750 \$379,783 292 \$176,04 LAFAYETTE 0 \$0 177 \$644,716 40 \$3,060 446 \$310,823 161 \$164,82 LAWRENCE 0 \$0 136 \$554,491 198 \$14,800 1,164 \$632,123 271 \$257,18 LEWIS 0 \$0 92 \$354,616 42 \$2,337 161 \$106,519 38 \$26,15								·			
LACLEDE 0 \$0 129 \$472,498 94 \$6,076 750 \$379,783 292 \$176,04 LAFAYETTE 0 \$0 177 \$644,716 40 \$3,060 446 \$310,823 161 \$164,82 LAWRENCE 0 \$0 136 \$554,491 198 \$14,800 1,164 \$632,123 271 \$257,18 LEWIS 0 \$0 92 \$354,616 42 \$2,337 161 \$106,519 38 \$26,15											\$29,507
LAFAYETTE 0 \$0 177 \$644,716 40 \$3,060 446 \$310,823 161 \$164,82 LAWRENCE 0 \$0 136 \$554,491 198 \$14,800 1,164 \$632,123 271 \$257,18 LEWIS 0 \$0 92 \$354,616 42 \$2,337 161 \$106,519 38 \$26,15											\$176,047
LAWRENCE 0 \$0 136 \$554,491 198 \$14,800 1,164 \$632,123 271 \$257,18 LEWIS 0 \$0 92 \$354,616 42 \$2,337 161 \$106,519 38 \$26,15											\$164,828
LEWIS 0 \$0 92 \$354,616 42 \$2,337 161 \$106,519 38 \$26,15											\$257,184
TINGGUN I TH \$2501 2081 \$705 8061 681 \$4 2841 9301 \$398 6961 3301 \$397 96	LINCOLN	11	·		\$705,806		\$4,284				\$287,956

	NURSE	NURSE	NURSING	NURSING	ODTOMETRIC	OPTOMETRIC	OLITBATIENT	OLITBATIENT	DEDSONAL	PERSONAL
		PRACTITIONER		FACILITY	SERVICES	SERVICES	HOSPITAL	HOSPITAL	CARE	CARE
	RECIPIENTS	PAYMENTS	RECIPIENTS	PAYMENTS	RECIPIENTS	PAYMENTS	RECIPIENTS	PAYMENTS	RECIPIENTS	PAYMENTS
LINN	1	\$17	111	\$404,686	26	\$1,170	255	\$142,952	86	\$54,656
LIVINGSTON	0		127	\$671,144	56	\$2,870	557	\$302,809	113	\$62,163
MCDONALD	1	\$8	61	\$237,828	69	\$5,032	743	\$285,237	155	\$145,158
MACON	5		95	\$333,224	29	\$1,271	267	\$183,313	101	\$74,427
MADISON	0		143	\$621,862	35	\$2,044	388	\$144,269	294	\$234,189
MARIES	0	* -	57	\$238,859	7	\$346	137	\$45,869	51	\$35,173
MARION	0	T -	346	\$1,347,943	106	\$5,575	468	\$209,736	356	\$233,850
MERCER	0	·	19	\$71,628	17	\$1,290	70	\$38,621	25	\$12,904
MILLER	0		187	\$746,137	40	\$2,063	501	\$154,897	129	\$74,677
MISSISSIPPI	0		106	\$376,169	111	\$7,504	567	\$335,713	493	\$510,679
MONITEAU	0	* -	67	\$240,959	18	\$1,215	180	\$56,271	39	\$23,869
MONROE	0	* -	34	\$120,507	15	\$898	124	\$104,194	82	\$47,560
MONTGOMERY	1	7	128	\$438,657	23	\$1,105	220	\$61,255	43	\$38,099
MORGAN	0		80	\$304,029	57	\$2,932	421	\$159,022	141	\$76,278
NEW MADRID	0	* -	175	\$630,345	138	\$9,203	745	\$358,544	602	\$610,695
NEWTON	0		242	\$939,129	171	\$12,321	1,820	\$941,101	322	\$285,009
NODAWAY	0	T -	78	\$277,192	30	\$2,142	384	\$186,496	59	\$37,464
OREGON	0	* -	49	\$171,960	63	\$3,951	511	\$146,164	195	\$164,249
OSAGE	0		57	\$214,448	15	\$1,045	129	\$36,991	38	\$24,683
OZARK	0		70	\$247,893	41	\$3,567	272	\$95,820	60	\$47,165
PEMISCOT	0	* -	105	\$381,736	209	\$15,735	1,002	\$422,272	931	\$1,008,241
PERRY	0	* -	100	\$376,731	48	\$2,928	307	\$165,076	134	\$115,115
PETTIS	0	* -	385	\$1,537,522	117	\$7,043	826	\$360,244	418	\$407,633
PHELPS	0	·	187	\$665,905	78	\$4,448	775	\$334,670	343	\$262,069
PIKE	1	\$7	83	\$292,201	35	\$2,578	324	\$117,323	110	\$120,551
PLATTE	0		182	\$763,442	47	\$2,028	493	\$214,354	173	\$158,332
POLK	0	T -	208	\$793,763	77	\$4,190	724	\$209,118	269	\$196,382
PULASKI	0	* -	128	\$472,585	44	\$2,861	486	\$260,874	170	\$139,296
PUTMAN	0	* -	23	\$84,685	17	\$1,153	152	\$76,285	47	\$29,642
RALLS	0		52	\$194,760	17	\$1,314	87	\$62,816	55	\$37,546
RANDOLPH	3		231	\$907,260	67	\$4,131	666	\$483,517	292	\$224,906
RAY	0	* -	135	\$517,565	24	\$1,674	332	\$191,897	93	\$83,862
REYNOLDS	0	T -	27	\$89,601	72	\$5,207	199	\$192,428	236	\$238,493
RIPLEY	0	\$0	55	\$214,219	103	\$8,072	707	\$412,363	593	\$548,478
ST. CHARLES	13		567	\$2,045,660	128	\$8,243	1,993	\$782,105	601	\$616,343
ST. CLAIR	0		25	\$83,968	17	\$1,645	211	\$95,414	113	\$95,799
ST. FRANCOIS	9		431	\$1,663,433	253	\$17,934	1,328	\$762,079	1,192	\$1,025,052
STE.GENEVIEVE	9	φ.02		\$236,055	31	\$2,078				
ST. LOUIS COUNTY	16	·	4,036	\$15,768,662	736	\$47,268	-,		8,267	\$13,343,822
SALINE	0			\$354,459	55	\$2,946		\$216,631	195	\$160,655
SCHUYLER	0	·		\$109,090	19	\$1,187	112		24	\$12,569
SCOTLAND	0			\$97,195	20	\$985		\$58,386	21	\$10,580
SCOTT	10		225	\$767,216	244	\$16,499		\$963,006	940	\$903,619
SHANNON	0			\$157,114	39	\$2,273	385	\$203,342	149	\$139,591
SHELBY	0			\$174,433	9	\$487	64	\$26,361	31	\$17,394
STODDARD	0			\$578,016	176	\$13,141	1,106	\$572,323	639	\$565,110
STONE	0			\$457,254	187	\$12,030		\$287,937	145	\$135,980
SULLIVAN	0			\$414,269	38	\$2,529		\$147,985	58	\$42,778
TANEY	0			\$591,633	320	\$24,559		\$838,171	266	\$250,952
TEXAS	0	* -		\$376,019	134	\$10,279		\$287,900	247	\$205,029
VERNON	0	T -		\$454,774	56	\$3,687	555	\$258,229	247	\$206,175
WARREN	4		56	\$187,490		\$3,074		\$218,330		\$84,886
WASHINGTON	0			\$352,212	85	\$5,964 \$6,540	861	\$429,997	616	\$651,763
WAYNE	1	\$7 \$0	66	\$210,882	92	\$6,519		\$290,642	447	\$428,447
WEBSTER	0			\$357,351	167	\$11,224 \$500	752 50	\$405,463	232	\$205,110
WORTH	0			\$54,290	8	\$590			6	\$5,914
WRIGHT	0	* -		\$400,946	114	\$8,864		\$242,514	227	\$181,444
ST. LOUIS CITY	16			\$6,142,056	557	\$31,353		. , ,		\$13,905,138
INVALID COUNTY	0	\$0	1	\$4,449	11	\$534	203	\$130,957	3	\$3,144

	DUADAA OV	DUADAA OV	DI IVOIO ALL VI DIO A DI ED	DUMOIO ALL MADIO ADI ED	DI IVOIOIANI	DUNGIOLANI	DODIATOV	DODIATOV
	PHARMACY SERVICES	PHARMACY SERVICES	PHYSICALLY DISABLED WAIVER	PHYSICALLY DISABLED WAIVER	PHYSICIAN SERVICES	PHYSICIAN SERVICES	PODIATRY SERVICES	PODIATRY SERVICES
	RECIPIENTS	PAYMENTS	RECIPIENTS	PAYMENTS	RECIPIENTS	PAYMENTS	RECIPIENTS	PAYMENTS
STATE TOTAL	290,440	\$106,725,423	140	\$1,365,607	6,697	\$576,888	6,657	\$282,025
ADAIR	1,430	\$621,398	0	\$0	65	\$11,975	56	\$1,437
ANDREW	577	\$205,551	0	\$0	23	\$1,243	34	\$1,132
ATCHISON	217	\$48,233	0	\$0	8	\$1,139	7	\$95
AUDRAIN	1,461	\$529,394	0	\$0	71	\$3,559	10	\$260
BARRY	1,919	\$915,399	2	\$20,860	40	\$3,246	24	\$673
BARTON	783	\$225,609	0	\$0	10	\$608	8	\$504
BATES	975	\$556,160	1	\$15,906	6	\$819	17	\$220
BENTON	1,108	\$426,126	1	\$842	35	\$2,236	7	\$465
BOLLINGER	1,015	\$343,644	0	\$0	21	\$3,926	36	\$1,516
BOONE	5,806	\$2,007,865	5	\$43,630	40	\$2,144	47	\$2,755
BUCHANAN	5,442	\$2,070,607	3	\$25,204	232	\$21,546	217	\$6,418
BUTLER	4,428	\$1,581,892	0	\$0	137	\$9,510	173	\$9,275
CALDWELL	286	\$142,513	0	\$0	13	\$2,134	11	\$975
CALLAWAY	2,088	\$805,316	2	\$7,298	6	\$502	44	\$1,238
CAMDEN	1,880	\$824,496	1	\$5,902	15	\$549	53	\$2,069
CAPE GIRARDEAU	3,585	\$1,146,539	1	\$27,867	115	\$9,175	77	\$2,015
CARROLL	462	\$151,110	1	\$13,124	9	\$739	11	\$1,056
CARTER	592	\$254,639	0	\$0	25	\$1,272	22	\$988
CASS	3,775	\$1,393,522	2	\$19,828	43	\$4,096	41	\$2,471
CEDAR	1,055	\$438,313	0	\$0	2	\$432	5	\$238
CHARITON	411	\$194,748	0	\$0	9	\$616	3	\$107
CHRISTIAN	3,446	\$1,261,272	1	\$6,817	99	\$11,666	37	\$2,338
CLARK	350	\$79,123	0	\$0	1	\$54	3	\$327
CLAY	6,652	\$2,348,876	4	\$15,596	70	\$9,276	101	\$3,486
CLINTON	754	\$245,974	0	\$0	19	\$922	15	\$965
COLE	3,264	\$1,147,684	1	\$5,612	12	\$643	60	\$3,718
COOPER	779	\$248,538	0	\$0	9	\$1,513	10	\$504
CRAWFORD	1,990	\$819,956	1	\$6,462	75	\$4,329	40	\$1,826
DADE	375	\$143,058	2	\$13,168	4	\$120	4	\$294
DALLAS	1,073	\$458,358	1	\$10,392	8	\$845	13	\$999
DAVIESS	429	\$122,648	0	\$0	17	\$909	7	\$425
DEKALB	414	\$126,872	1	\$5,996	14	\$585	18	\$792
DENT	1,357	\$416,360	1	\$8,837	60	\$2,708	57	\$2,175
DOUGLAS	905	\$308,804	0	\$0	8	\$524	10	\$839
DUNKLIN	4,131	\$1,628,895	0	\$0	281	\$14,501	97	\$3,854
FRANKLIN	4,308	\$1,491,537	1	\$43,932	59	\$3,136	63	\$2,627
GASCONADE	683	\$235,423	0	\$0	5	\$219	33	\$1,008
GENTRY	379	\$164,607	0	\$0	10	\$334	6	\$162
GREENE	14,281	\$5,792,693	7	\$82,493	450	\$59,631	204	\$12,063
GRUNDY	631	\$220,184	0	\$0	13	\$1,135	34	\$716
HARRISON	591	\$160,947	0	\$0	18	\$2,139	7	\$343
HENRY	1,421	\$505,006	2	\$22,683	23	\$2,397	13	\$1,173
HICKORY	524	\$207,598	0	\$0	4	\$1,318	3	\$331
HOLT	177	\$64,818	0	\$0	4	\$228	4	\$528
HOWARD	516	\$168,903	0	\$0	2	\$63	19	\$368
HOWELL	3,044	\$1,026,682	1	\$35,734	65	\$8,617	36	\$1,061
IRON	1,039	\$499,149	0	\$0	26	\$2,077	29	\$2,245
JACKSON	31,105	\$11,400,425	15	\$161,570	694	\$44,612	843	\$34,971
JASPER	7,253	\$2,421,489	0	\$0	249	\$28,421	183	\$8,777
JEFFERSON	8,938	\$3,162,117	6	\$81,971	145	\$10,703	193	\$5,899
JOHNSON	1,848	\$671,054	1	\$21,281	18	\$1,756	27	\$1,727
KNOX	232	\$115,856	0	\$0	7	\$499	7	\$89
LACLEDE	2,535	\$842,055	0	\$0	17	\$1,073	33	\$1,168
LAFAYETTE	1,603	\$539,939	1	\$11,818	16	\$3,882	14	\$661
LAWRENCE	2,398	\$797,040	0	\$0	42	\$3,301	40	\$2,111
LEWIS	469	\$146,167	0	\$0	2	\$63	31	\$984
LINCOLN	2,650	\$1,046,801	3	\$29,392	48	\$2,890	118	\$4,384

	PHARMACY	PHARMACY	PHYSICALLY DISABLED	PHYSICALLY DISABLED	PHYSICIAN	PHYSICIAN	PODIATRY	PODIATRY
	SERVICES	SERVICES	WAIVER	WAIVER	SERVICES	SERVICES	SERVICES	SERVICES
	RECIPIENTS	PAYMENTS	RECIPIENTS	PAYMENTS	RECIPIENTS	PAYMENTS	RECIPIENTS	PAYMENTS
LINN	650	\$294,813	0	\$0	21	\$1,561	11	\$761
LIVINGSTON	752	\$385,504	0	\$0	38	\$3,461	24	\$696
MCDONALD	1,293	\$321,382	1	\$5,924	38	\$3,241	44	\$1,109
MACON	846	\$361,158	0	\$0	31	\$1,506	19	\$358
MADISON	1,300	\$489,228	2	\$20,889	17	\$1,455	45	\$1,231
MARIES	417	\$166,373	0	\$0	8	\$1,946	29	\$623
MARION	2,091	\$952,218	3	\$17,495	5	\$727	78	\$1,747
MERCER	161	\$58,376	0	¥ -	2	\$88	10	\$267
MILLER	1,496	\$690,237	0	T -	20	\$2,305	58	\$2,290
MISSISSIPPI	1,376	\$394,658	0	T -	17	\$4,946	41	\$1,773
MONITEAU	673	\$243,780	0	\$0	4	\$361	6	\$174
MONROE	475	\$155,340	1	\$9,997	11	\$911	10	\$257
MONTGOMERY	735	\$293,527	0	¥ -	28	\$1,122	29	\$520
MORGAN	1,298	\$432,303	2	\$19,639	11	\$531	17	\$1,029
NEW MADRID	1,776	\$636,080	2	. ,	40	\$3,960		\$745
NEWTON	3,030	\$1,201,047	1	\$2,189	65	\$6,071	79	\$4,212
NODAWAY	582	\$159,368	0	*-	11	\$619		\$1,290
OREGON	966	\$343,492	0	T -	11	\$1,962	7	\$414
OSAGE	403	\$178,290	0	T -	1	\$33	8	\$278
OZARK	614	\$208,910	0	* -	12	\$2,554	12	\$333
PEMISCOT	2,394	\$717,500	0	¥ -	194	\$14,807	7	\$305
PERRY	1,013	\$243,776	0	* -	19	\$2,975		
PETTIS	2,875	\$1,306,902	3	\$30,963	121	\$5,968	42	\$846
PHELPS	2,819	\$873,318	1	\$9,334	82	\$4,780	112	\$6,234
PIKE	999	\$351,763	1	\$14,044	5	\$216		\$1,085
PLATTE	1,921	\$566,056	1	\$11,177	37	\$1,996		\$1,145
POLK	2,077	\$982,230	2	. ,	12	\$675		\$3,720
PULASKI	1,889	\$713,919	1	\$5,024	23	\$2,445		\$1,311
PUTMAN	265	\$156,436	0	* -	4	\$1,286		\$1,025
RALLS	405	\$183,171	0	T -	8	\$411	7	\$205
RANDOLPH	1,736	\$697,134	0	* -	88	\$6,980	50	\$1,396
RAY	1,032	\$314,369	_	¥ -	6	\$764	41	\$494
REYNOLDS RIPLEY	656 1.719	\$220,067	0	, -	20	\$640		\$1,473
		\$656,327	7	· · · · · · · · · · · · · · · · · · ·	48	\$3,779		\$5,162 \$7,240
ST. CHARLES ST. CLAIR	8,010 553	\$2,731,992 \$220,456	0	\$70,625 \$0	152 1	\$11,231 \$23	203 5	\$7,349 \$108
ST. FRANCOIS	5,377	\$2,267,550	0	\$0	56	\$5,004	116	\$6,689
								
STE.GENEVIEVE ST. LOUIS COUNTY	900 33,868	\$312,290 \$11,535,450		\$0 \$276,958	5 689	\$666 \$55,583		\$905 \$32,819
SALINE	1,498	\$500,995			25	\$1,419		\$749
SCHUYLER	261	\$69,235		· ·	5	\$509		
SCOTLAND	247	\$82,344		· ·	7	\$398		\$12
SCOTT	3,602	\$1,259,973		·	48	\$4,380		\$3,429
SHANNON	723	\$204.070			12	\$1,830		
SHELBY	370	\$158,297	1	\$14,178	14	\$646		\$469
STODDARD	2,710	\$857,840			44	\$3,526		\$4,327
STONE	1,319	\$542,843		* -	26	\$2,903		\$1,068
SULLIVAN	408	\$139,101			5	\$745		\$95
TANEY	2,678	\$952,386		· ·	39	\$3,704		\$853
TEXAS	1,544	\$492,390			63	\$6,098		\$2,355
VERNON	1,390	\$538,413		· ·	25	\$1,667		\$1,407
WARREN	1,476	\$528,639		·	40	\$2,815		\$2,966
WASHINGTON	2,360	\$955,217	0		16	\$1,868		\$1,519
WAYNE	1,339	\$410,953		\$4,182	38	\$1,206		
WEBSTER	1,859	\$643,747	0		78	\$3,572		
WORTH	87	\$47,078		· ·	7	\$643		\$53
WRIGHT	1,538	\$561,138			26	\$4,030		\$1,497
ST. LOUIS CITY	21,482	\$8,716,838		\$7,613	690	\$66,297	468	\$21,322
INVALID COUNTY	268	\$127,157			9	\$493		

Part		DBIVATE HOME	DDIVATE HOME	PSYCH CARE	PSYCH CARE	DOVOU DELIAD	DOVOU DELIAD	DOVOH DEHAD	DOVOU DELIAD
STATE TOTAL 686 \$5997_27 440 \$459.389 22.084 \$2.095.035 0 0 3.00 3.00 3.00 3.00 3.00 3.00 3.00 3.00 3.00 3.00 3.00 3.00 3.00 3.00 3.00 3.00 3.00 3.00 3.00 3.00 3.00 3.00 3.00 3.00 3.00 3.00 3.00 3.00 3.00 3.00 3.00 3.00 3.00 3.00 3.00 3.00 3.00 3.00 3.00 3.00 3.00 3.00 3.00 3.00 3.00 3.00 3.00 3.00 3.00 3.00 3.00 3.00 3.00 3.00 3.00 3.00 3.00 3.00 3.00 3.00 3.00 3.00 3.00 3.00 3.00 3.00 3.00 3.00 3.00 3.00 3.00 3.00 3.00 3.00 3.00 3.00 3.00 3.00 3.00 3.00 3.00 3.00 3.00 3.00 3.00 3.00 3.00 3.00 3.00 3.00 3.00 3.00 3.00 3.00 3.00 3.00 3.00 3.00 3.00 3.00 3.00 3.00 3.00 3.00 3.00 3.00 3.00 3.00 3.00 3.00 3.00 3.00 3.00 3.00 3.00 3.00 3.00 3.00 3.00 3.00 3.00 3.00 3.00 3.00 3.00 3.00 3.00 3.00 3.00 3.00 3.00 3.00 3.00 3.00 3.00 3.00 3.00 3.00 3.00 3.00 3.00 3.00 3.00 3.00 3.00 3.00 3.00 3.00 3.00 3.00 3.00 3.00 3.00 3.00 3.00 3.00 3.00 3.00 3.00 3.00 3.00 3.00 3.00 3.00 3.00 3.00 3.00 3.00 3.00 3.00 3.00 3.00 3.00 3.00 3.00 3.00 3.00 3.00 3.00 3.00 3.00 3.00 3.00 3.00 3.00 3.00 3.00 3.00 3.00 3.00 3.00 3.00 3.00 3.00 3.00 3.00 3.00 3.00 3.00 3.00 3.00 3.00 3.00 3.00 3.00 3.00 3.00 3.00 3.00 3.00 3.00 3.00 3.00 3.00 3.00 3.00 3.00 3.00 3.00 3.00 3.00 3.00 3.00 3.00 3.00 3.00 3.00 3.00 3.00 3.00 3.00 3.00 3.00 3.00 3.00 3.00 3.00 3.00 3.00 3.00 3.00 3.00 3.00 3.00 3.00 3.00 3.00 3.00 3.00 3.00 3.00 3.00 3.00 3.00 3.00 3.00 3.00 3.00 3.00 3.00 3.00 3.00 3.00 3.00 3.00 3.00 3.00 3.00 3.00 3.00 3.00 3.00 3.00 3.00 3.00 3.00 3.00 3.00 3.00 3.00 3.00									
ADAIR O S0									
ANDREW 0	STATE TOTAL	82	\$597,276	40	\$452,388	28,484	\$24,929,533	0	\$0
ATCHISON 0 S0 0 \$0 15 \$0, 15 \$0,288 0 \$0 \$0. BARRY 0 S0 0 \$0 50 169 \$175,560 0 \$0 \$0. BARRY 0 S0 0 \$0 50 169 \$175,560 0 \$0. BARRY 0 S0 0 \$0 50 169 \$175,560 0 \$0. BARRY 0 S0 0 \$0 50 169 \$189,444 0 \$0. BARTON 0 0 \$0 0 \$0 110 \$274,143 0 \$0. BARTON 0 0 \$0 0 \$0 110 \$274,143 0 \$0. BARTON 0 0 \$0 0 \$0 110 \$274,143 0 \$0. BARTON 0 0 \$0 0 \$0 110 \$274,143 0 \$0. BOOME 0 0 \$0 0 \$0 160 \$285,524 0 \$0. BOLLINGER 0 0 \$0 0 \$0 160 \$285,524 0 \$0. BUCHMANN 0 0 \$0 0 \$0 9 \$0 980 \$285,524 0 \$0. BUCHMANN 0 0 \$0 0 \$0 9 \$0 980 \$285,524 0 \$0. BUCHMANN 0 0 \$0 0 \$0 980 \$285,524 0 \$0. BUCHMANN 0 0 \$0 0 \$0 980 \$285,524 0 \$0. BUCHMANN 0 0 \$0 0 \$0 9 \$0 980 \$276,424 0 \$0. BUCHMANN 0 0 \$0 0 \$0 0 \$0 980 \$276,424 0 \$0. SCALDWELL 0 0 \$0 0 \$0 0 \$0 21 \$15,886,671 0 \$0. CALLAWY 0 0 \$0 0 \$0 0 \$0 21 \$15,886,671 0 \$0. CALLAWY 0 0 \$0 0 \$0 0 \$0 21 \$15,886,671 0 \$0. CALLAWY 0 0 \$0 0 \$0 0 \$0. CALPEGRADEAU 0 \$0 0 \$0 \$0. CAPEGRADEAU 0 \$0 0 \$0 \$0. CAPEGRADEAU 0 \$0 0 \$0 \$0. CAPEGRADEAU 0 \$0 0 \$0 \$0. CARROLL 0 \$0 0 \$0. CASS 0 \$0 0 \$0. CARTON 0 \$0 0 \$0. CARTON 0 \$0. CASS 0 \$0. CARTON 0 \$0. CASS	ADAIR	0	\$0	0	\$0	288	\$216,854	0	\$0
ALDRAIN 0 SO 0 SO 189 S175,500 0 S SO BARRY 0 SO 0 SO 164 S175,500 0 S SO BARRY 0 SO 0 SO 164 S172,344 O S SO BARTON 0 SO 0 SO 164 S24 S173,344 O S SO SATES S O S SO 0 SO 164 S24 S173,344 O S SO SATES S O S SO 0 SO 161 S25 S173,344 S O S ST SATES S O S SO 0 SO 161 S25 S174,143 O S ST SATES S O S SO 0 SO 1610 S265,524 O S SO SECULINOSER O SO 0 SO 160 S265,524 O S SO SECULINOSER O S SO 0 SO 160 S265,524 O S SO SECULINOSER O S SO 0 SO 0 SO 160 S265,524 O S SO SECULINOSER O S SO 0 SO 0 SO 0 SO 988 S200,973 O S SO SECULINOSER O S SO 0 SO 0 SO 988 S200,973 O S SO SECULINOSER O S SO 0 SO 0 SO 0 SO 989 S479,424 O S SO SECULINOSER O S SO 0	ANDREW	0	\$0	0	\$0	52	\$29,348	0	\$0
BARRY 0 S S 0 S 164 \$117,344 0 S S BARTON 0 S 0 S 0 S 0 S 0 S 0 S 0 S 0 S 0 S 0	ATCHISON	0	\$0	0	\$0	15	\$6,298	0	\$0
BARTON 0	AUDRAIN	0	\$0	0	\$0	189	\$175,590	0	\$0
BATES 0 0 50 0 50 113 \$74,142 0 \$55 BOLLINGER 0 0 50 0 50 166 \$94,460 0 \$55 BOLLINGER 0 0 50 0 50 160 \$26,624 0 55 BOLLINGER 0 0 50 0 50 985 \$500,077 0 55 BUCHANAN 0 0 50 0 50 985 \$500,077 0 55 BUCHANAN 0 0 50 0 50 985 \$500,077 0 55 BUCHANAN 0 0 50 0 50 985 \$500,077 0 55 BUCHANAN 0 0 50 0 50 985 \$500,077 0 55 BUCHANAN 0 0 50 0 50 0 50 31 \$72,775 0 55 BUCHANAN 0 0 50 0 50 0 50 31 \$72,775 0 55 BUCHANAN 0 0 50 0 50 0 50 31 \$72,775 0 55 BUCHANAN 0 0 50 0 50 0 50 31 \$72,775 0 55 BUCHANAN 0 0 50 0 0 50 221 \$159,840 0 55 GALLAWAY 0 0 50 0 0 50 221 \$159,840 0 55 GALLAWAY 0 0 50 0 0 50 221 \$159,840 0 55 GALLAWAY 0 0 50 0 1 55,185 494 \$1,002,729 0 55 GARROLL 0 0 50 0 1 55,185 494 \$1,002,729 0 55 GARROLL 0 0 50 0 1 55,185 494 \$1,002,729 0 55 GARROLL 0 0 50 0 0 50 47 \$315,989 0 55 GEDAR 0 50 0 1 50 437 \$315,989 0 55 GEDAR 0 50 0 50 437 \$315,989 0 55 GEDAR 0 50 0 50 0 50 36 \$181,770 0 55 GEDAR 0 50 0 50 0 50 36 \$181,770 0 55 GEDAR 0 50 0 50 0 50 36 \$181,770 0 55 GELARITON 0 0 50 0 50 0 50 36 \$181,770 0 55 GLARITON 0 0 50 0 50 0 50 36 \$181,770 0 55 GLARITON 0 0 50 0 50 0 50 36 \$181,770 0 55 GLARY 0 0 50 0 50 0 50 36 \$181,770 0 55 GLARY 0 0 50 0 50 36 \$315,555 GOLLE 0 0 50 0 50 47 \$25,532 0 55 GLARY 0 0 50 0 50 55 S777,714 0 55 GLARY 0 0 50 0 50 55 S777,714 0 55 GLARY 0 0 50 0 50 55 S777,714 0 55 GLARY 0 0 50 0 50 55 S777,714 0 55 GLARY 0 0 50 0 50 55 S777,714 0 55 GLARY 0 0 50 0 50 55 S777,714 0 55 GLARY 0 0 50 0 50 55 S777,714 0 55 GLARY 0 0 50 0 50 55 S777,714 0 55 GLARY 0 0 50 0 50 55 S777,714 0 55 GLARY 0 0 50 0 50 55 S777,714 0 55 GLARY 0 0 50 0 50 55 S777,714 0 55 GLARY 0 0 50 0 50 55 S777,714 0 55 GLARY 0 0 50 0 50 55 S777,714 0 55 GLARY 0 0 50 0 50 55 S777,714 0 55 GLARY 0 0 50 0 50 55 S777,714 0 55 GLARY 0 0 50 0 50 55 S777,714 0 55 GLARY 0 0 50 0 50 55 S777,714 0 55 GLARY 0 0 50 0 50 55 S777,714 0 55 GLARY 0 0 50 0 50 55 S777,714 0 55 GLARY 0 0 50 0 50 55 S777,714 0 55 GLARY 0 0 50 0 50 55 S777,714 0 55 GLARY 0 0 50 0 50 55 S777,714 0 55 GLARY 0 0 50 0 50 55 S777,714 0 55 GLARY 0 0 50 0 50 55 S777,714 0 55 GLARY 0	BARRY	0	\$0	0	\$0	164	\$117,344	0	\$0
BENTON 0 0 50 0 50 160 \$266.524 0 \$36 50 50 50 50 50 \$266.524 0 \$36 50 50 50 50 50 \$266.524 0 \$36 50 50 50 50 50 \$266.524 0 \$36 50 50 50 50 50 50 50 50 50 50 50 50 50	BARTON	0	\$0	0	\$0	16	\$9,451	0	\$0
BOLINGER 0	BATES	0	\$0	0	\$0	113	\$74,143	0	\$0
BOONE 0 50 0 50 965 \$900,973 0 \$50 BUCHANAN 0 0 50 0 \$50 986 \$477,244 0 \$50 BUTLER 0 50 50 98 \$477,244 0 \$50 BUTLER 0 0 50 0 50 50 411 \$5369,661 0 \$50 CALDWELL 0 0 50 0 50 50 31 \$12,975 0 \$50 CALDWELL 0 0 50 0 50 221 \$156,840 0 \$50 CALDWELL 0 0 50 0 50 221 \$156,840 0 \$50 CALDWELL 0 0 50 0 50 225 \$156,840 0 \$50 CAMDEN 0 0 50 1 \$50,565 494 \$11,002,729 0 \$50 CAMDEN 0 0 50 1 \$50,565 494 \$11,002,729 0 \$50 CAMDEN 0 0 50 0 50 76 \$45,445 0 \$50 CARFGURARDEAU 0 50 0 50 0 50 76 \$45,445 0 \$50 CARFGURARDEAU 0 50 0 50 0 \$50 76 \$45,445 0 \$50 CARFGURARDEAU 0 50 0 50 0 50 11 \$52,975 0 \$50 CARFGURARDEAU 0 50 0 50 0 50 11 \$52,975 0 \$50 CARFGURARDEAU 0 50 0 50 0 50 11 \$52,975 0 \$50 CARFGURARDEAU 0 50 0 50 0 50 11 \$52,975 0 \$50 CARFGURARDEAU 0 50 0 50 0 50 11 \$52,999 0 \$50 CARFGURARDEAU 0 50 0 50 0 50 11 \$52,999 0 \$50 CARFGURARDEAU 0 50 0 50 0 50 11 \$52,999 0 \$50 CARFGURARDEAU 0 50 0 50 0 50 11 \$50 CARFGURARDEAU 0 \$50 0 50 11 \$50 CARFGURARDEAU 0 \$50 0 50 50 11 \$50 CARFGURARDEAU 0 \$50 0 50 50 11 \$50 CARFGURARDEAU 0 \$50 0 50 50 51 \$15,079 0 \$50 CARFGURARDEAU 0 \$50 0 50 50 51 \$15,079 0 \$50 CARFGURARDEAU 0 \$50 0 50 50 50 \$50 CARFGURARDEAU 0 \$50 0 \$50 CARFGURARDEAU 0 \$50 CARFGU	BENTON	0	\$0	0	\$0	168	\$94,468	0	\$0
BOONE 0 50 0 50 965 \$900,973 0 \$50 BUCHANAN 0 0 50 0 \$50 986 \$477,244 0 \$50 BUTLER 0 50 50 98 \$477,244 0 \$50 BUTLER 0 0 50 0 50 50 411 \$5369,661 0 \$50 CALDWELL 0 0 50 0 50 50 31 \$12,975 0 \$50 CALDWELL 0 0 50 0 50 221 \$156,840 0 \$50 CALDWELL 0 0 50 0 50 221 \$156,840 0 \$50 CALDWELL 0 0 50 0 50 225 \$156,840 0 \$50 CAMDEN 0 0 50 1 \$50,565 494 \$11,002,729 0 \$50 CAMDEN 0 0 50 1 \$50,565 494 \$11,002,729 0 \$50 CAMDEN 0 0 50 0 50 76 \$45,445 0 \$50 CARFGURARDEAU 0 50 0 50 0 50 76 \$45,445 0 \$50 CARFGURARDEAU 0 50 0 50 0 \$50 76 \$45,445 0 \$50 CARFGURARDEAU 0 50 0 50 0 50 11 \$52,975 0 \$50 CARFGURARDEAU 0 50 0 50 0 50 11 \$52,975 0 \$50 CARFGURARDEAU 0 50 0 50 0 50 11 \$52,975 0 \$50 CARFGURARDEAU 0 50 0 50 0 50 11 \$52,975 0 \$50 CARFGURARDEAU 0 50 0 50 0 50 11 \$52,999 0 \$50 CARFGURARDEAU 0 50 0 50 0 50 11 \$52,999 0 \$50 CARFGURARDEAU 0 50 0 50 0 50 11 \$52,999 0 \$50 CARFGURARDEAU 0 50 0 50 0 50 11 \$50 CARFGURARDEAU 0 \$50 0 50 11 \$50 CARFGURARDEAU 0 \$50 0 50 50 11 \$50 CARFGURARDEAU 0 \$50 0 50 50 11 \$50 CARFGURARDEAU 0 \$50 0 50 50 51 \$15,079 0 \$50 CARFGURARDEAU 0 \$50 0 50 50 51 \$15,079 0 \$50 CARFGURARDEAU 0 \$50 0 50 50 50 \$50 CARFGURARDEAU 0 \$50 0 \$50 CARFGURARDEAU 0 \$50 CARFGU	BOLLINGER	0	\$0	0	\$0	160	\$256,524	0	\$0
BUTLER 0	BOONE	0	\$0	0	\$0	985	\$900,973	0	\$0
CALDWELL O S0 0 S0 21 \$152.975 0 S5 CAMDEN O S0 0 S0 221 \$159.840 0 S5 CAMDEN O S0 0 S0 225 \$152.774 0 S5 CAMPEN O S0 0 S0 225 \$121.774 0 S5 CAPE GIRARDEAU O S0 1 S5 80 205 \$121.774 0 S5 CAPE GIRARDEAU O S0 0 S0 76 S45.445 0 S5 CARTER O S0 0 S0 0 S0 76 S45.445 0 S5 CARTER O S0 0 S0 76 S45.445 0 S5 CARTER O S0 0 S0 76 S45.445 0 S5 CARTER O S0 0 S0 1 S0 S24.069 0 S5 CEDAR O S0 0 S0 16 S24.069 0 S5 CEDAR O S0 0 S0 16 S24.014 0 S5 CEDAR O S0 0 S0 16 S24.014 0 S5 CHARITON O S0 0 S0 16 S24.014 0 S5 CHARITON O S0 0 S0 36 S15.079 0 S5 CHARITON O S0 0 S0 47 S25.222 0 S5 CLARK O S0 0 S0 0 S0 147 S25.222 0 S5 CLARK O S0 0 S0 0 S0 47 S25.222 0 S5 CLARY O S0 0 S0 0 S5 S57,535 0 S5 CLINTON O S0 0 S0 55 S31,535 0 S5 CLINTON O S0 0 S0 55 S31,535 0 S5 COOPER O S0 0 S0 55 S77,744 0 S5 COOPER O S0 0 S0 55 S77,744 0 S5 CARWFORD O S0 0 S0 55 S77,540 0 S5 CARWFORD O S0 0 S0 55 S77,540 0 S5 CARWFORD O S0 0 S0 55 S77,744 0 S5 CARWFORD O S0 0 S0 55 S77,540 0 S5 CARWFORD O S0 0 S0 55 S77,540 0 S5 CARWFORD O S0 0 S0 55 S77,540 0 S5 CARWFORD O S0 0 S0 55 S77,540 0 S5 CARWFORD O S0 0 S0 55 S77,540 0 S5 CARWFORD O S0 0 S0 55 S77,540 0 S5 CARWFORD O S0 0 S0 55 S77,744 0 S5 CARWFORD O S0 0 S0 55 S77,540 0 S5 CARWFORD O S0 0 S0 55 S77,540 0 S5 CARWFORD O S0 0 S0 55 S77,540 0 S5 CARWFORD O S0 0 S0 55 S77,540 0 S5 CARWFORD O S0 0 S0 55 S7,550 0 S5 CARWFORD O S0 0 S0 55 S7,550 0 S5 CARWFORD O S0 0 S0 55 S7,550 0 S5 CARWFORD O S0 0 S0 55 S7,550 0 S5 CARWFORD O S0 0 S0 55 S7,550 0 S5 CARWFORD O S0 0 S0 55 S7,550 0 S5 CARWFORD O S0 0 S0 55 S7,550 0 S5 CARWFORD O S0 0 S0 55 S7,550 0 S5 CARWFORD O S0 0 S0 55 S7,550 0 S5 CARWFORD O S0 0 S0 55 S7,550 0 S5 CARWFORD O S0 0 S0 55 S7,550 0 S5 CARWFORD O S0 0 S0 55 S7,550 0 S5 CARWFORD O S0 0 S0 55 S7,550 0 S5 CARWFORD O S0 0 S0 55 S7,550 0 S5 CARWFORD O S0 0 S0 55 S7,550 0 S5 CARWFORD O S0 0 S0 55 S7,550 0 S5 CARWFORD O S0 0 S0 55 S7,550 0 S5 CARWFORD O S0 0 S0 55 S7,550 0 S5 CARWFORD O S0 0 S0 55	BUCHANAN	0	\$0	0	\$0	989	\$479,424	0	\$0
CALLAWAY O S0 O S0 O S0 CAMPEN O S0 S0 S121,774 O S26 CAPE GIRARDEAU O S0 S0 S0 S0 S0 S121,774 O S26 CAPE GIRARDEAU O S0	BUTLER	0	\$0	0	\$0	411	\$369,661	0	\$0
CALLAWAY O S0 O S0 O S0 CAMPEN O S0 S0 S121,774 O S26 CAPE GIRARDEAU O S0 S0 S0 S0 S0 S121,774 O S26 CAPE GIRARDEAU O S0	CALDWELL	0	\$0	0	\$0	31	\$12,975	0	\$0
CAPE GIRARDEAU O \$0 1 \$5,185 494 \$1,002,729 0 \$50 CARROLL O \$0 0 \$0 0 \$0 76 \$45,445 0 \$50 CARTER O \$0 0 \$0 0 \$0 76 \$45,445 0 \$50 CASS O \$0 1 1 \$0 437 \$315,898 0 \$50 CASS O \$0 0 1 1 \$0 437 \$315,898 0 \$50 CASS O \$0 0 \$0 0 \$0 161 \$246,114 0 \$50 CHARITON O \$0 0 \$0 0 \$0 161 \$246,114 0 \$50 CHARITON O \$0 0 \$0 0 \$0 147 \$217,896 0 \$50 CLARK O \$0 0 \$0 0 \$0 147 \$217,896 0 \$50 CLARK O \$0 0 \$0 0 \$0 447 \$252,822 0 \$50 CLARK O \$0 0 \$0 0 \$0 447 \$252,822 0 \$50 CLAY O \$0 0 \$0 0 \$0 493 \$365,477 0 \$50 CLAY O \$0 0 \$0 0 \$0 50 555 \$31,595 0 \$50 CLAY O \$0 0 \$0 0 \$0 555 \$31,595 0 \$50 COLE O \$0 0 \$0 0 \$0 555 \$375,714 0 \$50 COLE O \$0 0 \$0 0 \$0 555 \$375,780 0 \$50 CABWRORD O \$0 0 \$0 0 \$0 \$50 \$63 \$19,191 0 \$50 CABWRORD O \$0 0 \$0 0 \$0 \$50 \$63 \$19,191 0 \$50 CABURGED O \$0 0 \$0 0 \$0 \$60 \$65 \$31,691 0 \$50 CABURGED O \$0 0 \$0 0 \$0 \$60 \$65 \$31,693 0 \$60 CABURGED O \$0 0 \$0 0 \$0 \$60 \$65 \$757,774 0 \$60 CABURGED O \$0 0 \$0 0 \$0 \$60 \$65 \$757,800 0 \$50 CABURGED O \$0 0 \$0 0 \$0 \$60 \$65 \$757,800 0 \$50 CABURGED O \$0 0 \$0 0 \$0 \$60 \$65 \$757,800 0 \$50 CABURGED O \$0 0 \$0 0 \$0 \$60 \$65 \$757,800 0 \$50 CABURGED O \$0 0 \$0 0 \$0 \$60 \$65 \$757,800 0 \$50 CABURGED O \$0 0 \$0 0 \$0 \$60 \$65 \$757,800 0 \$50 CABURGED O \$0 0 \$0 0 \$0 \$60 \$65 \$757,800 0 \$50 CABURGED O \$0 0 \$0 0 \$0 \$60 \$65 \$757,800 0 \$50 CABURGED O \$0 0 \$0 0 \$0 \$60 \$65 \$757,800 0 \$50 CABURGED O \$0 0 \$0 0 \$0 \$60 \$65 \$757,800 0 \$50 CABURGED O \$0 0 \$0 0 \$0 \$60 \$60 \$65,800 0 \$60 CABURGED O \$0 0 \$0 0 \$0 \$60 \$60 \$60,800 0 \$60 CABURGED O \$0 0 \$0 0 \$0 \$0 \$60 \$10 \$60 \$60 \$60 \$60 \$60 \$60 \$60 \$60 \$60 \$6	CALLAWAY	0	\$0	0	\$0	221	\$159,840	0	\$0
CARROLL 0 SO 0 \$0 78 \$45,445 0 \$50 CARTER 0 SO 0 \$0 31 \$24,069 0 \$50 CARTER 0 SO 0 \$0 31 \$24,069 0 \$50 CARSS 0 SO 0 \$0 31 \$24,069 0 \$50 CEDAR 0 \$0 \$0 0 \$0 161 \$246,114 0 \$50 CEDAR 0 \$0 \$0 0 \$0 161 \$246,114 0 \$50 CEDAR 0 \$0 \$0 0 \$0 161 \$246,114 0 \$50 CHARITION 0 \$0 \$0 0 \$0 147 \$217,836 0 \$50 CHARITION 0 \$0 \$0 0 \$0 47 \$225,282 0 \$50 CHRISTIAN 0 \$0 \$0 0 \$0 47 \$225,282 0 \$50 CLAY 0 \$0 \$0 0 \$0 47 \$225,282 0 \$50 CLAY 0 \$0 \$0 0 \$0 47 \$225,282 0 \$50 CLAY 0 \$0 \$0 0 \$0 47 \$225,282 0 \$50 CLAY 0 \$0 \$0 0 \$0 55 \$31,535 0 \$50 CLINTON 0 \$0 \$0 0 \$0 55 \$31,535 0 \$50 COLE 0 \$0 \$0 0 \$0 55 \$31,535 0 \$50 COLE 0 \$0 \$0 0 \$0 55 \$37,714 0 \$50 COLER 0 \$0 \$0 0 \$0 55 \$57,714 0 \$50 COLER 0 \$0 \$0 0 \$0 55 \$57,714 0 \$50 COLER 0 \$0 \$0 0 \$0 55 \$57,714 0 \$50 COLER 0 \$0 \$0 0 \$0 55 \$57,714 0 \$50 COLER 0 \$0 \$0 0 \$0 55 \$57,714 0 \$50 COLER 0 \$0 \$0 0 \$0 55 \$57,714 0 \$50 COLER 0 \$0 \$0 0 \$0 55 \$57,714 0 \$50 COLER 0 \$0 \$0 0 \$0 55 \$57,714 0 \$50 COLER 0 \$0 \$0 0 \$0 55 \$57,714 0 \$50 COLER 0 \$0 \$0 0 \$0 55 \$57,714 0 \$50 COLER 0 \$0 \$0 0 \$0 55 \$57,714 0 \$50 COLER 0 \$0 \$0 0 \$0 55 \$57,714 0 \$50 COLER 0 \$0 \$0 0 \$0 55 \$57,714 0 \$50 COLER 0 \$0 \$0 0 \$0 55 \$57,580 0 \$50 COLER 0 \$0 \$0 0 \$0 55 \$57,580 0 \$50 COLER 0 \$0 \$0 0 \$0 55 \$57,580 0 \$50 COLER 0 \$0 \$0 0 \$0 55 \$57,580 0 \$50 COLER 0 \$0 \$0 0 \$0 55 \$57,580 0 \$50 COLER 0 \$0 \$0 0 \$0 55 \$57,580 0 \$50 COLER 0 \$0 \$0 0 \$0 50 55 \$57,580 0 \$50 COLER 0 \$0 \$0 0 \$0 50 55 \$57,580 0 \$50 COLER 0 \$0 \$0 0 \$0 50 55 \$57,580 0 \$50 COLER 0 \$0 \$0 0 \$0 50 55 \$57,580 0 \$50 COLER 0 \$0 \$0 0 \$0 50 55 \$57,580 0 \$50 COLER 0 \$0 \$0 0 \$0 50 55 \$57,580 0 \$50 COLER 0 \$0 \$0 0 \$0 50 55 \$57,740 0 \$50 COLER 0 \$0 \$0 0 \$0 50 55 \$57,580 0 \$50 COLER 0 \$0 \$0 0 \$0 50 55 \$57,580 0 \$50 COLER 0 \$0 \$0 0 \$0 50 55 \$57,580 0 \$50 COLER 0 \$0 \$0 0 \$0 50 55 \$57,580 0 \$50 COLER 0 \$0 \$0 0 \$0 50 55 \$57,580 0 \$50 COLER 0 \$0 \$0 0 \$0 50 55 \$57,580 0 \$50 COLER 0 \$0 \$0 0 \$0 50 55 \$57,580 0 \$50 COLER 0 \$0 \$0 0 \$0 50 55 \$57,580 0 \$50 COLER 0 \$0 0 \$0 0 \$0 50 55 \$57,580 0 \$50 COLER 0 \$0 0 \$0 0 \$0 0 \$0 50 55 \$50 COLER 0 \$0 0 \$0 0 \$0 0 \$0 50 55 \$50 COLER 0 \$0 0 \$0 0 \$0 0 \$0 0 \$0 0 \$0 0 \$	CAMDEN	0	\$0	0	\$0	205	\$121,774	0	\$0
CARROLL 0 SO 0 \$0 78 \$45,445 0 \$50 CARTER 0 SO 0 \$0 31 \$24,069 0 \$50 CARTER 0 SO 0 \$0 31 \$24,069 0 \$50 CARSS 0 SO 0 \$0 31 \$24,069 0 \$50 CEDAR 0 \$0 \$0 0 \$0 161 \$246,114 0 \$50 CEDAR 0 \$0 \$0 0 \$0 161 \$246,114 0 \$50 CEDAR 0 \$0 \$0 0 \$0 161 \$246,114 0 \$50 CHARITION 0 \$0 \$0 0 \$0 147 \$217,836 0 \$50 CHARITION 0 \$0 \$0 0 \$0 47 \$225,282 0 \$50 CHRISTIAN 0 \$0 \$0 0 \$0 47 \$225,282 0 \$50 CLAY 0 \$0 \$0 0 \$0 47 \$225,282 0 \$50 CLAY 0 \$0 \$0 0 \$0 47 \$225,282 0 \$50 CLAY 0 \$0 \$0 0 \$0 47 \$225,282 0 \$50 CLAY 0 \$0 \$0 0 \$0 55 \$31,535 0 \$50 CLINTON 0 \$0 \$0 0 \$0 55 \$31,535 0 \$50 COLE 0 \$0 \$0 0 \$0 55 \$31,535 0 \$50 COLE 0 \$0 \$0 0 \$0 55 \$37,714 0 \$50 COLER 0 \$0 \$0 0 \$0 55 \$57,714 0 \$50 COLER 0 \$0 \$0 0 \$0 55 \$57,714 0 \$50 COLER 0 \$0 \$0 0 \$0 55 \$57,714 0 \$50 COLER 0 \$0 \$0 0 \$0 55 \$57,714 0 \$50 COLER 0 \$0 \$0 0 \$0 55 \$57,714 0 \$50 COLER 0 \$0 \$0 0 \$0 55 \$57,714 0 \$50 COLER 0 \$0 \$0 0 \$0 55 \$57,714 0 \$50 COLER 0 \$0 \$0 0 \$0 55 \$57,714 0 \$50 COLER 0 \$0 \$0 0 \$0 55 \$57,714 0 \$50 COLER 0 \$0 \$0 0 \$0 55 \$57,714 0 \$50 COLER 0 \$0 \$0 0 \$0 55 \$57,714 0 \$50 COLER 0 \$0 \$0 0 \$0 55 \$57,714 0 \$50 COLER 0 \$0 \$0 0 \$0 55 \$57,714 0 \$50 COLER 0 \$0 \$0 0 \$0 55 \$57,580 0 \$50 COLER 0 \$0 \$0 0 \$0 55 \$57,580 0 \$50 COLER 0 \$0 \$0 0 \$0 55 \$57,580 0 \$50 COLER 0 \$0 \$0 0 \$0 55 \$57,580 0 \$50 COLER 0 \$0 \$0 0 \$0 55 \$57,580 0 \$50 COLER 0 \$0 \$0 0 \$0 55 \$57,580 0 \$50 COLER 0 \$0 \$0 0 \$0 50 55 \$57,580 0 \$50 COLER 0 \$0 \$0 0 \$0 50 55 \$57,580 0 \$50 COLER 0 \$0 \$0 0 \$0 50 55 \$57,580 0 \$50 COLER 0 \$0 \$0 0 \$0 50 55 \$57,580 0 \$50 COLER 0 \$0 \$0 0 \$0 50 55 \$57,580 0 \$50 COLER 0 \$0 \$0 0 \$0 50 55 \$57,580 0 \$50 COLER 0 \$0 \$0 0 \$0 50 55 \$57,740 0 \$50 COLER 0 \$0 \$0 0 \$0 50 55 \$57,580 0 \$50 COLER 0 \$0 \$0 0 \$0 50 55 \$57,580 0 \$50 COLER 0 \$0 \$0 0 \$0 50 55 \$57,580 0 \$50 COLER 0 \$0 \$0 0 \$0 50 55 \$57,580 0 \$50 COLER 0 \$0 \$0 0 \$0 50 55 \$57,580 0 \$50 COLER 0 \$0 \$0 0 \$0 50 55 \$57,580 0 \$50 COLER 0 \$0 \$0 0 \$0 50 55 \$57,580 0 \$50 COLER 0 \$0 \$0 0 \$0 50 55 \$57,580 0 \$50 COLER 0 \$0 0 \$0 0 \$0 50 55 \$57,580 0 \$50 COLER 0 \$0 0 \$0 0 \$0 0 \$0 50 55 \$50 COLER 0 \$0 0 \$0 0 \$0 0 \$0 50 55 \$50 COLER 0 \$0 0 \$0 0 \$0 0 \$0 0 \$0 0 \$0 0 \$	CAPE GIRARDEAU	0	\$0	1	\$5,185	494	\$1,002,729	0	\$0
CARTER O SO O	CARROLL	0		0		78	\$45,445	0	\$0
CASS 0 50 1 1 50 437 \$315,899 0 \$50 CEDAR 0 50 0 \$0 161 \$246,114 0 \$0 \$0 CHARITON 0 \$0 0 \$0 0 \$0 161 \$246,114 0 \$0 \$0 CHARITON 0 \$0 0 \$0 0 \$0 147 \$217,836 0 \$0 \$0 \$0 \$0 \$0 \$0 \$147 \$217,836 0 \$0 \$0 \$0 \$0 \$0 \$0 \$0 \$0 \$0 \$0 \$0 \$0 \$	CARTER	0	\$0	0		31	\$24,069	0	\$0
CEDAR O SO O SO O SO 161 S246,114 O SSC CHARITON O SO O SO 0 SO 36 \$18,079 O SSC CLARK O SO O SO 0 47 \$27,836 O SSC CLARK O SO O SO 47 \$27,836 O SSC CLARK O SO O SO 47 \$27,836 O SSC CLAY O SO O SO 47 \$27,836 O SSC CLAY O SO O SO 47 \$25,822 O SSC CLAY O SO O SO 47 \$25,822 O SSC CLINTON O SO O SO 47 \$25,822 O SSC CLINTON O SO O SO 55 \$31,535 O SSC CLINTON O SO O SO 555 \$31,535 O SSC CLINTON O SO O SO 555 \$31,535 O SSC COLE O SO O SO SO 555 \$757,714 O SSC COLE O SO O SO SSC SST,580 O SSC CRAWFORD O SO SO SSC CRAWFORD O SO O SO SSC SST,580 O SSC CRAWFORD O SO O SO SSC SST,580 O SSC CRAWFORD O SO O SO SSC SST,580 O SSC CRAWFORD O SO O SO SSC SST,580 O SSC CRAWFORD O SO O SO SSC SSC CRAWFORD O SO O SO SSC SST,580 O SSC CRAWFORD O SO O SO SSC SST,580 O SSC CRAWFORD O SO O SO SSC SST,580 O SSC CRAWFORD O SO O SO SSC SST,580 O SSC CRAWFORD O SO O SO SSC SST,580 O SSC CRAWFORD O SO O SO SSC SSC CRAWFORD O SO O SO SSC SSC CRAWFORD O SO O SO SSC SSC SSC O SO O SSC SSC SSC O SSC	CASS	0	\$0	1	\$0	437	\$315,989	0	\$0
CHARITON O \$0 O \$0 O \$0 I 36 \$18,079 O \$50 CHRISTIAN O \$0 O \$0 O \$0 I 47 \$217,838 O \$50 CLARK O \$0 O \$0 O \$0 I 47 \$255,282 O \$50 CLAY O \$0 O \$0 O \$0 O \$0 I 47 \$255,282 O \$50 CLAY O \$0 O \$0 O \$0 O \$0 I 493 \$365,477 O \$50 CLAY CLAY O \$0 O \$0 O \$0 O \$50 \$433 \$365,477 O \$50 CLAY COOPER O \$0 O \$0 O \$0 \$55 \$31,535 O \$50 COLE O \$0 O \$0 O \$0 \$55 \$31,535 O \$50 COLE O \$0 O \$0 O \$0 \$55 \$5757,714 O \$50 COLE COOPER O \$0 O \$0 O \$0 \$55 \$5757,714 O \$50 COLE COOPER O \$0 O \$0 O \$0 \$55 \$575,714 O \$50 COLE COOPER O \$0 O \$0 O \$0 \$55 \$575,714 O \$50 COLE COOPER O \$0 O \$0 O \$0 \$55 \$575,714 O \$50 COLE COOPER O \$0 O \$0 O \$0 \$55 \$575,714 O \$50 COLE COOPER O \$0 O \$0 O \$0 \$55 \$575,714 O \$50 COLE COOPER O \$0 O \$0 O \$0 \$55 \$575,714 O \$50 COLE COOPER O \$0 O \$0 O \$0 \$55 \$575,714 O \$50 COLE COOPER O \$0 O \$0 O \$0 \$55 \$575,714 O \$50 COLE COOPER O \$0 O \$0 O \$0 \$55 \$575,714 O \$50 COLE COOPER O \$0 O \$0 O \$0 \$55 \$575,714 O \$50 COLE COOPER O \$0 O \$0 O \$0 \$55 \$575,714 O \$50 COLE COOPER O \$0 O \$0 O \$0 \$55 \$575,714 O \$50 COLE COOPER O \$0 O \$0 O \$0 \$55 \$575,714 O \$50 COLE COOPER O \$0 O \$0 O \$0 \$55 \$575,714 O \$50 COLE COOPER O \$0 O \$0 O \$0 \$50 \$55 \$575,714 O \$50 COLE COOPER O \$0 O \$0 O \$0 \$50 \$55 \$575,714 O \$50 COLE COOPER O \$0 O \$0 O \$0 O \$0 \$50 \$55 \$575,714 O \$50 COLE COOPER O \$0 O \$0 O \$0 O \$0 O \$0 O \$50	CEDAR	0		0	\$0	161	\$246,114	0	\$0
CHRISTIAN O \$0 0 50 147 \$217,836 0 \$0 CLARK O \$0 0 50 0 47 \$25,282 0 \$0 SQLATON O \$0 0 \$0 47 \$25,282 0 \$0 SQLATON O \$0 0 \$0 47 \$25,282 0 \$0 SQLATON O \$0 0 \$0 47 \$25,282 0 \$0 SQLATON O \$0 0 \$0 493 3365,477 0 \$36 CLINTON O \$0 0 \$0 493 3365,477 0 \$36 CLINTON O \$0 0 \$0 55 \$31,535 0 \$0 SQLATON COLE 0 0 \$0 0 \$0 55 \$31,535 0 \$0 SQLATON O \$0 0 \$0 85 \$57,580 0 \$0 SQLATON O \$0 0 \$0 85 \$57,580 0 \$0 SQLATON CRAWFORD 0 0 \$0 0 \$0 85 \$57,580 0 \$0 SQLATON DADLE 0 0 \$0 0 \$0 85 \$57,580 0 \$0 SQLATON DALLAS 0 0 \$0 0 \$0 85 \$66,631 0 \$0 SQLATON DALLAS 0 0 \$0 0 \$0 56 \$44,400 0 \$0 SQLATON DALLAS 0 0 \$0 0 \$0 50 56 \$44,400 0 \$0 SQLATON DALLAS 0 \$0 90 0 \$0 29 \$15,038 0 \$0 SQLATON DALLAS 0 \$0 90 0 \$0 29 \$15,038 0 \$0 SQLATON DALLAS 0 \$0 90 0 \$0 29 \$15,038 0 \$0 SQLATON DALLAS 0 \$0 90 0 \$0 141 \$22,383 0 \$0 SQLATON DALLAS 0 \$0 90 0 \$0 141 \$22,383 0 \$0 SQLATON DALLAS 0 \$0 0 \$0 141 \$22,383 0 \$0 SQLATON DOUGLAS 0 \$0 0 \$0 0 \$0 141 \$22,383 0 \$0 SQLATON DOUGLAS 0 \$0 0 \$0 0 \$0 141 \$22,383 0 \$0 SQLATON DOUGLAS 0 \$0 0 \$0 0 \$0 10 \$4,154 0 \$0 SQLATON FRANKLIN 0 0 \$0 0 \$0 26 \$207,464 0 \$0 SQLATON FRANKLIN 0 0 \$0 0 \$0 \$0 \$0 SQLATON FRANKLIN 0 0 \$0 0 \$0 \$0 \$0 SQLATON FRANKLIN 0 0 \$0 0 \$0 \$0 SQLATON FRANKLIN 0 0 \$0 0 \$0 \$0 SQLATON FRANKLIN 0 0 \$0 0 \$0 SQLATON HARRISCON 0 \$0 0 \$0 SQLATON	CHARITON	0		0		36		0	\$0
CLARK O \$0 \$0 0 \$0 477 \$22.822 0 \$0 CLAY O \$0 0 \$0 0 \$0 493 \$365.477 0 \$0 S0 CLINTON O \$0 0 \$0 0 \$55 \$331,535 0 \$0 S0 COLE O \$0 0 \$0 0 \$50 55 \$331,535 0 \$0 S0 COLE O \$0 0 \$0 0 \$50 555 \$757.714 0 \$0 S0 COOPER O \$0 0 \$0 0 \$50 85 \$57,7714 0 \$0 S0 COOPER O \$0 0 \$0 0 \$0 85 \$57,7714 0 \$0 S0 COOPER O \$0 0 \$0 0 \$0 85 \$57,580 0 \$0 S0 COOPER O \$0 0 \$0 0 \$0 85 \$57,580 0 \$0 S0 COOPER O \$0 0 \$0 0 \$0 85 \$57,580 0 \$0 S0 COOPER O \$0 0 \$0 0 \$0 85 \$57,580 0 \$0 S0 COOPER O \$0 0 \$0 0 \$0 85 \$57,580 0 \$0 S0 COOPER O \$0 0 \$0 0 \$0 85 \$57,580 0 \$0 S0 COOPER O \$0 0 \$0 0 \$0 85 \$57,580 0 \$0 S0 COOPER O \$0 0 \$0 0 \$0 85 \$57,580 0 \$0 S0 COOPER O \$0 0 \$0 0 \$0 85 \$57,580 0 \$0 S0 COOPER O \$0 0 \$0 0 \$0 85 \$57,580 0 \$0 S0 COOPER O \$0 0 \$0 0 \$0 85 \$57,580 0 \$0 S0 COOPER O \$0 0 \$0 0 \$0 85 \$57,580 0 \$0 S0 COOPER O \$0 0 \$0 0 \$0 85 \$57,580 0 \$0 S0 COOPER O \$0 0 \$0 0 \$0 85 \$57,580 0 \$0 S0 COOPER O \$0 0 \$0 0 \$0 85 \$57,580 0 \$0 S0 COOPER O \$0 0 \$0 0 \$0 85 \$57,580 0 \$0 S0 COOPER O \$0 0 \$0 0 \$0 85 \$57,580 0 \$0 S0 COOPER O \$0 0 \$0 0 \$0 85 \$57,580 0 \$0 S0 COOPER O \$0 0 \$0 0 \$0 85 \$57,580 0 \$0 S0 COOPER O \$0 0 \$0 0 \$0 0 \$0 S0 COOPER O \$0 0 \$0 0 \$0 0 \$0 S0 COOPER O \$0 0 \$0 0 \$0 0 \$0 S0 COOPER O \$0 0 \$0 0 \$0 0 \$0 S0 COOPER O \$0 0 \$0 0 \$0 0 \$0 S0 COOPER O \$0 0 \$0 0 \$0 0 \$0 S0 COOPER O \$0 0 \$0 0 \$0 0 \$0 S0 COOPER O \$0 0 \$0 0 \$0 0 \$0 S0 COOPER O \$0 0 \$0 0 \$0 0 \$0 S0 COOPER O \$0 0 \$0 0 \$0 0 \$0 S0 COOPER O \$0 0 \$0 0 \$0 0 \$0 S0 COOPER O \$0 0 \$0 0 \$0 0 \$0 S0 COOPER O \$0 0 \$0 0 \$0 0 \$0 S0 COOPER O \$0 0 \$0 0 \$0 0 \$0 S0 COOPER O \$0 0 \$0 0 \$0 0 \$0 S0 COOPER O \$0 0 \$0 0 \$0 0 \$0 S0 COOPER O \$0 0 \$0 0 \$0 0 \$0 S0 COOPER O \$0 0 \$0 0 \$0 0 \$0 S0 COOPER O \$0 0 \$0 0 \$0 0 \$0 S0 COOPER O \$0 0 \$0 0 \$0 0 \$0 S0 COOPER O \$0 0 \$0 0 \$0 0 \$0 S0 COOPER O \$0 0 \$0 0 \$0 0 \$0 S0 COOPER O \$0 0 \$0 0 \$0 0 \$0 S0 COOPER O \$0 0 \$0 0 \$0 0 \$0 S0 COOPER O \$0 0 \$0 0 \$0 0 \$0 S0 COOPER O \$0 0 \$0 0 \$0 0 \$0 S0 COOPER O \$0 0 \$0 0 \$0 0 \$0 S0 COOPER O \$0 0 \$0 0 \$0 0 \$0 S0 COOPER O \$0 0 \$0 0 \$0 S0 COOPER O \$0 0 \$0 0 \$0 \$0 S0 COOPER O \$0 0 \$0 0 \$0 \$0 S0 COO	CHRISTIAN	0		0		147	\$217,836	0	\$0
CLAY O	CLARK	0	\$0	0	\$0	47	\$25,282	0	\$0
CLINTON 0 \$0 \$0 0 \$0 55 \$31,535 0 \$0 COLE 0 \$0 \$0 0 \$0 0 555 \$757,714 0 \$0 COLE 0 \$0 \$0 0 \$0 0 555 \$757,714 0 \$0 COOPER 0 \$0 0 \$0 0 \$0 85 \$757,714 0 \$0 CRAWFORD 0 \$0 \$0 0 \$0 85 \$575,7580 0 \$0 CRAWFORD 0 \$0 0 \$0 2 \$21,890 213 \$119,191 0 \$0 DADE 0 \$0 \$0 0 \$0 8 \$6,631 0 \$0 DALLAS 0 \$0 0 \$0 0 \$0 8 \$6,631 0 \$0 DALLAS 0 \$0 0 \$0 0 \$0 56 \$44,400 0 \$50 DALLAS 0 \$0 0 \$0 0 \$0 41 \$22,333 0 \$0 DEKALB 8 \$51,437 0 \$0 0 41 \$22,333 0 \$0 DEKALB 8 \$51,437 0 \$0 0 135 \$107,422 0 \$0 DOUGLAS 0 \$0 0 \$0 0 \$0 135 \$207,464 0 \$0 DUNKLIN 0 \$0 0 \$0 0 \$0 10 \$41,54 0 \$0 DUNKLIN 0 \$0 0 \$0 0 \$0 10 \$41,54 0 \$0 DUNKLIN 0 \$0 0 \$0 0 \$0 276 \$207,464 0 \$0 FRANKLIN 0 \$0 \$0 0 \$0 68 \$49,393 0 \$0 GASCONADE 0 \$0 0 \$0 68 \$49,393 0 \$0 GREYTY 0 \$0 0 \$0 19 \$9,197 0 \$0 GREYTY 0 \$0 0 \$0 19 \$9,197 0 \$0 GREYTY 0 \$0 0 \$0 1 \$576 1,413 \$1,665,357 0 \$0 GREYTY 0 \$0 0 \$0 0 \$0 22 \$20,164 48 \$32,300 0 \$0 GREYTY 0 \$0 0 \$0 0 \$0 126 \$83,165 0 \$0 GREYTY 0 \$0 0 \$0 0 \$0 126 \$83,165 0 \$0 GREYTY 0 \$0 0 \$0 0 \$0 22 \$20,164 48 \$32,300 0 \$0 HENRY 0 \$0 0 \$0 0 \$0 22 \$21,187 0 \$0 HENRY 0 \$0 0 \$0 0 \$0 22 \$21,187 0 \$0 HENRY 0 \$0 0 \$0 0 \$0 22 \$21,187 0 \$0 HOLT 0 \$0 0 \$0 0 \$0 19 \$11,757 0 \$0 HOWELL 0 \$0 0 \$0 0 \$0 175 \$104,698 0 \$0 HOWELL 0 \$0 0 \$0 0 \$0 55 \$59,600 0 \$0 HOWELL 0 \$0 0 \$0 0 \$0 55 \$59,600 0 \$0 HOWELL 0 \$0 0 \$0 0 \$0 55 \$59,600 0 \$0 HOWELL 0 \$0 0 \$0 0 \$0 55 \$59,600 0 \$0 HOWELL 0 \$0 0 \$0 0 \$0 55 \$59,600 0 \$0 HOWELL 0 \$0 0 \$0 0 \$0 \$0 \$0 HOWELL 0 \$0 0 \$0 0 \$0 \$0 \$0 HOWELL 0 \$0 0 \$0 0 \$0 \$0 \$0 HOWELL 0 \$0 0 \$0 0 \$0 \$0 \$0 HOWELL 0 \$0 \$0 0 \$0 \$0 \$0 HOWELD 0 \$0 \$0 \$0 \$0	CLAY	0		0	\$0	493	\$365,477	0	\$0
COLE 0 S0 S0 O S0 555 \$757.714 O \$90 COOPER 0 S0 S0 O S0 S55 \$757.714 O S0 COOPER 0 S0 S0 O S0 S0 S55.580 O S0 CRAWFORD 0 S0 2 \$2.1890 213 \$119.191 O S0 DADE 0 S0 S0 O S0 S0 S0 S0 S6 \$6.631 O S0 DALLAS 0 S0 S0 O S0 S0 S0 S6 \$44.400 O S50 DALLAS 0 S0 S0 O S0 S0 S0 S0 S0 S55.580 O S0 DEKALB 8 \$51.437 O S0 S0 H1 \$22,383 O S0 DEKALB 8 \$51.437 O S0 S0 H1 \$22,383 O S0 DENT O S0 O S0 O S0 H1 \$22,383 O S0 DENT O S0 O S0 O S0 H1 \$22,383 O S0 DENT O S0 O S0 O S0 H1 \$22,383 O S0 DUNKLIN O S0 O S0 O S0 H1 \$22,383 O S0 DUNKLIN O S0 O S0 O S0 H1 \$41,54 O S0 DUNKLIN O S0 O S0 O S0 D S0 S0 S0 DUNKLIN O S0 O S0 O S0 S0 S0 S0 S0 DENT O S0 O S0 O S0 S0 S0 S0 S0 DUNKLIN O S0 O S0 O S0 S0 S0 S0 S0 DUNKLIN O S0 O S0 D S0 S0 S0 S0 S0 GENTRY O S0 O S0 O S0 S0 S0 S0 S0 GENTRY O S0 O S0 O S0 S0 S0 S0 S0 GENTRY O S0 O S0 O S0 S0 S0 S0 S0 GENTRY O S0 O S0 O S0 S0 S0 S0 S0 GRUNDY O S0 O S0 S0 S0 S0 S0 S0 GRUNDY O S0 O S0 D S0 S1 S1,685,357 O S0 GREENE O S0 D S0 D S0 S1 S1,685,357 O S0 GREENE O S0 O S0 O S0 S0 S0 S0 S0 HARRISON O S0 O S0 D S0 S0 S0 S0 S0 HENRY O S0 O S0 D S0 S0 S0 S0 S0 S0 HENRY O S0 O S0 D S0 S0 S0 S0 S0 S0 HENRY O S0 O S0 D S0 S0 S0 S0 S0 S0 HENRY O S0 O S0 D S0	CLINTON	0		0		55	\$31.535	0	
COOPER 0 \$0 \$0 \$0 \$5 \$57,580 0 \$0 CRAWFORD 0 \$0 2 \$21,890 213 \$119,191 0 \$0 DADE 0 \$0 0 \$0 8 \$6,631 0 \$30 DALLAS 0 \$0 0 \$0 56 \$44,400 0 \$30 DAVIESS 0 \$0 0 \$0 29 \$15,038 0 \$30 DENT 0 \$0 0 \$0 41 \$22,383 0 \$30 DENT 0 \$0 0 \$0 135 \$107,422 0 \$30 DEUNKLIN 0 \$0 \$0 10 \$41,544 0 \$30 DUNKLIN 0 \$0 \$0 276 \$207,464 0 \$30 GASCONADE 0 \$0 \$0 \$0 \$0 \$0 \$0 \$0 \$0	COLE	0	· ·	0				0	\$0
CRAWFORD 0 \$0 \$0 2 \$21,890 213 \$119,191 0 \$0 DADE 0 \$0 \$0 \$0 \$0 \$8 \$6,631 0 \$50 DALLAS 0 \$0 \$0 \$0 \$0 \$0 \$56 \$44,400 0 \$50 DALLAS 0 \$0 \$0 \$0 \$0 \$0 \$0 \$56 \$44,400 0 \$50 DALLAS 0 \$0 \$0 \$0 \$0 \$0 \$0 \$29 \$15,038 0 \$50 DEKALB 8 \$51,437 0 \$0 \$0 41 \$22,333 0 \$50 DEKALB 8 \$51,437 0 \$0 \$0 41 \$22,333 0 \$50 DENT 0 \$0 \$0 \$0 \$0 \$135 \$107,422 0 \$50 DOUGLAS 0 \$0 \$0 \$0 \$0 \$10 \$4,154 0 \$50 DUNKLIN 0 \$0 \$0 \$0 \$0 \$10 \$4,154 0 \$50 DUNKLIN 0 \$0 \$0 \$0 \$0 \$0 \$10 \$4,154 0 \$50 DUNKLIN 0 \$0 \$0 \$0 \$1 \$5,185 470 \$269,083 0 \$50 DUNKLIN 0 \$0 \$0 \$1 \$5,185 470 \$269,083 0 \$50 GASCONADE 0 \$0 \$0 \$0 \$0 \$19 \$9,197 0 \$50 GRENTRY 0 \$0 \$0 \$0 \$0 \$19 \$9,197 0 \$50 GRENTRY 0 \$0 \$0 \$1 \$576 \$1,413 \$1,685,357 0 \$50 GRUNDY 0 \$0 \$0 \$0 \$1 \$576 \$1,413 \$1,685,357 0 \$50 GRUNDY 0 \$0 \$0 \$0 \$0 \$126 \$83,250 0 \$50 HENRY 0 \$0 \$0 \$0 \$0 \$126 \$83,250 0 \$50 HENRY 0 \$0 \$0 \$0 \$0 \$0 \$22 \$20,164 \$48 \$832,300 0 \$50 HENRY 0 \$0 \$0 \$0 \$0 \$0 \$19 \$51,769 0 \$50 HICKORY 0 \$0 \$0 \$0 \$0 \$19 \$11,757 0 \$50 HICKORY 0 \$0 \$0 \$0 \$0 \$19 \$11,757 0 \$50 HOWARD 0 \$0 \$0 \$0 \$0 \$175 \$110,698 0 \$50 HOWARD 0 \$0 \$0 \$0 \$0 \$175 \$110,698 0 \$50 HOWARD 0 \$0 \$0 \$0 \$0 \$0 \$175 \$110,698 0 \$50 HOWARD 0 \$0 \$0 \$0 \$0 \$0 \$66 \$24,769 \$0 \$50 HOWARD 0 \$0 \$0 \$0 \$0 \$66 \$24,769 \$0 \$50 HOWARD 0 \$0 \$0 \$0 \$0 \$0 \$65 \$593,640 \$0 \$50 JACKSON 0 \$0 \$0 \$0 \$0 \$0 \$65 \$593,640 \$0 \$50 JACKSON 0 \$0 \$0 \$0 \$0 \$0 \$0 \$47 \$30,203 \$0 \$50 JACKSON 0 \$0 \$0 \$0 \$0 \$0 \$0 \$47 \$33,230 \$0 \$50 JACKSON 0 \$0 \$0 \$0 \$0 \$0 \$0 \$47 \$33,3364 \$0 \$0 \$50 JACKSON 0 \$0 \$0 \$0 \$0 \$0 \$0 \$47 \$33,3364 \$0 \$0 \$50 JACKSON 0 \$0 \$0 \$0 \$0 \$0 \$0 \$47 \$33,3364 \$0 \$0 \$50 JACKSON 0 \$0 \$0 \$0 \$0 \$0 \$0 \$47 \$33,3364 \$0 \$0 \$50 JACKSON 0 \$0 \$0 \$0 \$0 \$0 \$0 \$47 \$33,3364 \$0 \$0 \$50 JACKSON 0 \$0 \$0 \$0 \$0 \$0 \$0 \$0 \$47 \$33,3364 \$0 \$0 \$50 JACKSON 0 \$0 \$0 \$0 \$0 \$0 \$0 \$0 \$47 \$44,330 \$0 \$0 \$50 JACKSON 0 \$0 \$0 \$0 \$0 \$0 \$0 \$0 \$47 \$44,330 \$0 \$0 \$50 JACKSON 0 \$0 \$0 \$0 \$0 \$0 \$0 \$47 \$44,330 \$0 \$0 \$50 JACKSON 0 \$0 \$0 \$0 \$0 \$0 \$0 \$0 \$47 \$44,330 \$0 \$0 \$50 JACKSON 0 \$0 \$0 \$0 \$0 \$0 \$0 \$0 \$0 \$47 \$44,330 \$0 \$0 \$50 JACKSON 0 \$0 \$0 \$0 \$0 \$0 \$0 \$0 \$155 \$191,135 \$0 \$0 \$50 LACHEDE 0 \$0 \$0 \$0 \$0 \$0 \$0 \$0 \$155 \$191,135	COOPER	0		0			. ,	0	\$0
DADE 0 \$0 \$0 \$0 \$0 \$0 \$0 \$0 \$0 \$0 \$0 \$0 \$0 \$0 \$0 \$0 \$0 \$0 \$0 \$0 \$0 \$0 \$0 \$0 \$0 \$0 \$0 \$0 \$0 \$0 \$0 \$0 \$0 \$0 \$0 \$0 \$0 \$0 \$0 \$0 \$0 \$0 \$0 \$0 \$0 \$0 \$0 \$0 \$0 \$0 \$0 \$0 \$0 \$0 \$0 \$0 \$0 \$0 \$0 \$0 \$0 \$0 \$0 \$0 \$0 \$0 \$0 \$0 \$0 \$0 \$0 \$0 \$0 \$0 \$0 \$0 \$0 \$0 \$0 \$0 \$0 \$0 \$0 \$0 \$0 \$0 \$0 \$0 \$0 \$0 \$0 \$0 \$0 \$0 \$0 \$0 \$0 \$0 \$0 \$0 \$0	CRAWFORD	0		2	\$21,890	213		0	\$0
DALLAS O \$0 \$0 \$0 \$0 \$0 \$0 \$0 \$0 \$0 \$0 \$0 \$0 \$0	DADE	0	\$0	0	\$0	8		0	\$0
DAVIESS 0 \$0 0 \$0 29 \$15,038 0 \$0 DEKALB 8 \$51,437 0 \$0 41 \$22,383 0 \$0 DENT 0 \$0 0 \$0 135 \$107,422 0 \$0 DOUGLAS 0 \$0 0 \$0 10 \$4,154 0 \$0 DUNKLIN 0 \$0 0 \$0 276 \$207,464 0 \$0 FRANKLIN 0 \$0 1 \$5,185 470 \$269,083 0 \$0 GASCONADE 0 \$0 0 \$0 68 \$49,393 0 \$0 GRENTY 0 \$0 0 \$0 19 \$9,197 0 \$0 GREENE 0 \$0 1 \$576 1,413 \$1,685,357 0 \$0 GRUNDY 0 \$0 0 \$0 126 \$83,165 0 </td <td>DALLAS</td> <td>0</td> <td>\$0</td> <td>0</td> <td>\$0</td> <td>56</td> <td>\$44,400</td> <td>0</td> <td>\$0</td>	DALLAS	0	\$0	0	\$0	56	\$44,400	0	\$0
DEKALB 8 \$51,437 0 \$0 41 \$22,383 0 \$0 DENT 0 \$0 0 \$0 135 \$107,422 0 \$0 DOUGLAS 0 \$0 0 \$0 10 \$4,154 0 \$0 DUNKLIN 0 \$0 0 \$0 276 \$207,464 0 \$0 FRANKLIN 0 \$0 1 \$5,185 470 \$269,083 0 \$0 GASCONADE 0 \$0 0 \$0 68 \$49,393 0 \$0 GENTRY 0 \$0 0 \$0 19 \$9,197 0 \$0 GREENE 0 \$0 1 \$576 1,413 \$1,686,357 0 \$0 GRUNDY 0 \$0 0 \$0 \$126 \$83,165 0 \$0 GRUNDY 0 \$0 0 \$0 \$268 \$201,769	DAVIESS	0	\$0	0	\$0	29	\$15,038	0	\$0
DENT 0 \$0 \$0 \$0 \$135 \$107,422 0 \$0 DOUGLAS 0 \$0 0 \$0 10 \$41,154 0 \$0 DUNKLIN 0 \$0 0 \$0 276 \$207,464 0 \$0 FRANKLIN 0 \$0 1 \$55,185 470 \$269,083 0 \$0 GASCONADE 0 \$0 \$0 68 \$49,393 0 \$0 GENTRY 0 \$0 0 \$0 19 \$9,197 0 \$0 GREENE 0 \$0 1 \$576 1,413 \$1,685,357 0 \$0 \$0 GRUNDY 0 \$0 0 \$0 126 \$83,165 0 \$0 \$0 \$0 \$0 \$0 \$0 \$0 \$0 \$0 \$0 \$0 \$0 \$0 \$0 \$0 \$0 \$0 \$0 \$0 \$0	DEKALB	8	\$51,437	0	\$0	41	\$22,383	0	\$0
DOUGLAS 0 \$0 0 \$0 10 \$4,154 0 \$0 DUNKLIN 0 \$0 0 \$0 276 \$207,464 0 \$0 FRANKLIN 0 \$0 1 \$5,185 470 \$269,083 0 \$0 GASCONADE 0 \$0 0 \$0 68 \$49,393 0 \$0 GENTRY 0 \$0 0 \$0 19 \$9,197 0 \$0 GRENER 0 \$0 1 \$576 1,413 \$1,685,357 0 \$0 GRUNDY 0 \$0 0 \$0 126 \$83,165 0 \$0 GRUNDY 0 \$0 0 \$0 126 \$83,165 0 \$0 GRUNDY 0 \$0 0 \$0 126 \$83,165 0 \$0 HARRISON 0 \$0 0 \$0 268 \$201,769 0 </td <td>DENT</td> <td>0</td> <td>\$0</td> <td>0</td> <td>\$0</td> <td>135</td> <td>\$107,422</td> <td>0</td> <td>\$0</td>	DENT	0	\$0	0	\$0	135	\$107,422	0	\$0
DUNKLIN 0 \$0 0 \$0 276 \$207,464 0 \$0 FRANKLIN 0 \$0 1 \$5,185 470 \$269,083 0 \$0 GASCONADE 0 \$0 0 \$0 68 \$49,393 0 \$0 GENTRY 0 \$0 0 \$0 19 \$9,197 0 \$0 GENTRY 0 \$0 1 \$576 1,413 \$1,685,357 0 \$0 GREENE 0 \$0 1 \$576 1,413 \$1,685,357 0 \$0 GRUNDY 0 \$0 0 \$0 126 \$83,165 0 \$0 GRUNDY 0 \$0 0 \$0 126 \$83,165 0 \$0 HARRISON 0 \$0 2 \$20,164 48 \$32,300 0 \$0 HEINRY 0 \$0 0 \$0 268 \$20,769	DOUGLAS	0	\$0	0	\$0	10	\$4,154	0	\$0
GASCONADE 0 \$0 0 \$0 68 \$49,393 0 \$0 GENTRY 0 \$0 0 \$0 19 \$9,197 0 \$0 GREENE 0 \$0 1 \$576 1,413 \$1,685,357 0 \$0 GRUNDY 0 \$0 0 \$0 126 \$83,165 0 \$0 HARRISON 0 \$0 0 \$0 126 \$83,165 0 \$0 HENRY 0 \$0 0 \$0 268 \$201,769 0 \$0 HICKORY 0 \$0 0 \$0 268 \$201,769 0 \$0 HOLT 0 \$0 0 \$0 32 \$21,187 0 \$0 HOWARD 0 \$0 0 \$0 19 \$11,757 0 \$0 HOWELL 0 \$0 0 \$0 175 \$104,698 0	DUNKLIN	0		0		276		0	\$0
GENTRY 0 \$0 0 \$0 19 \$9,197 0 \$0 GREENE 0 \$0 1 \$576 1,413 \$1,685,357 0 \$0 GRUNDY 0 \$0 0 \$0 126 \$83,165 0 \$0 HARRISON 0 \$0 2 \$20,164 48 \$32,300 0 \$0 HENRY 0 \$0 0 \$0 268 \$201,769 0 \$0 HICKORY 0 \$0 0 \$0 32 \$21,187 0 \$0 HOWARD 0 \$0 0 \$0 19 \$11,757 0 \$0 HOWELL 0 \$0 0 \$0 47 \$30,203 0 \$0 IRON 0 \$0 0 \$0 175 \$104,698 0 \$0 JACKSON 0 \$0 \$0 \$0 \$6 \$64,650 0	FRANKLIN	0	\$0	1	\$5,185	470	\$269,083	0	\$0
GREENE 0 \$0 1 \$576 1,413 \$1,685,357 0 \$0 GRUNDY 0 \$0 0 \$0 126 \$83,165 0 \$0 HARRISON 0 \$0 2 \$20,164 48 \$32,300 0 \$0 HENRY 0 \$0 0 \$0 268 \$201,769 0 \$0 HICKORY 0 \$0 0 \$0 32 \$21,187 0 \$0 HOLT 0 \$0 0 \$0 19 \$11,757 0 \$0 HOWARD 0 \$0 0 \$0 47 \$30,203 0 \$0 HOWELL 0 \$0 0 \$0 47 \$30,203 0 \$0 IRON 0 \$0 0 \$0 175 \$104,698 0 \$0 JACKSON 0 \$0 \$0 486 \$64,650 0 \$0	GASCONADE	0	\$0	0	\$0	68	\$49,393	0	\$0
GRUNDY 0 \$0 0 \$0 126 \$83,165 0 \$0 HARRISON 0 \$0 2 \$20,164 48 \$32,300 0 \$0 HENRY 0 \$0 0 \$0 268 \$201,769 0 \$0 HICKORY 0 \$0 0 \$0 32 \$21,187 0 \$0 HOLT 0 \$0 0 \$0 19 \$11,757 0 \$0 HOWARD 0 \$0 0 \$0 47 \$30,203 0 \$0 HOWELL 0 \$0 0 \$0 47 \$30,203 0 \$0 IRON 0 \$0 0 \$0 175 \$104,698 0 \$0 JACKSON 0 \$0 \$0 86 \$64,650 0 \$0 JASPER 0 \$0 \$0 \$0 \$565 \$593,640 0 \$0	GENTRY	0	\$0	0	\$0	19	\$9,197	0	\$0
HARRISON 0 \$0 2 \$20,164 48 \$32,300 0 \$0 HENRY 0 \$0 0 \$0 268 \$201,769 0 \$0 HICKORY 0 \$0 0 \$0 32 \$21,187 0 \$0 HOLT 0 \$0 0 \$0 19 \$11,757 0 \$0 HOWARD 0 \$0 0 \$0 47 \$30,203 0 \$0 HOWELL 0 \$0 0 \$0 175 \$104,698 0 \$0 IRON 0 \$0 0 \$0 86 \$64,650 0 \$0 JACKSON 0 \$0 0 -\$9,660 2,486 \$2,754,847 0 \$0 JASPER 0 \$0 \$0 \$0 \$565 \$593,640 0 \$0 JOHNSON 0 \$0 \$0 \$0 \$252 \$178,004 0 </td <td>GREENE</td> <td>0</td> <td>\$0</td> <td>1</td> <td>\$576</td> <td>1,413</td> <td>\$1,685,357</td> <td>0</td> <td>\$0</td>	GREENE	0	\$0	1	\$576	1,413	\$1,685,357	0	\$0
HENRY 0 \$0 0 \$0 268 \$201,769 0 \$0 HICKORY 0 \$0 0 \$0 32 \$21,187 0 \$0 HOLT 0 \$0 0 \$0 19 \$11,757 0 \$0 HOWARD 0 \$0 0 \$0 47 \$30,203 0 \$0 HOWELL 0 \$0 0 \$0 175 \$104,698 0 \$0 IRON 0 \$0 0 \$0 86 \$64,650 0 \$0 JACKSON 0 \$0 0 \$0 86 \$64,650 0 \$0 JACKSON 0 \$0 0 \$0 \$0 \$0 \$0 \$0 JACKSON 0 \$0 \$0 \$0 \$0 \$0 \$0 \$0 \$0 \$0 \$0 \$0 \$0 \$0 \$0 \$0 \$0 \$0 \$	GRUNDY	0	\$0	0	\$0	126	\$83,165	0	\$0
HENRY 0 \$0 0 \$0 268 \$201,769 0 \$0 HICKORY 0 \$0 0 \$0 32 \$21,187 0 \$0 HOLT 0 \$0 0 \$0 19 \$11,757 0 \$0 HOWARD 0 \$0 0 \$0 47 \$30,203 0 \$0 HOWELL 0 \$0 0 \$0 175 \$104,698 0 \$0 IRON 0 \$0 0 \$0 86 \$64,650 0 \$0 JACKSON 0 \$0 0 \$0 86 \$64,650 0 \$0 JACKSON 0 \$0 0 \$0 \$0 \$0 \$0 \$0 JACKSON 0 \$0 \$0 \$0 \$0 \$0 \$0 \$0 \$0 \$0 \$0 \$0 \$0 \$0 \$0 \$0 \$0 \$0 \$	HARRISON	0	\$0	2	\$20,164	48	\$32,300	0	\$0
HICKORY 0 \$0 \$0 0 \$0 32 \$21,187 0 \$0 HOLT 0 \$0 \$0 0 \$0 19 \$11,757 0 \$0 HOWARD 0 \$0 0 \$0 47 \$30,203 0 \$0 HOWELL 0 \$0 \$0 0 \$0 175 \$104,698 0 \$0 IRON 0 \$0 0 \$0 86 \$64,650 0 \$0 JACKSON 0 \$0 0 \$0 86 \$2,754,847 0 \$0 JASPER 0 \$0 0 \$0 0 \$0 565 \$593,640 0 \$0 JEFFERSON 7 \$29,784 2 \$19,587 493 \$353,694 0 \$0 JOHNSON 0 \$0 0 \$0 0 \$0 252 \$178,004 0 \$0 KNOX 0 \$0 0 \$0 0 \$0 47 \$44,330 0 \$0 LACLEDE 0 \$0 0 \$0 0 \$0 388 \$264,449 0 \$0 LAFAYETTE 0 \$0 \$0 0 \$0 \$0 211 \$158,937 0 \$0 LAWRENCE 0 \$0 \$0 0 \$0 \$0 50 565 \$52,989 0 \$0	HENRY	0		0		268			\$0
HOLT 0 \$0 0 \$0 19 \$11,757 0 \$0 HOWARD 0 \$0 0 \$0 47 \$30,203 0 \$0 HOWELL 0 \$0 0 \$0 175 \$104,698 0 \$0 IRON 0 \$0 0 \$0 86 \$64,650 0 \$0 JACKSON 0 \$0 0 \$9,660 2,486 \$2,754,847 0 \$0 JASPER 0 \$0 0 \$0 565 \$593,640 0 \$0 JEFFERSON 7 \$29,784 2 \$19,587 493 \$353,694 0 \$0 JOHNSON 0 \$0 \$0 252 \$178,004 0 \$0 KNOX 0 \$0 \$0 47 \$44,330 0 \$0 LACLEDE 0 \$0 \$0 388 \$264,449 0 \$0	HICKORY	0	\$0	0	\$0	32	\$21,187	0	\$0
HOWARD 0 \$0 \$0 \$0 \$7 \$30,203 0 \$0 HOWELL 0 \$0 0 \$0 175 \$104,698 0 \$0 IRON 0 \$0 \$0 \$0 86 \$64,650 0 \$0 JACKSON 0 \$0 \$0 \$2,486 \$2,754,847 0 \$0 JASPER 0 \$0 \$0 \$0 \$55 \$593,640 0 \$0 JEFFERSON 7 \$29,784 2 \$19,587 493 \$353,694 0 \$0 JOHNSON 0 \$0 \$0 252 \$178,004 0 \$0 KNOX 0 \$0 \$0 47 \$44,330 0 \$0 LACLEDE 0 \$0 \$0 388 \$264,449 0 \$0 LAWRENCE 0 \$0 \$0 \$0 211 \$158,937 0 \$0 LEWIS	HOLT	0	\$0	0	\$0	19	\$11,757	0	\$0
HOWELL 0 \$0 0 \$0 175 \$104,698 0 \$0 IRON 0 \$0 0 \$0 86 \$64,650 0 \$0 JACKSON 0 \$0 0 -\$9,660 2,486 \$2,754,847 0 \$0 JASPER 0 \$0 \$0 \$0 \$65 \$593,640 0 \$0 JEFFERSON 7 \$29,784 2 \$19,587 493 \$353,694 0 \$0 JOHNSON 0 \$0 0 \$0 252 \$178,004 0 \$0 KNOX 0 \$0 0 \$0 47 \$44,330 0 \$0 LACLEDE 0 \$0 0 \$0 388 \$264,449 0 \$0 LAFAYETTE 0 \$0 0 \$0 185 \$119,135 0 \$0 LEWIS 0 \$0 \$0 68 \$52,989 0	HOWARD	0	\$0	0	\$0	47	\$30,203	0	\$0
IRON 0 \$0 \$0 \$6 \$64,650 0 \$0 JACKSON 0 \$0 -\$9,660 2,486 \$2,754,847 0 \$0 JASPER 0 \$0 \$0 \$0 \$65 \$593,640 0 \$0 JEFFERSON 7 \$29,784 2 \$19,587 493 \$353,694 0 \$0 JOHNSON 0 \$0 0 \$0 252 \$178,004 0 \$0 KNOX 0 \$0 0 \$0 47 \$44,330 0 \$0 LACLEDE 0 \$0 0 \$0 388 \$264,449 0 \$0 LAFAYETTE 0 \$0 0 \$0 185 \$119,135 0 \$0 LAWRENCE 0 \$0 0 \$0 68 \$52,989 0 \$0	HOWELL	0	\$0	0	\$0	175	\$104,698	0	\$0
JACKSON 0 \$0 0 -\$9,660 2,486 \$2,754,847 0 \$0 JASPER 0 \$0 \$0 \$0 \$65 \$593,640 0 \$0 JEFFERSON 7 \$29,784 2 \$19,587 493 \$353,694 0 \$0 JOHNSON 0 \$0 \$0 252 \$178,004 0 \$0 KNOX 0 \$0 \$0 47 \$44,330 0 \$0 LACLEDE 0 \$0 0 \$0 388 \$264,449 0 \$0 LAFAYETTE 0 \$0 0 \$0 185 \$119,135 0 \$0 LAWRENCE 0 \$0 0 \$0 211 \$158,937 0 \$0 LEWIS 0 \$0 \$0 68 \$52,989 0 \$0	IRON	0	\$0	0	\$0	86	\$64,650	0	\$0
JASPER 0 \$0 0 \$0 565 \$593,640 0 \$0 JEFFERSON 7 \$29,784 2 \$19,587 493 \$353,694 0 \$0 JOHNSON 0 \$0 0 \$0 252 \$178,004 0 \$0 KNOX 0 \$0 0 \$0 47 \$44,330 0 \$0 LACLEDE 0 \$0 0 \$0 388 \$264,449 0 \$0 LAFAYETTE 0 \$0 0 \$0 185 \$119,135 0 \$0 LAWRENCE 0 \$0 0 \$0 211 \$158,937 0 \$0 LEWIS 0 \$0 \$0 68 \$52,989 0 \$0	JACKSON	0	\$0	0	-\$9,660	2,486	\$2,754,847	0	\$0
JEFFERSON 7 \$29,784 2 \$19,587 493 \$353,694 0 \$0 JOHNSON 0 \$0 \$0 252 \$178,004 0 \$0 KNOX 0 \$0 \$0 47 \$44,330 0 \$0 LACLEDE 0 \$0 0 \$0 388 \$264,449 0 \$0 LAFAYETTE 0 \$0 0 \$0 185 \$119,135 0 \$0 LAWRENCE 0 \$0 0 \$0 211 \$158,937 0 \$0 LEWIS 0 \$0 \$0 68 \$52,989 0 \$0	JASPER	0		0	\$0	565	\$593,640	0	\$0
JOHNSON 0 \$0 0 \$0 252 \$178,004 0 \$0 KNOX 0 \$0 0 \$0 47 \$44,330 0 \$0 LACLEDE 0 \$0 0 \$0 388 \$264,449 0 \$0 LAFAYETTE 0 \$0 0 \$0 185 \$119,135 0 \$0 LAWRENCE 0 \$0 0 \$0 211 \$158,937 0 \$0 LEWIS 0 \$0 \$0 68 \$52,989 0 \$0		7		2	\$19,587	493	\$353,694	0	\$0
KNOX 0 \$0 0 \$0 47 \$44,330 0 \$0 LACLEDE 0 \$0 0 \$0 388 \$264,449 0 \$0 LAFAYETTE 0 \$0 0 \$0 185 \$119,135 0 \$0 LAWRENCE 0 \$0 0 \$0 211 \$158,937 0 \$0 LEWIS 0 \$0 \$0 68 \$52,989 0 \$0	JOHNSON	0	\$0	0	\$0	252	\$178,004	0	\$0
LACLEDE 0 \$0 0 \$0 388 \$264,449 0 \$0 LAFAYETTE 0 \$0 0 \$0 185 \$119,135 0 \$0 LAWRENCE 0 \$0 0 \$0 211 \$158,937 0 \$0 LEWIS 0 \$0 \$0 68 \$52,989 0 \$0	KNOX	0	\$0	0	\$0	47	\$44,330	0	\$0
LAFAYETTE 0 \$0 0 \$0 185 \$119,135 0 \$0 LAWRENCE 0 \$0 0 \$0 211 \$158,937 0 \$0 LEWIS 0 \$0 \$0 68 \$52,989 0 \$0	LACLEDE	0		0					\$0
LAWRENCE 0 \$0 0 \$0 211 \$158,937 0 \$0 LEWIS 0 \$0 \$0 68 \$52,989 0 \$0	LAFAYETTE	0		0		185	\$119,135	0	\$0
LEWIS 0 \$0 0 \$0 68 \$52,989 0 \$0	LAWRENCE	0	\$0	0	\$0	211	\$158,937	0	\$0
	LEWIS	0		0	\$0	68	\$52,989	0	\$0
	LINCOLN	0		1	\$17,859	417			\$0

	DDIVATE LIOME	DDIVATE LIOME	DEVOLUCADE	PSYCH CARE	DEVOLUBELIAD	DEVOLUBELIAR	PSYCH REHAB	PSYCH REHAB
	ICF/MR	PRIVATE HOME ICF/MR	PSYCH CARE UNDER AGE 22	UNDER AGE 22	PRIVATE	PRIVATE	PUBLIC PUBLIC	PUBLIC PUBLIC
	RECIPIENTS	PAYMENTS	RECIPIENTS	PAYMENTS	RECIPIENTS	PAYMENTS	RECIPIENTS	PAYMENTS
LINN	0	\$0	0	\$0	134	\$68,375	0	\$0
LIVINGSTON	0	\$0	0		241	\$115,871	0	\$0
MCDONALD	0	\$0	0	\$0	96	\$69,627	0	\$0
MACON	0	\$0	0	\$0	97	\$54,102	0	\$0
MADISON	0	\$0	0	* -	141	\$170,279	0	\$0
MARIES	0	\$0	0	\$0	34	\$37,385	0	\$0
MARION	0	\$0	0		651	\$551,750	0	\$0
MERCER	0	\$0	0		20	\$13,114	0	\$0
MILLER	0	\$0	0	\$0	184	\$114,910	0	\$0
MISSISSIPPI	0	\$0	0	\$0	67	\$28,292	0	\$0
MONITEAU	0	\$0	0	\$0	25	\$13,080	0	\$0
MONROE	0	\$0	0	\$0	68	\$45,529	0	\$0
MONTGOMERY	0	\$0	0	\$0	43	\$31,917	0	\$0
MORGAN	0	\$0	0	\$0	107	\$51,797	0	\$0
NEW MADRID	0	\$0	0	\$0	93	\$52,071	0	\$0
NEWTON	0	\$0	0	\$0	143	\$117,963	0	\$0
NODAWAY	0	\$0	0	\$0	85	\$33,984	0	\$0
OREGON	0	\$0	0	\$0	28	\$14,371	0	\$0
OSAGE	0	\$0	0	\$0	30	\$25,211	0	\$0
OZARK	0	\$0	0	\$0	19	\$6,367	0	\$0
PEMISCOT	0	\$0	0	\$0	122	\$128,847	0	\$0
PERRY	0	\$0	0	\$0	101	\$96,828	0	\$0
PETTIS	0	\$0	0	\$0	264	\$141,874	0	\$0
PHELPS	0	\$0	0	\$0	284	\$236,034	0	\$0
PIKE	0	\$0	1	\$28,805	98	\$92,355	0	\$0
PLATTE	0	\$0	0	\$0	126	\$159,019	0	\$0
POLK	0	\$0	1	\$1,728	110	\$105,373	0	\$0
PULASKI	0	\$0	0	\$0	241	\$153,850	0	\$0
PUTMAN	0	\$0	0	\$0	16	\$7,323	0	\$0
RALLS	0	\$0	0	\$0	71	\$65,467	0	\$0
RANDOLPH	0	\$0	0	\$0	142	\$82,893	0	\$0
RAY	0	\$0	0	\$0	55	\$46,383	0	\$0
REYNOLDS	0	\$0	0	\$0	36	\$31,681	0	\$0
RIPLEY	0	\$0	0	\$0	64	\$78,400	0	\$0
ST. CHARLES	0	\$0	1	\$5,761	990	\$820,909	0	\$0
ST. CLAIR	0	\$0	0		63	\$52,423	0	\$0
ST. FRANCOIS	0	\$0	0	\$0	732	\$751,724	0	\$0
STE.GENEVIEVE	0	\$0	0	\$0	99	\$91,815	0	\$0
ST. LOUIS COUNTY	18	\$115,292	16	\$223,009	2,453	\$1,819,886	0	\$0
SALINE	0	\$0	0		83	\$37,101	0	\$0
SCHUYLER	0	\$0	0		15	\$10,521	0	\$0
SCOTLAND	0	\$0	0	\$0	30	\$20,506	0	\$0
SCOTT	0	\$0	1	\$8,642	256	\$215,292	0	\$0
SHANNON	0	\$0	0		19	\$8,721	0	\$0
SHELBY	0	\$0	0		61	\$41,437	0	\$0
STODDARD	0	\$0	0		189	\$99,057	0	\$0
STONE	0		0		93	\$88,001	0	\$0
SULLIVAN	0	\$0	0		47	\$32,696	0	\$0
TANEY	0	\$0	1	\$10,946	182	\$137,499	0	\$0
TEXAS	0	\$0	0		65	\$36,242	0	\$0
VERNON	0	\$0	0	* -	226	\$255,785	0	\$0
WARREN	0	· ·	1	\$13,250	254	\$153,219		\$0
WASHINGTON	0		0		115	\$87,161	0	\$0
WAYNE	0	\$0	0		114	\$91,488	0	\$0
WEBSTER	0	\$0	0	·	107	\$83,910		\$0
WORTH	0	\$0	0	* -	8	\$2,614	0	\$0
WRIGHT	0	\$0 \$0	_		55	\$24,792	0	\$0
ST. LOUIS CITY	49	\$0 \$400,763	7	\$0 \$79,462	2,876			
INVALID COUNTY	0				-	\$2,841,775	0	\$0
INVALID COUNTY	<u> </u>	\$0	0	\$0	39	\$69,563	0	\$0

	DEVOLIOI OCIET	DEVOLIOI OCIET	DELIAD CENTED	DELIAD CENTED	DUDAL LICALTU	DUDAL LICALTU	CTATE INICTIT	CTATE INICTIT
	SERVICES	PSYCHOLOGIST SERVICES	SERVICES	SERVICES	CLINICS	CLINICS	TCM	TCM
	RECIPIENTS	PAYMENTS	RECIPIENTS	PAYMENTS	RECIPIENTS	PAYMENTS	RECIPIENTS	PAYMENTS
STATE TOTAL	7,230	\$706,100	191	\$29,818	51,903	\$6,368,446	4,521	\$1,268,466
ADAIR	10	\$2,955	2	\$449	216	\$22,185	0	\$0
ANDREW	30	\$1,537	1	\$363	47	\$5,534	0	\$0
ATCHISON	1	\$305	0	\$0	19	\$2,610	0	\$0
AUDRAIN	12	\$692	0	\$0	106	\$10,843	1	\$35
BARRY	76	\$9,802	1	\$85	1,173	\$139,645	1	\$380
BARTON	39	\$4,709	0	\$0	232	\$42,364	0	\$0
BATES	34	\$3,617	1	\$90	248	\$20,779	0	\$0
BENTON	34	\$1,231	1	\$120	228	\$23,353	0	\$0
BOLLINGER	6	\$465	0	\$0	508	\$57,277	46	\$5,694
BOONE	125	\$10,551	0	\$0	30	\$2,936	156	\$23,138
BUCHANAN	211	\$14,741	5	\$910	85	\$12,750	1	\$52
BUTLER	62	\$5,115	0	\$0	4,425	\$534,661	168	\$46,881
CALDWELL	7	\$389	0	\$0	66	\$7,254	0	\$0
CALLAWAY	34	\$2,956	0	\$0	51	\$5,304	9	\$1,279
CAMDEN	41	\$3,273	0	\$0	300	\$24,011	0	\$0
CAPE GIRARDEAU	70	\$7,855	0	\$0	1,662	\$176,237	1	\$363
CARROLL	8	\$820	0	\$0	313	\$27,195	17	\$1,866
CARTER	4	\$456	0	\$0	391	\$47,429	13	\$3,655
CASS	98	\$6,277	1	-\$107	178	\$24,106	2	\$190
CEDAR	44	\$4,414	0	\$0	316	\$42,293	0	\$0
CHARITON	8	\$1,360	0	\$0	56	\$5,751	0	\$0
CHRISTIAN	248	\$33,066	12	\$1,513	436	\$56,354	1	\$1,080
CLARK	1	\$43	0	\$0	101	\$12,615	0	\$0
CLAY	120	\$7,303	3	-\$143	23	\$1,864	4	\$1,616
CLINTON	18	\$1,468	2	\$353	63	\$5,031	0	\$0
COLE	112	\$8,714	0	\$0	13	\$1,111	17	\$5,417
COOPER	21	\$1,345	0	\$0	119	\$9,126	0	\$0
CRAWFORD	40	\$3,729	1	\$183	1,283	\$171,143	0	\$0
DADE	27	\$2,235	0	\$0	141	\$30,030	0	\$0
DALLAS	29	\$3,008	1	\$0	796	\$116,544	0	\$0
DAVIESS	9	\$1,527	0	\$0	159	\$16,659	0	\$0
DEKALB	31	\$1,845	0	\$0	59	\$4,691	0	\$0
DENT	13	\$1,264	0	\$0	1,017	\$109,831	1	\$43
DOUGLAS	33	\$4,543	0	\$0	419	\$45,473	27	\$10,532
DUNKLIN	38	\$3,110	0	\$0	2,110	\$264,582	73	\$19,043
FRANKLIN	82	\$7,940	7	\$884	395	\$68,700	4	\$3,249
GASCONADE	5	, -	0	**	_	\$13,274		**
GENTRY	16		1	\$10		\$9,750		* -
GREENE	1,130	\$139,173	23	\$3,911	966	\$118,962	27	\$5,633
GRUNDY	16	\$574	0	\$0		\$24,830	0	
HARRISON	4	\$417	0	\$0		\$36,138	0	\$0
HENRY	40	\$5,145	0	\$0		\$45,510		\$743
HICKORY	12	\$934	1	\$247	220	\$33,195	0	· ·
HOLT	5	·	1	\$20		\$2,053	0	+ -
HOWARD	40	\$2,181	0	\$0		\$6,877	2	\$432
HOWELL	36	\$5,187	0	\$0	,	\$281,726	1	\$1,547
IRON	60	\$1,756	1	\$88		\$63,532	2	\$527
JACKSON	649	\$49,048	40	\$8,306		\$9,500	444	\$122,768
JASPER	541	\$68,670	5	\$1,668		\$54,695	0	
JEFFERSON	169	\$11,015	0	\$0		\$31,813		\$55,037
JOHNSON	37	\$1,783	3	\$160		\$23,171	2	\$1,624
KNOX	1	\$40	0	\$0		\$12,322	0	* -
LACLEDE	67	\$8,339	3	\$327	609	\$64,239	1	\$285
LAFAYETTE	17	\$788	0	\$0		\$39,943	1	\$639
LAWRENCE	116	\$15,893	3	\$249		\$83,541	0	* -
LEWIS	1	\$204	0	\$0		\$24,906	0	+ -
LINCOLN	13	\$1,201	0	\$0	242	\$35,751	33	\$7,232

	PSYCHOLOGIST	PSYCHOLOGIST	REHAB CENTER	REHAB CENTER	RIIRAI HEALTH	RURAL HEALTH	STATE INSTIT	STATE INSTIT
	SERVICES	SERVICES	SERVICES	SERVICES	CLINICS	CLINICS	TCM	TCM
	RECIPIENTS	PAYMENTS	RECIPIENTS	PAYMENTS	RECIPIENTS	PAYMENTS	RECIPIENTS	PAYMENTS
LINN	16	\$2,035	0	\$0	179	\$23,192	0	\$0
LIVINGSTON	32	\$1,375	0	\$0	366	\$32,642	0	\$0
MCDONALD	35	\$3,093	0	\$0	177	\$27,648	0	\$0
MACON	2	\$455	0	\$0	124	\$12,450	0	\$0
MADISON	30	\$4,137	0	\$0	325	\$37,038	0	\$0
MARIES	19	\$307	0	\$0	64	\$5,858	0	\$0
MARION	21	\$679	6	\$353	370	\$27,070	0	\$0
MERCER	0	\$0	0	\$0	97	\$9,464	0	\$0
MILLER	19	\$800	0	\$0	202	\$16,501	1	\$60
MISSISSIPPI	10	\$534	0	\$0	1,052	\$136,740	0	\$0
MONITEAU	11	\$1,562	0	\$0	22	\$3,316	0	\$0
MONROE	4	\$722	0	\$0	71	\$6,663	0	\$0
MONTGOMERY	14	\$275	0	\$0	114	\$14,544	18	\$8,122
MORGAN	31	\$1,625	0	\$0	133	\$12,622	0	\$0
NEW MADRID	15	\$2,701	8	\$663	1,268	\$177,333	0	\$0
NEWTON	174	\$18,181	2	\$896	274	\$31,649	1	\$78
NODAWAY	10	\$695	0	\$0	384	\$48.540	0	· ·
OREGON	4	\$1,013	4	\$245	546	\$78,965	2	\$302
OSAGE	13	\$670	2	\$135	19	\$2,629	0	\$0
OZARK	13	\$1,714	0	\$0	276	\$32,474	0	\$0
PEMISCOT	27	\$2,289	0	\$0	1,540	\$196,402	2	\$536
PERRY	16	\$585	1	\$252	258	\$32,522	0	\$0
PETTIS	80	\$5.611	2	\$243	54	\$5,276	2	\$199
PHELPS	44	\$4,736	1	\$106	555	\$45,442	1	\$78
PIKE	7	\$1,361	0	\$0	244	\$25,095	2	\$890
PLATTE	45	\$2,205	2	\$40	4	\$208	0	
POLK	96	\$12,600	1	\$40 \$10	673	\$99,271	1	\$52
PULASKI	12	\$2,120	0	\$0	470	\$42,786	4	\$2,100
PUTMAN	3	\$167	0	\$0	146	\$25,801	0	
RALLS	2	\$49	1	\$89	46	\$3,945	0	\$0
RANDOLPH	22	\$2,099	0	\$0	200	\$23,608	0	
RAY	15	\$804	1	\$98	146	\$13,223	1	\$0
REYNOLDS	25	\$3,811	0	\$0	237	\$27,164	0	\$0
RIPLEY	21	\$2,318	0	\$0	1,277	\$150,872	34	\$11,733
ST. CHARLES	60	\$6,194	1	\$53	20	\$2,334	446	\$120.070
ST. CLAIR	8	\$492	0	\$0	224	\$34,553	0	\$120,070
ST. FRANCOIS	95	\$7,237	8	\$595	834	\$81.029	3	\$1,598
STE.GENEVIEVE	5	\$497	0	\$0 \$0		\$25,016		
ST. LOUIS COUNTY	473	\$35,031	5	\$860			2,141	\$603,979
SALINE	54	\$4,191	0	\$000		\$18,601	2,141	
SCHUYLER	2	\$609	0	\$0 \$0	130	\$13,476	0	\$0
SCOTLAND	1	\$288	0	\$0		\$15,744	0	
SCOTLAND	53	\$4,082	10	\$1,090	2,337	\$368,540	2	\$562
SHANNON		\$4,062 \$464	0			\$99,975	0	
SHELBY	4	\$64	1	\$0 \$136	684 29	\$2,617	0	
	27							\$700
STODE		\$2,926	0	\$0	1,917	\$240,122	1	
STONE	65	\$7,075	2	\$182	677	\$78,755	0	\$0
SULLIVAN	5	\$499	0	\$0		\$33,809	0	·
TANEY	135	\$18,569	2	\$518	1,169	\$138,282	1	\$1,175
TEXAS	16	\$1,826	0	\$0	1,374	\$182,603	0	
VERNON	98	\$7,509	0	\$0		\$39,237	1	\$112
WARREN	9	\$366	0	\$0	38	\$5,499	21	\$2,661
WASHINGTON	24	\$4,095	1	\$16	521	\$60,451	2	\$1,028
WAYNE	14	\$1,161	0	\$0	,	\$107,616	1	\$225
WEBSTER	120	\$13,105	3	\$169	347	\$56,920	0	
WORTH	0	\$0	0	\$0	41	\$4,461	0	·
WRIGHT	82	\$10,442	1	\$483	1,188	\$152,820	32	\$10,947
ST. LOUIS CITY	232	\$16,275	7	\$2,899	25	\$2,456		\$173,785
INVALID COUNTY	8	\$843	0	\$0	42	\$6,602	24	\$6,100

TABLE 23 MO HEALTHNET RECIPIENTS AND PAYMENTS - GRAND TOTAL MAY 2017

CAPITATION: 508,645

ELIGIBILITY CATEGORY: ALL CATEGORIES NUMBER OF ELIGIBLES ENROLLED ON 05/31/17: 993,988

		•			,	
	EXPENDITURES	RECIPIENTS	COST PER RECIPIENT	UNITS OF SERVICE	UNITS PER RECIPIENT	COST PER SERVICE
NURSING FACILITIES	\$92,870,195.39	24,349 *	\$3,814.13	165,421	6.8	\$561.42
HOSPITALS	\$112,890,842.08	117,583 *	\$960.09	1,193,768	10.2	\$94.57
INPATIENT	\$51,435,266.72	8,210	\$6,264.95	77,542	9.4	\$663.32
OUTPATIENT	\$61,455,575.36	114,557	\$536.46	1,116,226	9.7	\$55.06
DENTAL SERVICES	\$1,288,612.95	9,698 *	\$132.87	31,438	3.2	\$40.99
PHARMACY	\$106,637,433.47	289,284 *	\$368.63	1,189,504	4.1	\$89.65
DART D. CORAVE	\$494.056.20	75 222 *	CC 44	F7F 444	7.6	CO 04
PART D - COPAYS	\$481,956.29	75,222 *	\$6.41	575,114	7.6	\$0.84
PHYSICIAN RELATED	\$47,731,093.73	222,166 *	\$214.84	2,124,017	9.6	\$22.47
PHYSICIAN	\$576,442.19	6,701	\$86.02	14,309	2.1	\$40.29
CLINIC	\$27,078,940.32	143,967	\$188.09	1,736,282	12.1	\$15.60
FAMILY PLANNING	\$1,548,998.47	15,317	\$101.13	35,829	2.3	\$43.23
X-RAY AND LAB	\$3,010,748.87	33,236	\$90.59	107,670	3.2	\$27.96
NURSE PRACTITIONER	\$6,023.44	146	\$41.26	253	1.7	\$23.81
PODIATRY	\$282,024.97	6,663	\$42.33	11,799	1.8	\$23.90
CRNA SERVICES	\$0.00	0	\$0.00	0	0.0	\$0.00
RURAL HEALTH CLINICS	\$6,366,289.97	52,027	\$122.37	79,062	1.5	\$80.52
CASE MANAGEMENT	\$21,214.16	593	\$35.77	640	1.1	\$33.15
FED QUALIFIED HEALTH CARE	\$8,134,311.73	28,423	\$286.19	116,179	4.1	\$70.02
PSYCHOLOGIST SERVICES	\$706,099.61	7,259	\$97.27	21,994	3.0	\$32.10
IN-HOME SERVICES	\$69,622,043.08	57,056 *	\$1,220.24	16,180,432	283.6	\$4.30
HOME HEALTH SERVICES	\$469,509.12	839	\$559.61	49,603	59.1	\$9.47
ADULT DAY HEALTH CARE	\$1,276,331.26	1,217	\$1,048.75	553,983	455.2	\$2.30
AGED AND DISABLED WAIVER	\$5,012,376.39	11,217	\$446.86	1,185,404	105.7	\$4.23
PERSONAL CARE	\$61,150,480.17	52,849	\$1,157.08	14,171,495	268.2	\$4.32
AIDS WAIVER	\$188,624.51	49	\$3,849.48	4,038	82.4	\$46.71
PHYSICAL DISABLED WAIVER	\$1,365,607.35	140	\$9,754.34	174,251	1,244.7	\$7.84
INDEPENDENT LIVING WAIVER	\$159,114.28	158	\$1,007.05	41,658	263.7	\$3.82
REHAB AND SPECIALTY SERVICES	\$22,242,685.94	987,741 *	\$22.52	3,295,311	3.3	\$6.75
AUDIOLOGY SERVICES	\$16,801.01	385	\$43.64	1,407	3.7	\$0.73 \$11.94
OPTOMETRIC SERVICES	\$857,763,50	12.713	\$67.47	38.695	3.0	\$22.17
DURABLE MEDICAL EQUIPMENT	\$5,067,907.90	27,511	\$184.21	1,273,132	46.3	\$3.98
AMBULANCE SERVICES	\$5,221,833.80	11,293	\$462.40	259,671	23.0	\$20.11
REHABILITATION CENTER	\$29,817.72	193	\$154.50	3,837	19.9	\$7.77
HOSPICE	\$7,742,423.18	2,119	\$3,653.81	62,051	29.3	\$124.78
NON-EMERGENCY TRANS	\$3,294,762.47	983,289	\$3.35	1,655,969	1.7	\$1.99
NON-PARTICIPATING PROV	\$7,647.67	138	\$55.42	348	2.5	\$21.98
COMPREHENSIVE DAY REHAB	\$0.00	0	\$0.00	0.0	0.0	\$0.00
DISEASE MANAGEMENT	\$3,728.69	128	\$29.13	201	1.6	\$18.55
BUY-IN PREMIUMS	\$20,337,952.90	139,773 **	\$145.51			
PART-A	\$514,865.30	1,237	\$416.22			
PART-B	\$19,823,087.60	138,536	\$143.09			
MENTAL HEALTH SERVICES	\$110,789,144.63	50,958 *	\$2,174.13	5,074,216	99.6	\$21.83
PRIVATE HOME ICF/ID	\$597,276.15	00	\$7,196.10		27.8	\$258.79
ID/DD WAIVER	\$69,723,474.55	9,887	\$7,052.04	2,308 2,094,557	211.8	\$33.29
PSYCH REHAB-PRIVATE	\$24.929.533.11	28.662	\$869.78	1,008,607	35.2	\$24.72
CSTAR - PRIVATE	\$4,162,111.91	5,010	\$830.76	305,395	61.0	\$13.63
TARGETED CASE MANAGEMENT	\$6,124,602.42	15,846	\$386.51	704,044	44.4	\$8.70
COMMUNITY SUPPORT WAIVER	\$5,252,146.49	2,283	\$2,300.55	959,305	420.2	\$5.47 \$5.47
CTATE INCTITUTIONS	Φ47.547.700.00	0.000 *	#0.040.50	040.000	20.4	# 00.45
STATE INSTITUTIONS	\$17,547,798.82	6,623 *	\$2,649.52	212,833	32.1	\$82.45
ICF/INTELLECTUAL DISABILITIES	\$7,050,929.35	324	\$21,762.13	9,900	30.6	\$712.22
MENTAL HOSPITAL	\$46,605.09	3	\$0.00	93	0.0	\$0.00
PSYCH CARE UNDER AGE 22 PSYCH REHAB-PUBLIC	\$452,388.44 \$0.00	40	\$11,309.71 \$0.00	780	19.5 0.0	\$579.99 \$0.00
CSTAR - PUBLIC	\$0.00	0	\$0.00 \$0.00	0	0.0	\$0.00 \$0.00
TARGETED CASE MANAGEMENT	\$1.268.466.24	4,522	\$0.00 \$280.51	146,816	32.5	\$0.00 \$8.64
FSD CASE MANAGEMENT	\$8,729,409.70	1,803	\$4,841.60	55,244	30.6	\$158.02
EPSDT SERVICES	\$14,955,148.86	63,669 *	\$234.89	1,668,513	26.2	\$8.96
EPSDT SCREENINGS	\$786,683.03	7,553	\$104.16	12,550	1.7	\$62.68
EPSDT REFERRAL SERVICES	\$14,057,035.83	60,514	\$232.29	1,654,950	27.3	\$8.49
EPSDT TARGETED CASE MGMT	\$111,430.00	1,013	\$110.00	1,013	1.0	\$110.00
MANAGED CARE PREMIUMS	\$112,393,977.82	508,645 *	\$220.97			
TOTAL	\$729,788,885.96	1,033,242 *	\$706.31			
			Ţ. J.,O.,			

^{*} Unduplicated total. ** Recipients are not added to the total.

Note: 1) Total expenditures do not include \$983.58. 2) The number of eligibles enrolled on the last day of the month is a point in time count of eligibles active on that date. 3) Women's Health Services was removed from grand total in July 2009. 4) Beginning August 2012, coding changes were made to allow for more timely reporting of MO HealthNet eligibles. August numbers reflect the coding change while July numbers reflect the prior method of waiting two months for data. 5) Capitation information provides the number of unduplicated individuals for which a claim was paid/adjusted during the month. 6) Managed Care enrollment includes both current and prior period enrollment paid in this month. Enrollment may appear higher than previous reports due to prior period adjustments in the Managed Care rates.

ELIGIBILITY CATEGORY: OLD AGE ASSISTANCE NUMBER OF ELIGIBLES ENROLLED ON 05/31/17: 64,952

			COST PER	UNITS OF	UNITS PER	COST PER
	EXPENDITURES	RECIPIENTS	RECIPIENT	SERVICE	RECIPIENT	SERVICE
NURSING FACILITIES	\$64,138,887.67	17,434 *	\$3,678.95	121,921	7.0	\$526.07
HOSPITALS	\$6,040,605.79	13,880 *	\$435.20	185,957	13.4	\$32.48
INPATIENT	\$1,865,015.39	289	\$6,453.34	3,537	12.2	\$527.29
OUTPATIENT	\$4,175,590.40	13,768	\$303.28	182,420	13.3	\$22.89
				. =	. =	^
DENTAL SERVICES	\$113,909.35	1,044 *	\$109.11	1,796	1.7	\$63.42
PHARMACY	\$3,299,534.34	17,491 *	\$188.64	109,253	6.3	\$30.20
THAMBOT	ψ5,299,554.54	17,431	ψ100.04	103,233	0.5	Ψ30.20
PART D - COPAYS	\$150,246.80	25,995 *	\$5.78	191,731	7.4	\$0.78
PHYSICIAN RELATED	\$4,581,171.21	35,559 *	\$128.83	344,181	9.7	\$13.31
PHYSICIAN CLINIC	\$83,627.53	1,766	\$47.35	3,659	2.1	\$22.86
FAMILY PLANNING	\$3,363,817.49 \$99.87	27,105 2	\$124.10 \$49.94	297,438 2	11.0 1.0	\$11.31 \$49.94
X-RAY AND LAB	\$217.231.92	5.041	\$43.09	17.602	3.5	\$12.34
NURSE PRACTITIONER	\$1.423.82	40	\$35.60	90	2.3	\$15.82
PODIATRY	\$63,596.53	2,931	\$21.70	4,819	1.6	\$13.20
CRNA SERVICES	\$0.00	0	\$0.00	0	0.0	\$0.00
RURAL HEALTH CLINICS	\$468,075.84	7,993	\$58.56	11,898	1.5	\$39.34
CASE MANAGEMENT	\$0.00	0	\$0.00	0	0.0	\$0.00
FED QUALIFIED HEALTH CARE	\$335,561.04	1,500	\$223.71	5,402	3.6	\$62.12
PSYCHOLOGIST SERVICES	\$47,737.17	1,238	\$38.56	3,271	2.6	\$14.59
IN-HOME SERVICES	\$25,517,327.55	20,815 *	\$1,225.91	5,797,415	278.5	\$4.40
HOME HEALTH SERVICES	\$25,517,327.55	20,815	\$1,225.91 \$538.92	5,797,415 2,872	46.3	\$4.40 \$11.63
ADULT DAY HEALTH CARE	\$0.00	0	\$0.00	2,072	0.0	\$0.00
AGED AND DISABLED WAIVER	\$4,736,855.11	10,374	\$456.61	1,116,759	107.7	\$4.24
PERSONAL CARE	\$20,724,520.43	19,267	\$1,075.65	4,676,188	242.7	\$4.43
AIDS WAIVER	\$18,299.91	5	\$3,659.98	134	26.8	\$136.57
PHYSICAL DISABLED WAIVER	\$0.00	0	\$0.00	0	0.0	\$0.00
INDEPENDENT LIVING WAIVER	\$4,239.25	4	\$1,059.81	1,462	365.5	\$2.90
	** *** *** ***		* · - · - ·	=		* · · · · ·
REHAB AND SPECIALTY SERVICES	\$8,169,379.53	67,234 *	\$121.51	711,224	10.6	\$11.49
AUDIOLOGY SERVICES OPTOMETRIC SERVICES	\$3,628.66 \$122,189.22	64 2.457	\$56.70 \$49.73	117 5,121	1.8 2.1	\$31.01 \$23.86
DURABLE MEDICAL EQUIPMENT	\$662,759.73	7,976	\$83.09	448.130	56.2	\$1.48
AMBULANCE SERVICES	\$651,675.04	3,193	\$204.09	62,619	19.6	\$10.41
REHABILITATION CENTER	\$12.621.86	75	\$168.29	2.156	28.8	\$5.85
HOSPICE	\$5,821,179.04	1,702	\$3,420.20	48,993	28.8	\$118.82
NON-EMERGENCY TRANS	\$890,404.40	66,296	\$13.43	143,979	2.2	\$6.18
NON-PARTICIPATING PROV	\$4,829.08	41	\$117.78	104	2.5	\$46.43
COMPREHENSIVE DAY REHAB	\$0.00	0	\$0.00	0	0.0	\$0.00
DISEASE MANAGEMENT	\$92.50	3	\$30.83	5	1.7	\$18.50
BUY-IN PREMIUMS	PC 44E 70C E0	42.407.**	£440.00			
PART-A	\$6,415,706.50 \$488,640.70	43,107 ** 1,174	\$148.83 \$416.22			
PART-B	\$5,927,065.80	41,933	\$141.35			
TAICLE	ψ0,321,000.00	41,500	ψ1+1.00			
MENTAL HEALTH SERVICES	\$7,598,684.20	2,145 *	\$3,542.51	235,499	109.8	\$32.27
PRIVATE HOME ICF/ID	\$67,928.73	9	\$7,547.64	268	29.8	\$253.47
ID/DD WAIVER	\$5,950,292.54	767	\$7,757.88	122,876	160.2	\$48.43
PSYCH REHAB-PRIVATE	\$1,144,691.54	1,194	\$958.70		49.9	\$19.21
CSTAR - PRIVATE	\$56,754.78	81	\$700.68		63.0	\$11.12
TARGETED CASE MANAGEMENT	\$313,384.98	718	\$436.47	36,212	50.4	\$8.65
COMMUNITY SUPPORT WAIVER	\$65,631.63	28	\$2,343.99	11,459	409.3	\$5.73
STATE INSTITUTIONS	\$1,489,468.89	231 *	\$6,447.92	7,623	33.0	\$195.39
ICF/INTELLECTUAL DISABILITIES	\$1,394,998.20	65	\$21,461.51		30.6	\$701.00
MENTAL HOSPITAL	\$46,605.09	3	\$15,535.03		31.0	\$501.13
PSYCH CARE UNDER AGE 22	\$0.00	0	\$0.00	0	0.0	\$0.00
PSYCH REHAB-PUBLIC	\$0.00	0	\$0.00		0.0	\$0.00
CSTAR - PUBLIC	\$0.00	0	\$0.00		0.0	
TARGETED CASE MANAGEMENT	\$47,865.60	163	\$293.65	5,540	34.0	\$8.64
FSD CASE MANAGEMENT	\$0.00	0	\$0.00	0	0.0	\$0.00
EPSDT SERVICES	\$7,859.57	78 *	\$100.76	2,932	37.6	\$2.68
EPSDT SCREENINGS	\$0.00	0	\$0.00		0.0	\$0.00
EPSDT REFERRAL SERVICES	\$7,859.57	78	\$100.76		37.6	\$2.68
EPSDT TARGETED CASE MGMT	\$0.00	0	\$0.00	0	0.0	\$0.00
MANAGED CARE PREMIUMS	\$0.00	0 *	\$0.00			
TOTAL	\$127,522,781.40	74,324 *	\$1,715.77			
<u> </u>	Ψ.=.,∪==,,∪∪	7 1,04 1	Ψ1,110.11			

^{*} Unduplicated total.

^{**} Recipients are not added to the total.

ELIGIBILITY CATEGORY: MO HEALTHNET FOR FAMILIES - ADULTS & CHILDREN NUMBER OF ELIGIBLES ENROLLED ON 05/31/17: 280,349

			2027 252	111170 051	1111TO DED	0007.050
	EXPENDITURES	RECIPIENTS	COST PER RECIPIENT	UNITS OF SERVICE	UNITS PER RECIPIENT	COST PER SERVICE
NURSING FACILITIES	\$82,758.45	13 *	\$6,366.03	39	3.0	\$2,122.01
HOSPITALS	£40,400,400,00	40.000 *	ФСОБ ОБ	400.000	0.0	¢400.47
INPATIENT	\$12,139,102.39 \$3,203,119.49	19,088 * 649	\$635.95 \$4,935.47	120,828 4,140	6.3 6.4	\$100.47 \$773.70
OUTPATIENT	\$8.935.982.90	18,909	\$472.58	116,688	6.2	\$76.58
	• • • • • • • • • • • • • • • • • • • •					·
DENTAL SERVICES	\$212,528.66	1,575 *	\$134.94	6,292	4.0	\$33.78
PHARMACY	\$20,012,813.12	74,595 *	\$268.29	214,220	2.9	\$93.42
PART D - COPAYS	\$1,294.77	272 *	\$4.76	1,909	7.0	\$0.68
PHYSICIAN RELATED	\$5,986,184.02	31,484 *	\$190.13	200,974	6.4	\$29.79
PHYSICIAN	\$50,533.50	552	\$91.55	888	1.6	\$56.91
CLINIC	\$2,065,858.24	13,871	\$148.93	141,769	10.2	\$14.57
FAMILY PLANNING	\$598,962.70	6,190	\$96.76	11,495	1.9	\$52.11
X-RAY AND LAB	\$423,945.69	4,003	\$105.91	10,616	2.7	\$39.93
NURSE PRACTITIONER	\$33.17	4	\$8.29	5	1.3	\$6.63
PODIATRY	\$18,166.81	193	\$94.13	321	1.7	\$56.59
CRNA SERVICES RURAL HEALTH CLINICS	\$0.00 \$1,287,432.18	0 8,818	\$0.00 \$146.00	0 12,824	0.0 1.5	\$0.00 \$100.39
CASE MANAGEMENT	\$530.99	29	\$18.31	32	1.1	\$16.59
FED QUALIFIED HEALTH CARE	\$1,450,455.19	5,618	\$258.18	20,926	3.7	\$69.31
PSYCHOLOGIST SERVICES	\$90,265.55	650	\$138.87	2,098	3.2	\$43.02
IN-HOME SERVICES	\$313,274.54	321 *	\$975.93	72,992	227.4	\$4.29
HOME HEALTH SERVICES	\$17,272.01	35	\$493.49	2,725	77.9	\$6.34
ADULT DAY HEALTH CARE AGED AND DISABLED WAIVER	\$3,001.04	2	\$1,500.52	1,288	644.0	\$2.33
PERSONAL CARE	\$0.00 \$293.001.49	0 279	\$0.00 \$1,050.18	0 68,979	0.0 247.2	\$0.00 \$4.25
AIDS WAIVER	\$293,001.49	0	\$1,050.18	00,979	0.0	\$0.00
PHYSICAL DISABLED WAIVER	\$0.00	0	\$0.00	0	0.0	\$0.00
INDEPENDENT LIVING WAIVER	\$0.00	0	\$0.00	0	0.0	\$0.00
REHAB AND SPECIALTY SERVICES	\$1,123,446.57	290,706 *	\$3.86	469,595	1.6	\$2.39
AUDIOLOGY SERVICES	\$2,859.44	64	\$44.68	436	6.8	\$6.56
OPTOMETRIC SERVICES DURABLE MEDICAL EQUIPMENT	\$136,666.36 \$321,158.69	1,784 820	\$76.61 \$391.66	6,699 5,565	3.8 6.8	\$20.40 \$57.71
AMBULANCE SERVICES	\$565,839.66	637	\$888.29	20,717	32.5	\$27.31
REHABILITATION CENTER	\$3,848.90	9	\$427.66	305	33.9	\$12.62
HOSPICE	\$5,394.86	1	\$5,394.86	31	31.0	\$174.03
NON-EMERGENCY TRANS	\$87,063.66	290,645	\$0.30	435,809	1.5	\$0.20
NON-PARTICIPATING PROV	\$0.00	0	\$0.00	0	0.0	\$0.00
COMPREHENSIVE DAY REHAB	\$0.00	0	\$0.00	0	0.0	\$0.00
DISEASE MANAGEMENT	\$615.00	21	\$29.29	33	1.6	\$18.64
BUY-IN PREMIUMS	\$8,442.00	53 **	\$159.28			
PART-A	\$0.00	0	\$0.00			
PART-B	\$8,442.00	53	\$159.28			
MENTAL HEALTH SERVICES	\$4,282,153.06	6,400 *	\$669.09	239,974	37.5	\$17.84
PRIVATE HOME ICF/ID	\$0.00	0,400	\$0.00	0	0.0	\$0.00
ID/DD WAIVER	\$155,560.00	92	\$1,690.87	14,825	161.1	\$10.49
PSYCH REHAB-PRIVATE	\$2,444,157.33	3,675	\$665.08	72,953	19.8	\$33.50
CSTAR - PRIVATE	\$1,278,354.77	1,832	\$697.79	97,106	53.0	\$13.16
TARGETED CASE MANAGEMENT	\$311,556.79	1,050	\$296.72	35,423	33.7	\$8.80
COMMUNITY SUPPORT WAIVER	\$92,524.17	57	\$1,623.23	19,667	345.0	\$4.70
STATE INSTITUTIONS	\$225 646 96	411 *	\$549.02	12 100	20.7	¢10.51
ICF/INTELLECTUAL DISABILITIES	\$225,646.86 \$0.00	0	\$0.00	12,190 0	29.7 0.0	\$18.51 \$0.00
MENTAL HOSPITAL	\$0.00	0	\$0.00	0	0.0	\$0.00
PSYCH CARE UNDER AGE 22	\$52,425.10	3	\$17,475.03	91	30.3	\$576.10
PSYCH REHAB-PUBLIC	\$0.00	0	\$0.00	0	0.0	\$0.00
CSTAR - PUBLIC	\$0.00	0	\$0.00	0	0.0	\$0.00
TARGETED CASE MANAGEMENT FSD CASE MANAGEMENT	\$103,541.76 \$69,680.00	406 3	\$255.03 \$23,226.67	11,984 115	29.5 38.3	\$8.64 \$605.91
TOD GAGE MANAGEMENT	ΨΟΘ,000.00	3	ΨΖΟ,ΖΖΟ.Ο1	113	30.3	φ003.91
EPSDT SERVICES	\$2,650,296.95	13,349 *	\$198.54	325,636	24.4	\$8.14
EPSDT SCREENINGS	\$113,979.90	1,135	\$100.42	2,324	2.1	\$49.04
EPSDT REFERRAL SERVICES	\$2,536,317.05	12,931	\$196.14	323,312	25.0	\$7.84
EPSDT TARGETED CASE MGMT	\$0.00	0	\$0.00	0	0.0	\$0.00
MANAGED CARE PREMIUMS	\$42,115,716.13	193,857 *	\$217.25			
TOTAL	\$89,153,657.52	293,372 *	\$303.89			

^{*} Unduplicated total.

^{**} Recipients are not added to the total.

ELIGIBILITY CATEGORY: MO HEALTHNET FOR FAMILIES - ADULTS NUMBER OF ELIGIBLES ENROLLED ON 05/31/17: 96,367

			COST PER	UNITS OF	UNITS PER	COST PER
	EXPENDITURES	RECIPIENTS	RECIPIENT	SERVICE	RECIPIENT	SERVICE
NURSING FACILITIES	\$82,758.45	13 *	\$6,366.03	39	3.0	\$2,122.01
HOSPITALS	\$7,626,816.39	10,546 *	\$723.20	83,894	8.0	\$90.91
INPATIENT	\$1,675,387.69	401	\$4,178.02	2,152	5.4	\$778.53
OUTPATIENT	\$5,951,428.70	10,462	\$568.86	81,742	7.8	\$72.81
	•		•			•
DENTAL SERVICES	\$33,100.62	161 *	\$205.59	611	3.8	\$54.17
PHARMACY	\$11,244,510.21	35,525 *	\$316.52	129,203	3.6	\$87.03
						•
PART D - COPAYS	\$1,262.41	263 *	\$4.80	0	0.0	\$0.00
PHYSICIAN RELATED	\$3,600,188.58	16,974 *	\$212.10	125,168	7.4	\$28.76
PHYSICIAN	\$38,300.19	356	\$107.58	613	1.7	\$62.48
CLINIC	\$1,515,463.35	8,609	\$176.03	93,758	10.9	\$16.16
FAMILY PLANNING	\$445,449.66	4,217	\$105.63	9,112	2.2	\$48.89
X-RAY AND LAB	\$342,892.75	2,823	\$121.46	7,913	2.8	\$43.33
NURSE PRACTITIONER	\$25.01	3	\$8.34	4	1.3	\$6.25
PODIATRY	\$13,949.48	139	\$100.36	236	1.7	\$59.11
CRNA SERVICES	\$0.00	0	\$0.00	0	0.0	\$0.00
RURAL HEALTH CLINICS	\$576,717.80 \$468.36	3,648 24	\$158.09 \$19.52	5,425 27	1.5 1.1	\$106.31 \$17.35
CASE MANAGEMENT FED QUALIFIED HEALTH CARE	\$468.36 \$629,799.88	2,650	\$19.52 \$237.66	7,327	2.8	\$17.35 \$85.96
PSYCHOLOGIST SERVICES	\$37.122.10	349	\$106.37	7,327	2.0	\$49.30
IN-HOME SERVICES	\$308,932.51	314 *	\$983.86	72,019	229.4	\$4.29
HOME HEALTH SERVICES	\$15,777.66	30	\$525.92	2,672	89.1	\$5.90
ADULT DAY HEALTH CARE	\$1,491.20	1	\$1,491.20	640	640.0	\$2.33
AGED AND DISABLED WAIVER	\$0.00	0	\$0.00	0	0.0	\$0.00
PERSONAL CARE	\$291,663.65	277	\$1,052.94	68,707	248.0	\$4.25
AIDS WAIVER	\$0.00 \$0.00	0	\$0.00 \$0.00	0	0.0	\$0.00
PHYSICAL DISABLED WAIVER INDEPENDENT LIVING WAIVER	\$0.00	0	\$0.00	0	0.0	\$0.00 \$0.00
INDEFENDENT LIVING WAIVER	φ0.00	U	φυ.υυ	U	0.0	φυ.υυ
REHAB AND SPECIALTY SERVICES	\$525.479.17	99,491 *	\$5.28	173,054	1.7	\$3.04
AUDIOLOGY SERVICES	\$336.50	14	\$24.04	13	0.9	\$25.88
OPTOMETRIC SERVICES	\$42,823.46	579	\$73.96	2,026	3.5	\$21.14
DURABLE MEDICAL EQUIPMENT	\$123,559.31	468	\$264.02	3,789	8.1	\$32.61
AMBULANCE SERVICES	\$319,621.78	407	\$785.31	10,394	25.5	\$30.75
REHABILITATION CENTER	\$0.00	0	\$0.00	0	0.0	\$0.00
HOSPICE	\$5,394.86	1	\$5,394.86	31	31.0	\$174.03
NON-EMERGENCY TRANS	\$33,163.26	99,450	\$0.33	156,770	1.6	\$0.21
NON-PARTICIPATING PROV	\$0.00	0	\$0.00	0	0.0	\$0.00
COMPREHENSIVE DAY REHAB DISEASE MANAGEMENT	\$0.00 \$580.00	0 20	\$0.00 \$29.00	0 31	0.0 1.5	\$0.00
DISEASE MANAGEMENT	\$560.00	20	\$29.00	31	1.5	\$18.71
BUY-IN PREMIUMS	\$8,442.00	53 **	\$159.28			
PART-A	\$0.00	0	\$0.00			
PART-B	\$8,442.00	53	\$159.28			
MENTAL LIE AL TIL GERVIGES	A4 000 000 55	2 2 4 2 4	A =00.04	05.750	22.2	* 4 = 4 0
MENTAL HEALTH SERVICES	\$1,638,906.55	2,912 *	\$562.81	95,756	32.9	
PRIVATE HOME ICF/ID ID/DD WAIVER	\$0.00 \$26.88	0	\$0.00 \$26.88	0	0.0 4.0	\$0.00 \$6.72
PSYCH REHAB-PRIVATE	\$770,062.83	1,388	\$554.80	25,035	18.0	\$30.76
CSTAR - PRIVATE	\$852,118.27	1,555	\$547.99	69,052	44.4	\$12.34
TARGETED CASE MANAGEMENT	\$16,698.57	61	\$273.75	1,665	27.3	\$10.03
COMMUNITY SUPPORT WAIVER	\$0.00	0	\$0.00	0	0.0	\$0.00
STATE INSTITUTIONS	\$3,127.68	19 *	\$164.61	362	19.0	\$8.64
ICF/INTELLECTUAL DISABILITIES	\$0.00	0	\$0.00	0	0.0	\$0.00
MENTAL HOSPITAL	\$0.00	0	\$0.00	0	0.0	\$0.00
PSYCH CARE UNDER AGE 22	\$0.00	0	\$0.00	0	0.0	\$0.00
PSYCH REHAB-PUBLIC CSTAR - PUBLIC	\$0.00 \$0.00	0	\$0.00 \$0.00	0	0.0	\$0.00 \$0.00
TARGETED CASE MANAGEMENT	\$3,127.68	19	\$0.00 \$164.61	362	19.0	\$8.64
FSD CASE MANAGEMENT	\$0.00	0	\$0.00	0	0.0	\$0.00
	7		+1700		0.0	Ţ2,00
EPSDT SERVICES	\$12,754.62	131 *	\$97.36	265	2.0	\$48.13
EPSDT SCREENINGS	\$251.14	2	\$125.57	2	1.0	\$125.57
EPSDT REFERRAL SERVICES	\$12,503.48	130	\$96.18	263	2.0	\$47.54
EPSDT TARGETED CASE MGMT	\$0.00	0	\$0.00	0	0.0	\$0.00
MANAGED CARE PREMIUMS	\$21.742.04E.EA	65 070 *	¢224.42			
MANAGED CARE FREINING	\$21,743,945.54	65,079 *	\$334.12			
TOTAL	\$46,830,224.73	101,087 *	\$463.27			
	,,==	.,	T			

^{*} Unduplicated total.

^{**} Recipients are not added to the total.

^{***} MO HealthNet for Families activity for both parent and child are in the parent total.

ELIGIBILITY CATEGORY: MO HEALTHNET FOR FAMILIES - CHILDREN

NUMBER OF ELIGIBLES ENROLLED ON 05/31/17: 183,982

			COST PER	UNITS OF	UNITS PER	COST PER
	EXPENDITURES	RECIPIENTS	RECIPIENT	SERVICE	RECIPIENT	SERVICE
NURSING FACILITIES	\$0.00	0 *	\$0.00	0	0.0	\$0.00
HOSPITALS	\$4,512,286.00	8,542 *	\$528.25	36,934	4.3	\$122.17
INPATIENT	\$1,527,731.80	248	\$6,160.21	1,988	8.0	\$768.48
OUTPATIENT	\$2,984,554.20	8,447	\$353.33	34,946	4.1	\$85.40
DENTAL CERVICES	\$179,428.04	1.414 *	¢406.00	E C04	4.0	¢24.50
DENTAL SERVICES	\$179,428.04	1,414	\$126.89	5,681	4.0	\$31.58
PHARMACY	\$8,768,302.91	39,070 *	\$224.43	85,017	2.2	\$103.14
PART D - COPAYS	\$32.36	9 *	\$3.60	0	0.0	\$0.00
PART D-COPATS	φ32.30	9	φ3.00	U	0.0	\$0.00
PHYSICIAN RELATED	\$2,385,995.44	14,510 *	\$164.44	75,806	5.2	\$31.48
PHYSICIAN	\$12,233.31	196	\$62.41	275	1.4	\$44.48
CLINIC FAMILY DI ANNING	\$550,394.89	5,262	\$104.60	48,011	9.1	\$11.46
FAMILY PLANNING X-RAY AND LAB	\$153,513.04 \$81,052.94	1,973 1,180	\$77.81 \$68.69	2,383 2,703	1.2 2.3	\$64.42 \$29.99
NURSE PRACTITIONER	\$8.16	1,100	\$8.16	2,703	1.0	\$8.16
PODIATRY	\$4,217.33	54	\$78.10	85	1.6	\$49.62
CRNA SERVICES	\$0.00	0	\$0.00	0	0.0	\$0.00
RURAL HEALTH CLINICS	\$710,714.38	5,170	\$137.47	7,399	1.4	\$96.06
CASE MANAGEMENT	\$62.63	5	\$12.53	5	1.0	\$12.53
FED QUALIFIED HEALTH CARE PSYCHOLOGIST SERVICES	\$820,655.31 \$53.143.45	2,968 301	\$276.50 \$176.56	13,599 1.345	4.6 4.5	\$60.35 \$39.51
F31CHOLOGIST SERVICES	φοο, 145.45	301	\$170.50	1,343	4.5	\$39.51
IN-HOME SERVICES	\$4,342.03	7 *	\$620.29	973	139.0	\$4.46
HOME HEALTH SERVICES	\$1,494.35	5	\$298.87	53	10.6	\$28.20
ADULT DAY HEALTH CARE	\$1,509.84	1	\$1,509.84	648	648.0	\$2.33
AGED AND DISABLED WAIVER	\$0.00	0	\$0.00	0	0.0	\$0.00
PERSONAL CARE AIDS WAIVER	\$1,337.84 \$0.00	2	\$668.92 \$0.00	272 0	136.0 0.0	\$4.92 \$0.00
PHYSICAL DISABLED WAIVER	\$0.00	0	\$0.00	0	0.0	\$0.00
INDEPENDENT LIVING WAIVER	\$0.00	0	\$0.00	0	0.0	\$0.00
REHAB AND SPECIALTY SERVICES	\$597,967.40	191,215 *	\$3.13	296,541	1.5	\$2.02
AUDIOLOGY SERVICES	\$2,522.94	50	\$50.46	423	8.5	\$5.96
OPTOMETRIC SERVICES DURABLE MEDICAL EQUIPMENT	\$93,842.90 \$197,599.38	1,205 352	\$77.88 \$561.36	4,673 1,776	3.9 5.1	\$20.08 \$111.26
AMBULANCE SERVICES	\$246,217.88	230	\$1,070.51	10,323	44.9	\$23.85
REHABILITATION CENTER	\$3,848.90	9	\$427.66	305	33.9	\$12.62
HOSPICE	\$0.00	0	\$0.00	0	0.0	\$0.00
NON-EMERGENCY TRANS	\$53,900.40	191,195	\$0.28	279,039	1.5	\$0.19
NON-PARTICIPATING PROV	\$0.00	0	\$0.00 \$0.00	0	0.0	\$0.00
COMPREHENSIVE DAY REHAB DISEASE MANAGEMENT	\$0.00 \$35.00	1	\$35.00	2	2.0	\$0.00 \$17.50
BIGE/IGE WINTER IGENERY	ψ00.00	•	φοσ.σο		2.0	ψ17.50
BUY-IN PREMIUMS	\$0.00	0 **	\$0.00			
PART-A	\$0.00	0	\$0.00			
PART-B	\$0.00	0	\$0.00			
MENTAL HEALTH SERVICES	\$2,643,246.51	3,488 *	\$757.81	144,218	41.4	\$18.33
PRIVATE HOME ICF/ID	\$0.00	0	\$0.00	0	0.0	\$0.00
ID/DD WAIVER	\$155,533.12	91	\$1,709.16	14,821	162.9	\$10.49
PSYCH REHAB-PRIVATE	\$1,674,094.50	2,287	\$732.00	47,918	21.0	
CSTAR - PRIVATE TARGETED CASE MANAGEMENT	\$426,236.50	277	\$1,538.76 \$298.14	28,054	101.3	\$15.19
COMMUNITY SUPPORT WAIVER	\$294,858.22 \$92,524.17	989 57	\$298.14 \$1,623.23	33,758 19,667	34.1 345.0	\$8.73 \$4.70
COMMONATE COLLOCAL WAVEN	Ψ02,024.17	51	ψ1,020.20	13,307	0-10.0	ψτ.7 0
STATE INSTITUTIONS	\$222,519.18	392 *	\$567.65	11,828	30.2	\$18.81
ICF/INTELLECTUAL DISABILITIES	\$0.00	0	\$0.00	0	0.0	
MENTAL HOSPITAL PSYCH CARE UNDER AGE 22	\$0.00 \$52.425.40	0	\$0.00 \$17.475.03	0 91	0.0 30.3	
PSYCH CARE UNDER AGE 22 PSYCH REHAB-PUBLIC	\$52,425.10 \$0.00	3	\$17,475.03 \$0.00	0	0.0	
CSTAR - PUBLIC	\$0.00	0	\$0.00	0	0.0	
TARGETED CASE MANAGEMENT	\$100,414.08	387	\$259.47	11,622	30.0	
FSD CASE MANAGEMENT	\$69,680.00	3	\$23,226.67	115	38.3	\$605.91
EDODT CEDVICES	fo co7 5 to co	40.040 ±	M400 = 1	005.071	010	00.11
EPSDT SERVICES EPSDT SCREENINGS	\$2,637,542.33 \$113,728.76	13,218 * 1,133	\$199.54 \$100.38	325,371 2,322	24.6 2.1	\$8.11 \$48.98
EPSDT SCREENINGS EPSDT REFERRAL SERVICES	\$2,523,813.57	1,133	\$100.36	323,049	25.2	\$7.81
EPSDT TARGETED CASE MGMT	\$0.00	0	\$0.00	0	0.0	
MANAGED CARE PREMIUMS	\$20,371,770.59	128,778 *	\$158.19			
TOTAL	\$42,323,432.79	192,285 *	\$220.11			
IOIAL	φ 4 ∠,3∠3,43∠./9	192,260 "	φ ∠∠ U.11			l .

^{*} Unduplicated total.

^{**} Recipients are not added to the total.

^{***} MO HealthNet for Families activity for both parent and child are in the parent total.

ELIGIBILITY CATEGORY: PERMANENTLY & TOTALLY DISABLED NUMBER OF ELIGIBLES ENROLLED ON 05/31/17: 151,828

			COST PER	UNITS OF	UNITS PER	COST PER
	EXPENDITURES	RECIPIENTS	RECIPIENT	SERVICE	RECIPIENT	SERVICE
NURSING FACILITIES	\$28,486,151.08	6,849 *	\$4,159.17	42,606	6.2	\$668.59
HOSPITALS	\$63,598,811.27	50,164 *	\$1,267.82	652,552	13.0	\$97.46
INPATIENT	\$27,942,913.31	3,687	\$7,578.77	41,229	11.2	\$677.75
OUTPATIENT	\$35,655,897.96	49,484	\$720.55	611,323	12.4	\$58.33
		<u>, </u>	·	, i		·
DENTAL SERVICES	\$449,859.17	2,920 *	\$154.06	7,721	2.6	\$58.26
PHARMACY	\$56,282,104.61	78,274 *	\$719.04	583,562	7.5	\$96.45
PART D - COPAYS	\$308,396.58	45,762 *	\$6.74	362,689	7.9	\$0.85
PHYSICIAN RELATED	\$24,915,305.38	95,090 *	\$262.02	1,139,303	12.0	\$21.87
PHYSICIAN CLINIC	\$294,409.93 \$16,398,793.43	3,371 74,086	\$87.34 \$221.35	8,084 970,608	2.4 13.1	\$36.42 \$16.90
FAMILY PLANNING	\$182,851.77	1,697	\$107.75	6,868	4.1	\$26.62
X-RAY AND LAB	\$1,717,459.84	16,949	\$101.33	57,402	3.4	\$29.92
NURSE PRACTITIONER	\$4,287.71	96	\$44.66	149	1.5	\$28.78
PODIATRY	\$171,524.68	3,113	\$55.10	5,938	1.9	\$28.89
CRNA SERVICES	\$0.00	0	\$0.00	0	0.0	\$0.00
RURAL HEALTH CLINICS	\$2,331,212.46	19,017	\$122.59	29,856	1.6	\$78.08
CASE MANAGEMENT	\$500.82	9	\$55.65	10	1.1	\$50.08
FED QUALIFIED HEALTH CARE	\$3,564,026.22	11,459	\$311.02	51,469	4.5	\$69.25
PSYCHOLOGIST SERVICES	\$250,238.52	3,789	\$66.04	8,919	2.4	\$28.06
IN-HOME SERVICES	\$41,247,538.94	33,906 *	\$1,216.53	9,719,281	286.6	\$4.24
HOME HEALTH SERVICES	\$392,478.68	667	\$588.42	42,571	63.8	\$9.22
ADULT DAY HEALTH CARE	\$1,253,557.07	1,194	\$1,049.88	544,059	455.7	\$2.30
AGED AND DISABLED WAIVER	\$242,139.83	781	\$310.04	60,005	76.8	\$4.04
PERSONAL CARE	\$37,705,198.74	31,488	\$1,197.45	8,858,970	281.3	\$4.26
AIDS WAIVER	\$170,324.60	44	\$3,871.01	3,904	88.7	\$43.63
PHYSICAL DISABLED WAIVER	\$1,329,695.25	136	\$9,777.17	169,727	1,248.0	\$7.83
INDEPENDENT LIVING WAIVER	\$154,144.77	151	\$1,020.83	40,045	265.2	\$3.85
REHAB AND SPECIALTY SERVICES	\$10,871,393.33	152.796 *	\$71.15	1,247,403	8.2	\$8.72
AUDIOLOGY SERVICES	\$3,344.22	132,796	\$25.53	1,247,403	2.2	\$11.45
OPTOMETRIC SERVICES	\$324,138.16	4,829	\$67.12	13,628	2.8	\$23.78
DURABLE MEDICAL EQUIPMENT	\$3,500,587.98	16,446	\$212.85	760,470	46.2	\$4.60
AMBULANCE SERVICES	\$3,061,816.22	6,300	\$486.00	134,023	21.3	\$22.85
REHABILITATION CENTER	\$8,431.41	71	\$118.75	913	12.9	\$9.23
HOSPICE	\$1,849,881.03	397	\$4,659.65	12,588	31.7	\$146.96
NON-EMERGENCY TRANS	\$2,117,907.74	150,935	\$14.03	325,118	2.2	\$6.51
NON-PARTICIPATING PROV	\$2,492.57	90	\$27.70	220	2.4	\$11.33
COMPREHENSIVE DAY REHAB DISEASE MANAGEMENT	\$0.00 \$2,794.00	<u>0</u> 95	\$0.00 \$29.41	0 151	0.0 1.6	\$0.00 \$18.50
DISEASE MANAGEMENT	\$2,794.00	90	\$29.41	101	1.0	\$10.50
BUY-IN PREMIUMS	\$11,034,820.80	77,583 **	\$142.23			
PART-A	\$5,224.00	14	\$373.14			
PART-B	\$11,029,596.80	77,569	\$142.19			
MENTAL HEALTH SERVICES	\$86,044,538.76	32,242 *	\$2,668.71	4,011,463	124.4	\$21.45
PRIVATE HOME ICF/ID	\$529,347.42	74	\$7,153.34	2,040	27.6	\$259.48
ID/DD WAIVER	\$58,115,812.81	7,869	\$7,385.41	1,777,810	225.9	\$32.69
PSYCH REHAB-PRIVATE	\$16,921,462.48	18,250	\$927.20		41.5	\$22.36
CSTAR - PRIVATE	\$1,309,763.44	2,000	\$654.88		49.5	\$13.22
TARGETED CASE MANAGEMENT	\$4,361,994.81	10,618	\$410.81	503,597	47.4	\$8.66
COMMUNITY SUPPORT WAIVER	\$4,806,157.80	2,007	\$2,394.70	872,277	434.6	\$5.51
STATE INSTITUTIONS	\$6,561,587.37	3,097 *	\$2,118.69	104,299	33.7	\$62.91
ICF/INTELLECTUAL DISABILITIES	\$5,655,931.15	259	\$21,837.57	7,910	30.5	\$715.04
MENTAL HOSPITAL	\$0.00	0	\$0.00	0	0.0	\$0.00
PSYCH CARE UNDER AGE 22	\$73,890.14	6	\$12,315.02		19.5	\$631.54
PSYCH REHAB-PUBLIC	\$0.00	0	\$0.00		0.0	\$0.00
CSTAR - PUBLIC	\$0.00	0	\$0.00		***	\$0.00
TARGETED CASE MANAGEMENT FSD CASE MANAGEMENT	\$831,766.08 \$0.00	2,832 0	\$293.70 \$0.00		34.0 0.0	\$8.64 \$0.00
	ψο.οσ		ψ0.00		3.0	ψ5.50
EPSDT SERVICES	\$2,634,256.33	2,209 *	\$1,192.51	493,215	223.3	\$5.34
EPSDT SCREENINGS	\$8,299.65	68	\$122.05		1.8	\$69.16
EPSDT REFERRAL SERVICES	\$2,625,956.68	2,194	\$1,196.88		224.8	\$5.33
EPSDT TARGETED CASE MGMT	\$0.00	0	\$0.00	0	0.0	\$0.00
MANAGED CARE PREMIUMS	\$0.00	0 *	\$0.00			
			·			
TOTAL	\$332,434,763.62	168,176 *	\$1,976.71			

^{*} Unduplicated total.

^{**} Recipients are not added to the total.

ELIGIBILITY CATEGORY: AID TO THE BLIND NUMBER OF ELIGIBLES ENROLLED ON 05/31/17: 1,049

NURSING FACILITIES \$68,381.71 RECIPIENT SERVICE RECIPIENT	\$274.63 \$274.63 \$63.78 \$929.33 \$47.88
NURSING FACILITIES \$68,381.71 16 * \$4,273.86 249 15.6	\$274.63 \$63.78 \$929.33 \$47.88
INPATIENT	\$929.33 \$47.88
INPATIENT	\$929.33 \$47.88
OUTPATIENT \$88,621.95 263 \$336.97 1,851 7.0	\$47.88
DENTAL SERVICES \$3,336.31 37	
PHARMACY	\$57.52
PART D - COPAYS \$1.811.92 361 * \$5.02 2.531 7.0 PHYSICIAN RELATED \$113,408.09 553 * \$205.08 6.167 11.2 PHYSICIAN \$1.031.33 18 \$57.30 28 1.6 CLINIC \$86,428.76 445 \$194.22 5.523 12.4 FAMILY PLANNING \$810.47 5 \$162.09 4 0.8 X-RAY AND LAB \$4.445.24 54 \$82.32 216 4.0 NURSE PRACTITIONER \$0.00 0 \$0.00 0 \$0.00 PODIATRY \$439.45 20 \$21.97 33 1.6 CRNA SERVICES \$0.00 0 \$0.00 0 \$0.00 RURAL HEALTH CLINICS \$6,551.76 89 \$73.62 121 1.4 CASE MANAGEMENT \$0.00 0 \$0.00 0 \$0.00 0 \$0.00 0 \$0.00 0 \$0.00 0 \$0.00 1 \$0.00 1 \$0.00 1 \$0.00 1 \$0.00 1 \$0.00 1 \$0.00 1 \$0.00 1 \$0.00 1 \$0.00 1 \$0.00 1 \$0.00 1 \$0.00 1 \$0.00 1 \$0.00 1 \$0.00 1 \$0.00 1 \$0.00 1 \$0.00 1 \$0.00 1 \$0.00 1 \$0.00 1 \$0.00 1 \$0.00 1 \$0.00 2 \$0.00 1 \$0.00 1 \$0.00 2 \$0.00 1 \$0.00 1 \$0.00 1 \$0.00 1 \$0.00 1 \$0.00 1 \$0.00 1 \$0.00 1 \$0.00 1 \$0.00 1 \$0.00 1 \$0.00 1 \$0.00 1 \$0.00 1 \$0.00 1 \$0.00 1 \$0.00 1 \$0.00 1 \$0.00 1 \$0.00 1 \$0.00 1 \$0.00 1 \$0.00 1 \$0.00 1 \$0.00 1 \$0.00 1 \$0.00 1 \$0.00 1 \$0.00 1 \$0.00 1 \$0.00 1 \$0.00 1 \$0.00 1 \$0.00 1 \$0.00 1 \$0.00 1 \$0.00 1 \$0.00 1 \$0.00 1 \$0.00 1 \$0.00 1 \$0.00 1 \$0.00 1 \$0.00 1 \$0.00 1 \$0.00 1 \$0.00 1 \$0.00 1 \$0.00 1 \$0.00 1 \$0.00 1 \$0.00 1 \$0.00 1 \$0.00 1 \$0.00 1 \$0.00 1 \$0.00 1 \$0.00 1 \$0.00 1 \$0.00 1 \$0.00 1 \$0.00 1 \$0.00 1 \$0.00 1 \$0.00 1 \$0.00 1 \$0.00 1 \$0.00 1 \$0.00 1 \$0.00 1 \$0.00 1 \$0.00 1 \$0.00 1 \$0.00 1 \$0.00 1 \$0.00 1 \$0.00 1 \$0.00 1 \$0.00 1 \$0.00 1 \$0.00 1 \$0.00 1 \$0.00 1 \$0.00 1 \$0.00 1 \$0.00 1 \$0.00 1 \$0.00 1 \$0.00 1 \$0.00 1 \$0.00 1 \$0.00 1 \$0.00 1 \$0.00 1 \$0.00 1 \$0.00 1 \$0.00 1 \$0.00 1 \$0.00 1 \$0.00 1 \$0.00 1 \$0.00 1 \$0.00 1 \$0.00 1 \$0.00 1 \$0.00 1 \$0.00 1 \$0.00 1 \$0.00 1 \$0.00 1 \$0.00 1 \$0.00 1 \$0.00 1 \$0.00 1 \$0.00 1 \$0.00 1 \$0.00 1 \$0.00 1 \$0.00 1 \$0.00 1 \$0.00 1 \$0.00 1 \$0.00 1 \$0.00 1 \$0.00 1 \$0.00 1 \$0.00 1 \$0.00 1 \$0.00 1 \$0.00 1 \$0.00 1 \$0.00 1 \$0.00 1 \$0.00 1 \$0.00 1 \$0.00 1 \$0.00 1 \$0.00 1 \$0.00	
PHYSICIAN RELATED \$113,408.09 553 * \$205.08 6,167 11.2 PHYSICIAN \$1,031.33 18 \$557.30 28 1.6 CLINIC \$86,428.76 445 \$194.22 5,523 12.4 FAMILY PLANNING \$810.47 5 \$162.09 4 0.8 FAMILY PLANNING \$810.47 5 \$162.09 4 0.8 X-RAY AND LAB \$44.45.24 54 \$82.32 216 4.0 NURSE PRACTITIONER \$0.00 0 \$0.00 0 0.0 PODIATRY \$439.45 20 \$21.97 33 1.6 CRNA SERVICES \$0.00 0 \$0.00 0 0.0 RURAL HEALTH CLINICS \$6,551.76 89 \$73.62 121 1.4 CASE MANAGEMENT \$0.00 0 \$0.00 0 0.0 FED QUALIFIED HEALTH CARE \$12.877.92 52 \$247.65 206 4.0 PSYCHOLOGIST SERVICES \$690,341.96 483 * \$1,429.28 164.891 341.4 HOME HEALTH SERVICES \$317.96 1 \$317.96 4 4.0 HOME HEALTH SERVICES \$317.96 1 \$317.96 4 4.0 ADULT DAY HEALTH CARE \$15,717.51 17 \$924.27 6,828 401.6 AGED AND DISABLED WAIVER \$31.617.17 53 \$596.55 8,246 155.6 PERSONAL CARE \$627.911.41 448 \$1,401.59 147,956 330.3 AIDS PRICE \$11.871.00 0 0 0 0 0.0 PHYSICAL DISABLED WAIVER \$14.631.06 3 \$4,877.02 1,841 613.7 INDEPENDENT LIVING WAIVER \$15.15.85 1 10.088 * \$37.01 10.867 9.9 AUDICL DAY HEALTH SERVICES \$40.633.36 1,098 * \$37.01 10.867 9.9 AUDICL DAY SERVICES \$1.101.46 3 \$367.15 8 2.7 OPTOMETRIC SERVICES \$1.101.46 3 \$865.78 94 2.9	\$71.99
PHYSICIAN	\$0.72
PHYSICIAN	\$18.39
CLINIC \$86,428.76 445 \$194.22 5,523 12.4 FAMILY PLANNING \$810.47 5 \$162.09 4 0.8 X-RAY AND LAB \$4,445.24 54 \$82.32 216 4.0 NURSE PRACTITIONER \$0.00 0 \$0.00 0 0.0 PODIATRY \$439.45 20 \$21.97 33 1.6 CRNA SERVICES \$0.00 0 \$0.00 0 0.00 RURAL HEALTH CLINICS \$6,551.76 89 \$73.62 121 1.4 CASE MANAGEMENT \$0.00 0 \$0.00 0 0.0 FED QUALIFIED HEALTH CARE \$12,877.92 52 \$247.65 206 4.0 PSYCHOLOGIST SERVICES \$823.16 17 \$48.42 36 2.1 IN-HOME SERVICES \$690,341.96 483* \$1,429.28 164,891 341.4 HOME HEALTH SERVICES \$317.96 1 \$317.96 4 4.0 ADULT DAY HEALTH CARE \$15,712.51	\$36.83
FAMILY PLANNING	\$15.65
NURSE PRACTITIONER	\$202.62
PODIATRY	\$20.58
CRNA SERVICES \$0.00 0 \$0.00 0 0.0 RURAL HEALTH CLINICS \$6,551.76 89 \$73.62 121 1.4 CASE MANAGEMENT \$0.00 0 \$0.00 0 0.0 FED QUALIFIED HEALTH CARE \$12,877.92 52 \$247.65 206 4.0 PSYCHOLOGIST SERVICES \$823.16 17 \$48.42 36 2.1 IN-HOME SERVICES \$690,341.96 483 * \$1,429.28 164,891 341.4 HOME HEALTH SERVICES \$690,341.96 1 \$317.96 4 4.0 ADULT DAY HEALTH CARE \$15,712.51 17 \$924.27 6,828 401.6 AGED AND DISABLED WAIVER \$31,617.17 53 \$596.55 8,246 155.6 PERSONAL CARE \$627,911.41 448 \$1,401.59 147,956 330.3 AIDS WAIVER \$0.00 0 \$0.00 0 0.0 PHYSICAL DISABLED WAIVER \$14,631.06 3 \$4,877.02 1,841 613.7	\$0.00
RURAL HEALTH CLINICS \$6,551.76 89 \$73.62 121 1.4 CASE MANAGEMENT \$0.00 0 \$0.00 0 0.0 FED QUALIFIED HEALTH CARE \$12,877.92 52 \$247.65 206 4.0 PSYCHOLOGIST SERVICES \$823.16 17 \$48.42 36 2.1 IN-HOME SERVICES \$690,341.96 483 * \$1,429.28 164,891 341.4 HOME HEALTH SERVICES \$317.96 1 \$317.96 4 4.0 ADULT DAY HEALTH CARE \$15,712.51 17 \$924.27 6,828 401.6 AGED AND DISABLED WAIVER \$31,617.17 53 \$596.55 8,246 155.6 PERSONAL CARE \$627,911.41 448 \$1,401.59 147,956 330.3 AIDS WAIVER \$0.00 0 \$0.00 0 0.0 PHYSICAL DISABLED WAIVER \$14,631.06 3 \$4,877.02 1,841 613.7 INDEPENDENT LIVING WAIVER \$151.85 1 \$151.85 16 16.0 REHAB AND SPECIALTY SERVICES \$40,633.36 1,098 * \$37.01 10,867 9.9 AUDIOLOGY SERVICES \$2,830.72 33 \$85.78 94 2.9	\$13.32
CASE MANAGEMENT \$0.00 0 \$0.00 0 0.0 FED QUALIFIED HEALTH CARE \$12,877.92 52 \$247.65 206 4.0 PSYCHOLOGIST SERVICES \$823.16 17 \$48.42 36 2.1 IN-HOME SERVICES \$690,341.96 483 * \$1,429.28 164,891 341.4 HOME HEALTH SERVICES \$317.96 1 \$317.96 4 4.0 ADULT DAY HEALTH CARE \$15,712.51 17 \$924.27 6,828 401.6 AGED AND DISABLED WAIVER \$31,617.17 53 \$596.55 8,246 155.6 PERSONAL CARE \$627,911.41 448 \$1,401.59 147,956 330.3 AIDS WAIVER \$0.00 0 \$0.00 0 0.0 PHYSICAL DISABLED WAIVER \$14,631.06 3 \$4,877.02 1,841 613.7 INDEPENDENT LIVING WAIVER \$151.85 1 \$151.85 16 16.0 REHAB AND SPECIALTY SERVICES \$40,633.36 1,098 * \$37.01 10,867	\$0.00
FED QUALIFIED HEALTH CARE \$12,877.92 52 \$247.65 206 4.0 PSYCHOLOGIST SERVICES \$823.16 17 \$48.42 36 2.1 IN-HOME SERVICES \$690,341.96 483 * \$1,429.28 164,891 341.4 HOME HEALTH SERVICES \$317.96 1 \$317.96 4 4.0 ADULT DAY HEALTH CARE \$15,712.51 17 \$924.27 6,828 401.6 AGED AND DISABLED WAIVER \$31,617.17 53 \$596.55 8,246 155.6 PERSONAL CARE \$627,911.41 448 \$1,401.59 147,956 330.3 AIDS WAIVER \$0.00 0 \$0.00 0 0.0 PHYSICAL DISABLED WAIVER \$14,631.06 3 \$4,877.02 1,841 613.7 INDEPENDENT LIVING WAIVER \$151.85 1 \$151.85 16 16.0 REHAB AND SPECIALTY SERVICES \$40,633.36 1,098 * \$37.01 10,867 9.9 AUDIOLOGY SERVICES \$1,101.46 3 \$367.15 <td< td=""><td>\$54.15</td></td<>	\$54.15
PSYCHOLOGIST SERVICES \$823.16	\$0.00
IN-HOME SERVICES \$690,341.96 483 * \$1,429.28 164,891 341.4 HOME HEALTH SERVICES \$317.96 1 \$317.96 4 4.0 ADULT DAY HEALTH CARE \$15,712.51 17 \$924.27 6,828 401.6 AGED AND DISABLED WAIVER \$31,617.17 53 \$596.55 8,246 155.6 PERSONAL CARE \$627,911.41 448 \$1,401.59 147,956 330.3 AIDS WAIVER \$0.00 0 \$0.00 0 0.0 PHYSICAL DISABLED WAIVER \$14,631.06 3 \$4,877.02 1,841 613.7 INDEPENDENT LIVING WAIVER \$151.85 1 \$151.85 16 16.0 REHAB AND SPECIALTY SERVICES \$40,633.36 1,098 * \$37.01 10,867 9.9 AUDIOLOGY SERVICES \$1,101.46 3 \$367.15 8 2.7 OPTOMETRIC SERVICES \$2,830.72 33 \$85.78 94 2.9	\$62.51 \$22.87
HOME HEALTH SERVICES \$317.96	\$22.61
HOME HEALTH SERVICES \$317.96	\$4.19
ADULT DAY HEALTH CARE \$15,712.51 17 \$924.27 6,828 401.6 AGED AND DISABLED WAIVER \$31,617.17 53 \$596.55 8,246 155.6 PERSONAL CARE \$627,911.41 448 \$1,401.59 147,956 330.3 AIDS WAIVER \$0.00 0 \$0.00 0 0.0 PHYSICAL DISABLED WAIVER \$14,631.06 3 \$4,877.02 1,841 613.7 INDEPENDENT LIVING WAIVER \$151.85 1 \$151.85 16 16.0 REHAB AND SPECIALTY SERVICES \$40,633.36 1,098 * \$37.01 10,867 9.9 AUDIOLOGY SERVICES \$1,101.46 3 \$367.15 8 2.7 OPTOMETRIC SERVICES \$2,830.72 33 \$85.78 94 2.9	\$79.49
AGED AND DISABLED WAIVER \$31,617.17 53 \$596.55 8,246 155.6 PERSONAL CARE \$627,911.41 448 \$1,401.59 147,956 330.3 AIDS WAIVER \$0.00 0 \$0.00 0 0.0 PHYSICAL DISABLED WAIVER \$14,631.06 3 \$4,877.02 1,841 613.7 INDEPENDENT LIVING WAIVER \$151.85 1 \$151.85 16 16.0 REHAB AND SPECIALTY SERVICES \$40,633.36 1,098 * \$37.01 10,867 9.9 AUDIOLOGY SERVICES \$1,101.46 3 \$367.15 8 2.7 OPTOMETRIC SERVICES \$2,830.72 33 \$85.78 94 2.9	\$2.30
AIDS WAIVER \$0.00 0 \$0.00 0 0.00 PHYSICAL DISABLED WAIVER \$14,631.06 3 \$4,877.02 1,841 613.7 INDEPENDENT LIVING WAIVER \$151.85 1 \$151.85 16 16.0 REHAB AND SPECIALTY SERVICES \$40,633.36 1,098 * \$37.01 10,867 9.9 AUDIOLOGY SERVICES \$1,101.46 3 \$367.15 8 2.7 OPTOMETRIC SERVICES \$2,830.72 33 \$85.78 94 2.9	\$3.83
PHYSICAL DISABLED WAIVER \$14,631.06 3 \$4,877.02 1,841 613.7 INDEPENDENT LIVING WAIVER \$151.85 1 \$151.85 16 16.0 REHAB AND SPECIALTY SERVICES \$40,633.36 1,098 * \$37.01 10,867 9.9 AUDIOLOGY SERVICES \$1,101.46 3 \$367.15 8 2.7 OPTOMETRIC SERVICES \$2,830.72 33 \$85.78 94 2.9	\$4.24
INDEPENDENT LIVING WAIVER \$151.85 1 \$151.85 16 16.0	\$0.00
REHAB AND SPECIALTY SERVICES \$40,633.36 1,098 * \$37.01 10,867 9.9 AUDIOLOGY SERVICES \$1,101.46 3 \$367.15 8 2.7 OPTOMETRIC SERVICES \$2,830.72 33 \$85.78 94 2.9	\$7.95
AUDIOLOGY SERVICES \$1,101.46 3 \$367.15 8 2.7 OPTOMETRIC SERVICES \$2,830.72 33 \$85.78 94 2.9	\$9.49
AUDIOLOGY SERVICES \$1,101.46 3 \$367.15 8 2.7 OPTOMETRIC SERVICES \$2,830.72 33 \$85.78 94 2.9	A = -
OPTOMETRIC SERVICES \$2,830.72 33 \$85.78 94 2.9	\$3.74
	\$137.68 \$30.11
DONABLE MEDICAL EQUITIMENT \$6,100.01 110 \$70.33 7,204 02.01	\$1.12
AMBULANCE SERVICES \$14,225.38 37 \$384.47 1,207 32.6	\$11.79
REHABILITATION CENTER \$0.00 0 \$0.00 0 0.0	\$0.00
HOSPICE \$0.00 0 \$0.00 0 0.0	\$0.00
NON-EMERGENCY TRANS \$14,315.19 1,087 \$13.17 2,294 2.1	\$6.24
NON-PARTICIPATING PROV \$0.00 0 \$0.00 0 0.0	\$0.00
COMPREHENSIVE DAY REHAB \$0.00 0 \$0.00 0 0.0	\$0.00
DISEASE MANAGEMENT \$0.00 0 \$0.00	\$0.00
BUY-IN PREMIUMS \$97,925.00 673 ** \$145.51	
PART-A \$2,065.00 5 \$413.00	
PART-B \$95,860.00 668 \$143.50	
	045.04
MENTAL HEALTH SERVICES \$270,871.88 107 * \$2,531.51 18,052 168.7	\$15.01
PRIVATE HOME ICF/ID \$0.00 0 \$0.00 0 0.0	\$0.00
ID/DD WAIVER \$185,121.39 27 \$6,856.35 7,909 292.9 PSYCH REHAB-PRIVATE \$29,923.53 40 \$748.09 1,526 38.2	\$23.41 \$19.61
CSTAR - PRIVATE \$5,634.33 10 \$563.43 376 37.6	\$14.98
TARGETED CASE MANAGEMENT \$19.319.04 51 \$378.80 2.236 43.8	\$8.64
COMMUNITY SUPPORT WAIVER \$30,873.59 16 \$1,929.60 6,005 375.3	\$5.14
STATE INSTITUTIONS \$4,268.16 14 * \$304.87 494 35.3	\$8.64
ICF/INTELLECTUAL DISABILITIES \$0.00 0 \$0.00 0 0.00	\$0.00
MENTAL HOSPITAL \$0.00 0 \$0.00 0 0.0	\$0.00
PSYCH CARE UNDER AGE 22 \$0.00 0 \$0.00 0 0.0	\$0.00
PSYCH REHAB-PUBLIC \$0.00 0 \$0.00 0 0.0	\$0.00
CSTAR - PUBLIC \$0.00 0 \$0.00 0 0.0 TARGETED CASE MANAGEMENT \$4,268,16 14 \$304,87 494 35.3	\$0.00
TARGETED CASE MANAGEMENT \$4,268.16 14 \$304.87 494 35.3 FSD CASE MANAGEMENT \$0.00 0 \$0.00 0 0 0	\$8.64 \$0.00
EDENT SERVICES 070 0 1 00 110	#0.01
EPSDT SERVICES \$76.39 3 * \$25.46 33 11.0 EPSDT SCREENINGS \$0.00 0 \$0.00 0 0	\$2.31 \$0.00
EPSDT SCREENINGS \$0.00 0 \$0.00 0 0.0 EPSDT REFERRAL SERVICES \$76.39 3 \$25.46 33 11.0	\$0.00 \$2.31
EPSDT REFERRAL SERVICES \$76.39 3 \$25.46 33 11.0 EPSDT TARGETED CASE MGMT \$0.00 0 \$0.00 0 0 0 0 0 0 0 0 0 0 0 0 0 0 0 0 0 0 0 0 0 0 0 0 0 0 0 0 0 0 0 0 0 0 0 0 0 0 0 0 0 0 0 0 0 0 0 0 0 0 0 0 0 0 0 0 0 0 0 0 0 0 0 0 0 0 0 0 0 0 0 0 0 0 0 0 0 0 0 0 0 0 0 0 0 0 0 0 0 0 0 0 <td< td=""><td>\$2.31</td></td<>	\$2.31
φσ σ φυ.σ σ σ σ σ σ σ σ σ σ σ σ σ σ σ σ σ σ σ	Ψ0.00
MANAGED CARE PREMIUMS \$0.00 0 * \$0.00	
TOTAL \$1,654,607.52 1,133 * \$1,460.38	

^{*} Unduplicated total.

^{**} Recipients are not added to the total.

ELIGIBILITY CATEGORY: SPECIFIED LOW-INCOME MEDICARE BENEFICIARY NUMBER OF ELIGIBLES ENROLLED ON 05/31/17:

			COST PER	UNITS OF	UNITS PER	COST PER
	EXPENDITURES	RECIPIENTS	RECIPIENT	SERVICE	RECIPIENT	SERVICE
NURSING FACILITIES	\$0.00	0 *	\$0.00	0	0.0	\$0.00
HOSPITALS	\$0.00	0 *	\$0.00	0	0.0	\$0.00
INPATIENT	\$0.00	0	\$0.00	0	0.0	\$0.00
OUTPATIENT	\$0.00	0	\$0.00	0	0.0	\$0.00
						·
DENTAL SERVICES	\$0.00	0 *	\$0.00	0	0.0	\$0.00
PHARMACY	\$0.00	0 *	\$0.00	0	0.0	\$0.00
THANMACT	ψ0.00	U	ψ0.00	J	0.0	ψ0.00
PART D - COPAYS	\$0.00	0 *	\$0.00	0	0.0	\$0.00
PHYSICIAN RELATED	\$0.00	0 *	\$0.00	0	0.0	\$0.00
PHYSICIAN CLINIC	\$0.00 \$0.00	0	\$0.00 \$0.00	0	0.0	\$0.00 \$0.00
FAMILY PLANNING	\$0.00	0	\$0.00	0	0.0	\$0.00
X-RAY AND LAB	\$0.00	0	\$0.00	0		\$0.00
NURSE PRACTITIONER	\$0.00	0	\$0.00	0	0.0	\$0.00
PODIATRY	\$0.00	0	\$0.00	0	0.0	\$0.00
CRNA SERVICES	\$0.00	0	\$0.00	0	0.0	\$0.00
RURAL HEALTH CLINICS CASE MANAGEMENT	\$0.00 \$0.00	0	\$0.00 \$0.00	0	0.0	\$0.00 \$0.00
FED QUALIFIED HEALTH CARE	\$0.00	0	\$0.00	0	0.0	\$0.00
PSYCHOLOGIST SERVICES	\$0.00	0	\$0.00	0	0.0	\$0.00
IN-HOME SERVICES	\$0.00	0 *	\$0.00	0	0.0	\$0.00
HOME HEALTH SERVICES	\$0.00	0	\$0.00	0	0.0	\$0.00
ADULT DAY HEALTH CARE AGED AND DISABLED WAIVER	\$0.00 \$0.00	0	\$0.00 \$0.00	0	0.0	\$0.00 \$0.00
PERSONAL CARE	\$0.00	0	\$0.00	0	0.0	\$0.00
AIDS WAIVER	\$0.00	0	\$0.00	0	0.0	\$0.00
PHYSICAL DISABLED WAIVER	\$0.00	0	\$0.00	0	0.0	\$0.00
INDEPENDENT LIVING WAIVER	\$0.00	0	\$0.00	0	0.0	\$0.00
DELLAR AND ORDER AT SERVICES	40.00	0.4	* ***********************************		2.2	00.00
REHAB AND SPECIALTY SERVICES AUDIOLOGY SERVICES	\$0.00 \$0.00	0 *	\$0.00 \$0.00	0	0.0	\$0.00 \$0.00
OPTOMETRIC SERVICES	\$0.00	0	\$0.00	0	0.0	\$0.00
DURABLE MEDICAL EQUIPMENT	\$0.00	0	\$0.00	0	0.0	\$0.00
AMBULANCE SERVICES	\$0.00	0	\$0.00	0	0.0	\$0.00
REHABILITATION CENTER	\$0.00	0	\$0.00	0	0.0	\$0.00
HOSPICE	\$0.00	0	\$0.00	0	0.0	\$0.00
NON-EMERGENCY TRANS NON-PARTICIPATING PROV	\$0.00 \$0.00	0	\$0.00 \$0.00	0	0.0	\$0.00 \$0.00
COMPREHENSIVE DAY REHAB	\$0.00	0	\$0.00	0	0.0	\$0.00
DISEASE MANAGEMENT	\$0.00	0	\$0.00	0	0.0	\$0.00
BUY-IN PREMIUMS	\$1,085,054.30	7,383 **	\$146.97			
PART-A	\$11,873.60	26	\$456.68			
PART-B	\$1,073,180.70	7,357	\$145.87			
MENTAL HEALTH SERVICES	\$0.00	0 *	\$0.00	0	0.0	\$0.00
PRIVATE HOME ICF/ID	\$0.00	0	\$0.00	0		\$0.00
ID/DD WAIVER	\$0.00	0	\$0.00	0	0.0	\$0.00
PSYCH REHAB-PRIVATE	\$0.00	0	\$0.00	0		\$0.00
CSTAR - PRIVATE	\$0.00	0	\$0.00	0		\$0.00
TARGETED CASE MANAGEMENT COMMUNITY SUPPORT WAIVER	\$0.00 \$0.00	0	\$0.00 \$0.00	0		\$0.00 \$0.00
COMMONITI SOLI ORI WAIVER	ψ0.00	U	ψ0.00	J	0.0	ψ0.00
STATE INSTITUTIONS	\$0.00	0 *	\$0.00	0	0.0	\$0.00
ICF/INTELLECTUAL DISABILITIES	\$0.00	0	\$0.00	0	0.0	\$0.00
MENTAL HOSPITAL	\$0.00	0	\$0.00	0		\$0.00
PSYCH CARE UNDER AGE 22	\$0.00	0	\$0.00	0		*
PSYCH REHAB-PUBLIC CSTAR - PUBLIC	\$0.00 \$0.00	0	\$0.00 \$0.00	0		\$0.00 \$0.00
TARGETED CASE MANAGEMENT	\$0.00	0	\$0.00	0		\$0.00
FSD CASE MANAGEMENT	\$0.00	0	\$0.00	0		\$0.00
EPSDT SERVICES	\$0.00	0 *	\$0.00	0	0.0	\$0.00
EPSDT SCREENINGS EPSDT REFERRAL SERVICES	\$0.00 \$0.00	0	\$0.00 \$0.00	0		\$0.00
EPSDT TARGETED CASE MGMT	\$0.00 \$0.00	0	\$0.00	0		\$0.00 \$0.00
LI COL MICHEL ONCE MICHIE	ψ0.00	<u> </u>	ψ0.00	0	0.0	ψ0.00
MANAGED CARE PREMIUMS	\$0.00	0 *	\$0.00			
TOTAL	\$1,085,054.30	0 *	\$0.00			

^{*} Unduplicated total. ** Recipients are not added to the total.

Note: SLMB Recipients do not receive MO HealthNet benefits. They only receive payment for Part A and B Medicare premiums.

ELIGIBILITY CATEGORY: MO HEALTHNET FOR PREGNANT WOMEN (MAF INCOME LIMIT) NUMBER OF ELIGIBLES ENROLLED ON 05/31/17: 9,251

			COST PER	UNITS OF	UNITS PER	COST PER
	EXPENDITURES	RECIPIENTS	RECIPIENT	SERVICE	RECIPIENT	SERVICE
NURSING FACILITIES	\$0.00	0 *	\$0.00	0	0.0	\$0.00
HOSPITALS	\$2,089,924.44	2,883 *	\$724.91	21,179	7.4	\$98.68
INPATIENT	\$997,095.93	368	\$2,709.50	1,423	3.9	\$700.70
OUTPATIENT	\$1,092,828.51	2,741	\$398.70	19,756	7.2	\$55.32
DENTAL OFFICE	\$7,280,30	48 *	Φ454.07	157	2.2	¢40.07
DENTAL SERVICES	\$7,260.30	40	\$151.67	157	3.3	\$46.37
PHARMACY	\$938,716.33	4,456 *	\$210.66	10,456	2.4	\$89.78
PART D - COPAYS	\$87.55	25 *	\$3.50	114	4.6	\$0.77
TAKT B - GOT ATO	ψ01.00	25	ψ3.30	114	4.0	ψ0.11
PHYSICIAN RELATED	\$1,275,935.33	4,225 *	\$302.00	59,834	14.2	\$21.32
PHYSICIAN	\$31,721.33	108	\$293.72	191	1.8	\$166.08
CLINIC FAMILY PLANNING	\$561,533.04 \$148,673.92	2,694 698	\$208.44 \$213.00	48,371 3,926	18.0 5.6	\$11.61 \$37.87
X-RAY AND LAB	\$146,673.92	917	\$112.52	3,926	3.5	\$37.87
NURSE PRACTITIONER	\$0.00	0	\$0.00	0,100	0.0	\$0.00
PODIATRY	\$560.95	4	\$140.24	9	2.3	\$62.33
CRNA SERVICES	\$0.00	0	\$0.00	0	0.0	\$0.00
RURAL HEALTH CLINICS	\$154,371.43	690	\$223.73	1,476	2.1	\$104.59
CASE MANAGEMENT	\$5,602.01	159	\$35.23	189	1.2	\$29.64
FED QUALIFIED HEALTH CARE PSYCHOLOGIST SERVICES	\$267,093.49 \$3,194.49	704 24	\$379.39 \$133.10	2,439 68	3.5 2.8	\$109.51 \$46.98
7 OTOTIOLOGIST SERVICES	φ5, 134.49	24	φ133.10	00	2.0	φ+0.90
IN-HOME SERVICES	\$29,012.23	20 *	\$1,450.61	7,150	357.5	\$4.06
HOME HEALTH SERVICES	\$0.00	0	\$0.00	0	0.0	\$0.00
ADULT DAY HEALTH CARE	\$0.00	0	\$0.00	0	0.0	\$0.00
AGED AND DISABLED WAIVER	\$0.00	0	\$0.00	0	0.0	\$0.00
PERSONAL CARE AIDS WAIVER	\$29,012.23 \$0.00	20 0	\$1,450.61 \$0.00	7,150 0	357.5 0.0	\$4.06 \$0.00
PHYSICAL DISABLED WAIVER	\$0.00	0	\$0.00	0	0.0	\$0.00
INDEPENDENT LIVING WAIVER	\$0.00	0	\$0.00	0	0.0	\$0.00
REHAB AND SPECIALTY SERVICES	\$99,695.89	11,204 *	\$8.90	30,428	2.7	\$3.28
AUDIOLOGY SERVICES OPTOMETRIC SERVICES	\$0.00 \$5,681.98	0 72	\$0.00 \$78.92	0 269	0.0 3.7	\$0.00 \$21.12
DURABLE MEDICAL EQUIPMENT	\$2,286.28	23	\$99.40	188	8.2	\$12.16
AMBULANCE SERVICES	\$87,008.53	101	\$861.47	2,989	29.6	\$29.11
REHABILITATION CENTER	\$54.08	1	\$54.08	2	2.0	\$27.04
HOSPICE	\$0.00	0	\$0.00	0	0.0	\$0.00
NON-EMERGENCY TRANS	\$4,665.02	11,187	\$0.42	26,980	2.4	\$0.17
NON-PARTICIPATING PROV COMPREHENSIVE DAY REHAB	\$0.00 \$0.00	0	\$0.00 \$0.00	0	0.0	\$0.00 \$0.00
DISEASE MANAGEMENT	\$0.00	0	\$0.00	0	0.0	\$0.00
SIGE IN THE COMMENT	Ψ0.00	Ů	Ψ0.00		0.0	Ψ0.00
BUY-IN PREMIUMS	\$0.00	0 **	\$0.00			
PART-A	\$0.00	0	\$0.00			
PART-B	\$0.00	0	\$0.00			
MENTAL HEALTH SERVICES	\$250,020.69	419 *	\$596.71	17,058	40.7	\$14.66
PRIVATE HOME ICF/ID	\$0.00	0	\$0.00		0.0	\$0.00
ID/DD WAIVER	\$276.48	2	\$138.24	32	16.0	\$8.64
PSYCH REHAB-PRIVATE	\$89,380.34	148	\$603.92		15.9	\$37.95
CSTAR - PRIVATE TARGETED CASE MANAGEMENT	\$155,778.35	267	\$583.44		52.6	\$11.09
COMMUNITY SUPPORT WAIVER	\$3,078.54 \$1,506.98	17 2	\$181.09 \$753.49		19.2 150.5	\$9.44 \$5.01
GOMMONT COLL ON WAIVER	ψ1,000.00		ψ100.40	301	100.0	ψ0.01
STATE INSTITUTIONS	\$1,183.68	7 *	\$169.10	137	19.6	\$8.64
ICF/INTELLECTUAL DISABILITIES	\$0.00	0	\$0.00		0.0	\$0.00
MENTAL HOSPITAL	\$0.00	0	\$0.00		0.0	\$0.00
PSYCH CARE UNDER AGE 22 PSYCH REHAB-PUBLIC	\$0.00 \$0.00	0	\$0.00 \$0.00		0.0	\$0.00 \$0.00
CSTAR - PUBLIC	\$0.00	0	\$0.00			\$0.00
TARGETED CASE MANAGEMENT	\$1,183.68	7	\$169.10		19.6	\$8.64
FSD CASE MANAGEMENT	\$0.00	0	\$0.00	0	0.0	\$0.00
EDODE OF DAILORS	001222		*	,		A =
EPSDT SERVICES	\$34,630.06 \$0.00	309 * 0	\$112.07 \$0.00	640	2.1 0.0	\$54.11 \$0.00
EPSDT SCREENINGS EPSDT REFERRAL SERVICES	\$0.00 \$34,630.06	309	\$0.00 \$112.07	640	2.1	\$0.00 \$54.11
EPSDT TARGETED CASE MGMT	\$34,630.06	0	\$112.07			
	ψ3.03		\$2.00		3.0	\$5.50
MANAGED CARE PREMIUMS	\$3,174,668.58	6,152 *	\$516.04			
TOTAL	\$7,004,4EE,00	40.000 *	Ø0E0 40			
TOTAL	\$7,901,155.08	12,092 *	\$653.42			

^{*} Unduplicated total.

^{**} Recipients are not added to the total.

ELIGIBILITY CATEGORY: BLIND PENSION

NUMBER OF ELIGIBLES ENROLLED ON 05/31/17: 2,883

			COST PER	UNITS OF	UNITS PER	COST PER
	EXPENDITURES	RECIPIENTS	RECIPIENT	SERVICE	RECIPIENT	SERVICE
NURSING FACILITIES	\$89,759.94	25 *	\$3,590.40	370	14.8	\$242.59
HOSPITALS	\$155,493.84	571 *	\$272.32	8,894	15.6	\$17.48
INPATIENT	\$11,853.17	4	\$2,963.29	18	4.5	\$658.51
OUTPATIENT	\$143,640.67	569	\$252.44	8,876	15.6	\$16.18
DENTAL GERMAN	#0.000.7F	70 +	0400.45	400	4.7	#70.04
DENTAL SERVICES	\$9,668.75	73 *	\$132.45	123	1.7	\$78.61
PHARMACY	\$451,215.48	1,656 *	\$272.47	15,349	9.3	\$29.40
PART D - COPAYS	\$0.00	0 *	\$0.00	0	0.0	\$0.00
PHYSICIAN RELATED	\$232,890.48	1,249 *	\$186.46	20.165	16.1	\$11.55
PHYSICIAN	\$2,407.45	31	\$77.66	20,103	2.2	\$34.89
CLINIC	\$189,327.05	1,045	\$181.17	19,100	18.3	\$9.91
FAMILY PLANNING	\$488.56	9	\$54.28	14	1.6	\$34.90
X-RAY AND LAB	\$6,094.66	106	\$57.50	319	3.0	\$19.11
NURSE PRACTITIONER PODIATRY	\$60.93 \$2,300.56	1 72	\$60.93 \$31.95	1 121	1.0 1.7	\$60.93 \$19.01
CRNA SERVICES	\$0.00	0	\$0.00	0	0.0	\$0.00
RURAL HEALTH CLINICS	\$14,417.25	194	\$74.32	263	1.4	\$54.82
CASE MANAGEMENT	\$0.00	0	\$0.00	0	0.0	\$0.00
FED QUALIFIED HEALTH CARE	\$16,668.39	67	\$248.78	217	3.2	\$76.81
PSYCHOLOGIST SERVICES	\$1,125.63	29	\$38.81	61	2.1	\$18.45
IN-HOME SERVICES	\$1,474,568.58	1,145 *	\$1,287.83	339.172	296.2	\$4.35
HOME HEALTH SERVICES	-\$409.17	0	\$0.00	-52	0.0	-\$7.87
ADULT DAY HEALTH CARE	\$1,712.00	1	\$1,712.00	800	800.0	\$2.14
AGED AND DISABLED WAIVER	\$474.46	5	\$94.89	121	24.2	\$3.92
PERSONAL CARE	\$1,451,510.25	1,096	\$1,324.37	335,620	306.2	\$4.32
AIDS WAIVER PHYSICAL DISABLED WAIVER	\$0.00 \$21,281.04	<u> </u>	\$0.00 \$21,281.04	0 2,683	0.0 2,683.0	\$0.00 \$7.93
INDEPENDENT LIVING WAIVER	\$0.00	0	\$0.00	2,003	2,003.0	\$0.00
	ψ0100		\$0100	,	0.10	φοισσ
REHAB AND SPECIALTY SERVICES	\$58,304.24	438 *	\$133.11	22,179	50.6	\$2.63
AUDIOLOGY SERVICES	\$2,118.42	8	\$264.80	23	2.9	\$92.11
OPTOMETRIC SERVICES DURABLE MEDICAL EQUIPMENT	\$2,545.26 \$25.958.25	58 308	\$43.88 \$84.28	114 20,011	2.0 65.0	\$22.33 \$1.30
AMBULANCE SERVICES	\$18,880.99	89	\$212.15	1,932	21.7	\$9.77
REHABILITATION CENTER	\$220.08	2	\$110.04	25	12.5	\$8.80
HOSPICE	\$8,527.56	5	\$1,705.51	72	14.4	\$118.44
NON-EMERGENCY TRANS	\$0.00	0	\$0.00	0	0.0	\$0.00
NON-PARTICIPATING PROV COMPREHENSIVE DAY REHAB	\$53.68 \$0.00	<u>1</u> 0	\$53.68 \$0.00	2	2.0	\$26.84 \$0.00
DISEASE MANAGEMENT	\$0.00	0	\$0.00	0	0.0	\$0.00
DIOLINGE WINTER TO	ψ0.00		ψ0.00		0.0	Ψ0.00
BUY-IN PREMIUMS	\$0.00	0 **	\$0.00			
PART-A	\$0.00	0	\$0.00			
PART-B	\$0.00	0	\$0.00			
MENTAL HEALTH SERVICES	\$0.00	0 *	\$0.00	0	0.0	\$0.00
PRIVATE HOME ICF/ID	\$0.00	0	\$0.00		0.0	\$0.00
ID/DD WAIVER	\$0.00	0	\$0.00		0.0	\$0.00
PSYCH REHAB-PRIVATE	\$0.00	0	\$0.00		0.0	\$0.00
CSTAR - PRIVATE TARGETED CASE MANAGEMENT	\$0.00 \$0.00	0	\$0.00 \$0.00		0.0	\$0.00
COMMUNITY SUPPORT WAIVER	\$0.00	0	\$0.00		0.0	\$0.00 \$0.00
GOMMONT GOLD ONLY WILLEN	40.00	Ů	ψ0.00	J	0.0	ψ0.00
STATE INSTITUTIONS	\$0.00	0 *	\$0.00	0	0.0	\$0.00
ICF/INTELLECTUAL DISABILITIES	\$0.00	0	\$0.00		0.0	\$0.00
MENTAL HOSPITAL PSYCH CARE UNDER AGE 22	\$0.00 \$0.00	0	\$0.00 \$0.00	0	0.0	\$0.00 \$0.00
PSYCH CARE UNDER AGE 22 PSYCH REHAB-PUBLIC	\$0.00	0	\$0.00		0.0	\$0.00
CSTAR - PUBLIC	\$0.00	0	\$0.00		0.0	\$0.00
TARGETED CASE MANAGEMENT	\$0.00	0	\$0.00	0	0.0	\$0.00
FSD CASE MANAGEMENT	\$0.00	0	\$0.00	0	0.0	\$0.00
EDENT SERVICES	#0.00	0 *	\$0.00	0	^^	#0.00
EPSDT SERVICES EPSDT SCREENINGS	\$0.00 \$0.00	0 "	\$0.00		0.0	\$0.00 \$0.00
EPSDT REFERRAL SERVICES	\$0.00	0	\$0.00		0.0	\$0.00
EPSDT TARGETED CASE MGMT	\$0.00	0	\$0.00	0	0.0	
	A		A			
MANAGED CARE PREMIUMS	\$0.00	0 *	\$0.00			
TOTAL	\$2,471,901.31	2,293 *	\$1,078.02			
· · · · · ·	ψε,τι,ΰUI.UI	£,£30	ψ1,010.02			

^{*} Unduplicated total.

^{**} Recipients are not added to the total.

ELIGIBILITY CATEGORY: FOSTER CARE
NUMBER OF ELIGIBLES ENROLLED ON 05/31/17: 20,072

			COST PER	UNITS OF	UNITS PER	COST PER
	EXPENDITURES	RECIPIENTS	RECIPIENT	SERVICE	RECIPIENT	SERVICE
NURSING FACILITIES	\$0.00	0 *	\$0.00	0	0.0	\$0.00
HOSPITALS	\$1,336,655.17	1,243 *	\$1,075.35	6,434	5.2	\$207.75
INPATIENT	\$911.470.53	157	\$5,805.54	1.464	9.3	\$622.59
OUTPATIENT	\$425,184.64	1,136	\$374.28	4,970	4.4	\$85.55
DENTAL SERVICES	\$31,080.66	282 *	\$110.22	1,012	3.6	\$30.71
PHARMACY	\$2.341.135.63	7.942 *	\$294.78	20.791	2.6	\$112.60
		,				
PART D - COPAYS	\$0.00	0 *	\$0.00	0	0.0	\$0.00
PHYSICIAN RELATED	\$509,479.45	2,755 *	\$184.93	14.418	5.2	\$35.34
PHYSICIAN	\$2,966.82	38	\$78.07	54	1.4	\$54.94
CLINIC	\$134,335.32	1,128	\$119.09	8,651	7.7	\$15.53
FAMILY PLANNING	\$23,574.76	340	\$69.34	368	1.1	\$64.06
X-RAY AND LAB	\$19,952.54	167	\$119.48	388	2.3	\$51.42
NURSE PRACTITIONER	\$0.00	0	\$0.00	0	0.0	\$0.00
PODIATRY	\$1,328.20	10	\$132.82	21	2.1	\$63.25
CRNA SERVICES RURAL HEALTH CLINICS	\$0.00 \$116.009.98	0 815	\$0.00 \$142.34	0 1,152	0.0 1.4	\$0.00 \$100.70
CASE MANAGEMENT	\$116,009.98	0 0	\$142.34	1,152	0.0	\$100.70
FED QUALIFIED HEALTH CARE	\$126,110.67	431	\$292.60	1,921	4.5	\$65.65
PSYCHOLOGIST SERVICES	\$85,201.16	346	\$246.25	1,863	5.4	\$45.73
N. HOME OFFICE	00.000.00	= .	* 400 44	244	115.0	# 0 = 0
IN-HOME SERVICES	\$2,999.08	7 *	\$428.44 \$158.95	811	115.9	\$3.70
HOME HEALTH SERVICES ADULT DAY HEALTH CARE	\$635.80 \$1.342.08	4	\$158.95 \$1.342.08	13 576	3.3	\$48.91
AGED AND DISABLED WAIVER	\$1,342.08	1 0	\$1,342.08	0	576.0 0.0	\$2.33 \$0.00
PERSONAL CARE	\$1.021.20	2	\$510.60	222	111.0	\$4.60
AIDS WAIVER	\$0.00	0	\$0.00	0	0.0	\$0.00
PHYSICAL DISABLED WAIVER	\$0.00	0	\$0.00	0	0.0	\$0.00
INDEPENDENT LIVING WAIVER	\$0.00	0	\$0.00	0	0.0	\$0.00
	* · · · · · · · · · · · · · · · · · · ·		^ =			^
REHAB AND SPECIALTY SERVICES AUDIOLOGY SERVICES	\$121,026.47 \$334.90	20,434 * 11	\$5.92 \$30.45	31,935	1.6 2.0	\$3.79 \$15.22
OPTOMETRIC SERVICES	\$334.90 \$17,232.88	225	\$30.45 \$76.59	22 842	3.7	\$15.22 \$20.47
DURABLE MEDICAL EQUIPMENT	\$48,423,38	93	\$520.68	556	6.0	\$87.09
AMBULANCE SERVICES	\$39,640.78	38	\$1,043.18	1,801	47.4	\$22.01
REHABILITATION CENTER	\$467.70	2	\$233.85	10	5.0	\$46.77
HOSPICE	\$8,406.18	2	\$4,203.09	51	25.5	\$164.83
NON-EMERGENCY TRANS	\$6,520.65	20,426	\$0.32	28,653	1.4	\$0.23
NON-PARTICIPATING PROV	\$0.00	0	\$0.00	0	0.0	\$0.00
COMPREHENSIVE DAY REHAB DISEASE MANAGEMENT	\$0.00 \$0.00	0	\$0.00 \$0.00	0	0.0	\$0.00
DISEASE MANAGEMENT	\$0.00	U	\$0.00	U	0.0	\$0.00
BUY-IN PREMIUMS	\$0.00	0 **	\$0.00			
PART-A	\$0.00	0	\$0.00			
PART-B	\$0.00	0	\$0.00			
MENTAL HEALTH SERVICES	\$944,172.00	1,169 *	\$807.67	52,772	45.1	\$17.89
PRIVATE HOME ICF/ID	\$0.00	0	\$0.00		0.0	
ID/DD WAIVER	\$174,449.62	69	\$2,528.26	8,142	118.0	\$21.43
PSYCH REHAB-PRIVATE	\$496,511.99	687	\$722.72	14,616	21.3	\$33.97
CSTAR - PRIVATE	\$86,449.87	53	\$1,631.13	5,868	110.7	\$14.73
TARGETED CASE MANAGEMENT	\$139,292.31	442	\$315.14	15,149	34.3	\$9.19
COMMUNITY SUPPORT WAIVER	\$47,468.21	29	\$1,636.83	8,997	310.2	\$5.28
STATE INSTITUTIONS	\$2,743,629.36	727 *	\$3,773.91	21,467	29.5	\$127.81
ICF/INTELLECTUAL DISABILITIES	\$0.00	0	\$0.00	0	0.0	
MENTAL HOSPITAL	\$0.00	0	\$0.00	0	0.0	\$0.00
PSYCH CARE UNDER AGE 22	\$47,816.30	5	\$9,563.26	83	16.6	
PSYCH REHAB-PUBLIC	\$0.00	0	\$0.00		0.0	
CSTAR - PUBLIC	\$0.00 \$23.993.28	0	\$0.00 \$177.73		0.0	
TARGETED CASE MANAGEMENT FSD CASE MANAGEMENT	\$23,993.28 \$2,671,819.78	135 597	\$177.73 \$4,475.41	2,777 18,607	20.6 31.2	\$8.64 \$143.59
. CD O. IOL III WINGLINEITI	Ψ2,071,010.70	551	Ψ-,-7.01	10,007	51.2	ψ140.03
EPSDT SERVICES	\$1,532,049.68	5,356 *	\$286.04	135,403	25.3	\$11.31
EPSDT SCREENINGS	\$22,954.25	252	\$91.09		1.0	
EPSDT REFERRAL SERVICES	\$1,475,545.43	5,138	\$287.18	134,834	26.2	\$10.94
EPSDT TARGETED CASE MGMT	\$33,550.00	305	\$110.00	305	1.0	\$110.00
MANAGED CARE PREMIUMS	\$2,392,506.29	12,714 *	\$188.18			
	\$2,002,000.23	16,117	ψ100.10			
TOTAL	\$11,954,733.79	20,797 *	\$574.83			

^{*} Unduplicated total.

^{**} Recipients are not added to the total.

ELIGIBILITY CATEGORY: CHILD WELFARE SERVICES NUMBER OF ELIGIBLES ENROLLED ON 05/31/17: 220

			COST PER	UNITS OF	UNITS PER	COST PER
	EXPENDITURES	RECIPIENTS	RECIPIENT	SERVICE	RECIPIENT	SERVICE
NURSING FACILITIES	\$0.00	0 *	\$0.00	0	0.0	\$0.00
HOSPITALS	\$66,400.27	27 *	\$2,459.27	152	5.6	\$436.84
INPATIENT	\$55,544.56	12	\$4,628.71	104	8.7	\$534.08
OUTPATIENT	\$10,855.71	17	\$638.57	48	2.8	\$226.16
DENTAL CERVICES	\$92.97	1 *	\$92.97	6	6.0	¢45.50
DENTAL SERVICES	\$92.97	1 "	\$92.97	ь	6.0	\$15.50
PHARMACY	\$16,972.05	82 *	\$206.98	195	2.4	\$87.04
PART D - COPAYS	\$0.00	0 *	\$0.00	0	0.0	\$0.00
PHYSICIAN RELATED	\$8,989.61	44 *	\$204.31	404	9.2	\$22.25
PHYSICIAN	\$176.05	2	\$88.03	4	2.0	\$44.01
CLINIC	\$5,652.29	25	\$226.09	274	11.0	\$20.63
FAMILY PLANNING	\$297.68	7	\$42.53	12	1.7	\$24.81
X-RAY AND LAB	\$535.84	6	\$89.31	18	3.0	\$29.77
NURSE PRACTITIONER PODIATRY	\$0.00 \$0.00	0	\$0.00 \$0.00	0	0.0	\$0.00 \$0.00
CRNA SERVICES	\$0.00	0	\$0.00	0	0.0	\$0.00
RURAL HEALTH CLINICS	\$411.50	4	\$102.88	5	1.3	\$82.30
CASE MANAGEMENT	\$0.00	0	\$0.00	0	0.0	\$0.00
FED QUALIFIED HEALTH CARE	\$351.44	2	\$175.72	11	5.5	\$31.95
PSYCHOLOGIST SERVICES	\$1,564.81	7	\$223.54	80	11.4	\$19.56
IN-HOME SERVICES	\$0.00	0 *	\$0.00	0	0.0	\$0.00
HOME HEALTH SERVICES	\$0.00	0	\$0.00	0	0.0	\$0.00
ADULT DAY HEALTH CARE	\$0.00	0	\$0.00	0	0.0	\$0.00
AGED AND DISABLED WAIVER	\$0.00	0	\$0.00	0	0.0	\$0.00
PERSONAL CARE AIDS WAIVER	\$0.00	0	\$0.00	0	0.0	\$0.00
PHYSICAL DISABLED WAIVER	\$0.00 \$0.00	0	\$0.00 \$0.00	0	0.0	\$0.00 \$0.00
INDEPENDENT LIVING WAIVER	\$0.00	0	\$0.00	0	0.0	\$0.00
REHAB AND SPECIALTY SERVICES	\$144.72	2 *	\$72.36	7	3.5	\$20.67
AUDIOLOGY SERVICES	\$25.75	1	\$25.75	2	2.0	\$12.88
OPTOMETRIC SERVICES DURABLE MEDICAL EQUIPMENT	\$118.97 \$0.00	1 0	\$118.97 \$0.00	5 0	5.0 0.0	\$23.79 \$0.00
AMBULANCE SERVICES	\$0.00	0	\$0.00	0	0.0	\$0.00
REHABILITATION CENTER	\$0.00	0	\$0.00	0	0.0	\$0.00
HOSPICE	\$0.00	0	\$0.00	0	0.0	\$0.00
NON-EMERGENCY TRANS	\$0.00	0	\$0.00	0	0.0	\$0.00
NON-PARTICIPATING PROV	\$0.00 \$0.00	0	\$0.00 \$0.00	0	0.0	\$0.00
COMPREHENSIVE DAY REHAB DISEASE MANAGEMENT	\$0.00	0	\$0.00	0	0.0	\$0.00 \$0.00
	φοιου	, and the second	φοισσ	,	510	\$0100
BUY-IN PREMIUMS	\$0.00	0 **	\$0.00			
PART-A	\$0.00	0	\$0.00			
PART-B	\$0.00	0	\$0.00			
MENTAL HEALTH SERVICES	\$5,666.25	11 *	\$515.11	184	16.7	\$30.79
PRIVATE HOME ICF/ID	\$0.00	0	\$0.00	0	0.0	*
ID/DD WAIVER	\$0.00	0	\$0.00	0	0.0	\$0.00
PSYCH REHAB-PRIVATE CSTAR - PRIVATE	\$4,341.58 \$1,324.67	6 5	\$723.60 \$264.93	105 79	17.5 15.8	\$41.35 \$16.77
TARGETED CASE MANAGEMENT	\$0.00	0	\$0.00	0	0.0	
COMMUNITY SUPPORT WAIVER	\$0.00	0	\$0.00			
STATE INSTITUTIONS	\$24,292.71	14 *	\$1,735.19	178	12.7	\$136.48
ICF/INTELLECTUAL DISABILITIES MENTAL HOSPITAL	\$0.00 \$0.00	0	\$0.00 \$0.00	0	0.0	\$0.00 \$0.00
PSYCH CARE UNDER AGE 22	\$0.00	0	\$0.00	0		
PSYCH REHAB-PUBLIC	\$0.00	0	\$0.00	0	0.0	*
CSTAR - PUBLIC	\$0.00	0	\$0.00		0.0	
TARGETED CASE MANAGEMENT	\$0.00	0	\$0.00	0	0.0	
FSD CASE MANAGEMENT	\$24,292.71	14	\$1,735.19	178	12.7	\$136.48
EPSDT SERVICES	\$14,969.01	63 *	\$237.60	1,561	24.8	\$9.59
EPSDT SCREENINGS	\$208.46	3	\$69.49	4	1.3	
EPSDT REFERRAL SERVICES	\$13,990.55	55	\$254.37	1,550	28.2	\$9.03
EPSDT TARGETED CASE MGMT	\$770.00	7	\$110.00	7	1.0	\$110.00
MANAGED CARE PREMIUMS	\$22,902.38	128 *	\$178.92			
TOTAL	M400 400 07	200.1	#700 55			
TOTAL	\$160,429.97	220 *	\$729.23			

^{*} Unduplicated total.

^{**} Recipients are not added to the total.

ELIGIBILITY CATEGORY: REFUGEE

NUMBER OF ELIGIBLES ENROLLED ON 05/31/17: 260

			COST PER	UNITS OF	UNITS PER	COST PER
	EXPENDITURES	RECIPIENTS	RECIPIENT	SERVICE	RECIPIENT	SERVICE
NURSING FACILITIES	\$0.00	0 *	\$0.00	0	0.0	\$0.00
HOSPITALS	\$6,162.47	21 *	\$293.45	256	12.2	\$24.07
INPATIENT	\$3.173.76	1	\$3,173.76	4	4.0	\$793.44
OUTPATIENT	\$2,988.71	20	\$149.44	252	12.6	\$11.86
	•					•
DENTAL SERVICES	\$0.00	0 *	\$0.00	0	0.0	\$0.00
PHARMACY	\$22,641.02	106 *	\$213.59	237	2.2	\$95.53
PART D - COPAYS	00.00	0 *	Φ0.00		0.0	#0.00
PART D-COPATS	\$0.00	0 *	\$0.00	0	0.0	\$0.00
PHYSICIAN RELATED	\$14,821.99	85 *	\$174.38	241	2.8	\$61.50
PHYSICIAN	\$0.00	0	\$0.00	0	0.0	\$0.00
CLINIC	\$3,392.96	13	\$261.00	24	1.8	\$141.37
FAMILY PLANNING	\$101.54	3	\$33.85	<u>3</u> 54	1.0	\$33.85
X-RAY AND LAB NURSE PRACTITIONER	\$1,371.34 \$0.00	12 0	\$114.28 \$0.00	0	4.5 0.0	\$25.40 \$0.00
PODIATRY	\$0.00	0	\$0.00	0	0.0	\$0.00
CRNA SERVICES	\$0.00	0	\$0.00	0	0.0	\$0.00
RURAL HEALTH CLINICS	\$0.00	0	\$0.00	0	0.0	\$0.00
CASE MANAGEMENT	\$0.00	0	\$0.00	0	0.0	\$0.00
FED QUALIFIED HEALTH CARE	\$9,956.15	66	\$150.85	160	2.4	\$62.23
PSYCHOLOGIST SERVICES	\$0.00	0	\$0.00	0	0.0	\$0.00
IN-HOME SERVICES	\$0.00	0 *	\$0.00	0	0.0	\$0.00
HOME HEALTH SERVICES	\$0.00	0	\$0.00	0		\$0.00
ADULT DAY HEALTH CARE	\$0.00	0	\$0.00	0	0.0	\$0.00
AGED AND DISABLED WAIVER	\$0.00	0	\$0.00	0	0.0	\$0.00
PERSONAL CARE	\$0.00	0	\$0.00	0	0.0	\$0.00
AIDS WAIVER	\$0.00	0	\$0.00	0	0.0	\$0.00
PHYSICAL DISABLED WAIVER	\$0.00	0	\$0.00	0		\$0.00
INDEPENDENT LIVING WAIVER	\$0.00	0	\$0.00	0	0.0	\$0.00
REHAB AND SPECIALTY SERVICES	\$364.79	415 *	\$0.88	582	1.4	\$0.63
AUDIOLOGY SERVICES	\$0.00	0	\$0.00	0	0.0	\$0.00
OPTOMETRIC SERVICES	\$0.00	0	\$0.00	0		\$0.00
DURABLE MEDICAL EQUIPMENT	\$0.00	0	\$0.00	0	0.0	\$0.00
AMBULANCE SERVICES	\$296.13	1	\$296.13	4	4.0	\$74.03
REHABILITATION CENTER	\$0.00	0	\$0.00	0	0.0	\$0.00
HOSPICE	\$0.00	0	\$0.00	0	0.0	\$0.00
NON-EMERGENCY TRANS	\$68.66	414	\$0.17	578	1.4	\$0.12
NON-PARTICIPATING PROV COMPREHENSIVE DAY REHAB	\$0.00 \$0.00	0	\$0.00 \$0.00	0	0.0	\$0.00 \$0.00
DISEASE MANAGEMENT	\$0.00	0	\$0.00	0	0.0	\$0.00
	\$0.00	ů	φ0.00	Ţ.	0.0	φοισσ
BUY-IN PREMIUMS	\$0.00	0 **	\$0.00			
PART-A	\$0.00	0	\$0.00			
PART-B	\$0.00	0	\$0.00			
MENTAL HEALTH SERVICES	\$0.00	0 *	\$0.00	0	0.0	\$0.00
PRIVATE HOME ICF/ID	\$0.00	0	\$0.00	0	0.0	\$0.00
ID/DD WAIVER	\$0.00	0	\$0.00			\$0.00
PSYCH REHAB-PRIVATE	\$0.00	0	\$0.00			\$0.00
CSTAR - PRIVATE	\$0.00	0	\$0.00			\$0.00
TARGETED CASE MANAGEMENT COMMUNITY SUPPORT WAIVER	\$0.00 \$0.00	0	\$0.00 \$0.00			\$0.00 \$0.00
COMMENT FOR FORT WAIVER	φ0.00	Ů	ψ0.00	J	0.0	φ0.00
STATE INSTITUTIONS	\$0.00	0 *	\$0.00	0	0.0	\$0.00
ICF/INTELLECTUAL DISABILITIES	\$0.00	0	\$0.00			\$0.00
MENTAL HOSPITAL	\$0.00	0	\$0.00			\$0.00
PSYCH CARE UNDER AGE 22 PSYCH REHAB-PUBLIC	\$0.00	0	\$0.00			\$0.00
CSTAR - PUBLIC	\$0.00 \$0.00	0	\$0.00 \$0.00			\$0.00 \$0.00
TARGETED CASE MANAGEMENT	\$0.00	0	\$0.00			\$0.00
FSD CASE MANAGEMENT	\$0.00	0	\$0.00	0		\$0.00
EPSDT SERVICES	\$431.30	5 *	\$86.26	16	3.2	\$26.96
EPSDT SCREENINGS	\$0.00	0	\$0.00			
EPSDT REFERRAL SERVICES EPSDT TARGETED CASE MGMT	\$431.30 \$0.00	<u>5</u> 0	\$86.26 \$0.00	16 0	3.2 0.0	\$26.96 \$0.00
ET OUT TARGETED GAGE WIGHT	φυ.υυ	U .	φυ.υυ		0.0	φυ.υυ
MANAGED CARE PREMIUMS	\$85,735.64	339 *	\$252.91			
TOTAL	\$130,157.21	438 *	\$297.16			
IOIAL	φιου, ιθ1.ΖΙ	430	φ∠31.10			

^{*} Unduplicated total.

^{**} Recipients are not added to the total.

ELIGIBILITY CATEGORY: MAF CHILDREN IN A VENDOR INSTITUTION NUMBER OF ELIGIBLES ENROLLED ON 05/31/17: 3

			COST PER	UNITS OF	UNITS PER	COST PER
	EXPENDITURES	RECIPIENTS	RECIPIENT	SERVICE	RECIPIENT	SERVICE
NURSING FACILITIES	\$0.00	0 *	\$0.00	0	0.0	\$0.00
HOSPITALS	\$0.00	0 *	\$0.00	0	0.0	\$0.00
INPATIENT	\$0.00	0	\$0.00	0	0.0	\$0.00
OUTPATIENT	\$0.00	0	\$0.00	0	0.0	\$0.00
DENTAL SERVICES	\$0.00	0 *	\$0.00	0	0.0	\$0.00
PHARMACY	\$0.00	0 *	\$0.00	0	0.0	\$0.00
PART D - COPAYS	\$0.00	0 *	\$0.00	0	0.0	\$0.00
PHYSICIAN RELATED	\$0.00	0 *	\$0.00	0	0.0	\$0.00
PHYSICIAN	\$0.00	0	\$0.00	0	0.0	\$0.00
CLINIC	\$0.00	0	\$0.00	0	0.0	\$0.00
FAMILY PLANNING	\$0.00	0	\$0.00	0	0.0	\$0.00
X-RAY AND LAB	\$0.00	0	\$0.00	0	0.0	\$0.00
NURSE PRACTITIONER	\$0.00	0	\$0.00	0	0.0	\$0.00
PODIATRY	\$0.00	0	\$0.00	0	0.0	\$0.00
CRNA SERVICES	\$0.00	0	\$0.00	0	0.0	\$0.00
RURAL HEALTH CLINICS	\$0.00	0	\$0.00	0	0.0	\$0.00
CASE MANAGEMENT FED QUALIFIED HEALTH CARE	\$0.00 \$0.00	0	\$0.00 \$0.00	0	0.0	\$0.00 \$0.00
PSYCHOLOGIST SERVICES	\$0.00	0	\$0.00	0	0.0	\$0.00
TOTOLISEOGIOT SERVICES	φυ.υυ	U	φυ.υυ	U	0.0	φυ.υυ
IN-HOME SERVICES	\$0.00	0 *	\$0.00	0	0.0	\$0.00
HOME HEALTH SERVICES	\$0.00	0	\$0.00	0	0.0	\$0.00
ADULT DAY HEALTH CARE	\$0.00	0	\$0.00	0	0.0	\$0.00
AGED AND DISABLED WAIVER	\$0.00	0	\$0.00	0	0.0	\$0.00
PERSONAL CARE	\$0.00	0	\$0.00	0	0.0	\$0.00
AIDS WAIVER	\$0.00	0	\$0.00	0	0.0	\$0.00
PHYSICAL DISABLED WAIVER	\$0.00	0	\$0.00	0	0.0	\$0.00
INDEPENDENT LIVING WAIVER	\$0.00	0	\$0.00	0	0.0	\$0.00
REHAB AND SPECIALTY SERVICES	\$0.00	0 *	\$0.00	0	0.0	\$0.00
AUDIOLOGY SERVICES	\$0.00	0	\$0.00	0	0.0	\$0.00
OPTOMETRIC SERVICES	\$0.00	0	\$0.00	0	0.0	\$0.00
DURABLE MEDICAL EQUIPMENT	\$0.00	0	\$0.00	0	0.0	\$0.00
AMBULANCE SERVICES	\$0.00	0	\$0.00	0	0.0	\$0.00
REHABILITATION CENTER	\$0.00	0	\$0.00	0	0.0	\$0.00
HOSPICE	\$0.00	0	\$0.00	0	0.0	\$0.00
NON-EMERGENCY TRANS	\$0.00	0	\$0.00	0	0.0	\$0.00
NON-PARTICIPATING PROV	\$0.00	0	\$0.00	0	0.0	\$0.00
COMPREHENSIVE DAY REHAB DISEASE MANAGEMENT	\$0.00	0	\$0.00	0	0.0	\$0.00
DISEASE MANAGEMENT	\$0.00	0	\$0.00	U	0.0	\$0.00
BUY-IN PREMIUMS	\$0.00	0 **	\$0.00			
PART-A	\$0.00	0	\$0.00			
PART-B	\$0.00	0	\$0.00			
MENTAL HEALTH SERVICES	\$0.00	0 *	\$0.00	0	0.0	\$0.00
PRIVATE HOME ICF/ID	\$0.00	0	\$0.00	0	0.0	\$0.00
ID/DD WAIVER	\$0.00	0	\$0.00	0	0.0	\$0.00
PSYCH REHAB-PRIVATE	\$0.00	0	\$0.00	0	0.0	\$0.00
CSTAR - PRIVATE	\$0.00	0	\$0.00	0	0.0	\$0.00
TARGETED CASE MANAGEMENT	\$0.00	0	\$0.00	0	0.0	\$0.00
COMMUNITY SUPPORT WAIVER	\$0.00	0	\$0.00	0	0.0	\$0.00
	• • • • • • • • • • • • • • • • • • • •		•			•
STATE INSTITUTIONS	\$0.00	0 *	\$0.00	0	0.0	\$0.00
ICF/INTELLECTUAL DISABILITIES	\$0.00	0	\$0.00	0	0.0	\$0.00
MENTAL HOSPITAL PSYCH CARE UNDER AGE 22	\$0.00 \$0.00	0	\$0.00 \$0.00	0	0.0	\$0.00 \$0.00
PSYCH CARE UNDER AGE 22 PSYCH REHAB-PUBLIC	\$0.00	0	\$0.00	0	0.0	\$0.00
CSTAR - PUBLIC	\$0.00	0	\$0.00	0	0.0	\$0.00
TARGETED CASE MANAGEMENT	\$0.00	0	\$0.00	0	0.0	\$0.00
FSD CASE MANAGEMENT	\$0.00	0	\$0.00	0	0.0	\$0.00
EPSDT SERVICES	\$0.00	0 *	\$0.00	0	0.0	\$0.00
EPSDT SCREENINGS	\$0.00	0	\$0.00	0	0.0	\$0.00
EPSDT REFERRAL SERVICES	\$0.00	0	\$0.00	0	0.0	\$0.00
EPSDT TARGETED CASE MGMT	\$0.00	0	\$0.00	0	0.0	\$0.00
MANAGED CARE PREMIUMS	\$0.00	0 *	\$0.00			
TOTAL	\$0.00	0 *	\$0.00			· · · · · · · · · · · · · · · · · · ·

^{*} Unduplicated total.

^{**} Recipients are not added to the total.

ELIGIBILITY CATEGORY: TITLE XIX - HDN
NUMBER OF ELIGIBLES ENROLLED ON 05/31/17: 14,198

			COST PER	UNITS OF	UNITS PER	COST PER
	EXPENDITURES	RECIPIENTS	RECIPIENT	SERVICE	RECIPIENT	SERVICE
NURSING FACILITIES	\$0.00	0 *	\$0.00	0	0.0	\$0.00
HOSPITALS	\$3,090,699.97	1,292 *	\$2,392.18	10,094	7.8	\$306.19
INPATIENT	\$2,620,060.84	296	\$8,851.56	4,358	14.7	\$601.21
OUTPATIENT	\$470,639.13	1,100	\$427.85	5,736	5.2	\$82.05
DENTAL OFFICE	₾04.700.07	040 *	£444.75	4.050	4.4	#22.00
DENTAL SERVICES	\$34,739.67	240 *	\$144.75	1,050	4.4	\$33.09
PHARMACY	\$2,240,824.47	6,017 *	\$372.42	19,836	3.3	\$112.97
PART D - COPAYS	\$24.24	5 *	\$4.85	39	7.8	\$0.62
PHYSICIAN RELATED	\$690,776.23	2,784 *	\$248.12	17,682	6.4	\$39.07
PHYSICIAN	\$2,915.01	35	\$83.29	46	1.3	\$63.37
CLINIC	\$296,040.41	1,260	\$234.95	11,061	8.8	\$26.76
FAMILY PLANNING	\$37,549.59	405	\$92.72	588	1.5	\$63.86
X-RAY AND LAB	\$36,073.17	252	\$143.15	763	3.0	\$47.28
NURSE PRACTITIONER PODIATRY	\$29.40 \$337.22	1 6	\$29.40 \$56.20	<u>1</u> 8	1.0 1.3	\$29.40
CRNA SERVICES	\$0.00	0	\$0.00	0	0.0	\$42.15 \$0.00
RURAL HEALTH CLINICS	\$105,780.43	734	\$144.12	1.024	1.4	\$103.30
CASE MANAGEMENT	\$60.00	2	\$30.00	2	1.0	\$30.00
FED QUALIFIED HEALTH CARE	\$112,690.55	379	\$297.34	1,775	4.7	\$63.49
PSYCHOLOGIST SERVICES	\$99,300.45	372	\$266.94	2,414	6.5	\$41.14
IN-HOME SERVICES	\$3,252.48	7 *	\$464.64	182	26.0	\$17.87
HOME HEALTH SERVICES	\$2,700.48	6	\$450.08	62	10.3	\$43.56
ADULT DAY HEALTH CARE	\$0.00	0	\$0.00	0	0.0	\$0.00
AGED AND DISABLED WAIVER	\$0.00	0	\$0.00	0	0.0	\$0.00
PERSONAL CARE	\$552.00	1	\$552.00	120	120.0	\$4.60
AIDS WAIVER PHYSICAL DISABLED WAIVER	\$0.00 \$0.00	0	\$0.00 \$0.00	0	0.0	\$0.00 \$0.00
INDEPENDENT LIVING WAIVER	\$0.00	0	\$0.00	0	0.0	\$0.00
INDEFENDENT EIVING WAVER	φυ.υυ		Ψ0.00		0.0	ψ0.00
REHAB AND SPECIALTY SERVICES	\$184,368.19	14,239 *	\$12.95	26,317	1.8	\$7.01
AUDIOLOGY SERVICES	\$395.61	13	\$30.43	62	4.8	\$6.38
OPTOMETRIC SERVICES	\$19,403.11	242	\$80.18	951	3.9	\$20.40
DURABLE MEDICAL EQUIPMENT AMBULANCE SERVICES	\$52,707.37 \$97,863.72	80 79	\$658.84 \$1,238.78	381 4,495	4.8 56.9	\$138.34 \$21.77
REHABILITATION CENTER	\$689.80	6	\$114.97	67	11.2	\$10.30
HOSPICE	\$8,722.74	1	\$8,722.74	53	53.0	\$164.58
NON-EMERGENCY TRANS	\$4,585.84	14,210	\$0.32	20,308	1.4	\$0.23
NON-PARTICIPATING PROV	\$0.00	0	\$0.00	0	0.0	\$0.00
COMPREHENSIVE DAY REHAB DISEASE MANAGEMENT	\$0.00 \$0.00	0	\$0.00 \$0.00	0	0.0	\$0.00 \$0.00
DISEASE WANAGEWENT	\$0.00	U	φ0.00	U	0.0	φ0.00
BUY-IN PREMIUMS	\$0.00	0 **	\$0.00			
PART-A	\$0.00	0	\$0.00			
PART-B	\$0.00	0	\$0.00			
MENTAL HEALTH SERVICES	\$2,855,395.02	1,414 *	\$2,019.37	77,255	54.6	\$36.96
PRIVATE HOME ICF/ID	\$0.00	1,414	\$0.00		0.0	
ID/DD WAIVER	\$1,725,560.11	202	\$8,542.38		87.6	*
PSYCH REHAB-PRIVATE	\$680,039.81	746	\$911.58		21.8	
CSTAR - PRIVATE	\$189,924.04	112	\$1,695.75		107.1	\$15.83
TARGETED CASE MANAGEMENT COMMUNITY SUPPORT WAIVER	\$228,828.78 \$31,042.28	569 21	\$402.16 \$1,478.20		44.5 285.0	\$9.04 \$5.19
COMMONITY SUFFORT WAIVER	φ31,042.20	۷۱	\$1,470.20	3,304	203.0	φ5.19
STATE INSTITUTIONS	\$6,131,909.37	1,317 *	\$4,655.97	42,666	32.4	\$143.72
ICF/INTELLECTUAL DISABILITIES	\$0.00	0	\$0.00	0	0.0	
MENTAL HOSPITAL	\$0.00	0	\$0.00		0.0	
PSYCH CARE UNDER AGE 22 PSYCH REHAB-PUBLIC	\$129,623.10 \$0.00	10 0	\$12,962.31 \$0.00	231	23.1 0.0	\$561.14 \$0.00
CSTAR - PUBLIC	\$0.00	0	\$0.00		0.0	
TARGETED CASE MANAGEMENT	\$53,239.68	177	\$300.79	6,162	34.8	\$8.64
FSD CASE MANAGEMENT	\$5,949,046.59	1,187	\$5,011.83	36,273	30.6	\$164.01
EDODT OFFINIOSO	M4 000 010 55	- 0-0 ·	***	100 6 15	22.5	* * * * * * * * * * * * * * * * * * *
EPSDT SERVICES EPSDT SCREENINGS	\$1,630,812.90 \$27,768.31	5,350 * 276	\$304.82 \$100.61	122,346 292	22.9 1.1	\$13.33 \$95.10
EPSDT SCREENINGS EPSDT REFERRAL SERVICES	\$1,526,264.59	4,890	\$312.12	121,356	24.8	\$12.58
EPSDT TARGETED CASE MGMT	\$76,780.00	698	\$110.00		1.0	
MANAGED CARE PREMIUMS	\$1,656,072.15	8,979 *	\$184.44			
TOTAL	\$18,518,874.69	15,042 *	¢4 004 44			
IOIAL	φ10,010,014.09	15,042 "	\$1,231.14			

^{*} Unduplicated total.

^{**} Recipients are not added to the total.

ELIGIBILITY CATEGORY: QUALIFIED MEDICARE BENEFICIARY (QMB) NUMBER OF ELIGIBLES ENROLLED ON 05/31/17: 15,348

			COST PER	UNITS OF	UNITS PER	COST PER
	EXPENDITURES	RECIPIENTS	RECIPIENT	SERVICE	RECIPIENT	SERVICE
NURSING FACILITIES	\$2,247.86	11 *	\$204.35	235	21.4	\$9.57
HOSPITALS	\$118,189.07	877 *	\$134.77	12,374	14.1	\$9.55
INPATIENT	\$0.00	0	\$0.00		0.0	\$0.00
OUTPATIENT	\$118,189.07	877	\$134.77	12,374	14.1	\$9.55
			·	,		·
DENTAL SERVICES	\$0.00	0 *	\$0.00	0	0.0	\$0.00
PHARMACY	\$4,517.75	39 *	\$115.84	2.413	61.9	\$1.87
TTPUCINE	Ψ4,017.70	- 55	ψ110.04	2,410	01.3	ψ1.07
PART D - COPAYS	\$16,246.20	2,036 *	\$7.98	11,643	5.7	\$1.40
DINOIGHAN DEL ATER	A450 000 54	4 = 40 *	000.70	17.700	10.0	**
PHYSICIAN RELATED PHYSICIAN	\$159,289.74 \$3,772.67	1,718 * 51	\$92.72 \$73.97	17,769 134	10.3 2.6	\$8.96 \$28.15
CLINIC	\$125,825.21	1,320	\$95.32	16,084	12.2	\$7.82
FAMILY PLANNING	\$239.97	2	\$119.99	2	1.0	\$119.99
X-RAY AND LAB	\$3,065.95	125	\$24.53	649	5.2	\$4.72
NURSE PRACTITIONER	\$33.78	1	\$33.78	3	3.0	\$11.26
PODIATRY	\$2,190.73	85	\$25.77	115	1.3	\$19.05
CRNA SERVICES RURAL HEALTH CLINICS	\$0.00 \$20.624.60	0 387	\$0.00 \$53.29	0 640	0.0 1.6	\$0.00 \$32.23
CASE MANAGEMENT	\$20,624.60	387 0	\$53.29 \$0.00		0.0	\$32.23 \$0.00
FED QUALIFIED HEALTH CARE	\$1,758.47	38	\$46.28	60	1.6	\$29.31
PSYCHOLOGIST SERVICES	\$1,778.36	35	\$50.81	82	2.3	\$21.69
IN-HOME SERVICES	\$0.00	0 *	\$0.00	0	0.0	\$0.00
HOME HEALTH SERVICES ADULT DAY HEALTH CARE	\$0.00 \$0.00	0	\$0.00 \$0.00	0	0.0	\$0.00 \$0.00
AGED AND DISABLED WAIVER	\$0.00	0	\$0.00			\$0.00
PERSONAL CARE	\$0.00	0	\$0.00		0.0	\$0.00
AIDS WAIVER	\$0.00	0	\$0.00	0	0.0	\$0.00
PHYSICAL DISABLED WAIVER	\$0.00	0	\$0.00			\$0.00
INDEPENDENT LIVING WAIVER	\$0.00	0	\$0.00	0	0.0	\$0.00
REHAB AND SPECIALTY SERVICES	\$31,754.14	470 *	\$67.56	11.392	24.2	\$2.79
AUDIOLOGY SERVICES	\$31,754.14	1	\$9.95	11,392	24.2	\$4.98
OPTOMETRIC SERVICES	\$3,327.36	66	\$50.41	103	1.6	\$32.30
DURABLE MEDICAL EQUIPMENT	\$12,294.73	316	\$38.91	9,566	30.3	\$1.29
AMBULANCE SERVICES	\$15,254.45	93	\$164.03	1,632	17.5	\$9.35
REHABILITATION CENTER	\$649.41	5	\$129.88	77	15.4	\$8.43
HOSPICE NON-EMERGENCY TRANS	\$0.00 \$0.00	0	\$0.00 \$0.00		0.0	\$0.00 \$0.00
NON-PARTICIPATING PROV	\$218.24	5	\$43.65	12	2.4	\$18.19
COMPREHENSIVE DAY REHAB	\$0.00	0	\$0.00			\$0.00
DISEASE MANAGEMENT	\$0.00	0	\$0.00	0	0.0	\$0.00
	A 4 000 004 00	10.071 **	0.15.1.55			
BUY-IN PREMIUMS PART-A	\$1,696,004.30	10,974 **	\$154.55 \$392.33			
PART-B	\$7,062.00 \$1,688,942.30	18 10,956	\$392.33 \$154.16			
TAKTB	ψ1,000,042.00		Ψ10-4.10			
MENTAL HEALTH SERVICES	\$0.00	0 *	\$0.00	0	0.0	\$0.00
PRIVATE HOME ICF/ID	\$0.00	0	\$0.00			*
ID/DD WAIVER	\$0.00	0	\$0.00			\$0.00
PSYCH REHAB-PRIVATE CSTAR - PRIVATE	\$0.00 \$0.00	0	\$0.00 \$0.00			
TARGETED CASE MANAGEMENT	\$0.00	0	\$0.00			
COMMUNITY SUPPORT WAIVER	\$0.00	0	\$0.00			
STATE INSTITUTIONS	\$0.00	0 *	\$0.00			\$0.00
ICF/INTELLECTUAL DISABILITIES	\$0.00	0	\$0.00			
MENTAL HOSPITAL PSYCH CARE UNDER AGE 22	\$0.00 \$0.00	0	\$0.00 \$0.00			
PSYCH REHAB-PUBLIC	\$0.00	0	\$0.00			*
CSTAR - PUBLIC	\$0.00	0	\$0.00			
TARGETED CASE MANAGEMENT	\$0.00	0	\$0.00			
FSD CASE MANAGEMENT	\$0.00	0	\$0.00	0	0.0	\$0.00
EPSDT SERVICES	\$254.03	5 *	\$50.81	43	8.6	\$5.91
EPSDT SCREENINGS	\$0.00	0	\$0.00			
EPSDT REFERRAL SERVICES	\$254.03	5	\$50.81		8.6	
EPSDT TARGETED CASE MGMT	\$0.00	0	\$0.00	0	0.0	\$0.00
MANAGED CARE PREMIUM	40.00		***			
MANAGED CARE PREMIUMS	\$0.00	0 *	\$0.00			
TOTAL	\$2,028,503.09	3,298 *	\$615.07			
<u></u>	ΨΕ, ΘΕΟ, ΘΟΟ. Ο Θ	0,200	ψ010.07			

^{*} Unduplicated total.

^{**} Recipients are not added to the total.

ELIGIBILITY CATEGORY: DYS - GENERAL REVENUE NUMBER OF ELIGIBLES ENROLLED ON 05/31/17: 152

			COST PER	UNITS OF	UNITS PER	COST PER
	EXPENDITURES	RECIPIENTS	RECIPIENT	SERVICE	RECIPIENT	SERVICE
NURSING FACILITIES	\$0.00	0 *	\$0.00	0	0.0	\$0.00
HOSPITALS	\$10,258.94	13 *	\$789.15	35	2.7	\$293.11
INPATIENT	\$8,778.40	2	\$4,389.20	6	3.0	\$1,463.07
OUTPATIENT	\$1,480.54	11	\$134.59	29	2.6	\$51.05
						·
DENTAL SERVICES	\$539.36	3 *	\$179.79	20	6.7	\$26.97
PHARMACY	\$26,705.38	103 *	\$259.28	357	3.5	\$74.80
PART D - COPAYS	\$0.00	0 *	\$0.00	0	0.0	\$0.00
PHYSICIAN RELATED	\$5,194.69	23 *	\$225.86	56	2.4	\$92.76
PHYSICIAN	\$0.00	0	\$0.00	0	0.0	\$0.00
CLINIC	\$965.49	9	\$107.28	13	1.4	\$74.27
FAMILY PLANNING	\$514.80	1	\$514.80	1	1.0	\$514.80
X-RAY AND LAB	\$210.04	3	\$70.01	5	1.7	\$42.01
NURSE PRACTITIONER	\$0.00	0	\$0.00	0	0.0	\$0.00
PODIATRY	\$110.14	2	\$55.07	2	1.0	\$55.07
CRNA SERVICES	\$0.00	0	\$0.00	0	0.0	\$0.00
RURAL HEALTH CLINICS CASE MANAGEMENT	\$2,056.30 \$0.00	7 0	\$293.76 \$0.00	18 0	2.6 0.0	\$114.24 \$0.00
FED QUALIFIED HEALTH CARE	\$839.96	2	\$0.00 \$419.98	8	4.0	\$105.00
PSYCHOLOGIST SERVICES	\$839.96 \$497.96	1	\$419.98 \$497.96	9	9.0	\$105.00 \$55.33
TOTALISES SIGN SERVICES	ψ107.00		Ψ101.00	Ü	0.0	φοσ.σο
IN-HOME SERVICES	\$0.00	0 *	\$0.00	0	0.0	\$0.00
HOME HEALTH SERVICES	\$0.00	0	\$0.00	0	0.0	\$0.00
ADULT DAY HEALTH CARE	\$0.00	0	\$0.00	0	0.0	\$0.00
AGED AND DISABLED WAIVER	\$0.00	0	\$0.00	0		\$0.00
PERSONAL CARE	\$0.00	0	\$0.00	0	0.0	\$0.00
AIDS WAIVER	\$0.00	0	\$0.00	0	0.0	\$0.00
PHYSICAL DISABLED WAIVER INDEPENDENT LIVING WAIVER	\$0.00 \$0.00	0	\$0.00 \$0.00	0	0.0	\$0.00
INDEPENDENT LIVING WAIVER	\$0.00	U	\$0.00	U	0.0	\$0.00
REHAB AND SPECIALTY SERVICES	\$1,315.78	6 *	\$219.30	18	3.0	\$73.10
AUDIOLOGY SERVICES	\$0.00	0	\$0.00	0	0.0	\$0.00
OPTOMETRIC SERVICES	\$152.44	2	\$76.22	7	3.5	\$21.78
DURABLE MEDICAL EQUIPMENT	\$1,163.34	4	\$290.84	11	2.8	\$105.76
AMBULANCE SERVICES	\$0.00	0	\$0.00	0	0.0	\$0.00
REHABILITATION CENTER	\$0.00	0	\$0.00	0	0.0	\$0.00
HOSPICE	\$0.00	0	\$0.00	0	0.0	\$0.00
NON-EMERGENCY TRANS	\$0.00	0	\$0.00	0		\$0.00
NON-PARTICIPATING PROV	\$0.00	0	\$0.00	0	0.0	\$0.00
COMPREHENSIVE DAY REHAB DISEASE MANAGEMENT	\$0.00 \$0.00	0	\$0.00 \$0.00	0		\$0.00
DISEASE MANAGEMENT	\$0.00	U	\$0.00	U	0.0	\$0.00
BUY-IN PREMIUMS	\$0.00	0 **	\$0.00			
PART-A	\$0.00	0	\$0.00			
PART-B	\$0.00	0	\$0.00			
	***		^			
MENTAL HEALTH SERVICES	\$29.87	1 *	\$29.87			
PRIVATE HOME ICF/ID ID/DD WAIVER	\$0.00 \$0.00	0	\$0.00 \$0.00			\$0.00 \$0.00
PSYCH REHAB-PRIVATE	\$29.87	1	\$0.00 \$29.87	1	1.0	
CSTAR - PRIVATE	\$0.00	0	\$0.00			
TARGETED CASE MANAGEMENT	\$0.00	0	\$0.00			
COMMUNITY SUPPORT WAIVER	\$0.00	0	\$0.00			
	, , , ,					****
STATE INSTITUTIONS	\$0.00	0 *	\$0.00	0		\$0.00
ICF/INTELLECTUAL DISABILITIES	\$0.00	0	\$0.00			\$0.00
MENTAL HOSPITAL	\$0.00	0	\$0.00			\$0.00
PSYCH CARE UNDER AGE 22	\$0.00	0	\$0.00			\$0.00
PSYCH REHAB-PUBLIC CSTAR - PUBLIC	\$0.00 \$0.00	0	\$0.00 \$0.00			\$0.00 \$0.00
TARGETED CASE MANAGEMENT	\$0.00	0	\$0.00			\$0.00 \$0.00
FSD CASE MANAGEMENT	\$0.00	0	\$0.00	0		\$0.00
	¥3.55		\$3.30	, and the second	3.0	ψ3.00
EPSDT SERVICES	\$3,039.97	42 *	\$72.38	62	1.5	\$49.03
EPSDT SCREENINGS	\$0.00	0	\$0.00			
EPSDT REFERRAL SERVICES	\$3,039.97	42	\$72.38	62	1.5	\$49.03
EPSDT TARGETED CASE MGMT	\$0.00	0	\$0.00	0	0.0	\$0.00
MANAGED CARE PREMIUMS	\$16,075.83	129 *	\$124.62			
MARKOLD CARL I REMIDINO	ψ10,073.03	123	φ124.02			
TOTAL	\$63,159.82	162 *	\$389.88			
		_				

^{*} Unduplicated total.

^{**} Recipients are not added to the total.

ELIGIBILITY CATEGORY: MO HEALTHNET FOR PREGNANT WOMEN (POVERTY) NUMBER OF ELIGIBLES ENROLLED ON 05/31/17: 13,447

			COST PER	UNITS OF	UNITS PER	COST PER
	EXPENDITURES	RECIPIENTS	RECIPIENT	SERVICE	RECIPIENT	SERVICE
NURSING FACILITIES	\$0.00	0 *	\$0.00	0	0.0	\$0.00
HOSPITALS	\$2,286,072.19	3,735 *	\$612.07	25,302	6.8	\$90.35
INPATIENT	\$1,109,409,29	465	\$2,385.83	1,361	2.9	\$815.14
OUTPATIENT	\$1,176,662.90	3,524	\$333.90	23,941	6.8	\$49.15
DENTAL SERVICES	\$14,841.64	54 *	\$274.85	231	4.3	\$64.25
PHARMACY	\$1,050,415.98	5,545 *	\$189.43	12.112	2.2	\$86.73
	ψ1(000) 1 10100	0,010	ψ100110	12,112	2.12	φσοσ
PART D - COPAYS	\$212.32	76 *	\$2.79	318	4.2	\$0.67
PHYSICIAN RELATED	\$1,612,448.09	E 775 *	\$279.21	70,536	12.2	\$22.86
PHYSICIAN PHYSICIAN	\$1,612,446.09	5,775 * 145	\$354.88	321	2.2	\$22.86 \$160.30
CLINIC	\$735,189.08	3,662	\$200.76	56,382	15.4	\$13.04
FAMILY PLANNING	\$185,240.59	968	\$191.36	4,885	5.1	\$37.92
X-RAY AND LAB	\$124,330.63	1,098	\$113.23	3,874	3.5	\$32.09
NURSE PRACTITIONER	\$0.00	0	\$0.00	0	0.0	\$0.00
PODIATRY CRNA SERVICES	\$371.70 \$0.00	<u>6</u> 0	\$61.95 \$0.00	9	1.5 0.0	\$41.30 \$0.00
RURAL HEALTH CLINICS	\$171,928.46	792	\$217.08	1,727	2.2	\$99.55
CASE MANAGEMENT	\$6,041.39	197	\$30.67	209	1.1	\$28.91
FED QUALIFIED HEALTH CARE	\$336,172.32	917	\$366.60	3,092	3.4	\$108.72
PSYCHOLOGIST SERVICES	\$1,716.07	16	\$107.25	37	2.3	\$46.38
IN-HOME SERVICES	040 440 54	40 +	6000 71	0.704	400 5	\$4.39
HOME HEALTH SERVICES	\$16,410.54 \$2,209.77	19 * 5	\$863.71 \$441.95	3,734 232	196.5 46.4	\$4.39 \$9.52
ADULT DAY HEALTH CARE	\$0.00	0	\$0.00	0	0.0	\$0.00
AGED AND DISABLED WAIVER	\$0.00	0	\$0.00	0	0.0	\$0.00
PERSONAL CARE	\$14,200.77	14	\$1,014.34	3,502	250.1	\$4.06
AIDS WAIVER	\$0.00	0	\$0.00	0	0.0	\$0.00
PHYSICAL DISABLED WAIVER INDEPENDENT LIVING WAIVER	\$0.00 \$0.00	0	\$0.00 \$0.00	0	0.0	\$0.00 \$0.00
INDEPENDENT LIVING WAIVER	\$0.00	U	\$0.00	U	0.0	\$0.00
REHAB AND SPECIALTY SERVICES	\$81,902.51	16,436 *	\$4.98	42.701	2.6	\$1.92
AUDIOLOGY SERVICES	\$25.75	1	\$25.75	2	2.0	\$12.88
OPTOMETRIC SERVICES	\$6,183.99	79	\$78.28	297	3.8	\$20.82
DURABLE MEDICAL EQUIPMENT	\$3,600.77	26	\$138.49	93	3.6	\$38.72
AMBULANCE SERVICES REHABILITATION CENTER	\$64,837.89 \$0.00	93 0	\$697.18 \$0.00	2,700 0	29.0 0.0	\$24.01 \$0.00
HOSPICE	\$0.00	0	\$0.00	0	0.0	\$0.00
NON-EMERGENCY TRANS	\$7,137.82	16,416	\$0.43	39,596	2.4	\$0.18
NON-PARTICIPATING PROV	\$54.10	1	\$54.10	10	10.0	\$5.41
COMPREHENSIVE DAY REHAB	\$0.00	0	\$0.00	0	0.0	\$0.00
DISEASE MANAGEMENT	\$62.19	3	\$20.73	3	1.0	\$20.73
BUY-IN PREMIUMS	\$0.00	0 **	\$0.00			
PART-A	\$0.00	0	\$0.00			
PART-B	\$0.00	0	\$0.00			
	***		A	=		A 12.22
MENTAL HEALTH SERVICES	\$99,097.74	161 *	\$615.51			
PRIVATE HOME ICF/ID ID/DD WAIVER	\$0.00 \$2,615.80	<u>0</u> 1	\$0.00 \$2,615.80		0.0 580.0	\$0.00 \$4.51
PSYCH REHAB-PRIVATE	\$38,105.29	72	\$529.24	1,011	14.0	\$37.69
CSTAR - PRIVATE	\$57,192.97	87	\$657.39		62.3	\$10.55
TARGETED CASE MANAGEMENT	\$1,183.68	6	\$197.28	137	22.8	\$8.64
COMMUNITY SUPPORT WAIVER	\$0.00	0	\$0.00	0	0.0	\$0.00
STATE INSTITUTIONS	\$734.40	5 *	\$146.88	85	17.0	\$8.64
ICF/INTELLECTUAL DISABILITIES	\$0.00	0	\$146.88		0.0	\$0.00
MENTAL HOSPITAL	\$0.00	0	\$0.00		0.0	\$0.00
PSYCH CARE UNDER AGE 22	\$0.00	0	\$0.00		0.0	\$0.00
PSYCH REHAB-PUBLIC	\$0.00	0	\$0.00		0.0	\$0.00
CSTAR - PUBLIC TARGETED CASE MANAGEMENT	\$0.00 \$734.40	<u>0</u> 5	\$0.00 \$146.88	0 85	0.0 17.0	\$0.00 \$8.64
FSD CASE MANAGEMENT	\$734.40	0	\$146.88		0.0	\$8.64
	ψ0.00	ŭ	ψ0.00		0.0	ψ5.00
EPSDT SERVICES	\$39,081.32	340 *	\$114.95	783	2.3	\$49.91
EPSDT SCREENINGS	\$16.04	1	\$16.04	1	1.0	
EPSDT REFERRAL SERVICES EPSDT TARGETED CASE MGMT	\$39,065.28 \$0.00	339 0	\$115.24 \$0.00	782 0	2.3	\$49.96 \$0.00
EF3DT TANGETED CASE MIGHT	\$0.00	U	\$0.00	0	0.0	φυ.00
MANAGED CARE PREMIUMS	\$4,657,770.59	8,926 *	\$521.82			
TOTAL	\$9,858,987.32	17,569 *	\$561.16			

^{*} Unduplicated total.

^{**} Recipients are not added to the total.

ELIGIBILITY CATEGORY: MO HEALTHNET FOR CHILDREN NUMBER OF ELIGIBLES ENROLLED ON 05/31/17: 382,937

					UNITO DED	COST DED
	EXPENDITURES	RECIPIENTS	COST PER RECIPIENT	UNITS OF SERVICE	UNITS PER RECIPIENT	COST PER SERVICE
NURSING FACILITIES	\$0.00	0 *	\$0.00	0	0.0	\$0.00
			•			•
HOSPITALS	\$18,508,187.93	20,032 *	\$923.93	102,807	5.1	\$180.03
INPATIENT	\$11,597,204.24	2,112	\$5,491.10	18,074	8.6	\$641.65
OUTPATIENT	\$6,910,983.69	18,725	\$369.08	84,733	4.5	\$81.56
DENTAL SERVICES	\$367,092.33	3,062 *	\$119.89	11,725	3.8	\$31.31
PHARMACY	\$16,710,674.96	82,923 *	\$201.52	170,771	2.1	\$97.85
PART D - COPAYS	\$59.93	12 *	\$4.99	70	5.8	\$0.86
PHYSICIAN RELATED	\$6,073,679.56	33,888 *	\$179.23	178,534	5.3	\$34.02
PHYSICIAN	\$33,479.04	443	\$75.57	597	1.3	\$56.08
CLINIC	\$2,346,925.54	13,727	\$170.97	119,475	8.7	\$19.64
FAMILY PLANNING	\$324,220.34	4,351	\$74.52	6,432	1.5	\$50.41
X-RAY AND LAB	\$210,826.40	3,508	\$60.10	8,608	2.5	\$24.49
NURSE PRACTITIONER	\$142.31	2	\$71.16	3	1.5	\$47.44
PODIATRY	\$15,603.94	156	\$100.03	290	1.9	\$53.81
CRNA SERVICES	\$0.00	0	\$0.00	0	0.0	\$0.00
RURAL HEALTH CLINICS	\$1,517,577.50	11,227	\$135.17	16,243	1.5	\$93.43
CASE MANAGEMENT	\$349.04	14	\$24.93	14	1.0	\$24.93
FED QUALIFIED HEALTH CARE	\$1,516,838.14	5,868	\$258.49	24,235	4.1	\$62.59
PSYCHOLOGIST SERVICES	\$107,717.31	600	\$179.53	2,637	4.4	\$40.85
IN HOME SERVICES	¢47.000.40	40.*	# 400.00	4.070	24.0	#40.50
IN-HOME SERVICES	\$17,332.19	40 *	\$433.30	1,276	31.9	\$13.58
HOME HEALTH SERVICES	\$13,509.87	37	\$365.13	374	10.1	\$36.12
ADULT DAY HEALTH CARE	\$335.52	1	\$335.52	144	144.0	\$2.33
AGED AND DISABLED WAIVER	\$0.00	0	\$0.00	0	0.0	\$0.00
PERSONAL CARE	\$3,486.80	3	\$1,162.27	758	252.7	\$4.60
AIDS WAIVER	\$0.00	0	\$0.00	0	0.0	\$0.00
PHYSICAL DISABLED WAIVER INDEPENDENT LIVING WAIVER	\$0.00 \$0.00	0	\$0.00 \$0.00	0	0.0	\$0.00 \$0.00
INDEFENDENT EIVING WAIVER	Ψ0.00	U	Ψ0.00	U	0.0	ψ0.00
REHAB AND SPECIALTY SERVICES	\$1,239,602.98	401,658 *	\$3.09	647,988	1.6	\$1.91
AUDIOLOGY SERVICES	\$2,728.32	78	\$34.98	427	5.5	\$6.39
OPTOMETRIC SERVICES	\$189,213.09	2,470	\$76.60	9,299	3.8	\$20.35
DURABLE MEDICAL EQUIPMENT	\$360,781.71	986	\$365.90	4,957	5.0	\$72.78
AMBULANCE SERVICES	\$539,813.09	524	\$1,030.18	22,739	43.4	\$23.74
REHABILITATION CENTER	\$1,818.40	15	\$121.23	177	11.8	\$10.27
HOSPICE	\$20,476.40	5	\$4,095.28	131	26.2	\$156.31
NON-EMERGENCY TRANS	\$124,626.97	401,601	\$0.31	610,250	1.5	\$0.20
NON-PARTICIPATING PROV	\$0.00	0	\$0.00	0	0.0	\$0.00
COMPREHENSIVE DAY REHAB	\$0.00	0	\$0.00	0	0.0	\$0.00
DISEASE MANAGEMENT	\$145.00	5	\$29.00	8	1.6	\$18.13
BUY-IN PREMIUMS	\$0.00	0 **	\$0.00			
PART-A	\$0.00	0	\$0.00			
PART-B	\$0.00	0	\$0.00			
	A		****			A 1 2 1 2
MENTAL HEALTH SERVICES	\$4,354,728.69	5,334 *	\$816.41	227,280	42.6	\$19.16
PRIVATE HOME ICF/ID	\$0.00	0	\$0.00	0	0.0	\$0.00
ID/DD WAIVER	\$244,945.32	171	\$1,432.43	24,169	141.3	\$10.13
PSYCH REHAB-PRIVATE	\$2,616,636.29	3,354	\$780.15	70,608	21.0	\$37.06
CSTAR - PRIVATE	\$958,327.50	508	\$1,886.47	61,725	121.5	\$15.53
TARGETED CASE MANAGEMENT COMMUNITY SUPPORT WAIVER	\$427,765.76 \$107,053.82	1,576 76	\$271.42 \$1,408.60	48,864 21,914	31.0 288.3	\$8.75 \$4.89
COMMONITI SUFFORT WAIVER	\$107,033.02	70	\$1,400.00	21,914	200.3	φ4.03
STATE INSTITUTIONS	\$283,118.98	522 *	\$542.37	14,208	27.2	\$19.93
ICF/INTELLECTUAL DISABILITIES	\$0.00	0	\$0.00	0	0.0	\$0.00
MENTAL HOSPITAL	\$0.00	0	\$0.00	0	0.0	\$0.00
PSYCH CARE UNDER AGE 22	\$148,633.80	16	\$9,289.61	258	16.1	\$576.10
PSYCH REHAB-PUBLIC	\$0.00	0	\$0.00	0	0.0	\$0.00
CSTAR - PUBLIC	\$0.00	0	\$0.00	0	0.0	\$0.00
TARGETED CASE MANAGEMENT	\$119,914.56	505	\$237.45	13,879	27.5	\$8.64
FSD CASE MANAGEMENT	\$14,570.62	2	\$7,285.31	71	35.5	\$205.22
EPSDT SERVICES	\$5,371,995.86	33,817 *	\$158.85	443,605	13.1	\$12.11
EPSDT SCREENINGS	\$582,383.24	5,530	\$105.31	9,191	1.7	\$63.36
EPSDT REFERRAL SERVICES	\$4,789,502.62	31,940	\$149.95	434,413	13.6	\$11.03
EPSDT TARGETED CASE MGMT	\$110.00	1	\$110.00	1	1.0	\$110.00
						,
MANAGED CARE PREMIUMS	\$54,564,560.32	258,793 *	\$210.84			
TOTAL	\$107 404 022 72	402 620 *	\$266.30			
IUIAL	\$107,491,033.73	403,639 *	⊅ ∠00.3U			

^{*} Unduplicated total.

^{**} Recipients are not added to the total.

ELIGIBILITY CATEGORY: PRESUMPTIVE ELIGIBILITY NUMBER OF ELIGIBLES ENROLLED ON 05/31/17: 519

			COST PER	UNITS OF	UNITS PER	COST PER
	EXPENDITURES	RECIPIENTS	RECIPIENT	SERVICE	RECIPIENT	SERVICE
NURSING FACILITIES	\$0.00	0 *	\$0.00	0	0.0	\$0.00
HOSPITALS	\$123,183.96	428 *	\$287.81	2.767	6.5	\$44.52
INPATIENT	\$0.00	0	\$0.00	2,707	0.0	\$0.00
OUTPATIENT	\$123,183.96	428	\$287.81	2,767	6.5	\$44.52
DENTAL SERVICES	\$189.18	2 *	\$94.59	5	2.5	\$37.84
PHARMACY	\$28,181.17	326 *	\$86.45	602	1.8	\$46.81
PART D - COPAYS	\$0.00	0 *	\$0.00	0	0.0	\$0.00
			·			
PHYSICIAN RELATED	\$229,371.34	1,015 *	\$225.98	3,953	3.9	\$58.02
PHYSICIAN	\$1,118.80	13	\$86.06	21	1.6	\$53.28
CLINIC FAMILY PLANNING	\$36,277.24	510 7	\$71.13	1,027	2.0 2.0	\$35.32 \$174.91
X-RAY AND LAB	\$2,448.75 \$45,657.14	291	\$349.82 \$156.90	14 1,683	5.8	\$174.91
NURSE PRACTITIONER	\$0.00	0	\$0.00	0 1,003	0.0	\$0.00
PODIATRY	\$0.00	0	\$0.00	0	0.0	\$0.00
CRNA SERVICES	\$0.00	0	\$0.00	0	0.0	\$0.00
RURAL HEALTH CLINICS	\$17,272.13	88	\$196.27	147	1.7	\$117.50
CASE MANAGEMENT	\$6,751.22	170	\$39.71	168	1.0	\$40.19
FED QUALIFIED HEALTH CARE	\$119,846.06	347	\$345.38	893	2.6	\$134.21
PSYCHOLOGIST SERVICES	\$0.00	0	\$0.00	0	0.0	\$0.00
IN-HOME SERVICES	\$0.00	0 *	\$0.00	0	0.0	\$0.00
HOME HEALTH SERVICES	\$0.00	0	\$0.00	0	0.0	\$0.00
ADULT DAY HEALTH CARE	\$0.00	0	\$0.00	0	0.0	\$0.00
AGED AND DISABLED WAIVER	\$0.00	0	\$0.00	0	0.0	\$0.00
PERSONAL CARE	\$0.00	0	\$0.00	0	0.0	\$0.00
AIDS WAIVER	\$0.00	0	\$0.00	0	0.0	\$0.00
PHYSICAL DISABLED WAIVER	\$0.00	0	\$0.00	0	0.0	\$0.00
INDEPENDENT LIVING WAIVER	\$0.00	0	\$0.00	0	0.0	\$0.00
REHAB AND SPECIALTY SERVICES	ФОГО 04	4.004 *	(0.00	2.045	2.0	ФО О 4
AUDIOLOGY SERVICES	\$956.21 \$0.00	1,024 * 0	\$0.93 \$0.00	3,945 0	3.9 0.0	\$0.24 \$0.00
OPTOMETRIC SERVICES	\$0.00	0	\$0.00	0	0.0	\$0.00
DURABLE MEDICAL EQUIPMENT	\$0.00	0	\$0.00	0	0.0	\$0.00
AMBULANCE SERVICES	\$669.68	2	\$334.84	7	3.5	\$95.67
REHABILITATION CENTER	\$0.00	0	\$0.00	0	0.0	\$0.00
HOSPICE	\$0.00	0	\$0.00	0	0.0	\$0.00
NON-EMERGENCY TRANS	\$286.53	1,024	\$0.28	3,938	3.9	\$0.07
NON-PARTICIPATING PROV	\$0.00	0	\$0.00	0	0.0	\$0.00
COMPREHENSIVE DAY REHAB	\$0.00	0	\$0.00	0	0.0	\$0.00
DISEASE MANAGEMENT	\$0.00	0	\$0.00	0	0.0	\$0.00
BUY-IN PREMIUMS	\$0.00	0 **	\$0.00			
PART-A	\$0.00	0	\$0.00			
PART-B	\$0.00	0	\$0.00			
MENTAL HEALTH SERVICES	\$0.00	0 *	\$0.00	0	0.0	\$0.00
PRIVATE HOME ICF/ID	\$0.00	0	\$0.00			\$0.00
ID/DD WAIVER	\$0.00	0	\$0.00	0	0.0	\$0.00
PSYCH REHAB-PRIVATE	\$0.00	0	\$0.00			\$0.00
CSTAR - PRIVATE	\$0.00	0	\$0.00		0.0	\$0.00
TARGETED CASE MANAGEMENT	\$0.00	0	\$0.00		0.0	\$0.00
COMMUNITY SUPPORT WAIVER	\$0.00	0	\$0.00	0	0.0	\$0.00
STATE INSTITUTIONS	\$0.00	0 *	\$0.00	0	0.0	\$0.00
ICF/INTELLECTUAL DISABILITIES	\$0.00	0	\$0.00		0.0	\$0.00
MENTAL HOSPITAL	\$0.00	0	\$0.00		0.0	\$0.00
PSYCH CARE UNDER AGE 22	\$0.00	0	\$0.00			\$0.00
PSYCH REHAB-PUBLIC	\$0.00	0	\$0.00		0.0	\$0.00
CSTAR - PUBLIC	\$0.00	0	\$0.00			\$0.00
TARGETED CASE MANAGEMENT FSD CASE MANAGEMENT	\$0.00 \$0.00	0	\$0.00 \$0.00	0	0.0	\$0.00 \$0.00
I OD CAGE WANAGEWENT	Φυ.υυ	U	\$0.00	U	0.0	φυ.00
EPSDT SERVICES	\$10,763.04	69 *	\$155.99	144	2.1	\$74.74
EPSDT SCREENINGS	\$0.00	0	\$0.00			\$0.00
EPSDT REFERRAL SERVICES	\$10,763.04	69	\$155.99	144	2.1	\$74.74
EPSDT TARGETED CASE MGMT	\$0.00	0	\$0.00	0	0.0	\$0.00
MANAGED CARE PREMIUMS	\$0.00	0 *	\$0.00			
TOTAL	\$392,644.90	1,616 *	\$242.97			

^{*} Unduplicated total.

^{**} Recipients are not added to the total.

ELIGIBILITY CATEGORY: MOCDD

NUMBER OF ELIGIBLES ENROLLED ON 05/31/17: 320

			COST PER	UNITS OF	UNITS PER	COST PER
	EXPENDITURES	RECIPIENTS	RECIPIENT	SERVICE	RECIPIENT	SERVICE
NURSING FACILITIES	\$0.00	0 *	\$0.00	0	0.0	\$0.00
HOSPITALS	\$9,733.99	29 *	\$335.65	117	4.0	\$83.20
INPATIENT	\$1,417.94	1	\$1,417.94	7	7.0	\$202.56
OUTPATIENT	\$8,316.05	29	\$286.76	110	3.8	\$75.60
	A		A			A = = = =
DENTAL SERVICES	\$295.75	2 *	\$147.88	11	5.5	\$26.89
PHARMACY	\$62,382.33	207 *	\$301.36	850	4.1	\$73.39
PART D - COPAYS	\$0.00	0 *	\$0.00	0	0.0	\$0.00
TART B GOTATO	φ0.00	Ů	φ0.00	Ü	0.0	φ0.00
PHYSICIAN RELATED	\$3,371.97	31 *	\$108.77	141	4.6	\$23.91
PHYSICIAN	\$62.14	1	\$62.14	1	1.0	\$62.14
CLINIC	\$2,961.29	22	\$134.60	131	6.0	\$22.61
FAMILY PLANNING X-RAY AND LAB	\$58.48 \$34.06	3 2	\$19.49 \$17.03	3	1.0 1.0	\$19.49 \$17.03
NURSE PRACTITIONER	\$0.00	0	\$17.03	0	0.0	\$17.03
PODIATRY	\$0.00	0	\$0.00	0	0.0	\$0.00
CRNA SERVICES	\$0.00	0	\$0.00	0	0.0	\$0.00
RURAL HEALTH CLINICS	\$256.00	4	\$64.00	4	1.0	\$64.00
CASE MANAGEMENT	\$0.00	0	\$0.00	0	0.0	\$0.00
FED QUALIFIED HEALTH CARE	\$0.00	0	\$0.00	0	0.0	\$0.00
PSYCHOLOGIST SERVICES	\$0.00	0	\$0.00	0	0.0	\$0.00
IN-HOME SERVICES	\$79.47	1 *	\$79.47	4	4.0	\$19.87
HOME HEALTH SERVICES	\$79.47 \$79.47	1	\$79.47 \$79.47	4	4.0	\$19.87
ADULT DAY HEALTH CARE	\$0.00	0	\$0.00	0	0.0	\$0.00
AGED AND DISABLED WAIVER	\$0.00	0	\$0.00	0	0.0	\$0.00
PERSONAL CARE	\$0.00	0	\$0.00	0	0.0	\$0.00
AIDS WAIVER	\$0.00	0	\$0.00	0	0.0	\$0.00
PHYSICAL DISABLED WAIVER	\$0.00	0	\$0.00	0	0.0	\$0.00
INDEPENDENT LIVING WAIVER	\$0.00	0	\$0.00	0	0.0	\$0.00
REHAB AND SPECIALTY SERVICES	\$18.430.32	316 *	\$58.32	763	2.4	\$24.16
AUDIOLOGY SERVICES	\$10,430.32	0	\$0.00	763	0.0	\$0.00
OPTOMETRIC SERVICES	\$5.15	1	\$5.15	1	1.0	\$5.15
DURABLE MEDICAL EQUIPMENT	\$13,729.88	24	\$572.08	107	4.5	\$128.32
AMBULANCE SERVICES	\$495.26	2	\$247.63	14	7.0	\$35.38
REHABILITATION CENTER	\$30.00	1	\$30.00	3	3.0	\$10.00
HOSPICE	\$0.00	0	\$0.00	0	0.0	\$0.00
NON-EMERGENCY TRANS	\$4,170.03	315	\$13.24	638	2.0	\$6.54
NON-PARTICIPATING PROV	\$0.00	0	\$0.00	0	0.0	\$0.00
COMPREHENSIVE DAY REHAB	\$0.00	0	\$0.00	0	0.0	\$0.00
DISEASE MANAGEMENT	\$0.00	0	\$0.00	0	0.0	\$0.00
BUY-IN PREMIUMS	\$0.00	0 **	\$0.00			
PART-A	\$0.00	0	\$0.00			
PART-B	\$0.00	0	\$0.00			
MENTAL HEALTH SERVICES	\$279,486.99	256 *	\$1,091.75	47,818	186.8	\$5.84
PRIVATE HOME ICF/ID	\$0.00	0	\$0.00		0.0	\$0.00
ID/DD WAIVER	\$208.790.73	217	\$962.17		185.2	\$5.19
PSYCH REHAB-PRIVATE	\$6,083.25	5	\$1,216.65	123	24.6	\$49.46
CSTAR - PRIVATE	\$0.00	0	\$0.00	0	0.0	\$0.00
TARGETED CASE MANAGEMENT	\$63,676.80	166	\$383.60	7,370	44.4	\$8.64
COMMUNITY SUPPORT WAIVER	\$936.21	1	\$936.21	127	127.0	\$7.37
STATE INSTITUTIONS	\$20.602.46	103 *	¢20E 26	4,594	44.6	¢0 64
ICF/INTELLECTUAL DISABILITIES	\$39,692.16 \$0.00	0	\$385.36 \$0.00		0.0	\$8.64 \$0.00
MENTAL HOSPITAL	\$0.00	0	\$0.00		0.0	\$0.00
PSYCH CARE UNDER AGE 22	\$0.00	0	\$0.00			\$0.00
PSYCH REHAB-PUBLIC	\$0.00	0	\$0.00		0.0	\$0.00
CSTAR - PUBLIC	\$0.00	0	\$0.00			\$0.00
TARGETED CASE MANAGEMENT	\$39,692.16	103	\$385.36	4,594	44.6	\$8.64
FSD CASE MANAGEMENT	\$0.00	0	\$0.00	0	0.0	\$0.00
EPSDT SERVICES	\$702,973.95	219 *	\$3,209.93	117,167	535.0	\$6.00
EPSDT SCREENINGS	\$64.14	1	\$64.14	1	1.0	\$64.14
EPSDT REFERRAL SERVICES	\$702,909.81	219	\$3,209.63	117,166	535.0	\$6.00
EPSDT TARGETED CASE MGMT	\$0.00	0	\$0.00	0	0.0	\$0.00
MANAGED CARE PREMIUMS	\$0.00	0 *	\$0.00			
MANAGED CARE FREINIUMS	φυ.υυ	U "	\$0.00			
TOTAL	\$1,116,446.93	326 *	\$3,424.68			

^{*} Unduplicated total.

^{**} Recipients are not added to the total.

ELIGIBILITY CATEGORY: MO HEALTHNET FOR KIDS (SCHIP) NUMBER OF ELIGIBLES ENROLLED ON 05/31/17: 27,382

			COST PER	UNITS OF	UNITS PER	COST PER
	EXPENDITURES	RECIPIENTS	RECIPIENT	SERVICE	RECIPIENT	SERVICE
NURSING FACILITIES	\$0.00	0 *	\$0.00	0	0.0	\$0.00
HOSPITALS	\$468,364.47	1,117 *	\$419.31	6,296	5.6	\$74.39
INPATIENT	\$91,961.92	16	\$5,747.62	121	7.6	\$760.02
OUTPATIENT	\$376,402.55	1,114	\$337.88	6,175	5.5	\$60.96
DENTAL SERVICES	\$38,921.80	314 *	\$123.95	1.113	3.5	\$34.97
DENTAL SERVICES	\$30,921.00	314	\$123.93	1,113	3.3	φ34.97
PHARMACY	\$1,614,805.10	6,603 *	\$244.56	13,641	2.1	\$118.38
PART D - COPAYS	\$3.80	1 *	\$3.80	4	4.0	\$0.95
	•		•			•
PHYSICIAN RELATED PHYSICIAN	\$345,322.90	2,340 *	\$147.57	12,080	5.2	\$28.59
CLINIC	\$3,040.42 \$89,464.08	41 728	\$74.16 \$122.89	58 7,626	1.4 10.5	\$52.42 \$11.73
FAMILY PLANNING	\$29,103.90	468	\$62.19	944	2.0	\$30.83
X-RAY AND LAB	\$8,038.64	177	\$45.42	423	2.4	\$19.00
NURSE PRACTITIONER	\$0.00	0	\$0.00	0	0.0	\$0.00
PODIATRY	\$1,713.40	11	\$155.76	25	2.3	\$68.54
CRNA SERVICES	\$0.00	0	\$0.00	0	0.0	\$0.00
RURAL HEALTH CLINICS	\$106,519.14	828	\$128.65	1,163	1.4	\$91.59
CASE MANAGEMENT	\$0.00	0	\$0.00	0	0.0	\$0.00
FED QUALIFIED HEALTH CARE	\$99,881.54	429	\$232.82	1,690	3.9	\$59.10
PSYCHOLOGIST SERVICES	\$7,561.78	39	\$193.89	151	3.9	\$50.08
IN-HOME SERVICES	\$397.35	1 *	\$397.35	5	5.0	\$79.47
HOME HEALTH SERVICES	\$397.35	1	\$397.35	5	5.0	\$79.47
ADULT DAY HEALTH CARE	\$0.00	0	\$0.00	0	0.0	\$0.00
AGED AND DISABLED WAIVER	\$0.00	0	\$0.00	0	0.0	\$0.00
PERSONAL CARE	\$0.00	0	\$0.00	0	0.0	\$0.00
AIDS WAIVER	\$0.00	0	\$0.00	0	0.0	\$0.00
PHYSICAL DISABLED WAIVER	\$0.00	0	\$0.00	0	0.0	\$0.00
INDEPENDENT LIVING WAIVER	\$0.00	0	\$0.00	0	0.0	\$0.00
REHAB AND SPECIALTY SERVICES	\$50,193.76	1.927 *	\$26.05	4,818	2.5	\$10.42
AUDIOLOGY SERVICES	\$139.57	7	\$19.94	10	1.4	\$13.96
OPTOMETRIC SERVICES	\$19,407.03	271	\$71.61	890	3.3	\$21.81
DURABLE MEDICAL EQUIPMENT	\$15,155.62	63	\$240.57	578	9.2	\$26.22
AMBULANCE SERVICES	\$14,008.28	12	\$1,167.36	648	54.0	\$21.62
REHABILITATION CENTER	\$923.50	5	\$184.70	91	18.2	\$10.15
HOSPICE	\$0.00	0	\$0.00	0	0.0	\$0.00
NON-EMERGENCY TRANS	\$559.76	1,587	\$0.35	2,601	1.6	\$0.22
NON-PARTICIPATING PROV COMPREHENSIVE DAY REHAB	\$0.00 \$0.00	0	\$0.00 \$0.00	0	0.0	\$0.00 \$0.00
DISEASE MANAGEMENT	\$0.00	0	\$0.00	0	0.0	\$0.00
		ű	φ0.00	Ü	0.0	Ψ0.00
BUY-IN PREMIUMS	\$0.00	0 **	\$0.00			
PART-A	\$0.00	0	\$0.00			
PART-B	\$0.00	0	\$0.00			
MENTAL HEALTH SERVICES	\$259,813.78	317 *	\$819.60	16,388	51.7	\$15.85
PRIVATE HOME ICF/ID	\$0.00	0	\$0.00	0	0.0	\$0.00
ID/DD WAIVER	\$23,881.45	27	\$884.50	4,134	153.1	\$5.78
PSYCH REHAB-PRIVATE	\$152,749.77	149	\$1,025.17	3,638	24.4	\$41.99
CSTAR - PRIVATE	\$36,187.51	20	\$1,809.38	2,278	113.9	\$15.89
TARGETED CASE MANAGEMENT COMMUNITY SUPPORT WAIVER	\$41,074.25 \$5,920.80	142 6	\$289.26 \$986.80	4,725 1,613	33.3 268.8	\$8.69 \$3.67
COMMONITI SOLI CICI WAIVER	ψ3,320.00	Ü	ψ900.00	1,013	200.0	ψ3.07
STATE INSTITUTIONS	\$16,243.20	58 *	\$280.06	1,880	32.4	\$8.64
ICF/INTELLECTUAL DISABILITIES	\$0.00	0	\$0.00	0	0.0	\$0.00
MENTAL HOSPITAL	\$0.00	0	\$0.00	0	0.0	\$0.00
PSYCH CARE UNDER AGE 22	\$0.00	0	\$0.00	0	0.0	\$0.00
PSYCH REHAB-PUBLIC CSTAR - PUBLIC	\$0.00 \$0.00	0	\$0.00 \$0.00	0	0.0	\$0.00 \$0.00
TARGETED CASE MANAGEMENT	\$16,243.20	58	\$280.06	1,880	32.4	\$8.64
FSD CASE MANAGEMENT	\$0.00	0	\$0.00	0	0.0	\$0.00
EPSDT SERVICES	\$279,216.87	2,144 *	\$130.23	23,365	10.9	\$11.95
EPSDT SCREENINGS	\$22,161.12	223	\$99.38	292	1.3	\$75.89
EPSDT REFERRAL SERVICES EPSDT TARGETED CASE MGMT	\$257,055.75 \$0.00	2,061 0	\$124.72 \$0.00	23,073 0	11.2 0.0	\$11.14 \$0.00
LI OD I TARGETED GASE MIGINIT	φυ.υυ	U	φυ.υυ	0	0.0	φυ.υυ
MANAGED CARE PREMIUMS	\$3,221,804.42	16,925 *	\$190.36			
TOTAL	\$6,00F,007,4F	04.000 *	# 000 00			
TOTAL	\$6,295,087.45	21,833 *	\$288.33			

^{*} Unduplicated total.

^{**} Recipients are not added to the total.

ELIGIBILITY CATEGORY: TICKET TO WORK HEALTH ASSURANCE (TWHA) PROGRAM - PREMIUM NUMBER OF ELIGIBLES ENROLLED ON 05/31/17: 1,306

			COST PER	UNITS OF	UNITS PER	COST PER
	EXPENDITURES	RECIPIENTS	RECIPIENT	SERVICE	RECIPIENT	SERVICE
NURSING FACILITIES	\$0.00	0 *	\$0.00	0	0.0	\$0.00
HOSPITALS	\$603,454.83	406 *	\$1,486.34	8,262	20.3	\$73.04
INPATIENT	\$318,701.61	19	\$1,466.34 \$16,773.77	838	20.3	\$380.31
OUTPATIENT	\$284,753.22	398	\$715.46	7,424	18.6	\$38.36
DENTAL SERVICES	\$1,582.27	16 *	\$98.89	42	2.6	\$37.67
PHARMACY	\$325,896.78	519 *	\$627.93	3.163	6.1	\$103.03
FHARIMACI	\$323,090.76	519	φ021.93	3,103	0.1	\$103.03
PART D - COPAYS	\$2,964.54	503 *	\$5.89	2,969	5.9	\$1.00
PHYSICIAN RELATED	\$194,075.87	819 *	\$236.97	10,573	12.9	\$18.36
PHYSICIAN CLINIC	\$2,651.83	30 661	\$88.39	52 9,554	1.7 14.5	\$51.00 \$45.43
FAMILY PLANNING	\$144,581.18 \$743.16	8	\$218.73 \$92.90	9,554	14.5	\$15.13 \$74.32
X-RAY AND LAB	\$9.304.79	100	\$93.05	384	3.8	\$24.23
NURSE PRACTITIONER	\$12.32	1	\$12.32	1	1.0	\$12.32
PODIATRY	\$1,753.54	28	\$62.63	56	2.0	\$31.31
CRNA SERVICES	\$0.00	0	\$0.00	0	0.0	\$0.00
RURAL HEALTH CLINICS	\$11,341.75	121	\$93.73	174	1.4	\$65.18
CASE MANAGEMENT	\$0.00	0	\$0.00	0	0.0	\$0.00
FED QUALIFIED HEALTH CARE	\$20,369.93	81	\$251.48	207	2.6	\$98.41
PSYCHOLOGIST SERVICES	\$3,317.37	47	\$70.58	135	2.9	\$24.57
IN-HOME SERVICES	\$144,868.44	119 *	\$1,217.38	34,473	289.7	\$4.20
HOME HEALTH SERVICES	\$978.21	3	\$326.07	26	8.7	\$37.62
ADULT DAY HEALTH CARE	\$671.04	1	\$671.04	288	288.0	\$2.33
AGED AND DISABLED WAIVER	\$135.93	1	\$135.93	23	23.0	\$5.91
PERSONAL CARE	\$142,504.85	114	\$1,250.04	34,001	298.3	\$4.19
AIDS WAIVER	\$0.00	0	\$0.00	0	0.0	\$0.00
PHYSICAL DISABLED WAIVER	\$0.00	0	\$0.00	0	0.0	\$0.00
INDEPENDENT LIVING WAIVER	\$578.41	2	\$289.21	135	67.5	\$4.28
REHAB AND SPECIALTY SERVICES	\$67.029.33	2.057 *	\$32.59	19.275	9.4	\$3.48
AUDIOLOGY SERVICES	\$0.00	2,037	\$0.00	19,273	0.0	\$0.00
OPTOMETRIC SERVICES	\$2,747.24	49	\$56.07	113	2.3	\$24.31
DURABLE MEDICAL EQUIPMENT	\$28,521.93	148	\$192.72	14,435	97.5	\$1.98
AMBULANCE SERVICES	\$6,320.12	18	\$351.12	261	14.5	\$24.22
REHABILITATION CENTER	\$62.58	1	\$62.58	11	11.0	\$5.69
HOSPICE	\$0.00	0	\$0.00	0	0.0	\$0.00
NON-EMERGENCY TRANS	\$29,357.46	2,041	\$14.38	4,454	2.2	\$6.59
NON-PARTICIPATING PROV COMPREHENSIVE DAY REHAB	\$0.00 \$0.00	0	\$0.00 \$0.00	0	0.0	\$0.00 \$0.00
DISEASE MANAGEMENT	\$20.00	1	\$20.00	1	1.0	\$20.00
BIOLING III II I	Ψ20.00	,	Ψ20.00		1.0	Ψ20.00
BUY-IN PREMIUMS	\$0.00	0 **	\$0.00			
PART-A	\$0.00	0	\$0.00			
PART-B	\$0.00	0	\$0.00			
MENTAL HEALTH SERVICES	\$1,368,732.34	500 *	\$2,737.46	64.004	120.8	\$21.09
PRIVATE HOME ICF/ID	\$0.00	0	\$0.00		129.8	\$0.00
ID/DD WAIVER	\$1.074.907.91	210	\$5.118.61	38.823	184.9	\$27.69
PSYCH REHAB-PRIVATE	\$132,984.73	190	\$699.92	5,167	27.2	\$25.74
CSTAR - PRIVATE	\$4,611.79	6	\$768.63	256	42.7	\$18.01
TARGETED CASE MANAGEMENT	\$108,743.40	267	\$407.28	12,582	47.1	\$8.64
COMMUNITY SUPPORT WAIVER	\$47,484.51	28	\$1,695.88	8,076	288.4	\$5.88
STATE INSTITUTIONS	\$12,925.44	58 *	\$222.85	1,496	25.8	\$8.64
ICF/INTELLECTUAL DISABILITIES	\$0.00	0	\$0.00			\$0.00
MENTAL HOSPITAL	\$0.00	0	\$0.00			\$0.00
PSYCH CARE UNDER AGE 22	\$0.00	0	\$0.00			\$0.00
PSYCH REHAB-PUBLIC	\$0.00	0	\$0.00		0.0	\$0.00
CSTAR - PUBLIC	\$0.00	0	\$0.00		0.0	\$0.00
TARGETED CASE MANAGEMENT	\$12,925.44	58	\$222.85	1,496	25.8	\$8.64
FSD CASE MANAGEMENT	\$0.00	0	\$0.00	0	0.0	\$0.00
EPSDT SERVICES	\$80.67	3 *	\$26.89	53	17.7	\$1.52
EPSDT SCREENINGS	\$0.00	0	\$0.00			\$0.00
EPSDT REFERRAL SERVICES	\$80.67	3	\$26.89		17.7	\$1.52
EPSDT TARGETED CASE MGMT	\$0.00	0	\$0.00			\$0.00
MANAGED CARE PREMIUMS	\$0.00	0 *	\$0.00			
TOTAL	\$2,721,610.51	2,177 *	\$1,250.17			
· · · · · ·	Ψ ∠,1∠1,010. 01	۷,۱//	φ1,200.17			

^{*} Unduplicated total.

^{**} Recipients are not added to the total.

ELIGIBILITY CATEGORY: TICKET TO WORK HEALTH ASSURANCE (TWHA) PROGRAM - NON-PREMIUM NUMBER OF ELIGIBLES ENROLLED ON 05/31/17: 225

			COST PER	UNITS OF	UNITS PER	COST PER
	EXPENDITURES	RECIPIENTS	RECIPIENT	SERVICE	RECIPIENT	SERVICE
NURSING FACILITIES	\$0.00	0 *	\$0.00	0	0.0	\$0.00
HOSPITALS	\$114,411.51	69 *	\$1,658.14	1,077	15.6	\$106.23
INPATIENT	\$31,001.62	7	\$4,428.80	27	3.9	\$1,148.21
OUTPATIENT	\$83,409.89	65	\$1,283.23	1,050	16.1	\$79.44
DENTAL SERVICES	\$91.20	3 *	\$30.40	4	1.3	\$22.80
DENTAL SERVICES	\$91.20	3	\$30.40	4	1.3	φ22.0U
PHARMACY	\$101,363.86	90 *	\$1,126.27	360	4.0	\$281.57
PART D - COPAYS	\$155.33	64 *	\$2.43	315	4.9	\$0.49
PHYSICIAN RELATED	\$26,520.67	135 *	\$196.45	1,022	7.6	\$25.95
PHYSICIAN	\$167.18	7	\$23.88	9	1.3	\$18.58
CLINIC	\$19,143.95	103	\$185.86	879	8.5	\$21.78
FAMILY PLANNING	\$18.82	1	\$18.82	1	1.0	\$18.82
X-RAY AND LAB	\$1,249.06	13	\$96.08	46	3.5	\$27.15
NURSE PRACTITIONER PODIATRY	\$0.00	<u>0</u> 9	\$0.00 \$33.37	0 11	0.0 1.2	\$0.00 \$27.30
CRNA SERVICES	\$300.34 \$0.00	0	\$0.00	0	0.0	\$0.00
RURAL HEALTH CLINICS	\$2,244.82	21	\$106.90	32	1.5	\$70.15
CASE MANAGEMENT	\$0.00	0	\$0.00	0	0.0	\$0.00
FED QUALIFIED HEALTH CARE	\$3,091.12	9	\$343.46	26	2.9	\$118.89
PSYCHOLOGIST SERVICES	\$305.38	9	\$33.93	18	2.0	\$16.97
IN-HOME SERVICES	\$16,211.01	15 *	\$1.080.73	3,458	230.5	\$4.69
HOME HEALTH SERVICES	\$317.88	1	\$317.88	13	13.0	\$24.45
ADULT DAY HEALTH CARE	\$0.00	0	\$0.00	0	0.0	\$0.00
AGED AND DISABLED WAIVER	\$0.00	0	\$0.00	0	0.0	\$0.00
PERSONAL CARE	\$15,893.13	14	\$1,135.22	3,445	246.1	\$4.61
AIDS WAIVER PHYSICAL DISABLED WAIVER	\$0.00 \$0.00	0	\$0.00 \$0.00	0	0.0	\$0.00 \$0.00
INDEPENDENT LIVING WAIVER	\$0.00	0	\$0.00	0	0.0	\$0.00
	φ0.00	ů	\$0.00	J	0.0	φοισσ
REHAB AND SPECIALTY SERVICES	\$4,145.97	30 *	\$138.20	282	9.4	\$14.70
AUDIOLOGY SERVICES	\$0.00	0	\$0.00	0	0.0	\$0.00
OPTOMETRIC SERVICES DURABLE MEDICAL EQUIPMENT	\$873.37 \$515.14	15 11	\$58.22 \$46.83	43 84	2.9	\$20.31 \$6.13
AMBULANCE SERVICES	\$2,757.46	9	\$306.38	155	7.6 17.2	\$0.13 \$17.79
REHABILITATION CENTER	\$0.00	0	\$0.00	0	0.0	\$0.00
HOSPICE	\$0.00	0	\$0.00	0	0.0	\$0.00
NON-EMERGENCY TRANS	\$0.00	0	\$0.00	0		\$0.00
NON-PARTICIPATING PROV	\$0.00	0	\$0.00	0	0.0	\$0.00
COMPREHENSIVE DAY REHAB DISEASE MANAGEMENT	\$0.00 \$0.00	0	\$0.00 \$0.00	0		\$0.00 \$0.00
DISEASE WANAGEWENT	φ0.00	U	φυ.υυ	U	0.0	\$0.00
BUY-IN PREMIUMS	\$0.00	0 **	\$0.00			
PART-A	\$0.00	0	\$0.00			
PART-B	\$0.00	0	\$0.00			
MENTAL HEALTH SERVICES	\$418,196.57	122 *	\$3,427.84			
PRIVATE HOME ICF/ID	\$0.00	0	\$0.00		0.0	\$0.00
ID/DD WAIVER PSYCH REHAB-PRIVATE	\$366,834.40 \$9,419.90	80 16	\$4,585.43 \$588.74		128.5 18.8	\$35.68 \$31.30
CSTAR - PRIVATE	\$0.00	0	\$0.00			
TARGETED CASE MANAGEMENT	\$33,592.32	94	\$357.37	3,888	41.4	\$8.64
COMMUNITY SUPPORT WAIVER	\$8,349.95	7	\$1,192.85	1,287	183.9	\$6.49
STATE INSTITUTIONS	¢0.070.04	17 *	¢400 70	204	20.0	₽0.04
ICF/INTELLECTUAL DISABILITIES	\$3,378.24 \$0.00	0	\$198.72 \$0.00	391 0	23.0	\$8.64 \$0.00
MENTAL HOSPITAL	\$0.00	0	\$0.00			
PSYCH CARE UNDER AGE 22	\$0.00	0	\$0.00			
PSYCH REHAB-PUBLIC	\$0.00	0	\$0.00			
CSTAR - PUBLIC	\$0.00	0	\$0.00			
TARGETED CASE MANAGEMENT FSD CASE MANAGEMENT	\$3,378.24 \$0.00	17 0	\$198.72 \$0.00	391 0	23.0 0.0	
				Ĭ		
EPSDT SERVICES	\$152.32	1 *	\$152.32	2	2.0	\$76.16
EPSDT SCREENINGS	\$0.00	0	\$0.00			
EPSDT REFERRAL SERVICES EPSDT TARGETED CASE MGMT	\$152.32 \$0.00	1 0	\$152.32 \$0.00	2	2.0	
ET OD I TARGETED GAGE IVIGIVIT	φυ.υυ	U	φυ.00	0	0.0	φυ.υυ
MANAGED CARE PREMIUMS	\$0.00	0 *	\$0.00			
TOTAL	\$684,626.68	230 *	\$2,976.64			
	,, . =	=	Ţ=, J : J J			

^{*} Unduplicated total.

^{**} Recipients are not added to the total.

ELIGIBILITY CATEGORY: WOMEN WITH BREAST OR CERVICAL CANCER (BCCT) NUMBER OF ELIGIBLES ENROLLED ON 05/31/17: 1,725

			COST PER	UNITS OF	UNITS PER	COST PER
	EXPENDITURES	RECIPIENTS	RECIPIENT	SERVICE	RECIPIENT	SERVICE
NURSING FACILITIES	\$2,008.68	1 *	\$2,008.68	1	1.0	\$2,008.68
HOSPITALS	\$1,245,007.91	721 *	\$1,726.78	21.299	29.5	\$58.45
INPATIENT	\$187,457.36	31	\$6,047.01	197	6.4	\$951.56
OUTPATIENT	\$1,057,550.55	721	\$1,466.78	21,102	29.3	\$50.12
	A		A / A = A A			
DENTAL SERVICES	\$1,155.89	11 *	\$105.08	32	2.9	\$36.12
PHARMACY	\$594,275.54	972 *	\$611.39	5,004	5.2	\$118.76
	φου 1,27 σ.σ 1	OTE	ψ011.00	0,001	U.E	ψ110.70
PART D - COPAYS	\$389.07	80 *	\$4.86	602	7.5	\$0.65
	•		•			• • • •
PHYSICIAN RELATED	\$392,060.01	1,001 *	\$391.67	14,979	15.0	\$26.17
PHYSICIAN CLINIC	\$2,532.80 \$275,430.90	24 848	\$105.53 \$324.80	46 13,529	1.9 16.0	\$55.06 \$20.36
FAMILY PLANNING	\$678.26	10	\$67.83	13,329	8.7	\$7.80
X-RAY AND LAB	\$56,575.49	207	\$273.31	743	3.6	\$76.14
NURSE PRACTITIONER	\$0.00	0	\$0.00	0	0.0	\$0.00
PODIATRY	\$1,452.22	11	\$132.02	14	1.3	\$103.73
CRNA SERVICES	\$0.00	0	\$0.00	0	0.0	\$0.00
RURAL HEALTH CLINICS	\$14,206.34	100	\$142.06	144	1.4	\$98.66
CASE MANAGEMENT	\$0.00	0	\$0.00	0	0.0	\$0.00
FED QUALIFIED HEALTH CARE PSYCHOLOGIST SERVICES	\$39,873.65 \$1,210.25	128	\$311.51	389 27	3.0 1.7	\$102.50
PSYCHOLOGIST SERVICES	\$1,310.35	16	\$81.90	27	1.7	\$48.53
IN-HOME SERVICES	\$145,516.14	114 *	\$1,276.46	34,891	306.1	\$4.17
HOME HEALTH SERVICES	\$4.925.55	14	\$351.83	603	43.1	\$8.17
ADULT DAY HEALTH CARE	\$0.00	0	\$0.00	0	0.0	\$0.00
AGED AND DISABLED WAIVER	\$1,153.89	3	\$384.63	250	83.3	\$4.62
PERSONAL CARE	\$139,436.70	100	\$1,394.37	34,038	340.4	\$4.10
AIDS WAIVER	\$0.00	0	\$0.00	0	0.0	\$0.00
PHYSICAL DISABLED WAIVER	\$0.00	0	\$0.00	0	0.0	\$0.00
INDEPENDENT LIVING WAIVER	\$0.00	0	\$0.00	0	0.0	\$0.00
REHAB AND SPECIALTY SERVICES	\$41,169,51	1,773 *	\$23.22	5.079	2.9	\$8.11
AUDIOLOGY SERVICES	\$39.20	1,773	\$19.60	2,079	1.0	\$19.60
OPTOMETRIC SERVICES	\$3,463.94	35	\$98.97	144	4.1	\$24.06
DURABLE MEDICAL EQUIPMENT	\$8,787.38	60	\$146.46	721	12.0	\$12.19
AMBULANCE SERVICES	\$7,674.98	17	\$451.47	308	18.1	\$24.92
REHABILITATION CENTER	\$0.00	0	\$0.00	0	0.0	\$0.00
HOSPICE	\$19,835.37	6	\$3,305.90	132	22.0	\$150.27
NON-EMERGENCY TRANS	\$1,368.64	1,767	\$0.77	3,772	2.1	\$0.36
NON-PARTICIPATING PROV COMPREHENSIVE DAY REHAB	\$0.00 \$0.00	0	\$0.00 \$0.00	0	0.0	\$0.00 \$0.00
DISEASE MANAGEMENT	\$0.00	0	\$0.00	0	0.0	\$0.00
DIOLAGE WARAGEMENT	ψ0.00	O O	ψ0.00	0	0.0	ψ0.00
BUY-IN PREMIUMS	\$0.00	0 **	\$0.00			
PART-A	\$0.00	0	\$0.00			
PART-B	\$0.00	0	\$0.00			
	•		•			• • • • • • • • • • • • • • • • • • • •
MENTAL HEALTH SERVICES	\$13,177.49	23 *	\$572.93			
PRIVATE HOME ICF/ID	\$0.00	0	\$0.00		0.0	*
ID/DD WAIVER PSYCH REHAB-PRIVATE	\$0.00 \$9,669.66	16	\$0.00 \$604.35		0.0 15.4	\$0.00 \$39.31
CSTAR - PRIVATE	\$3,507.83	7	\$501.12		62.0	
TARGETED CASE MANAGEMENT	\$0.00	0	\$0.00		0.0	
COMMUNITY SUPPORT WAIVER	\$0.00	0	\$0.00			
STATE INSTITUTIONS	\$0.00	0 *	\$0.00		0.0	\$0.00
ICF/INTELLECTUAL DISABILITIES	\$0.00	0	\$0.00		0.0	
MENTAL HOSPITAL	\$0.00	0	\$0.00		0.0	
PSYCH CARE UNDER AGE 22 PSYCH REHAB-PUBLIC	\$0.00 \$0.00	0	\$0.00 \$0.00		0.0	*
CSTAR - PUBLIC	\$0.00	0	\$0.00			
TARGETED CASE MANAGEMENT	\$0.00	0	\$0.00		0.0	
FSD CASE MANAGEMENT	\$0.00	0	\$0.00		0.0	
EPSDT SERVICES	\$86.40	1 *	\$86.40		120.0	\$0.72
EPSDT SCREENINGS	\$0.00	0	\$0.00			
EPSDT REFERRAL SERVICES	\$86.40	1	\$86.40		120.0	
EPSDT TARGETED CASE MGMT	\$0.00	0	\$0.00	0	0.0	\$0.00
MANAGED CARE PREMIUMS	\$0.00	0 *	\$0.00			
The state of the s	ψ0.00	Ŭ.	Ψ0.00			
TOTAL	\$2,434,846.64	1,838 *	\$1,324.73			

^{*} Unduplicated total.

^{**} Recipients are not added to the total.

ELIGIBILITY CATEGORY: PRESUMPTIVE ELIGIBILITY FOR KIDS NUMBER OF ELIGIBLES ENROLLED ON 05/31/17: 243

			COST PER	UNITS OF	UNITS PER	COST PER
	EXPENDITURES	RECIPIENTS	RECIPIENT	SERVICE	RECIPIENT	SERVICE
NURSING FACILITIES	\$0.00	0 *	\$0.00	0	0.0	\$0.00
HOSPITALS	\$211,305.08	51 *	\$4,143.24	556	10.9	\$380.05
INPATIENT	\$163,192.72	10	\$16,319.27	247	24.7	\$660.70
OUTPATIENT	\$48,112.36	45	\$1,069.16	309	6.9	\$155.70
DENTAL SERVICES	\$357.56	2 *	\$178.78	5	2.5	\$71.51
DENTAL SERVICES	φ337.36	2	\$170.70	5	2.3	\$71.51
PHARMACY	\$6,225.82	62 *	\$100.42	118	1.9	\$52.76
PART D - COPAYS	\$0.00	0 *	\$0.00	0	0.0	\$0.00
PHYSICIAN RELATED	\$76,181.11	109 *	\$698.91	750	6.9	\$101.57
PHYSICIAN	\$7.91	1	\$7.91	1	1.0	\$7.91
CLINIC	\$56,740.40	45	\$1,260.90	506	11.2	\$112.14
FAMILY PLANNING	\$836.65	3	\$278.88	4	1.3	\$209.16
X-RAY AND LAB	\$116.99	5	\$23.40	11	2.2	\$10.64
NURSE PRACTITIONER PODIATRY	\$0.00	0	\$0.00 \$0.00	0	0.0	\$0.00
CRNA SERVICES	\$0.00 \$0.00	0	\$0.00	0	0.0	\$0.00 \$0.00
RURAL HEALTH CLINICS	\$792.30	5	\$158.46	6	1.2	\$132.05
CASE MANAGEMENT	\$0.00	0	\$0.00	0	0.0	\$0.00
FED QUALIFIED HEALTH CARE	\$17,447.35	59	\$295.72	208	3.5	\$83.88
PSYCHOLOGIST SERVICES	\$239.51	1	\$239.51	14	14.0	\$17.11
IN-HOME SERVICES	\$0.00	0 *	\$0.00	0	0.0	\$0.00
HOME HEALTH SERVICES	\$0.00	0	\$0.00	0	0.0	\$0.00
ADULT DAY HEALTH CARE	\$0.00	0	\$0.00	0	0.0	\$0.00
AGED AND DISABLED WAIVER	\$0.00	0	\$0.00	0	0.0	\$0.00
PERSONAL CARE	\$0.00	0	\$0.00	0	0.0	\$0.00
AIDS WAIVER PHYSICAL DISABLED WAIVER	\$0.00 \$0.00	0	\$0.00 \$0.00	0	0.0	\$0.00 \$0.00
INDEPENDENT LIVING WAIVER	\$0.00	0	\$0.00	0	0.0	\$0.00
REHAB AND SPECIALTY SERVICES	\$8,130.80	409 *	\$19.88	1,809	4.4	\$4.49
AUDIOLOGY SERVICES	\$0.00	0	\$0.00	0	0.0	\$0.00
OPTOMETRIC SERVICES DURABLE MEDICAL EQUIPMENT	\$284.70 \$0.00	<u>6</u> 0	\$47.45 \$0.00	12	2.0	\$23.73 \$0.00
AMBULANCE SERVICES	\$7,472.27	11	\$679.30	425	38.6	\$17.58
REHABILITATION CENTER	\$0.00	0	\$0.00	0	0.0	\$0.00
HOSPICE	\$0.00	0	\$0.00	0	0.0	\$0.00
NON-EMERGENCY TRANS	\$373.83	402	\$0.93	1,372	3.4	\$0.27
NON-PARTICIPATING PROV	\$0.00	0	\$0.00	0	0.0	\$0.00
COMPREHENSIVE DAY REHAB DISEASE MANAGEMENT	\$0.00 \$0.00	0	\$0.00 \$0.00	0	0.0	\$0.00 \$0.00
DISEASE IMANAGEMENT	φυ.υυ	U	φυ.υυ	U	0.0	φ0.00
BUY-IN PREMIUMS	\$0.00	0 **	\$0.00			
PART-A	\$0.00	0	\$0.00			
PART-B	\$0.00	0	\$0.00			
MENTAL HEALTH SERVICES	\$416.11	4 *	\$104.03	15	3.8	\$27.74
PRIVATE HOME ICF/ID	\$0.00	0	\$0.00		0.0	\$0.00
ID/DD WAIVER	\$0.00	0	\$0.00		0.0	\$0.00
PSYCH REHAB-PRIVATE CSTAR - PRIVATE	\$179.22 \$120.99	1 2	\$179.22 \$60.50	<u>6</u>	6.0 2.0	\$29.87 \$30.25
TARGETED CASE MANAGEMENT	\$120.99	1	\$115.90		5.0	
COMMUNITY SUPPORT WAIVER	\$0.00	0	\$0.00			
	***		***			^
STATE INSTITUTIONS ICF/INTELLECTUAL DISABILITIES	\$0.00	0 *	\$0.00		0.0	\$0.00
MENTAL HOSPITAL	\$0.00 \$0.00	0	\$0.00 \$0.00		0.0	\$0.00 \$0.00
PSYCH CARE UNDER AGE 22	\$0.00	0	\$0.00			\$0.00
PSYCH REHAB-PUBLIC	\$0.00	0	\$0.00	0	0.0	\$0.00
CSTAR - PUBLIC	\$0.00	0	\$0.00			\$0.00
TARGETED CASE MANAGEMENT FSD CASE MANAGEMENT	\$0.00 \$0.00	0	\$0.00 \$0.00		0.0	\$0.00 \$0.00
FOU CASE WIANAGEMENT	\$0.00	U	\$0.00	0	0.0	\$0.00
EPSDT SERVICES	\$27,667.19	170 *	\$162.75	641	3.8	\$43.16
EPSDT SCREENINGS	\$8,006.80	56	\$142.98		0.9	
EPSDT REFERRAL SERVICES	\$19,660.39	133	\$147.82		4.4	\$33.32
EPSDT TARGETED CASE MGMT	\$0.00	0	\$0.00	0	0.0	\$0.00
MANAGED CARE PREMIUMS	\$0.00	0 *	\$0.00			
			·			
TOTAL	\$330,283.67	515 *	\$641.33			

^{*} Unduplicated total.

^{**} Recipients are not added to the total.

ELIGIBILITY CATEGORY: VOLUNTARY PLACEMENTS NUMBER OF ELIGIBLES ENROLLED ON 05/31/17: 0

			COST PER	UNITS OF	UNITS PER	COST PER
	EXPENDITURES	RECIPIENTS	RECIPIENT	SERVICE	RECIPIENT	SERVICE
NURSING FACILITIES	\$0.00	0 *	\$0.00	0	0.0	\$0.00
HOSPITALS	\$0.00	0 *	\$0.00	0	0.0	\$0.00
INPATIENT	\$0.00	0	\$0.00	0	0.0	\$0.00
OUTPATIENT	\$0.00	0	\$0.00	0	0.0	\$0.00
DENTAL SERVICES	\$0.00	0 *	\$0.00	0	0.0	\$0.00
PHARMACY	\$0.00	0 *	\$0.00	0	0.0	\$0.00
PART D - COPAYS	\$0.00	0 *	\$0.00	0	0.0	\$0.00
PHYSICIAN RELATED	\$0.00	0 *	\$0.00	0	0.0	\$0.00
PHYSICIAN	\$0.00	0	\$0.00	0	0.0	\$0.00
CLINIC	\$0.00	0	\$0.00	0	0.0	\$0.00
FAMILY PLANNING	\$0.00	0	\$0.00	0	0.0	\$0.00
X-RAY AND LAB	\$0.00	0	\$0.00	0	0.0	\$0.00
NURSE PRACTITIONER	\$0.00	0	\$0.00	0	0.0	\$0.00
PODIATRY	\$0.00	0	\$0.00	0	0.0	\$0.00
CRNA SERVICES	\$0.00	0	\$0.00	0	0.0	\$0.00
RURAL HEALTH CLINICS CASE MANAGEMENT	\$0.00	0	\$0.00 \$0.00	0	0.0 0.0	\$0.00
FED QUALIFIED HEALTH CARE	\$0.00 \$0.00	0	\$0.00 \$0.00	0	0.0	\$0.00 \$0.00
PSYCHOLOGIST SERVICES	\$0.00	0	\$0.00	0	0.0	\$0.00
TOTORIOEOGIOT GERVIOEG	ψ0.00	U	ψ0.00	O .	0.0	Ψ0.00
IN-HOME SERVICES	\$0.00	0 *	\$0.00	0	0.0	\$0.00
HOME HEALTH SERVICES	\$0.00	0	\$0.00	0	0.0	\$0.00
ADULT DAY HEALTH CARE	\$0.00	0	\$0.00	0	0.0	\$0.00
AGED AND DISABLED WAIVER	\$0.00	0	\$0.00	0	0.0	\$0.00
PERSONAL CARE	\$0.00	0	\$0.00	0	0.0	\$0.00
AIDS WAIVER	\$0.00	0	\$0.00	0	0.0	\$0.00
PHYSICAL DISABLED WAIVER	\$0.00	0	\$0.00	0	0.0	\$0.00
INDEPENDENT LIVING WAIVER	\$0.00	0	\$0.00	0	0.0	\$0.00
REHAB AND SPECIALTY SERVICES	\$0.00	0 *	\$0.00	0	0.0	\$0.00
AUDIOLOGY SERVICES	\$0.00	0	\$0.00	0	0.0	\$0.00
OPTOMETRIC SERVICES	\$0.00	0	\$0.00	0	0.0	\$0.00
DURABLE MEDICAL EQUIPMENT	\$0.00	0	\$0.00	0	0.0	\$0.00
AMBULANCE SERVICES	\$0.00	0	\$0.00	0	0.0	\$0.00
REHABILITATION CENTER	\$0.00	0	\$0.00	0	0.0	\$0.00
HOSPICE	\$0.00	0	\$0.00	0	0.0	\$0.00
NON-EMERGENCY TRANS	\$0.00	0	\$0.00	0	0.0	\$0.00
NON-PARTICIPATING PROV	\$0.00	0	\$0.00	0	0.0	\$0.00
COMPREHENSIVE DAY REHAB	\$0.00	0	\$0.00	0	0.0	\$0.00
DISEASE MANAGEMENT	\$0.00	0	\$0.00	0	0.0	\$0.00
BUY-IN PREMIUMS	\$0.00	0 **	\$0.00			
PART-A	\$0.00	0	\$0.00			
PART-B	\$0.00	0	\$0.00			
MENTAL HEALTH SERVICES	\$0.00	0 *	\$0.00	0	0.0	\$0.00
PRIVATE HOME ICF/ID	\$0.00	0	\$0.00	0	0.0	\$0.00
ID/DD WAIVER	\$0.00	0	\$0.00	0	0.0	\$0.00
PSYCH REHAB-PRIVATE	\$0.00	0	\$0.00	0	0.0	\$0.00
CSTAR - PRIVATE	\$0.00	0	\$0.00	0	0.0	\$0.00
TARGETED CASE MANAGEMENT	\$0.00	0	\$0.00	0	0.0	\$0.00
COMMUNITY SUPPORT WAIVER	\$0.00	0	\$0.00	0	0.0	\$0.00
			•			•
STATE INSTITUTIONS	\$0.00	0 *	\$0.00	0	0.0	\$0.00
ICF/INTELLECTUAL DISABILITIES	\$0.00	0	\$0.00	0	0.0	\$0.00
MENTAL HOSPITAL PSYCH CARE UNDER AGE 22	\$0.00 \$0.00	0	\$0.00 \$0.00	0	0.0	\$0.00 \$0.00
PSYCH CARE UNDER AGE 22 PSYCH REHAB-PUBLIC	\$0.00	0	\$0.00	0	0.0	\$0.00
CSTAR - PUBLIC	\$0.00	0	\$0.00	0	0.0	\$0.00
TARGETED CASE MANAGEMENT	\$0.00	0	\$0.00	0	0.0	\$0.00
FSD CASE MANAGEMENT	\$0.00	0	\$0.00	0	0.0	\$0.00
EPSDT SERVICES	\$0.00	0 *	\$0.00	0	0.0	\$0.00
EPSDT SCREENINGS	\$0.00	0	\$0.00	0	0.0	\$0.00
EPSDT REFERRAL SERVICES	\$0.00	0	\$0.00	0	0.0	\$0.00
EPSDT TARGETED CASE MGMT	\$0.00	0	\$0.00	0	0.0	\$0.00
MANAGED CARE PREMIUMS	\$0.00	0 *	\$0.00			
TOTAL	\$0.00	0 *	Ф0.00			
TOTAL	\$0.00	0 *	\$0.00			

^{*} Unduplicated total.

^{**} Recipients are not added to the total.

ELIGIBILITY CATEGORY: INDEPENDENT FOSTER CARE CHILDREN AGE 18-26

NUMBER OF ELIGIBLES ENROLLED ON 05/31/17: 3,242

	EXPENDITURES	RECIPIENTS	COST PER RECIPIENT	UNITS OF SERVICE	UNITS PER RECIPIENT	COST PER SERVICE
NURSING FACILITIES	\$0.00	0 *	\$0.00	0	0.0	\$0.00
				·		
HOSPITALS	\$380,463.35	400 *	\$951.16	3,357	8.4	\$113.33
INPATIENT	\$182,151.38	38	\$4,793.46	252	6.6	\$722.82
OUTPATIENT	\$198,311.97	389	\$509.80	3,105	8.0	\$63.87
DENTAL SERVICES	\$1,140.39	9 *	\$126.71	38	4.2	\$30.01
PHARMACY	\$216,187.80	618 *	\$349.82	2,130	3.5	\$101.50
PART D - COPAYS	\$63.24	30 *	\$2.11	180	6.0	\$0.35
			·			
PHYSICIAN RELATED	\$140,017.82	626 *	\$223.67	5,070	8.1	\$27.62
PHYSICIAN	\$5,096.61	15	\$339.77	34	2.3	\$149.90
CLINIC	\$81,362.97	418	\$194.65	4,195	10.0	\$19.40
FAMILY PLANNING	\$7,979.05	95	\$83.99	108 289	1.1	\$73.88
X-RAY AND LAB NURSE PRACTITIONER	\$9,394.58 \$0.00	105 0	\$89.47 \$0.00	289	2.8	\$32.51 \$0.00
PODIATRY	\$274.56	6	\$45.76	7	1.2	\$39.22
CRNA SERVICES	\$0.00	0	\$45.76	0	0.0	\$0.00
RURAL HEALTH CLINICS	\$11,670.35	73	\$159.87	103	1.4	\$113.30
CASE MANAGEMENT	\$88.69	3	\$29.56	5	1.7	\$17.74
FED QUALIFIED HEALTH CARE	\$21,946.43	69	\$318.06	255	3.7	\$86.06
PSYCHOLOGIST SERVICES	\$2,204.58	23	\$95.85	74	3.2	\$29.79
IN-HOME SERVICES	\$2,912.58	4 *	\$728.15	697	174.3	\$4.18
HOME HEALTH SERVICES	\$682.41	2	\$341.21	151	75.5	\$4.52
ADULT DAY HEALTH CARE	\$0.00	0	\$0.00	0	0.0	\$0.00
AGED AND DISABLED WAIVER	\$0.00	0	\$0.00	0	0.0	\$0.00
PERSONAL CARE	\$2,230.17	3	\$743.39	546	182.0	\$4.08
AIDS WAIVER	\$0.00	0	\$0.00	0	0.0	\$0.00
PHYSICAL DISABLED WAIVER	\$0.00	0	\$0.00	0	0.0	\$0.00
INDEPENDENT LIVING WAIVER	\$0.00	0	\$0.00	0	0.0	\$0.00
REHAB AND SPECIALTY SERVICES	\$28,056.80	2,017 *	\$13.91	4.706	2.3	\$5.96
AUDIOLOGY SERVICES	\$49.76	2,017	\$49.76	4,700	2.0	\$24.88
OPTOMETRIC SERVICES	\$989.95	15	\$66.00	49	3.3	\$20.20
DURABLE MEDICAL EQUIPMENT	\$1,040.68	8	\$130.09	12	1.5	\$86.72
AMBULANCE SERVICES	\$24,987.74	36	\$694.10	991	27.5	\$25.21
REHABILITATION CENTER	\$0.00	0	\$0.00	0	0.0	\$0.00
HOSPICE	\$0.00	0	\$0.00	0	0.0	\$0.00
NON-EMERGENCY TRANS	\$988.67	1,987	\$0.50	3,652	1.8	\$0.27
NON-PARTICIPATING PROV	\$0.00	0	\$0.00	0	0.0	\$0.00
COMPREHENSIVE DAY REHAB	\$0.00	0	\$0.00	0	0.0	\$0.00
DISEASE MANAGEMENT	\$0.00	0	\$0.00	0	0.0	\$0.00
BUY-IN PREMIUMS	\$0.00	0 **	\$0.00			
PART-A	\$0.00	0	\$0.00			
PART-B	\$0.00	0	\$0.00			
MENTAL LIE AL TIL GERVIGEO	M4 740 000 40	00.4 *	#5.004.05	44.000	440.0	044.55
MENTAL HEALTH SERVICES	\$1,743,963.19	294 *	\$5,931.85	41,968	142.8	\$41.55
PRIVATE HOME ICF/ID ID/DD WAIVER	\$0.00	0 153	\$0.00		0.0	\$0.00
PSYCH REHAB-PRIVATE	\$1,494,425.99 \$153,166.53	112	\$9,767.49 \$1,367.56		177.0 30.6	\$55.17 \$44.69
CSTAR - PRIVATE	\$18,179.07	20	\$908.95		82.1	\$11.08
TARGETED CASE MANAGEMENT	\$70,995.06	129	\$550.35	8,215	63.7	\$8.64
COMMUNITY SUPPORT WAIVER	\$7,196.54	5	\$1,439.31	1,598	319.6	\$4.50
	ψ1,100.01	,	ψ1,100101	1,000	0.0.0	\$1100
STATE INSTITUTIONS	\$9,720.00	42 *	\$231.43	1,125	26.8	\$8.64
ICF/INTELLECTUAL DISABILITIES	\$0.00	0	\$0.00		0.0	\$0.00
MENTAL HOSPITAL	\$0.00	0	\$0.00		0.0	\$0.00
PSYCH CARE UNDER AGE 22	\$0.00	0	\$0.00		0.0	\$0.00
PSYCH REHAB-PUBLIC	\$0.00	0	\$0.00		0.0	\$0.00
CSTAR - PUBLIC	\$0.00	0	\$0.00		0.0	\$0.00
TARGETED CASE MANAGEMENT FSD CASE MANAGEMENT	\$9,720.00 \$0.00	42 0	\$231.43 \$0.00		26.8 0.0	\$8.64 \$0.00
EDODT OFFICE	Ф2 222 25		# 10T ==			****
EPSDT SERVICES	\$9,823.62	77 *	\$127.58 \$0.00	684	8.9	\$14.36
EPSDT SCREENINGS EPSDT REFERRAL SERVICES	\$0.00	0 75	\$0.00 \$139.05	0 682	0.0 9.1	
EPSDT REFERRAL SERVICES EPSDT TARGETED CASE MGMT	\$9,603.62 \$220.00	75 2	\$128.05 \$110.00		9.1 1.0	\$14.08 \$110.00
EI GET TARGETED GAGE WOWIT	φ220.00	2	φ110.00	2	1.0	φ110.00
MANAGED CARE PREMIUMS	\$198,869.93	1,061 *	\$187.44			
TOTAL	\$2,731,218.72	2,451 *	\$1,114.33			
		1.4.	, ,			

^{*} Unduplicated total.

^{**} Recipients are not added to the total.

ELIGIBILITY CATEGORY: SHOW ME HEALTHY BABIES NUMBER OF ELIGIBLES ENROLLED ON 05/31/17: 2,077

		_				
	EXPENDITURES	RECIPIENTS	COST PER RECIPIENT	UNITS OF SERVICE	UNITS PER RECIPIENT	COST PER SERVICE
NURSING FACILITIES	\$0.00	0 *	\$0.00	0	0.0	\$0.00
	·					
HOSPITALS	\$168,133.98	244 *	\$689.07	1,288	5.3	\$130.54
INPATIENT	\$102,145.95	40	\$2,553.65	101	2.5	\$1,011.35
OUTPATIENT	\$65,988.03	224	\$294.59	1,187	5.3	\$55.59
DENTAL SERVICES	-\$90.26	0 *	\$0.00	-3	0.0	-\$30.09
PHARMACY	\$46,510.47	304 *	\$152.99	704	2.3	\$66.07
PART D - COPAYS	\$0.00	0 *	\$0.00	0	0.0	\$0.00
PHYSICIAN RELATED	\$144,598.17	445 *	\$324.94	5,185	11.7	\$27.89
PHYSICIAN	\$3,265.99	9	\$362.89	12	1.3	\$272.17
CLINIC	\$58,894.00	242	\$243.36	4,062	16.8	\$14.50
FAMILY PLANNING	\$3,504.84	44	\$79.66	58	1.3	\$60.43
X-RAY AND LAB	\$11,650.19	95	\$122.63	410	4.3	\$28.42
NURSE PRACTITIONER	\$0.00	0	\$0.00	0	0.0	\$0.00
PODIATRY	\$0.00	0	\$0.00	0	0.0	\$0.00
CRNA SERVICES RURAL HEALTH CLINICS	\$0.00 \$5.537.45	0	\$0.00	0 42	0.0	\$0.00 \$131.84
CASE MANAGEMENT	\$1,290.00	20 10	\$276.87 \$129.00	42	2.1 1.1	\$131.04 \$117.27
FED QUALIFIED HEALTH CARE	\$60,455.70	198	\$305.33	590	3.0	\$102.47
PSYCHOLOGIST SERVICES	\$0.00	0	\$0.00	0	0.0	\$0.00
	7		1			
IN-HOME SERVICES	\$0.00	0 *	\$0.00	0	0.0	\$0.00
HOME HEALTH SERVICES	\$0.00	0	\$0.00	0	0.0	\$0.00
ADULT DAY HEALTH CARE	\$0.00	0	\$0.00	0	0.0	\$0.00
AGED AND DISABLED WAIVER	\$0.00	0	\$0.00	0	0.0	\$0.00
PERSONAL CARE	\$0.00	0	\$0.00	0	0.0	\$0.00
AIDS WAIVER	\$0.00	0	\$0.00	0	0.0	\$0.00
PHYSICAL DISABLED WAIVER INDEPENDENT LIVING WAIVER	\$0.00 \$0.00	0	\$0.00 \$0.00	0	0.0	\$0.00 \$0.00
INDEL ENDERT EIVING WAIVER	ψ0.00	Ŭ	φ0.00	J	0.0	ψ0.00
REHAB AND SPECIALTY SERVICES	\$1,240.74	949 *	\$1.31	1,998	2.1	\$0.62
AUDIOLOGY SERVICES	\$0.00	0	\$0.00	0	0.0	\$0.00
OPTOMETRIC SERVICES	\$308.58	3	\$102.86	14	4.7	\$22.04
DURABLE MEDICAL EQUIPMENT	\$274.43	3	\$91.48	3	1.0	\$91.48
AMBULANCE SERVICES	\$296.13	1	\$296.13	4	4.0	\$74.03
REHABILITATION CENTER	\$0.00	0	\$0.00	0	0.0	\$0.00
HOSPICE	\$0.00	0	\$0.00	0	0.0	\$0.00
NON-EMERGENCY TRANS	\$361.60	949	\$0.38	1,977	2.1	\$0.18
NON-PARTICIPATING PROV COMPREHENSIVE DAY REHAB	\$0.00 \$0.00	0	\$0.00	0	0.0	\$0.00
DISEASE MANAGEMENT	\$0.00	0	\$0.00 \$0.00	0	0.0	\$0.00 \$0.00
BUY-IN PREMIUMS	\$0.00	0 **	\$0.00			
PART-A	\$0.00	0	\$0.00			
PART-B	\$0.00	0	\$0.00			
	ψ0.00	Ů	\$0.00			
MENTAL HEALTH SERVICES	\$0.00	0 *	\$0.00	0	0.0	\$0.00
PRIVATE HOME ICF/ID	\$0.00	0	\$0.00	0	0.0	\$0.00
ID/DD WAIVER	\$0.00	0	\$0.00	0	0.0	\$0.00
PSYCH REHAB-PRIVATE	\$0.00	0	\$0.00	0	0.0	\$0.00
CSTAR - PRIVATE	\$0.00	0	\$0.00	0	0.0	\$0.00
TARGETED CASE MANAGEMENT	\$0.00 \$0.00	0	\$0.00 \$0.00	0	0.0	\$0.00 \$0.00
COMMUNITY SUPPORT WAIVER	\$0.00	U	φυ.υυ	U	0.0	φ0.00
STATE INSTITUTIONS	\$0.00	0 *	\$0.00	0	0.0	\$0.00
ICF/INTELLECTUAL DISABILITIES	\$0.00	0	\$0.00	0	0.0	\$0.00
MENTAL HOSPITAL	\$0.00	0	\$0.00	0	0.0	\$0.00
PSYCH CARE UNDER AGE 22	\$0.00	0	\$0.00	0	0.0	\$0.00
PSYCH REHAB-PUBLIC	\$0.00	0	\$0.00	0	0.0	\$0.00
CSTAR - PUBLIC	\$0.00	0	\$0.00	0	0.0	\$0.00
TARGETED CASE MANAGEMENT FSD CASE MANAGEMENT	\$0.00 \$0.00	0	\$0.00 \$0.00	0	0.0	\$0.00 \$0.00
	ŢV		72100	Ĭ	5.0	41100
EPSDT SERVICES	\$4,631.43	24 *	\$192.98	62	2.6	\$74.70
EPSDT SCREENINGS	\$841.12	8	\$105.14	10	1.3	\$84.11
EPSDT REFERRAL SERVICES	\$3,790.31	23	\$164.80	52	2.3	\$72.89
EPSDT TARGETED CASE MGMT	\$0.00	0	\$0.00	0	0.0	\$0.00
MANAGED CARE PREMIUMS	\$287,295.56	642 *	\$447.50			
TOTAL	\$652,320.09	1,137 *	\$573.72			
		, -				

^{*} Unduplicated total.

^{**} Recipients are not added to the total.


TABLE 24 WOMEN'S HEALTH SERVICES RECIPIENTS AND PAYMENTS THROUGH MO HEALTHNET MAY 2017

ELIGIBILITY CATEGORY: WOMENS HEALTH SERVICES NUMBER OF ELIGIBLES ENROLLED ON 05/31/17: 67,795

			COST PER	UNITS OF	UNITS PERI	COST PER
	EXPENDITURES	RECIPIENTS	RECIPIENT	SERVICE	RECIPIENT	SERVICE
NURSING FACILITIES	\$0.00	0 *	\$0.00	0	0.0	\$0.00
HOSPITALS	\$20,944.00	218 *	\$96.07	362	1.7	\$57.86
INPATIENT	\$0.00	0	\$0.00	0	0.0	\$0.00
OUTPATIENT	\$20,944.00	218	\$96.07	362	1.7	\$57.86
DENTAL SERVICES	\$0.00	0 *	\$0.00	0	0.0	\$0.00
PHARMACY	\$87,989.86	1,928 *	\$45.64	2,179	1.1	\$40.38
	***		A			A :
PART D - COPAYS	\$31.64	17 *	\$1.86	30	1.8	\$1.05
PHYSICIAN RELATED	\$342,234.54	4,093 *	\$83.61	7,122	1.7	\$48.05
PHYSICIAN	\$445.41	7	\$63.63	7	1.0	\$63.63
CLINIC FAMILY PLANNING	\$3,937.07 \$300,623.93	104 3,758	\$37.86 \$80.00	131 6,178	1.3 1.6	\$30.05 \$48.66
X-RAY AND LAB	\$18,603.85	187	\$99.49	577	3.1	\$32.24
NURSE PRACTITIONER	\$0.00	0	\$0.00	0	0.0	\$0.00
PODIATRY	\$0.00	0	\$0.00	0	0.0	\$0.00
CRNA SERVICES	\$0.00	0	\$0.00	0	0.0	\$0.00
RURAL HEALTH CLINICS	\$2,156.42	16	\$134.78	17	1.1	\$126.85
CASE MANAGEMENT	\$0.00	0	\$0.00	0	0.0	\$0.00
FED QUALIFIED HEALTH CARE	\$16,467.86	156	\$105.56	212	1.4	\$77.68
PSYCHOLOGIST SERVICES	\$0.00	0	\$0.00	0	0.0	\$0.00
IN-HOME SERVICES	\$0.00	0 *	\$0.00	0	0.0	\$0.00
HOME HEALTH SERVICES	\$0.00	0	\$0.00	0	0.0	\$0.00
ADULT DAY HEALTH CARE	\$0.00	0	\$0.00	0	0.0	\$0.00
AGED AND DISABLED WAIVER	\$0.00	0	\$0.00	0	0.0	\$0.00
PERSONAL CARE	\$0.00	0	\$0.00	0	0.0	\$0.00
AIDS WAIVER	\$0.00	0	\$0.00	0	0.0	\$0.00
PHYSICAL DISABLED WAIVER	\$0.00	0	\$0.00	0	0.0	\$0.00
INDEPENDENT LIVING WAIVER	\$0.00	0	\$0.00	0	0.0	\$0.00
REHAB AND SPECIALTY SERVICES	фо оо	0 *	CO.00	0	0.0	#0.00
AUDIOLOGY SERVICES	\$0.00 \$0.00	0 *	\$0.00 \$0.00	0	0.0	\$0.00 \$0.00
OPTOMETRIC SERVICES	\$0.00	0	\$0.00	0	0.0	\$0.00
DURABLE MEDICAL EQUIPMENT	\$0.00	0	\$0.00	0	0.0	\$0.00
AMBULANCE SERVICES	\$0.00	0	\$0.00	0	0.0	\$0.00
REHABILITATION CENTER	\$0.00	0	\$0.00	0	0.0	\$0.00
HOSPICE	\$0.00	0	\$0.00	0	0.0	\$0.00
NON-EMERGENCY TRANS	\$0.00	0	\$0.00	0	0.0	\$0.00
NON-PARTICIPATING PROV	\$0.00	0	\$0.00	0	0.0	\$0.00
COMPREHENSIVE DAY REHAB	\$0.00	0	\$0.00	0	0.0	\$0.00
DISEASE MANAGEMENT	\$0.00	0	\$0.00	0	0.0	\$0.00
BUY-IN PREMIUMS	\$0.00	0 **	\$0.00			
PART-A	\$0.00	0	\$0.00			
PART-B	\$0.00	0	\$0.00			
MENTAL HEALTH SERVICES	\$0.00	0 *	\$0.00	0	0.0	\$0.00
PRIVATE HOME ICF/ID	\$0.00 \$0.00	0	\$0.00 \$0.00	0	0.0	\$0.00 \$0.00
ID/DD WAIVER	\$0.00	0	\$0.00	0	0.0	\$0.00
PSYCH REHAB-PRIVATE	\$0.00	0	\$0.00	0	0.0	\$0.00
CSTAR - PRIVATE	\$0.00	0	\$0.00	0	0.0	\$0.00
TARGETED CASE MANAGEMENT	\$0.00	0	\$0.00	0	0.0	\$0.00
COMMUNITY SUPPORT WAIVER	\$0.00	0	\$0.00	0	0.0	\$0.00
OTATE MOTITUTIONS	A		00.00			Φο οο
STATE INSTITUTIONS	\$0.00	0 *	\$0.00	0	0.0	\$0.00
ICF/INTELLECTUAL DISABILITIES MENTAL HOSPITAL	\$0.00 \$0.00	0	\$0.00 \$0.00	0	0.0	\$0.00 \$0.00
PSYCH CARE UNDER AGE 22	\$0.00	0	\$0.00	0	0.0	\$0.00
PSYCH REHAB-PUBLIC	\$0.00	0	\$0.00	0	0.0	\$0.00
CSTAR - PUBLIC	\$0.00	0	\$0.00	0	0.0	\$0.00
TARGETED CASE MANAGEMENT	\$0.00	0	\$0.00	0	0.0	\$0.00
FSD CASE MANAGEMENT	\$0.00	0	\$0.00	0	0.0	\$0.00
EPSDT SERVICES	\$106.86	2 *	\$53.43	2	1.0	\$53.43
EPSDT SCREENINGS	\$106.86	0	\$53.43 \$0.00	0	0.0	\$53.43 \$0.00
EPSDT REFERRAL SERVICES	\$106.86	2	\$53.43	2	1.0	\$53.43
EPSDT TARGETED CASE MGMT	\$0.00	0	\$0.00	0	0.0	\$0.00
MANAGED CARE PREMIUMS					2.9	72.30
	\$0.00	0 *	\$0.00			
TOTAL	\$451,306.90	5,778 *	\$78.11			·

^{*} Unduplicated total. ** Recipients are not added to the total.

Note: 1) The number of eligibles enrolled on the last day of the month is a point in time count of eligibles active on that date. 2) Women's Health Services was removed from grand total in July 2009. 3) Beginning August 2012, coding changes were made to allow for more timely reporting of MO HealthNet eligibles. August numbers reflect the coding change while July numbers reflect the prior method of waiting two months for data.



FOOD STAMPS

Figure 6
Food Stamp Households
60-Month Trend through May 2017



Figure 7
Food Stamp Benefits
60-Month Trend through May 2017



TABLE 25 FOOD STAMP PROGRAM PARTICIPATION MAY 2017

	NUMBER	NUMBER	NUMBER	NUMBER	CHANCE	CHANCE	CHANCE
	NUMBER			NUMBER	CHANGE	CHANGE	CHANGE
	OR AMOUNT	OR AMOUNT	OR AMOUNT	OR AMOUNT	FROM	FROM	FROM
	MAY-2017	APR-2017	MAR-2017	MAY-2016	LAST MONTH	2 MONTHS AGO	LAST YEAR
APPLICATIONS RECEIVED	45,687	38,960	43,854	43,266	17.3%	4.2%	5.6%
APPLICATIONS APPROVED	31,412	28,701	33,423	30,722	9.4%	-6.0%	2.2%
APPLICATIONS REJECTED	8,711	5,705	7,387	9,690	52.7%	17.9%	-10.1%
APPLICATIONS EXPEDITED	11,253	9,850	10,746	9,820	14.2%	4.7%	14.6%
HOUSEHOLDS RECEIVING	348,839	350,201	352,493	360,572	-0.4%	-1.0%	-3.3%
PUBLIC ASSISTANCE	87,677	87,770	88,281	89,992	-0.1%	-0.7%	-2.6%
NON-PUBLIC ASSISTANCE	261,162	262,431	264,212	270,580	-0.5%	-1.2%	-3.5%
PERSONS RECEIVING	751,002	753,759	758,881	783,871	-0.4%	-1.0%	-4.2%
PUBLIC ASSISTANCE	184,752	185,228	186,591	195,239	-0.3%	-1.0%	-5.4%
NON-PUBLIC ASSISTANCE	566,250	568,531	572,290	588,632	-0.4%	-1.1%	-3.8%
TOTAL BENEFITS ISSUED	\$92,348,469	\$92,138,172	\$92,813,123	\$94,366,432	0.2%	-0.5%	-2.1%
AVERAGE VALUE OF BENEFITS							
PER HOUSEHOLD	\$264.73	\$263.10	\$263.30	\$261.71	0.6%	0.5%	1.2%
PER PERSON	\$122.97	\$122.24	\$122.30	\$120.39	0.6%	0.5%	2.1%

TABLE 26 FOOD STAMP APPLICATIONS MAY 2017

				WAT						
		# APPS RECEIVED	TOTAL RESOLVED	# APPROVALS	% APPROVED	# REJECTIONS	% REJECTED	# DELINQUENT	% CURRENT	AVERAGE DAYS
NW REGION	ATCHISON	27	19	15	78.9%	4	21.1%		100.0%	
	CALDWELL	37	32	23	71.9%	9			100.0%	
	CARROLL	69	49	35	71.4%	14	28.6%	1	98.0%	
	CASS	469	417	320	76.7%	97	23.3%	0	100.0%	10
	CHARITON	43	36	27	75.0%	9	25.0%	0	100.0%	11
	CLINTON	111	91	74	81.3%	17	18.7%	0	100.0%	9
	COOPER	123	106	80	75.5%	26	24.5%	1	99.1%	10
	DAVIESS	47	31	24	77.4%	7	22.6%	0	100.0%	10
	GENTRY	36	28	21	75.0%	7	25.0%	0	100.0%	10
	GRUNDY	85	74	59	79.7%	15	20.3%	1	98.6%	9
	HARRISON	64	46	35	76.1%	11	23.9%	0	100.0%	
	HOLT	24	18	13	72.2%	5	27.8%	0	100.0%	_
	JOHNSON	251	202	145	71.8%	57	28.2%	1	99.5%	11
	LAFAYETTE	181	174	136	78.2%	38	21.8%		99.4%	
	LINN	72	62	49	79.0%	13	21.0%		100.0%	
	LIVINGSTON	102	85	70	82.4%	15	17.6%		100.0%	
	MERCER	21	17	15	88.2%	2	11.8%		100.0%	
	NODAWAY	101	83	65	78.3%	18	21.7%		100.0%	
	PETTIS	407	337	260	77.2%	77	22.8%		99.7%	
	PUTNAM	25	19	15	78.9%	4	21.1%		100.0%	
	RAY	121	109	83	76.1%	26			100.0%	
	SALINE	178	143	112	78.3%	31	21.7%		100.0%	
	SULLIVAN	40	33	27	81.8%	6			100.0%	_
	WORTH NW TOTAL	19	17 2,228	13 1,716	76.5% 77.0%	512	23.5% 23.0%		100.0% 99.7%	
NE REGION	ADAIR	2,653 191	167	1,716	74.9%	42	25.0%		99.7%	
NE REGION	AUDRAIN	172	146	113	74.9%	33	23.1%		100.0%	
	BOONE	1,020	907	694	76.5%	213	23.5%		99.1%	
	CALLAWAY	306	250	192	76.8%	58	23.5%		99.1%	
	CLARK	35	230	132	59.1%	9	40.9%		100.0%	
	COLE	548	471	367	77.9%	104	22.1%		99.6%	
	GASCONADE	62	51	36	70.6%	15	29.4%		100.0%	
	HOWARD	68	62	45	72.6%	17	27.4%		100.0%	
	KNOX	19	16	10	62.5%	6			100.0%	
	LEWIS	51	42	27	64.3%	15			100.0%	
	LINCOLN	355	289	212	73.4%	77	26.6%		99.7%	
	MACON	94	75	62	82.7%	13			100.0%	
	MARION	240	200	158	79.0%	42	21.0%		100.0%	
	MONITEAU	72	68	50	73.5%	18			100.0%	
	MONROE	61	38	29	76.3%	9	23.7%	0	100.0%	6
	MONTGOMERY	87	74	59	79.7%	15	20.3%	1	98.6%	
	OSAGE	48	41	33	80.5%	8	19.5%	0	100.0%	
	PIKE	110	98	82	83.7%	16	16.3%	0	100.0%	
	RALLS	46	37	26	70.3%	11	29.7%	0	100.0%	
	RANDOLPH	226	177	131	74.0%	46			100.0%	
	SCHUYLER	22	22	14	63.6%	8			100.0%	
	SCOTLAND	19	16	13	81.3%	3			100.0%	
	SHELBY	32	38	32	84.2%	6			100.0%	
	WARREN	197	170	132	77.6%	38			98.8%	
05 0501011	NE TOTAL	4,081	3,477	2,655	76.4%	822	23.6%		99.5%	
SE REGION	BOLLINGER	99	74	55	74.3%	19			98.6%	
	BUTLER	529	451	369	81.8%	82	18.2%		100.0%	
	CAPE GIRARDEAU	650	558	428	76.7%	130			100.0%	
	CRAWEORD	56 221	50 107	42 157	84.0%	8			98.0%	
	CRAWFORD DENT	221 176	197 146	157 116	79.7% 79.5%	40 30			100.0% 100.0%	
	DUNKLIN	497	436	338	79.5% 77.5%				99.8%	
	HOWELL	457	360	293	81.4%	67	18.6%		99.6%	
	IRON	106	87	70	80.5%	17	19.5%		100.0%	
	MADISON	128	101	80	79.2%	21	20.8%		100.0%	
	MARIES	39	33	25	75.8%				100.0%	
L	1	53	55	20	, 5.0 /0	U	0/ ۲۰۲	U	100.070	10

TABLE 26 FOOD STAMP APPLICATIONS MAY 2017

				IVIAT						
		# APPS RECEIVED	TOTAL RESOLVED	# APPROVALS	% APPROVED	# REJECTIONS	% REJECTED	# DELINQUENT	% CURRENT	AVERAGE DAYS
SE REGION	MISSISSIPPI	179	155	114	73.5%	41	26.5%	0		
	NEW MADRID	248	199	156	78.4%	43	21.6%	0	100.0%	10
	OREGON	114	89	74	83.1%	15	16.9%	0	100.0%	10
	PEMISCOT	355	272	228	83.8%	44	16.2%	0	100.0%	10
	PERRY	100	79	60	75.9%	19	24.1%	0	100.0%	11
	PHELPS	363	315	255	81.0%	60	19.0%	1	99.7%	9
	PULASKI	343	277	220	79.4%	57	20.6%	0	100.0%	10
	REYNOLDS	39	33	30	90.9%	3	9.1%	0	100.0%	9
	RIPLEY	171	146	116	79.5%	30	20.5%	1	99.3%	12
	ST FRANCOIS	673	614	483	78.7%	131	21.3%	1	99.8%	10
	STE GENEVIEVE	81	74	54	73.0%	20	27.0%	0	100.0%	12
	SCOTT	578	503	401	79.7%	102	20.3%	3	99.4%	10
	SHANNON	90	80	61	76.3%	19	23.7%	0	100.0%	10
	STODDARD	262	227	195	85.9%	32	14.1%	0	100.0%	9
	TEXAS	198	162	132	81.5%	30	18.5%	0	100.0%	9
	WASHINGTON	292	241	194	80.5%	47	19.5%	0	100.0%	
	WAYNE	135	127	100	78.7%	27	21.3%	0	100.0%	9
	WRIGHT	191	161	129	80.1%	32	19.9%	0	100.0%	
	SE TOTAL	7,368	6,247	4,975	79.6%	1,272	20.4%	10	99.8%	10
SW REGION	BARRY	306	270	210	77.8%	60	22.2%	1		
	BARTON	71	64	45	70.3%	19	29.7%	0	100.0%	14
	BATES	108	89	69	77.5%	20	22.5%	0	100.0%	10
	BENTON	144	129	104	80.6%	25	19.4%	0	100.0%	
	CAMDEN	265	223	167	74.9%	56	25.1%	1	99.6%	
	CEDAR	119	102	83	81.4%	19	18.6%	2		
	CHRISTIAN	403	355	276	77.7%	79	22.3%	2	99.4%	11
	DADE	48	38	32	84.2%	6	15.8%	0	100.0%	
	DALLAS	138	125	98	78.4%	27	21.6%	0	100.0%	
	DOUGLAS	133	106	90	84.9%	16	15.1%	0		
	GREENE	2,367	2,071	1,638	79.1%	433	20.9%	5		
	HENRY	190	176	132	75.0%	44	25.0%	0		
	HICKORY	73	61	48	78.7%	13	21.3%	0		
	JASPER	1,123	1,030	780	75.7%	250	24.3%	2		
	LACLEDE	354	306	232	75.8%	74	24.2%	0		
	LAWRENCE	377	308	244	79.2%	64	20.8%	0		
	MCDONALD	155	149	116	77.9%	33	22.1%	1		
	MILLER	180	158	120	75.9%	38	24.1%	0		
	MORGAN	176	145				18.6%			
	NEWTON	435	385	294	76.4%	91	23.6%			
	OZARK	81	70	62	88.6%	8	11.4%			
	POLK	234	189	151	79.9%	38	20.1%		99.5%	
	ST CLAIR	59	64	52	81.3%	12	18.8%	0		
	STONE	172	156	125	80.1%	31	19.9%			
	TANEY	492	443	353	79.7%	90	20.3%			
	VERNON	166	147	121	82.3%	26	17.7%			
	WEBSTER	239	202	151	74.8%	51	25.2%			
10 DE015::	SW TOTAL	8,608	7,561	5,911	78.2%	1,650	21.8%			
KC REGION	ANDREW	70	61	42	68.9%	19	31.1%			
	BUCHANAN	993	848	674	79.5%	174	20.5%	1		
	CLAY	1,014	911	698	76.6%	213	23.4%	2		
	DE KALB	51	45	37	82.2%	8	17.8%			
	JACKSON	6,489	5,766	4,524	78.5%	1,242	21.5%			
	PLATTE	286	259		74.1%	67	25.9%			
OTL DECLOS	KC TOTAL	8,903	7,890	6,167	78.2%	1,723	21.8%			
STL REGION	FRANKLIN	661	568	423	74.5%	145	25.5%	0		
	JEFFERSON	1,131	1,003	776	77.4%	227	22.6%			
	ST CHARLES	995	915	681	74.4%	234	25.6%			
	ST LOUIS COUNTY	6,095	5,545	4,351	78.5%	1,194	21.5%			
	ST LOUIS CITY	5,192	4,689	3,757	80.1%	932	19.9%			
OT 4 TE 4 11 5 E	STL TOTAL	14,074	12,720	9,988	78.5%	2,732	21.5%			
STATEWIDE		45,687	40,123	31,412	78.3%	8,711	21.7%	138	99.7%	9

TABLE 27 FOOD STAMP EXPEDITED APPLICATIONS MAY 2017

		EXPEDITED APPLICATIONS	APPLICATIONS TIMELY	APPLICATIONS NOT TIMELY	PERCENT TIMELY
NW REGION	ATCHISON	4	4	0	100.0%
	CALDWELL	3	3	0	100.0%
	CARROLL	10	10	0	100.0%
	CASS	119	113	6	95.0%
	CHARITON	5	5	0	100.0%
	CLINTON	21	20	1	95.2%
	COOPER	20	20	0	100.0%
	DAVIESS	9	9	0	100.0%
	GENTRY	12	12	0	100.0%
	GRUNDY	19	19	0	100.0%
	HARRISON	11	11	0	100.0%
	HOLT	6	6	0	100.0%
	JOHNSON	53	50	3	94.3%
	LAFAYETTE	44	44	0	100.0%
	LINN	11	10	1	90.9%
	LIVINGSTON	28	27	1	96.4%
	MERCER	8	8	0	100.0%
	NODAWAY	22	21	1	95.5%
	PETTIS	92	89	3	96.7%
	PUTNAM	5	5		100.0%
	RAY	22	21	1	95.5%
	SALINE	35	31	4	88.6%
	SULLIVAN	14	14	0	100.0%
	WORTH	3	3	0	100.0%
VE 5501011	NW TOTAL	576	555	21	96.4%
NE REGION	ADAIR	46	43	3	93.5%
	AUDRAIN	29	26		89.7%
	BOONE	254	246	8	96.9%
	CALLAWAY	77	75	2	97.4%
	CLARK	4	4	0	100.0%
	COLE	137	131	6	95.6%
	GASCONADE HOWARD	12 18	11 16	1 2	91.7%
	KNOX	0	0		88.9%
	LEWIS	8	7	1	0.0% 87.5%
	LINCOLN	76	76		100.0%
	MACON	16	15		93.8%
	MARION	50	48		96.0%
	MONITEAU	12	12		
	MONROE	6	6		100.0%
	MONTGOMERY	19	19		100.0%
	OSAGE	5	5		100.0%
	PIKE	23	22		95.7%
	RALLS	5	5		100.0%
	RANDOLPH	42	41	1	97.6%
	SCHUYLER	4	4		100.0%
	SCOTLAND	3	3		100.0%
	SHELBY	3	3		100.0%
	WARREN	40	39		97.5%
	NE TOTAL	889	857	32	96.4%
SE REGION	BOLLINGER	13	13	0	100.0%
OL REGION	BUTLER	108	101	7	93.5%
	CAPE GIRARDEAU	137	134	3	97.8%
	CARTER	14	14	0	100.0%
	CRAWFORD	45	42	3	93.3%
	DENT	32	31	1	96.9%
	DUNKLIN	117	110	7	94.0%
	HOWELL	81	78	3	96.3%
	IRON	16	15	1	93.8%
	MADISON	29	28		96.6%
	MARIES	7	7	0	100.0%

TABLE 27 FOOD STAMP EXPEDITED APPLICATIONS MAY 2017

		EXPEDITED APPLICATIONS	APPLICATIONS TIMELY	APPLICATIONS NOT TIMELY	PERCENT TIMELY
SE REGION	MISSISSIPPI	36	36	0	
	NEW MADRID	48	47	1	97.9%
	OREGON	21	20	1	95.2%
	PEMISCOT	83	78	5	94.0%
	PERRY	21	21	0	100.0%
	PHELPS	85	85	0	100.0%
	PULASKI	92	85	7	92.4%
	REYNOLDS	7	6	1	
	RIPLEY	35	34	1	97.1%
	ST FRANCOIS	158	152	6	
	STE GENEVIEVE	20	19	1	
	SCOTT	134	128	6	95.5%
	SHANNON	18	18	0	100.0%
	STODDARD	61	60	1	98.4%
	TEXAS	44	40	4	90.9%
	WASHINGTON	70	67	3	
	WAYNE	25	25	0	100.0%
	WRIGHT	42	41	1	97.6%
	SE TOTAL	1,599	1,535	64	96.0%
SW REGION	BARRY	·	74	2	97.4%
SW REGION		76			
	BARTON	11 17	11 17	0	100.0%
	BATES				100.0%
	BENTON	35	35	0	
	CAMDEN	60	58	2	96.7%
	CEDAR	22	20	2	
	CHRISTIAN	79	71	8	
	DADE	15	15	0	
	DALLAS	29	29	0	100.0%
	DOUGLAS	23	21	2	
	GREENE	652	624	28	95.7%
	HENRY	48	45	3	93.8%
	HICKORY	19	18	1	94.7%
	JASPER	310	294	16	94.8%
	LACLEDE	71	70	1	98.6%
	LAWRENCE	78	74	4	94.9%
	MCDONALD	46	46	0	
	MILLER	45	42	3	
	MORGAN	36	33		91.7%
	NEWTON	119	113		95.0%
	OZARK	24	24	0	100.0%
	POLK	43	42	1	97.7%
	ST CLAIR	7	7	0	100.0%
	STONE	33	32	1	97.0%
	TANEY	145	139	6	
	VERNON	40	38	2	95.0%
	WEBSTER	42	41	1	
	SW TOTAL	2,125	2,033	92	95.7%
KC REGION	ANDREW	11	11	0	100.0%
	BUCHANAN	284	275	9	96.8%
	CLAY	260	254	6	97.7%
STL REGION	DE KALB	10	10	0	100.0%
	JACKSON	1,840	1,786	54	97.1%
	PLATTE	69	66	3	95.7%
	KC TOTAL	2,474	2,402	72	97.1%
	FRANKLIN	143	140	3	
	JEFFERSON	269	261	8	
	ST CHARLES	207	201	6	
	ST LOUIS COUNTY	1,510	1,466		
	ST LOUIS CITY	1,461	1,417	44	
	STL TOTAL	3,590	3,485	105	
STATEWIDE		11,253	10,867	386	

TABLE 28 FOOD STAMP PROGRAM PARTICIPATION MAY 2017

							TOTAL	AVERAGE
	TOTAL	TOTAL	PA	PA	NON-PA	NON-PA	TOTAL BENEFITS	VALUE OF BENEFITS
COUNTY	PERSONS	HOUSEHOLDS	PERSONS	HOUSEHOLDS	PERSONS	HOUSEHOLDS	ISSUED	PER PERSON
STATEWIDE	751,002	348,839	184,752	87,677	566,250	261,162	\$92,348,469	\$122.97
ADAIR	2,695	1,297	567	325	2,128	972	\$309,870	\$114.98
ANDREW	1,131	503	186	106	945	397	\$131,925	\$116.64
ATCHISON	447	207	87	40	360	167	\$47,299	\$105.81
AUDRAIN	3,043	1,365	588	302	2,455	1,063	\$351,634	\$115.56
BARRY	5,642	2,417	950	494	4,692	1,923	\$660,258	\$117.03
BARTON	1,745	754	366	185	1,379	569	\$199,384	\$114.26
BATES	1,854	836	357	187	1,497	649	\$204,997	\$110.57
BENTON	2,738	1,341	566		2,172	1,033	\$321,865	\$117.55
BOLLINGER	1,969	868	385	201	1,584	667	\$221,024	\$112.25
BOONE	15,635	7,414	4,434	1,972	11,201	5,442	\$1,931,228	\$123.52
BUCHANAN	14,306	6,690	2,928	1,421	11,378	5,269	\$1,773,929	\$124.00
BUTLER	9,293	4,453	2,296	1,231	6,997	3,222	\$1,111,147	\$119.57
CALDWELL	843	352	125	60	718	292	\$91,788	\$108.88
CALLAWAY	4,810		1,050	480	3,760	1,636	\$569,112	\$118.32
CAMDEN	4,841	2,148	847	400	3,994	1,748	\$589,242	\$121.72
CAPE GIRARDEAU	9,345	4,364	1,976	978	7,369	3,386	\$1,167,010	\$124.88
CARROLL	975	457	193	106	782	351	\$108,883	\$111.67
CARTER	1,307	614	263	147	1,044	467	\$157,201	\$120.28
CASS	8,107	3,532	1,520	661	6,587	2,871	\$983,957	\$121.37
CEDAR	2,121	965	417	222	1,704	743	\$241,558	\$113.89
CHARITON	665	298	78		587	255	\$73,621	\$110.71
CHRISTIAN	7,244	2,960	1,249	577	5,995	2,383	\$837,625	\$115.63
CLARK	692	294	116		576	,	\$76,923	\$111.16
CLAY	16,365	7,093	3,217	1,491	13,148	5,602	\$1,978,829	\$120.92
CLINTON	1,796	,	236	,	1,560	616	\$213,072	\$118.64
COLE	7,905	3,546	2,329	970	5,576	2,576	\$975,955	\$123.46
COOPER	1,921	904	371	200	1,550	704	\$224,564	\$116.90
CRAWFORD	4,156	1,834	797	386	3,359	1,448	\$493,825	\$118.82
DADE	954	437	131	86	823	351	\$100,106	\$104.93
DALLAS	2,584	1,140	479	244	2,105	896	\$297,305	\$115.06
DAVIESS	950		149	71	801	324	\$101,555	\$106.90
DE KALB	844	413	196	102	648	311	\$96,338	\$114.14
DENT	2,904	1,331	598		2,306	995	\$336,931	\$116.02
DOUGLAS	2,410		451	243	1,959	805	\$275,106	\$114.15
DUNKLIN	8,572	,	2,293		,		\$1,028,976	\$120.04
FRANKLIN	10,515		2,081	965	8,434		\$1,262,595	\$120.04
GASCONADE	1,444	,	272	144	1,172	508	\$164,320	\$113.79
GENTRY	630		107	61	523	199	\$66,441	\$105.46
GREENE	36,228		8,058		28,170		\$4,466,270	\$123.28
GRUNDY	1,344		250		1,094	476	\$149,800	\$111.46
HARRISON	1,201	502	209			397	\$131,200	\$109.24
HENRY	3,496		709		2,787	1,295	\$402,095	\$115.02
HICKORY	1,275	,	229		1,046	,	\$146,837	\$115.17
HOLT	401	181	47	34	354	147	\$40,417	\$100.79
HOWARD	1,012	454	199		813	357	\$116,454	\$115.07
HOWELL	8.104		1,611	841	6,493	2,739	\$957,410	\$118.14
IRON	1,979	-,	436		1,543		\$228,159	\$115.29
JACKSON	100,891	46,943	26,310		74,581	35,234	\$12,837,425	\$127.24
JASPER	18,581	8,446	3,611	1,841	14,970		\$2,236,783	\$127.24
JEFFERSON	20,251	9,106	4,038		16,213		\$2,230,763	\$120.36
JOHNSON	3,803		4,036 851	390	2,952	1,385	\$447,486	\$124.54
KNOX	361	1,775	73		2,952		\$36,465	\$101.01
LACLEDE	5,958		1,144	605	4,814	2,059	\$701,905	\$101.01
LACLEDE	3,422		670					
		1,536			2,752	1,180	\$400,869 \$652,215	\$117.14 \$116.26
LAWRENCE	5,605		870		4,735	2,003	\$652,215	\$116.36
LINCOLN	986		187				\$113,562 \$740,137	\$115.17 \$124.55
LINCOLN	6,089	2,584	1,104	501	4,985	2,083	\$740,137	\$121.55

TABLE 28 FOOD STAMP PROGRAM PARTICIPATION MAY 2017

							TOTAL	AVERAGE VALUE OF
	TOTAL	TOTAL	PA	PA	NON-PA	NON-PA	BENEFITS	BENEFITS
COUNTY	PERSONS	HOUSEHOLDS	PERSONS	HOUSEHOLDS	PERSONS	HOUSEHOLDS	ISSUED	PER PERSON
LINN	1,550	705	287	165	1,263	540	\$166,753	\$107.58
LIVINGSTON	1,721	801	301	162	1,420	639	\$208,281	\$121.02
MCDONALD	3,632	1,420	518	243	3,114	1,177	\$425,539	\$117.16
MACON	1,779	773	335	169	1,444	604	\$189,855	\$106.72
MADISON	2,326	1,102	565	334	1,761	768	\$262,557	\$112.88
MARIES	796	387	118	67	678	320	\$90,204	\$113.32
MARION	4,240	1,963	1,003	502	3,237	1,461	\$484,963	\$114.38
MERCER	306	140	50	31	256	109	\$32,667	\$106.75
MILLER	3,722	1,603	637	329	3,085	1,274	\$429,063	\$115.28
MISSISSIPPI	3,284	1,627	801	438	2,483	1,189	\$392,715	\$119.58
MONITEAU	1,239	523	273	120	966	403	\$139,065	\$112.24
MONROE	808	375	171	75	637	300	\$90,745	\$112.31
MONTGOMERY	1,415	649	265	137	1,150	512	\$165,002	\$116.61
MORGAN	3,211	1,448	542	308	2,669	1,140	\$376,295	\$117.19
NEW MADRID	3,972	1,926	937	500	3,035	1,426	\$469,006	\$118.08
NEWTON	7,500	3,100	1,151	569	6,349	2,531	\$870,930	\$116.12
NODAWAY	1,316	624	183	105	1,133	519	\$142,896	\$108.58
OREGON	2,277	1,038	540	292	1,737	746	\$255,207	\$112.08
OSAGE	781	350	145	80	636	270	\$90,907	\$116.40
OZARK	1,451	699	246	152	1,205	547	\$167,780	\$115.63
PEMISCOT	5,486	2,602	1,414	747	4,072	1,855	\$740,632	\$135.00
PERRY	1,872	847	421	197	1,451	650	\$219,174	\$117.08
PETTIS	6,575	2,879	1,483	673	5,092	2,206	\$795,738	\$121.02
PHELPS	5,493	2,527	1,055	534	4,438	1,993	\$655,557	\$119.34
PIKE	2,098	912	481	245	1,617	667	\$235,836	\$112.41
PLATTE	4,443	1,860	970	401	3,473	1,459	\$552,651	\$124.39
POLK	4,444	1,880	770	412	3,674	1,468	\$510,412	\$114.85
PULASKI	5,265	2,288	906	444	4,359	1,844	\$635,998	\$120.80
PUTNAM	486	210	104	56	382	154	\$49,959	\$102.80
RALLS	805	330	151	67	654	263	\$98,073	\$121.83
RANDOLPH	4,033	1,868	896	432	3,137	1,436	\$462,581	\$114.70
RAY	2,096	922	340	163	1,756	759	\$244,918	\$116.85
REYNOLDS	1,128	548	216	136	912	412	\$131,237	\$116.34
RIPLEY	3,375	1,600	747	439	2,628	1,161	\$405,255	\$120.08
ST CHARLES	16.985	7,616	3,897	1,735	13,088	5,881	\$2,128,312	\$125.31
ST CLAIR	1,403	679	252	,	1,151	536		\$116.83
ST FRANÇOIS	10,904		2,404		8,500	3,965	\$1,306,296	\$119.80
STE GENEVIEVE	1,635		321	164	1,314	589	\$198,070	\$121.14
ST LOUIS COUNTY	100,916		33,424	13,881	67,492	32,630	\$13,028,128	\$129.10
SALINE	3,071	1,389	572	291	2,499	1,098	\$347,461	\$113.14
SCHUYLER	446		113	63	333	143	\$48,772	\$109.35
SCOTLAND	331	151	67	33	264	118	\$34,156	\$103.19
SCOTLAND	8,300		2,248	1,122	6,052	2,895	\$1,006,716	\$103.19
SHANNON	1,784	812	370	209	1,414	603	\$200,415	\$121.29
SHELBY	718		106	209 56	612	236	\$200,415	\$112.34 \$98.94
STODDARD	5,010		1,087	634	3,923			\$98.94 \$115.21
						1,788	\$577,189 \$301,639	
STONE	3,283	1,430	509	277	2,774	1,153	\$391,638	\$119.29 \$122.60
SULLIVAN	725	327	123	70	602	257	\$88,952	\$122.69 \$122.40
TANEY	7,759		1,176	611	6,583	3,032	\$949,740	\$122.40
TEXAS	3,912	1,736	789	425	3,123	1,311	\$456,282	\$116.64 \$446.00
VERNON	3,121	1,475	654	359	2,467	1,116	\$362,956	\$116.29
WARREN	3,904	1,665	612	281	3,292	1,384	\$483,188	\$123.77
WASHINGTON	5,466		1,238	641	4,228	1,894	\$637,028	\$116.54
WAYNE	2,747	1,324	674	384	2,073	940	\$323,462	\$117.75
WEBSTER	4,525	1,832	752	362	3,773	1,470	\$522,167	\$115.40
WORTH	208	108	33	21	175	87	\$24,049	\$115.62
WRIGHT	3,822	1,675	757	402	3,065	1,273	\$444,139	\$116.21
ST LOUIS CITY	78,717	41,705	27,695	13,439	51,022	28,266	\$10,260,971	\$130.35

TABLE 29 FOOD STAMP PROGRAM PARTICIPATION BY REGION AND COUNTY MAY 2017

		TOTAL HOUSEHOLDS	TOTAL PERSONS	TOTAL BENEFITS ISSUED	AVERAGE VALUE OF BENEFITS PER HOUSEHOLD	AVERAGE VALUE OF BENEFITS PER PERSON
NW REGION	ATCHISON	207	447	\$47,299	\$228.50	\$105.81
	CALDWELL	352	843	\$91,788	\$260.76	\$108.88
	CARROLL	457	975	\$108,883	\$238.26	\$111.67
	CASS	3,532	8,107	\$983,957	\$278.58	\$121.37
	CHARITON	298	665	\$73,621	\$247.05	\$110.71
	CLINTON	730	1,796	\$213,072	\$291.88	\$118.64
	COOPER	904	1,921	\$224,564	\$248.41	\$116.90
	DAVIESS	395	950	\$101,555	\$257.10	\$106.90
	GENTRY	260	630	\$66,441	\$255.54	\$105.46
	GRUNDY	618	1,344	\$149,800	\$242.40	\$111.46
	HARRISON HOLT	502 181	1,201 401	\$131,200	\$261.35 \$223.30	\$109.24 \$100.70
	JOHNSON			\$40,417	\$252.10	\$100.79 \$117.67
	LAFAYETTE	1,775 1,536	3,803 3,422	\$447,486 \$400,869	\$252.10 \$260.98	\$117.67
	LINN	705	1,550	\$166,753	\$236.53	\$107.58
	LIVINGSTON	801	1,721	\$208,281	\$260.03	\$107.36
	MERCER	140	306	\$32,667	\$233.33	\$106.75
	NODAWAY	624	1,316	\$142,896	\$229.00	\$108.58
	PETTIS	2,879	6,575	\$795,738	\$276.39	\$100.50
	PUTNAM	2,679	486	\$49,959	\$270.39	\$102.80
	RAY	922	2,096	\$244,918	\$265.64	\$102.80
	SALINE	1,389	3,071	\$347,461	\$250.15	\$113.14
	SULLIVAN	327	725	\$88,952	\$272.03	\$122.69
	WORTH	108	208	\$24,049	\$222.68	\$115.62
	NW TOTAL	19,852	44,559	\$5,182,624	\$261.06	\$116.31
NE REGION	ADAIR	1,297	2,695	\$309,870	\$238.91	\$114.98
THE TREGION	AUDRAIN	1,365	3,043	\$351,634	\$257.61	\$115.56
	BOONE	7,414	15,635	\$1,931,228	\$260.48	\$123.52
	CALLAWAY	2,116	4,810	\$569,112	\$268.96	\$118.32
	CLARK	294	692	\$76,923	\$261.64	\$111.16
	COLE	3,546	7,905	\$975,955	\$275.23	\$123.46
	GASCONADE	652	1,444	\$164,320	\$252.02	\$113.79
	HOWARD	454	1,012	\$116,454	\$256.51	\$115.07
	KNOX	156	361	\$36,465	\$233.75	\$101.01
	LEWIS	443	986	\$113,562	\$256.35	\$115.17
	LINCOLN	2,584	6,089	\$740,137	\$286.43	\$121.55
	MACON	773	1,779	\$189,855	\$245.61	\$106.72
	MARION	1,963	4,240	\$484,963	\$247.05	\$114.38
	MONITEAU	523	1,239	\$139,065	\$265.90	\$112.24
	MONROE	375	808	\$90,745	\$241.99	\$112.31
	MONTGOMERY	649	1,415		\$254.24	\$116.61
	OSAGE	350	781	\$90,907	\$259.73	\$116.40
	PIKE	912	2,098		\$258.59	
	RALLS	330	805		\$297.19	•
	RANDOLPH	1,868	4,033		\$247.63	\$114.70
	SCHUYLER	206	446		\$236.76	
	SCOTLAND	151	331	\$34,156	\$226.20	
	SHELBY	292	718	. ,	\$243.28	
	WARREN	1,665	3,904		\$290.20	•
05 0501011	NE TOTAL	30,378	67,269		\$262.68	
SE REGION	BOLLINGER	868	1,969		\$254.64	\$112.25
	BUTLER	4,453	9,293		\$249.53	\$119.57
	CAPE GIRARDEAU	4,364	9,345	. , , ,	\$267.42	\$124.88
	CRAWFORD	614	1,307		\$256.03	\$120.28
	CRAWFORD	1,834	4,156		\$269.26	
	DENT	1,331	2,904		\$253.14	\$116.02 \$120.04
	DUNKLIN	4,078	8,572 8 104		\$252.32	\$120.0 ²
	HOWELL	3,580	8,104		\$267.43	
	IRON	952	1,979		\$239.66	
	MADISON MARIES	1,102 387	2,326 796		\$238.25 \$233.08	

TABLE 29 FOOD STAMP PROGRAM PARTICIPATION BY REGION AND COUNTY MAY 2017

		TOTAL HOUSEHOLDS	TOTAL PERSONS	TOTAL BENEFITS ISSUED	AVERAGE VALUE OF BENEFITS PER HOUSEHOLD	AVERAGE VALUE OF BENEFITS PER PERSON
SE REGION	MISSISSIPPI	1,627	3,284	\$392,715	\$241.37	\$119.58
	NEW MADRID	1,926	3,972	\$469,006	\$243.51	\$118.08
	OREGON	1,038	2,277	\$255,207	\$245.86	\$112.08
	PEMISCOT	2,602	5,486	\$740,632	\$284.64	\$135.00
	PERRY	847	1,872	\$219,174	\$258.77	\$117.08
	PHELPS	2,527	5,493	\$655,557	\$259.42	\$119.34
	PULASKI	2,288	5,265	\$635,998	\$277.97	\$120.80
	REYNOLDS	548	1,128	\$131,237	\$239.48	\$116.34
	RIPLEY	1,600	3,375	\$405,255	\$253.28	\$120.08
	ST FRANCOIS STE GENEVIEVE	5,290	10,904	\$1,306,296	\$246.94	\$119.80 \$121.14
	SCOTT	753 4,017	1,635 8,300	\$198,070 \$1,006,716	\$263.04 \$250.61	\$121.14
	SHANNON	4,017 812	1,784	\$200,415	\$246.82	\$112.34
	STODDARD	2,422	5,010	\$577,189	\$238.31	\$115.21
	TEXAS	1,736	3,912	\$456,282	\$262.84	\$116.64
	WASHINGTON	2.535	5,466	\$637,028	\$251.29	\$116.54
	WAYNE	1,324	2,747	\$323,462	\$244.31	\$117.75
	WRIGHT	1,675	3,822	\$444,139	\$265.16	\$116.21
	SE TOTAL	59,130	126,483	\$15,108,820	\$255.52	\$119.45
SW REGION	BARRY	2,417	5,642	\$660,258	\$273.17	\$117.03
OW REGION	BARTON	754	1,745	\$199,384	\$264.44	\$114.26
	BATES	836	1,854	\$204,997	\$245.21	\$110.57
	BENTON	1,341	2.738	\$321,865	\$240.02	\$117.55
	CAMDEN	2,148	4,841	\$589,242	\$274.32	\$121.72
	CEDAR	965	2,121	\$241,558	\$250.32	\$113.89
	CHRISTIAN	2,960	7,244	\$837,625	\$282.98	\$115.63
	DADE	437	954	\$100,106	\$229.08	\$104.93
	DALLAS	1,140	2,584	\$297,305	\$260.79	\$115.06
	DOUGLAS	1,048	2,410	\$275,106	\$262.51	\$114.15
	GREENE	17,417	36,228	\$4,466,270	\$256.43	\$123.28
	HENRY	1,670	3,496	\$402,095	\$240.78	\$115.02
	HICKORY	616	1,275	\$146,837	\$238.37	\$115.17
	JASPER	8,446	18,581	\$2,236,783	\$264.83	\$120.38
	LACLEDE	2,664	5,958	\$701,905	\$263.48	\$117.81
	LAWRENCE	2,441	5,605	\$652,215	\$267.19	\$116.36
	MCDONALD	1,420	3,632	\$425,539	\$299.68	\$117.16
	MILLER	1,603	3,722	\$429,063	\$267.66	\$115.28
	MORGAN	1,448	3,211	\$376,295		\$117.19
	NEWTON	3,100	7,500	\$870,930	\$280.95	\$116.12
	OZARK	699	1,451	\$167,780	\$240.03	\$115.63
	POLK	1,880	4,444	\$510,412	\$271.50	
	ST CLAIR STONE	679	1,403	\$163,914	\$241.40	
	TANEY	1,430 3,643	3,283 7,759	\$391,638 \$949,740	\$273.87 \$260.70	\$119.29 \$122.40
	VERNON	1,475	3,121		\$246.07	\$122.40
	WEBSTER	1,475	4,525	\$362,956 \$522,167	\$246.07 \$285.03	\$115.40
	SW TOTAL	66,509	4,525 147,327	\$17,503,986	\$263.03	· ·
KC REGION	ANDREW	503	1,131	\$131,925	\$262.28	\$116.64
RORLOION	BUCHANAN	6,690	14,306	\$1,773,929	\$265.16	\$124.00
	CLAY	7,093	16,365	\$1,978,829	\$278.98	\$120.92
	DE KALB	413	844	\$96,338	\$233.26	·
	JACKSON	46,943	100,891	\$12,837,425	\$273.47	\$127.24
	PLATTE	1,860	4,443	\$552,651	\$297.12	\$124.39
	KC TOTAL	63,502	137,980	\$17,371,098	\$273.55	\$125.90
STL REGION	FRANKLIN	4,530	10,515	\$1,262,595	\$278.72	\$120.08
	JEFFERSON	9,106	20,251	\$2,522,096	\$276.97	\$124.54
	ST CHARLES	7,616	16,985	\$2,128,312	\$279.45	
	ST LOUIS COUNTY	46,511	100,916	\$13,028,128	\$280.11	\$129.10
	ST LOUIS CITY	41,705	78,717	\$10,260,971	\$246.04	\$130.35
	STL TOTAL	109,468	227,384	\$29,202,102	\$266.76	
STATEWIDE		348,839	751,002	\$92,348,469	\$264.73	